

# **Evaluation of clinical trials for natural products used in diabetes**

### An evidence-based systemic literature review

Rizwan Ahmad, PhD<sup>a,\*</sup>, Lina Hussain AlLehaibi, PharmD<sup>b</sup>, Hind Nasser AlSuwaidan, PharmD<sup>d</sup>, Ali Fuad Alghiryafi, PharmD<sup>c</sup>, Lyla Shafiq Almubarak, PharmD<sup>d</sup>, Khawlah Nezar AlKhalifah, PharmD<sup>d</sup>, Hawra Jassim AlMubarak, PharmD<sup>d</sup>, Majed Ali Alkhathami, PharmD<sup>b</sup>

#### Abstract

**Background relevance:** A plethora of literature is available regarding the clinical trials for natural products however; no information is available for critical assessments of the quality of these clinical trials.

**Aim of study:** This is a first time report to critically evaluate the efficacy, safety and large scale applications of up-to-date clinical trials for diabetes, based on the three scales of Jadad, Delphi, and Cochrane.

**Methodology:** An in-depth and extensive literature review was performed using various databases, journals, and books. The keywords searched included, "clinical trials," "clinical trial in diabetes," "diabetes," "natural products in diabetes," "ethno-pharmacological relevance of natural products in diabetes," etc.

**Results:** Based on eligibility criteria, 16 plants with 74 clinical trials were found and evaluated. Major drawbacks observed were; "non-randomization and blindness of the studies," "non-blindness of patients/healthcare/outcome assessors," "lack of patient compliance and co-intervention reports," "missing information regarding drop-out/withdrawal procedures," and "inappropriate baseline characteristics." Principal component analysis and Pearson correlation revealed four components with %variability; PC1: 23.12, PC2: 15.83, PC3: 13.11, and PC4: 11.38 ( $P \le .000$ ). According to descriptive statistics, "non-blinding of outcome assessors" was the major drawback (82%) whereas, "not mentioning the timing of outcome assessment" was observed lowest (6.8%). An inhouse quality grading (scale 0–24) classified these clinical trials as; poor (67.6%), acceptable (19.9%), and good quality trials (13.5%).

**Conclusion:** Proper measures in terms of more strict regulations with pharmacovigilance of plants are utmost needed in order to achieve quality compliance of clinical trials.

**Abbreviations:** A-FABP = adipocyte-fatty acid binding protein, ATP = Adenosine triphosphate, AUC = Area Under The Curve, BG = Blood glucose, BMI = Body mass index, CSQS = clinical symptomatic quantitative scores, DM = Diabetes Mellitus, DSR = division of scientific research, FBG = fasting blood glucose, FDA = Food and Drug administration, FFA = Free fatty acids, GLUT4 = Glucose transporter type 4, GSH = Glutathione, HbA1c = Glycosylated Hemoglobin, Glycated Hemoglobin, Glycohemoglobin, HDL cholesterol = High-density lipoprotein cholesterol, Good cholesterol, HOMA-IR = Homeostatic Model Assessment of Insulin Resistance, IDDM = Insulin dependent diabetes mellitus, IDF = International Diabetes Federation, IGF-1 = insulin-like growth factor 1, IRB = Instuitional Review Board, KMO = Kaiser-Meyer-Olkin, LDL cholesterol = Low-density lipoproteins cholesterol. Bad cholesterol, MC = Momordica charantia, Mg = magnesium, MMP = maitake mushroom polysaccharides, NIDDM = non-insulin

Editor: Nikolay Efimov.

Copyright © 2021 the Author(s). Published by Wolters Kluwer Health, Inc.

Received: 10 September 2020 / Received in final form: 9 February 2021 / Accepted: 22 March 2021

http://dx.doi.org/10.1097/MD.00000000025641

RA, LHA, and HNA contributed equally in to this work.

Funding source: No funding source (Governmental or Private organization) is available for the study.

The authors have no conflict of interest to disclose.

Consent to publish: A written informed consent for publication was obtained.

Availability of data and materials: The data used in the study will be provided upon request.

All data generated or analyzed during this study are included in this published article [and its supplementary information files].

<sup>&</sup>lt;sup>a</sup> Natural Products and Alternative Medicines, College of Clinical Pharmacy, Imam Abdul Rahman Bin Faisal University, Kingdom of Saudi Arabia, <sup>b</sup> First Health Cluster in Eastern Province, Dammam Medical Complex, Dammam, Saudi Arabia, <sup>c</sup> College of Clinical Pharmacy, King Abdulaziz University, Jeddah, Saudi Arabia, <sup>d</sup> College of Clinical Pharmacy, Imam Abdulrahman Bin Faisal University, Dammam, Kingdom of Saudi Arabia.

<sup>\*</sup> Correspondence: Rizwan Ahmad, Natural Products and Alternative Medicines, College of Clinical Pharmacy, Imam Abdulrahman Bin Faisal University, Dammam, Kingdom of Saudi Arabia (e-mail: rizvistar\_36@yahoo.com, rareiyadh@iau.edu.sa).

This is an open access article distributed under the Creative Commons Attribution License 4.0 (CCBY), which permits unrestricted use, distribution, and reproduction in any medium, provided the original work is properly cited.

How to cite this article: Ahmad R, AlLehaibi LH, AlSuwaidan HN, Alghiryafi AF, Almubarak LS, AlKhalifah KN, AlMubarak HJ, Alkhathami MA. Evaluation of clinical trials for natural products used in diabetes: An evidence-based systemic literature review. Medicine 2021;100:16(e25641).

dependent diabetes mellitus, NIH = National Institute of Health, PBG = post-prandial blood glucose, PCA = principal component analysis, SOD = Superoxide dismutase, T1DM = type-1 diabetes mellitus, T2DM = type-2 diabetes mellitus, TBARS = thiobarbituric acid-reactive substances, TG = triglyceride.

Keywords: clinical trials, Delphi, diabetes, Jadad, natural products, systemic review

#### 1. Introduction

"Diabetes Mellitus," a term coined from Greek language where "Diabetes" stands for "a passer through" and "Mellitus" for "sweet."<sup>[1]</sup> Diabetes mellitus (DM) is a metabolic disorder which leads to chronic hyperglycemia, the pathogenesis for which may include defects in insulin secretion, action or both.<sup>[2]</sup> Chronic autoimmune disease is considered a dominant cause behind insulin-dependent-diabetes (IDDM) which selectively destructs insulin secreting pancreatic β-cells and is treated by insulin. Noninsulin dependent diabetes mellitus (NIDDM) or type 2 diabetes is caused; due to insufficient insulin secretion via dysfunctional pancreatic B-cell, or insulin dysfunction due to decreased insulin sensitivity. First line treatment for NIDDM includes diet control and lifestyle modification; however, in case the diseases progresses, the use of oral hypoglycemic drugs is considered the next approach for treatment.<sup>[3,4]</sup> According to International Diabetes Federation (IDF) report in 2019; the estimated population with diabetes was 463 million adults which has been projected to raise up to 578 M adults by 2030 and 700M by 2045.<sup>[5]</sup> This urges a proper treatment plan in order to lessen the prevalence of diabetes. The researchers are focusing more on natural products strategies in order to find an appropriate cure for diabetes. Several natural products have been successfully utilized to reduce the blood glucose level in the shape of pre-clinical and clinical studies.<sup>[6]</sup> For instance, Magnesium (Mg) has been applied to recover Mg deficiencies and help relieve insulin resistance, [7] cinnamon (known for insulin-like effect) has been reported to decrease blood sugar,<sup>[8]</sup> and zinc has been studied to regulate insulin receptors and extend insulin action.<sup>[9]</sup> Likewise, numerous plants have been observed with prominent folklore applications in various communities such as; bitter melon is considered a traditional plant to treat diabetes in Asia, South America, India, the Caribbean and East Africa,<sup>[10]</sup> and fenugreek is used since long to cure diabetes in Mediterranean, Asian, North African, and European communities.<sup>[11]</sup> Clinical research is a wide term that describe studies or trials conducted in human population<sup>[12]</sup> with a vital role in developing new treatments and advancing medical knowledge. Clinical trials are classified on the basis of goal of study; to treat, prevent, or reduce incidence of a disease.<sup>[13]</sup> With regard to natural products, the history of clinical trials dates back to 1990 and a huge amount of clinical trials has been published since then. Post-prandial blood sugar levels, fasting blood glucose, HbA1c, and insulin sensitivity are amongst the tangible, realistic, and varied examples of measurable metrics which reflects the substantial picture of "the effect of these natural products on diabetes patients." Fenugreek, gymnema, aloe, neem, and various other natural products are the outcome of such clinical trial which were allocated in various part of the world, illustrating positive antidiabetic effects via different pathways.<sup>[14-18]</sup> However, most of the natural products were unable to make access to the market due to various factors. The quality of clinical trials and its evaluation based on the pre-set standards is one of the important factors to declare the fate of these natural product. Herein, the authors took a challenge to scrutinize

all the natural products, with an established ethnopharmacological background and reported clinical trial in diabetes, for evaluation of the quality of these clinical trials according to standard scales of Delphi, Jadad, and Cochrane based review scales.

#### 2. Materials and methods

#### 2.1. Databases and search strategy

*Electronic databases*; Scopus, PubMed, Google Scholar, Science Direct, and E-portal of Imam Abdulrahman Bin Faisal University library. *Journals*; Journal of medicinal plants research, Journal of ethnobiology and ethnomedicine, Asian journal of Plant sciences, Journal of diabetes and complications, BMC complementary and alternative medicines, Natural product research, Journal of Ethnopharmacology, Diabetes, Journal of diabetes, etc *Books*; Herbalism, phytochemistry and ethnopharmacology, indigenous drugs of India, etc.

The data selection/extraction/analysis and evaluation was performed by a group of graduate pharmacists, academicians, researchers, and physicians who were expert in the field of clinical trials and patient's treatment related to diabetes. The literature was double checked for any multiple publications/duplications, incomplete/ineligible study and scored according to the predefined scales (Jadad, Delphi, and Cochrane scale).

#### 2.2. Keywords searched

Randomized clinical trial, clinical trials, diabetes mellitus, Aloe vera, Panax quinquefolius, American ginseng, Vaccinium myrtillus, Bilberry, Cinnamomum cassia, Cinnamon, Trigonella foenum-graecum, Fenugreek, Allium sativum, Garlic, Gymnema sylvestre, Gymnema, Karela, Grifola frondosa, Maitake, Azadirachta indica, Neem, Opuntia fuliginosa, Nopal, onion, Allium cepa, Plantago ovata, Psyllium, Curcuma longa, Turmeric, Eleutherococcus senticosus, Acanthopanax senticosus, ginseng, Syzygium cumini, Jambolana, Jambolan, Bitter melon.

#### 2.3. Inclusion criteria

The inclusion criteria consisted of; "studies reported in English language only and reporting the natural products clinical trials for diabetes humans," "natural products with established folklore uses and applied practically in diabetes trials," "any clinical trial for diabetes using natural products irrespective of randomization, blinding, phase (I–V) applied, statistical model used, outcome and assessor blinding, and negative or positive outcomes," "clinical trials reporting the use of natural products alongwith conventional medications."

For ethnopharmacological relevance, a list of natural products was collected and final selection was based on the ethnopharmacological uses of these natural products. The relevant reports, based on community surveys, interviews, and collection of data from local inhabitants and healers in that particular community, were extracted.

#### 2.4. Exclusion criteria

The criteria for literature exclusion was; "any study reporting diabetes clinical trials without application of natural products," "clinical studies reported in diabetes using natural products with lack of any prior ethnopharmacological or folklore use," "natural products with established ethnopharmacological uses in diabetes; however, yet to be evaluated in a proper clinical trial for diabetes," "any preclinical, duplicated, and incomplete clinical trial," "Phase-0 clinical trials," and "clinical trials in diabetes using minerals, vitamins, or conventional drugs only."

#### 2.5. Review period

An extensive literature search strategy was applied which started in September 2018 and continued till February 2020. The literature was updated on regular basis, for any new information added to database, till final preparation of manuscript.

#### 2.6. Ethical review

The ethical approval was not necessary as the study did not include any animal or human subjects.

#### 2.7. Patient consent

The study did not involve any patients and no consent form was required.

#### www.md-journal.com

#### 2.8. Search result

The literature search resulted a total of 1073 articles which were confined to 74 studies, following a proper scrutiny of the eligible articles as per pre-defined criteria (Fig. 1).

#### 3. Literature search

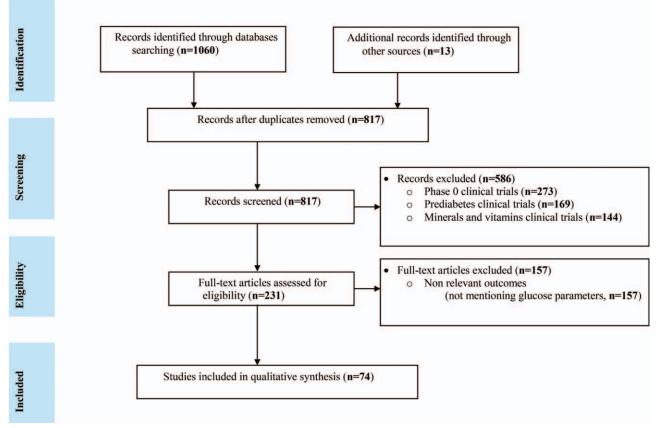
The selected literature was downloaded, properly arranged, and studied in-depth for extraction of the relevant data. The bulk of this literature with relevant data is arranged in proper sections as mentioned below;

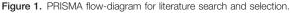
### 3.1. Ethnopharmacological relevance and evidence of the plants used in diabetes

Plants with ethnopharmacological relevance, part/s used for folklore purposes, and the community where the plants were applied for the treatment of various ailments have been reported in detail in Table 1.

#### 3.2. Clinical trials of plants used for diabetes

This section describes in detail, the clinical trials reported for natural products in diabetes. A comprehensive information regarding the part of the plant used in the study, mechanisms of action reported, and final results observed are given in Table 2.





#### Table 1

#### Ethnopharmacological relevance of the selected antidiabetic plants.

Herbs/plants	Botanical name	Synonyms	Part used	Ethnopharmacological relevance
Aloe	Aloe vera	Aloe barbadensis/chinensis/ elongate/indica Royle, Aloe	Leaves, dried sap (fluid), gel	Central and south America and Mexican communities, central Uganda <sup>[46]</sup>
American ginseng	Panax quinquefolius	Panax quinquefolius, Panacis quinquefolius, ginseng	Roots	different parts of the world <sup>[47]</sup> and Quebec <sup>[48]</sup>
Bilberry	Vaccinium myrtillus	Myrtillus niger and sylvaticus, Vaccinium oreophilum	Fresh fruit	America and Europe, <sup>[49]</sup> Canada <sup>[48]</sup>
Cinnamon	Cinnamomum aromaticum; Cinnamomum cassia	Cinnamomum aromaticum/ longifolium/medium, cinnamon	Bark, leaf	[50,51]
Fenugreek	Trigonella foenum-graecum	Foenum-graecum officinale, Trigonella tibetana (Alef.)	Seeds	Iran <sup>[52-54]</sup>
Garlic	Allium sativum	Allium controversum Schrad, Allium longicuspis Regel	Bulb, leaves	[55–58]
Gymnema	Gymnema sylvestre	gurmarbooti, gurmar, periploca	Dried roots and leaves	India and Africa, <sup>[59]</sup> India, America <sup>[47]</sup> and Canada <sup>[48]</sup>
Jambolan seeds	Syzygium cumini; Syzygium cumini jambolana	Calyptranthes caryophyllifolia/ cumin/cuminodora/ jambolana	Fruit, leaves, dried seed and bark	India, <sup>[60,61]</sup> Khulna, Bangladesh <sup>[62]</sup>
Bitter melon	Momordica charantia	karela, bitter gourd	Fruit, leaf and whole plant	Dhaka, Bangladesh, <sup>[63]</sup> Indian Jodhpur and Rajasthan communities <sup>[64]</sup>
Maitake	Grifola frondosa	Maitake mushroom	Fruits	Asia, <sup>[65]</sup> China <sup>[66]</sup>
Neem	Azadirachta indica	Neem, neem tree or Indian lilac	Seeds/leaves/bark	India <sup>[67–69]</sup>
Nopal	Opuntia fuliginosa/ streptacantha	Prickly pear cactus, nopal	Flowers, fruits	Morocco, <sup>[70]</sup> Latinos and Hispanics <sup>[71]</sup>
Onion	Allium cepa	Allium angolense/aobanum/ cepaeum	Leaves, bulb, oil and seeds	Tamilnadu, India, <sup>[69]</sup> Palestine <sup>[72]</sup>
Psyllium	Plantago ovata	plantago seeds, psyllium husk	Seeds, husk	Mexico <sup>[73,74]</sup>
Siberian Ginseng	Eleutherococcus senticosus; Acanthopanax senticosus	Acanthopanax asperatus, Eleutherococcus asperatus	Bark, roots	[75,76]
Turmeric	Curcuma longa/ domestica; Curcuma aromatica	Amomum curcuma Jacq, Curcuma domestica Valeton, curcumin	Whole plant, fresh rhizome	<sup>[67]</sup> , India <sup>[77]</sup>

3.3. Evaluation of clinical trials based on various scales

Jadad scale, is a tool used to assess the quality of clinical trials based on the three key features of randomization, masking, and accountability of all patients including the withdrawals. The Jadad system evaluates and scores a study on a scale of 0 to 5, based on the pre-defined factors as mentioned in Jadad scale (Table 3). Delphi uses numerous items to measure the quality of a clinical trial. Though a deficiency of a numerical scale for calculation of final score do exist in this system, yet it is widely implemented scale in most of the studies. Delphi uses nine designated questions in order to count the number of positive responses (Table 3). Cochrane back review group developed a scale which is considered the most comprehensive and uncritical among all the available scales. It is considered a quality rating standard scale, followed in most of the review studies for evaluation of the clinical trials. This system also has a lack of numerical scale needed to finalize a value for a clinical trial. As evident from Table 3, few of the points in the three mentioned scales are overlapping. In addition, each scale do possess positive and negative aspects hence, it becomes difficult to decide a best-fit scale for evaluation. To overcome the loopholes present in these scale the authors utilized a novel approach i.e. to apply the three scales together for evaluation of the quality of each clinical trial

on individual basis. To maintain uniformity and ease of application in calculating the individual and final scores for each clinical trial, herein we calculated the responses from these two scales in terms of numerical values 0 to 9 (Delphi system) and 0 to 10 (Cochrane based review scale) which sum up to a final value of 0 to 24 points.<sup>[19]</sup> The scales are applied to evaluate each individual trial and the drawbacks observed per each scale are reported given in Table 4.

#### 3.4. Statistical analysis

For principal component analysis (PCA), four components (scree plot Fig. 2) were observed with %variability (individual and total); PC1: 23.12 (23.12), PC2: 15.83 (38.96), PC3: 13.11 (52.07), and PC4: 11.38 (63.45). A total of 63.45% variability with Kaiser–Meyer–Olkin Measure of Sampling Adequacy (0.659) and Bartlett's test chi square value of 289.58 ( $P \leq$  .000) was observed (Table 5). Around 23.12% variability was observed for the drawbacks; "non-randomized and non-blinded studies," "lack of patient and care provider blinding," "concealed treatment allocation," and "lack of proper drop-out procedures mentioned in the studies." Whereas 15% variation was due to; "lack of/no compliance report for patients" and "no information about co-interventions applied in the study."

Plant	Clinical trail	l Part used	Sample size (n)	Intervention method in intervened groups	Period of treatment	Mechanism reported	Results
Aloe vera	A1 A2	Juice from gel Juice from gel	72 72	1 tablespoonful aloe juice BID 1 tablespoonful aloe juice BID + 2 dibandamida (5, mot behate	42 days 42 days	N/A N/A	$\downarrow$ Blood sugar and triglyceride levels^{[78]} $\downarrow$ Glucose and $\downarrow$ triglyceride^{[79]}
	A3 A4	Leaves extracted gel powder Extract as tablet	67 44	yncencianne (2 mg) abreis Aloe capsules (300 mg BID) Aloe extract tablets (1000 mg 0D)	2 months 2 months	↓Insulin resistance WA	J-HbA1c, LDL, and total cholesterol <sup>[80]</sup> No reduction in fasting blood sugar, HbA1c, total cholosterol Friduceridae, HDL / DL [81]
	A5	Powder of the leaves extracted gel	06	First intervention: Group 1: no treatment. Group 2: aloe powder (100 mg) Group 3: aloe powder (200 mg) Second intervention: nutrition to group 2	3 months 3 months	1Effectiveness of insulin	LFasting and post prandial blood glucose and lipid profile <sup>182</sup>
American ginseng	B1	Opaque gelatin capsule	39	anu s. Konjac-glucomannan blend fiber (6g/day) + ginseng (3g/day)	12 weeks with 4 weeks washout period	finsulin secretion	t HbA1c and lipid panel <sup>83</sup>
	B2	Ginseng root extract	74	Capsules (total 3g/day)	(urussuver) 12 weeks	WA	Safe in T2DM patient with CVS risk (Mucalo et al.,
	B3	Gelatin capsules	19	Ginseng capsules (3g) + oral glucose	4 visits (1 week interval	↓Digestion and ↑insulin secretion	2014) Change in glycaemia <sup>[84]</sup>
	B4	Root of American ginseng	10	criarienge (23y) in each visit Efther placebo or ginseng 3, 6, or 9g	Detween each visity 16 visits with a 3 days	↓Digestion and ↑insulin secretion	No effect on post prandial glycaemia <sup>(85)</sup>
	B5	Dried whole root extract	24	Ginseng capsules (3g/day)	8 weeks with 4 weeks	↑Insulin secretion	<pre>LHbA1c, fasting blood glucose<sup>[86]</sup></pre>
Bilberry	5	Fruit extract	œ	0.47g of Mirtoselect (equal to 50g of freech hilh arrise.)	washout periou Single dose with 2 weeks	Carbohydrate digestion or absorption	LPostprandial glycaemia and insulin <sup>[87]</sup>
Cinnamon	10	Capsule	60	Cinnamon capsules (500 mg BID)	3 months	NA DOI: 1	No change in glucose and lipid profile <sup>[88]</sup>
	D3 D3	Aqueous extract as capsule Whole bark extract as capsule	60 25	1, 3, 6g cinnamon daily Cinnamon 1500 mg/day	40 days 6-7 weeks	↑stimulation of insulin ↑Insulin sensitivity	Userum glucose and lipid profile <sup>vol</sup> No improvement in glucose <sup>1901</sup>
	D4 D5	Capsule Aqueous cinnamon extract	109 79	Cinnamon capsule (1g/day) Capsule (112mg of aqueous cinnamon	90 days 4 months	WA N/A	↓HbA1c <sup>tert</sup> ↓Fasting glucose <sup>[92]</sup>
	D6 D7	Capsule Bark extract as tablet	14 66	Giving cinnamon capsule 1.5g/day Placebo/cinnamon extract at 120 or	30 days 3 months	NA NA	LGlucose, triglycerides and cholesterol <sup>[93]</sup> LFasting blood glucose and HbA1c <sup>[94]</sup>
	D8	Capsule	72	360 g/day. Cinnamon (1 g/day)	90 days	Thrsulin stimulated tyrosine phosphorylation	No significant differences in glucose profile or
	D9	Bark extract as capsule	44	Cinnamon supplement (3g/day).	8 weeks	Thisulin stimulated tyrosine phosphorylation	number of hypoglycemic episodes <sup>[95]</sup> No significant difference in glycemic indicators
	D10	Bark powder as capsule	58	Cinnamon (2 g/day)	12 weeks	fGlucose transporter (GLUT4) and	between arms of the study <sup>(96)</sup> UHbA1c and blood pressure <sup>(97)</sup>
Fenugreek	E2 E1	Seed extract (Fenfuro-TM) Seeds soaked in hot water	174 60	Fenfuro capsule (500 mg BID) Fenugreek seeds soaked in hot water	90 days 6 months	receptor proteins NA ↑ Insulin release	LPost-prandial blood glucose and FBG <sup>1981</sup> LFBG levels and HbA1c <sup>1991</sup>
	ß	Dried ripe seed capsule	69	(10g/day) Fenugreek saponins 6 capsules (TFGs) TID	12 weeks	NA	$\ensuremath{U}\xspace$ and CSQS in the treated group^{(100)}
	E4	Seed powder	24	(u.soy/cap) Powdered fenugreek seeds (10 g/day)	8 weeks	†Insulin	LIBG <sup>(101]</sup>
	E5 E7	Hydro-alcoholic seeds extract Seed powder Seed powder	25 80 30	yogur of win no water. Hydro-alcoholic extract (19/ day) Fenugreek powder (25g/day) Two sachet of Polyherbal formulation (PHF)	2 months 2 months 40 days	↑Insulin release ↑ Insulin release ↑Insulin	LHbA1c and insulin resistance <sup>[102]</sup> LFBS and HbA1c <sup>[103]</sup> LFBG and HbA1c <sup>[104]</sup>
Garlic	FI	Aged garlic extract (Kyolic)	26	containing tenugreek 2.5 g 1200 mg of Aged garlic extract daily	4 weeks with 4 weeks	WA	No extra benefit for adding aged garlic <sup>[1 05]</sup>
	Ę	Action is action concile	CC		Washout	:	1906]

5

(continued)

Table 2 (continued).							
Plant	Clinical trail	Part used	Sample size (n)	Intervention method in intervened groups	Period of treatment	Mechanism reported	Results
	F3 F4	Garlic powder tablets (Allicor) Bulb extract (1 scuna) cansule	60 60	group 1 (1:2g), group 2 (1.6g) and group 3 (2.4g) daily 300 mg Allicor/day Garlic: cansules: //50 mm BID) andred to	4 weeks 17 weeks	↑Insulin secretion ↑Insulin secretion	LBlood glucose <sup>(107]</sup> IGNoemic Tavel <sup>(108]</sup>
	F5	N/A	96	standard therapy Capsules (50 mg/day) added to standard	12 weeks	WA	LFasting blood glucose <sup>(109)</sup>
	F6 F7	Garlic (KWAI) tablet Garlic tablet	60 210	medication Tablets (300 mg TID) 5 groups received gartic (300, 600, 900, 1200, and 1500 mg/day), one took mediformin and one was alsoebo	24 weeks 24 weeks	† Insulin secretion N/A	tFasting blood sugar <sup>(110]</sup> tFBS and HbA1c <sup>(111]</sup>
	F9 F9	Kyolic aged garlic extract Bulb extract (Lasuna) capsules	48 60	Extract (39/day) Extract (39/day) Capsules (250 mg BID) + metformin.	3 months 12 weeks	1 Insulin secretion Sulfur containing metabolites i.e. allicin and its	No change in blood glucose <sup>[17]</sup> Reduction in fasting blood glucose when used with
Gymnema	G1 G2 G3	Water-soluble leaves extract Water-soluble leaves extract Beta Fast GXR (leaves extract)	60 47 100	2 capsules daily (200 mg/cap) Capsule (400 mg/day) Tablets (400 mg BID)	2–30 months 18–20 months 90 days	↑Endogenous insulin ↑Endogenous insulin Beta cells regeneration ↑Insulin levels due to regeneration of the panoreatic hers cells	metrormin (2:50 mg) <sup>1</sup> JInsulin requirements <sup>114</sup> Peduced glucose and glycosylated Hgb <sup>115</sup> Postprandial plasma glucose, HbA1c and pre- urandial plasma nurose concentrations <sup>113</sup>
	G4 G5	Om Santal Adivasi (OSA) Leaves powder	11 20	Capsules (1 g/day) Powder (6 g/day)	6 days One month	1 Insulin secretion NA	TFasting glucose and fserum insulin <sup>[1:4]</sup> (Blood glucose and postprandial blood glucose
Jambolan	도	Dried leaves tea	27	Group 1: <i>Syzygium cumini</i> leaves tea (2g/ day) + placebo tablets, Group 2: placebo tea + glyburide tablets (5 mg BIN). Ground? - placebo tea & tablet	28 days	N/A	No hypoglycemic effect observed <sup>[116]</sup>
	오	Dried leaves tea	27	Supplier curring in the second read of the second read of the second read of the placebot read of the placebot read + globels (5 mg BID), placebot read + closebot rehelts	28 days	WA	↓Hyperglycemic effect <sup>(117]</sup>
Bitter Melon	E 0	Powdered whole karela fruit Dried powder of fruit pulp in capsule	8 129	Powder 50 mg/kg BID Karela 0.5g/day, 1g/day, 2g/day or	7 days 4 weeks	N/A N/A	Enhanced glucose tolerance <sup>(118)</sup> J.Fructosamine however, the hypoglycemic effect was
	6 4	Fresh whole fruit in tablet Methanolic fruit soft extract	50 15	Tablets (6.9/day) + standard medication Extract (5.00 mg BID) + half dose meterration/allenenenaria	4 weeks 7 days	N/A N/A	less utal merunim No significant changes observed <sup>1120]</sup> †Hypoglycemic action <sup>1121</sup> ]
	15	Dried fruit pulp capsule	95	Rarela (2/4 g/day) or glibenclamide (5 mg/	10 weeks	WA	<pre>thbA1c and plasma glucose<sup>(122)</sup></pre>
	91 17 19	Extract of fruits/fissue cultures Dried fruit pulp capsule Charantia Ampalaya capsules Fresh unripe fruit juice	9 40 50	Vegetable insulin doses (10/20/30 IU) Capsule (2000 mg/day) 2 capsule TID Posigifitazone (4 mg/day) or bitter melon wistor. End to A by	One day (single dose) 3 months 3 months 6 months	N/A †Insulin secretion N/A N/A	LBlood glucose <sup>11231</sup> JHA1c and insulin AUC <sup>1241</sup> No significant effect observed <sup>11251</sup> No change in serum glucose <sup>11261</sup>
Maitake	۲L	Fruit bodies in caplets	Two	Juce (30111), 24 1) First participant, MMP caplet (500 mg TID) reduced to 2caplets/ day Second participant, MMP caplet (500 mg	5 months 3 months	TEffect on insulin receptors	†Glycernic control <sup>(127)</sup>
Neem	K2 K2	Powder leave aqueous extract Powder leave aqueous extract	400 90	IIU) Neem extracts (5 mL/day) Capsules (2 g/day) of <i>tulsi</i> leaf powder,	2 months 3 months	LCarbohydrate absorption from gut N/A	<pre>↓Fasting blood sugar level<sup>[18]</sup> ↓Diabetic symptoms<sup>[128]</sup></pre>
Nopal	5 2	Seeds powder N/A	55 Study 1: 7 Study 2: 14	-02%26	40 days 1 vist/each meal (1 week washout period 4 visits (1 week washout period between meals)	N/A N/A	LFasting and postprandial blood glucose <sup>(129)</sup> LPIasma glucose-dependent insulinotropic peptide peaks and serum insulin <sup>(130)</sup>
	L2	Fresh and tender stems	32	nopal		†Insulin sensitivity is suggested	↓Glucose and ↑hypoglycemia <sup>[131]</sup>

(continued)

6

Plant	Clinical		Sample	Intervention method in intervened			
	trail	Part used	size (n)	groups	Period of treatment	Mechanism reported	Results
				Group 1: broiled nopal stems (500 g), group 2: only water (400 mL), Group 3:	Single dose, 1 week washout between		
	<u>c</u>	Channel	oc	nopal, water and broiled squash	each intervention.	VI V	[Commercial condition [132]
	3 4	Dehydrated extract, capsulated	9	300 you muyaa 30 capsules of dehydrated nopal extract	Single dose	N/A	Volumer and mount to the proving the test of t
	L5	Heated blended crude stem	œ		5 separate interventions	N/A	LSerum alucose <sup>[132]</sup>
				brolled, blended brolled, blended crude, and heated blended) and 1 water as placebo.	(72 hs between them)		
	L6	Dried, capsulated	10	30 nopal capsules	Single dose	N/A	No hypoglycemic effect observed <sup>[132]</sup>
			14	10 nopal capsules TID.	1 week		
Onion	M1	Fresh onion cut into slices	84	Crude fresh slices (100 g), standard	Single dose	Improved and regenerated cells	Lelood glucose and FBG <sup>[133]</sup>
Psyllium	N1	Psyllium pre-mixed in cookies	77	Cookies containing either flaxseed/psyllium/ nlaceho (10 o/dav)	12 weeks	N/A	LFBG and HbA1c <sup>f134]</sup>
	N2	Psyllium pre-mixed in cookies	51	cookies containing either flaxseed/	12 weeks	N/A	↓FBG and HbA1c <sup>ti 35]</sup>
	SN	Fiber psyllium (Metamucil)	37	psyllium/placebo (10g per day) Psyllium (3.4 a BID) nsyllium (6.8 a BID) nr	12 weeks	I Carbohvdrate absorption	IFBG and HbA1c <sup>[136]</sup>
	2		5	placebo.			
	N4	Soluble fiber	40	Soluble fiber (10.5 g) daily	8 weeks	U CHO absorption/digestion	LGlucose level <sup>[137]</sup>
	SN	Psyllium fiber	18	6.8g psyllium twice in the first visit and placebo in the crossover visits.	One day of treatment for each group (crossover)	LAccess of glucose to the gut	UPBG and insulin concentrations <sup>(138)</sup>
Siberian ginseng	01	Purified solution of extract	75	Extract of Siberian ginseng (480 mg/day), American ginseng (480 mg/day), or	3 months	flucose induced insulin secretion	↓Fasting and post prandial blood sugar <sup>d1391</sup>
Turmeric	P1	(Sina Curcumin)	70	Curcumin (80 mg/day)	3 months	N/A	LHbA1c, FBG, TG, and BMI <sup>[140]</sup>
	P2	Capsule	100	Curcuminoids capsule (150 mg BID)	3 months	<pre>LSerum A-FABP levels</pre>	↓ Blood glucose with anti-diabetic effects <sup>[141</sup>
	P3	Rhizomes	60	2 g turmeric + standard metformin therapy.	4 weeks	↑Beta cell stimulation	LFasting plasma glucose <sup>[16]</sup>

7

Table 3

The scales used for evaluation of clinical trials.
--

Cochrane back review group list	Final Delphi list	Jadad score calculation
Was the method of randomization adequate?	<ol> <li>Treatment allocation         <ul> <li>(a) Was a method of randomization performed?</li> <li>(b) Was the treatment allocation concealed?</li> </ul> </li> </ol>	Was the study described as randomized (this includes words such as randomly, random, and randomization)?
Was the treatment allocation concealed?		Was the method used to generate the sequence of randomization described and appropriate (table of random numbers, computer generated, etc.)?
Were the groups similar at baseline regarding the most important prognostic indicators?	2. Were the groups similar at baseline regarding the most important prognostic indicators?	Was the study described as double blind?
Was the patient blinded to the intervention?	3. Were the eligibility criteria specified?	Was the method of double blinding described and appropriate (identical placebo, active placebo, dummy, etc)?
Was the care provider blinded to the intervention?	4. Was the outcome assessor blinded?	Was there a description of withdrawals and dropouts?
Was the outcome assessor blinded to the intervention?	5. Was the care provider blinded?	Deduct one point if the method used to generate the sequence of randomization was described and it was inappropriate (patients were allocated alternately, or according to date of birth, hospital number, etc).
Were co-interventions avoided or similar?	6. Was the patient blinded?	Deduct one point if the study was described as double blind but the method of blinding was inappropriate (e.g., comparison of tablet vs injection with no double dummy).
Was the compliance acceptable in all groups?	7. Were point estimates and measures of variability presented for the primary outcome measures?	
Was the drop-out rate described and acceptable? Was the timing of the outcome assessment in	8. Did the analysis include an intention-to-treat analysis?	

Furthermore, no information about the "intention-to-treat-analysis" and "timing of outcome assessment," was loaded in PC3 with individual variation of 13.11%. Finally, "non-blindness of the outcome assessor" contributed 11.38% to the total variance (63.455%). A three-dimensional representation of the factors loaded in components is shown in Figure 3.

For Pearson's correlation (Table 6), none of the pair was observed with a negative correlation however, the drawback of "mentioning the baseline characteristics for the groups" was found to have no significant correlation with any other drawback extracted from the study. With the same concept of evidence, PCA showed no loading with significant Eigen value for this drawback. The reason is due to sparse distribution of current drawback in the reported clinical trials. The Pearson's correlation between "intention-to-treat-analysis" and "outcome assessment method" again confirms the loading for both the drawbacks in PC3, and so on. The descending order of the drawbacks in these clinical trials, based on PCA and Pearson's correlation may be constructed as;

["Non-randomized and non-blinded," "concealed treatment allocation," "non-blindness of patient and care provider," "lack of drop out procedures"] > ["lack of patients compliance and cointerventions reports"] > ["non-inclusion of intention-to-treatanalysis and timing of outcome assessment"] > ["outcome assessor non-blind"] > [missing to mention the baseline characteristics of the groups].

Figure 4 represents the descending order of occurrence for these drawbacks.

#### 4. Scoring of clinical trials (jadad, Delphi, and, cochrane scales)

For simplicity and leniency, an internal grading scale (points) was applied; 6 or below (any negative value) "very poor quality clinical trial," 7 to 12 "poor quality clinical trial," 13 to 18 "acceptable quality clinical trial," and 19 to 24 "good quality clinical trial." Beside the two excellent studies (D10, I8) the percentage for good quality clinical trial observed was 13.5%. The very poor and poor quality clinical trials makes the major proportion (67.6%) of these studies (Table 7).

#### 5. Discussion

This study presents a generalized view of the major drawbacks observed in the clinical trials selected and evaluated. The forthcoming discussion is a section-wise classification with extensive explanation of the drawbacks extracted;

#### 5.1. Selection and identification of the plant source

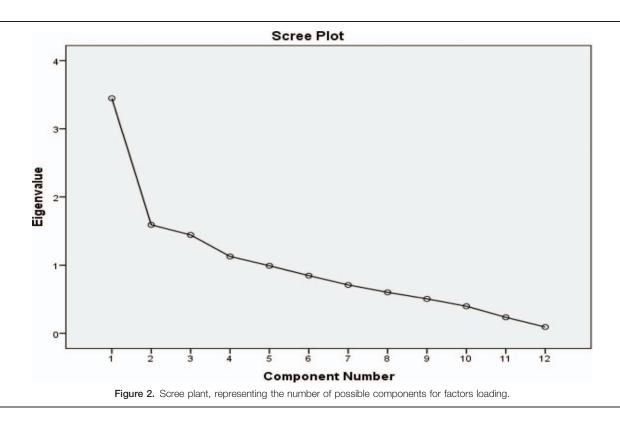
To commence a clinical trial, the identification and quality of the source (natural product) is utmost important. Sufficient background information regarding the identity of the selected source is very essential. Plants may vary in terms of quality and quantity of the active principles present which is due to variation in geographical origins. Hence, the differences in environment, temperature, irrigation, salinity, stress, altitude, and seasonal variation may affect the composition of plant phytochemicals. A lack of very basic and essential information about the herbs used (family, genus, species and geographical origin, phytochemistry and quantification, and mechanism of actions, etc) was witnessed in these studies, which are strictly needed for a herb to be worked on as mentioned by Heinrich et al.<sup>[20]</sup> Such information regarding the species and its phytochemistry may help researchers and stakeholders to dig deeper at mechanistic and molecular level to isolate the compound of interest for an effective control of diabetes and related comorbidities. The proper evidence regarding ethnopharmacological and ethnomedicinal value of the plants reported,<sup>[21,22]</sup> is of prime importance.

Table 4

			Jada	d defi	ciencie	S	_	_		D	elphi	defi	cienc	ies				_	-		Coch	rane	defic	cienci	es				
Plant	Study #	а	b	с	d	е	Jadad Score <sup>[5]</sup>	а	b	C	d	е	f	g	h	i	Delphi score <sup>[9]</sup>	а	b	c	d	е	f	g	h	i	i	Cochrane score <sup>[10]</sup>	Total score <sup>[24]</sup>
Aloe vera	A1	Х	Х	Х	Х		1	Х	Х			Х	Х	-			3	Х	Х			Х	Х	Х	Х		-	1	5
	A2 A3	Х	Х	Х	Х		1 5	Х	Х			X X	X X			Х	3 6	Х	Х			X X	X X	Х	Х			1 8	5 19
	A4						5			Х			Х			X	5			Х		Х			Х			6	16
American ginseng	A5 B1	Х	Х	X X	X X	Х	0 3	Х	Х	Х	Х	Х	X X	X X		Х	1 6	Х	Х	Х	X X	X X	Х	X X	Х	Х		0 7	1 16
American ginoeng	B2						5					Х	Х	Λ		X	6				~	Х	Х	Λ				8	19
	B3 B4		Х	X X	X X		1 3		X X	Х	X X	X X	X X				4 3	Х	X X	Х		X X	X X		X X			4 3	9 9
	B5			Χ	Λ		5		Λ	~	~	Λ	X				8		~	Λ		X	~	Х				7	20
Bilberry Cinnamon	C1 D1		X X			X X	2 2									Х	7 9	X X							Х	X X		5 7	14 18
omitanion	D2		Х	Х	Х	Х	0		Х			Х	Х			Х	4	Х	Х			Х	Х	Х		Х		1	5
	D3 D4	Х	Х	Х	Х	Х	2 3	Х	Х			Х	Х	Х		Х	5 6	Х	Х		Х	Х	Х			Х		6 7	13 16
	D5		Х				3					Х		Λ		Х	6	Х			~		Х					7	16
	D6 D7		X X	Х	X X	Х	0 1		Х			X X	Х			X X	5 6	X X	Х			Х	X X	X X	Х	Х		1 4	6 11
	D8		Х		Λ	Х	2					X					7	Х					X	Λ		Х		5	14
	D9 D10		Х				3 5									Х	8 9	Х										9 10	20 24
Fenugreek	E1					Х	4					Х				Х	5						Х			Х		7	16
	E2 E3			Х	Х	Х	2 5					Х	Х	Х			6 7				Х	Х	Х	Х	Х	Х		3 8	11 20
	E4	Х	Х	Х	Х		1	Х	Х	Х	Х	Х	Х	Х			-1	Х	Х	Х	Х	Х	x	Х	Х			-3	-3
	E5 E6		X X	Х	Х	Х	2 1		X X	Х	Х	X X	Х	Х			4 3	X X	X X	Х	Х	Х	X X		Х	Х		2 3	8 7
	E7	Х	Х	X	Х		1	Х	X	~		Х	x	X		Х	3	Х	x	~	x	x	Х		Х			3	7
Garlic	F1 F2		X X		X X		1 1					X X				Х	6 7	X X					X X					6 6	13 14
	F3		Х		Х		1										9	Х							Х			6	16
	F4 F5	Х	X X	X X	X X	X X	0 0	Х	X X			X X	X X	X X	х	X X	3 3	X X	X X		X X	X X	X X	Х	Х	X X	Х	3 -1	6 2
	F6	Х	Х	Х	Х	Λ	1	Х	Х			X	Х		Λ	Х	3	Х	Х		~	Х	Х	Λ	Λ	~		5	9
	F7 F8	Х	X X	X X	X X	Х	1 0	Х	X X			Х	X X	X X		X X	4 3	X X	X X		Х	X X	X X	Х	Х	Х		4 0	9 3
	F9		Х	Х	Х	X	0		Х			Х	Х	Х		X	4	Х	Х		Х	Х	Х	Λ	X	X		1	5
Gymnema	G1 G2	X X	X X	X X	X X	Х	1 0	X X	X X			X X	X X	X X		Х	4 3	X X	X X		X X	X X	X X			Х		5 4	10 7
	G3	Х	Х	Х	Х		1	Х	Х			Х	Х	Х		Х	3	Х	Х		Х	Х	Х					5	9
	G4 G5	X X	X X	X X	X X	X X	0 0	X X	X X	Х		X X	X X	X X		X X	2 3	X X	X X	Х	X X	X X	X X			X X		3 4	5 7
Jambolan	H1	~	Х	X	Λ	Х	2	Λ	Λ			Х	~	Λ			8	X	~		~	X	Х		Х	Х		5	15
Bitter Melon	H2  1		X X	Х	Х	X X	2 0		Х	X X	Х	X X	Х	Х	Х	Х	3 0	Х	Х	X X	Х	Х	X X		Х	Х	Х	2 -1	7 -1
DILLEI MEIDIT	12					~	5			x		X		~			6	~	~	x	~	~	x					7	18
	13 14	Х	X X	X X	X X	Х	1 0	Х	X X	Х		Х	X X	Х		X X	5 -4	X X	X X	Х	X X	Х	Х	X X	Х	Х		5 -8	11 -12
	15		Х		Х		1	~	~	~		Х		~		Х	6	Х	~	~	~	~	Х	Λ	~			6	13
	16 17	Х	Х	Х	Х	Х	0 5	Х	Х	Х		X X	Х	Х		Х	-3 7	Х	Х	Х	Х	Х	X X			Х		-2 8	-5 20
	18						5					Λ					9											10	24
Maitake	19 J1	Х	X X	X X	X X	X X	0 0	Х	X X	Х	Х	X X	X X	X X		X X	-1 1	X X	X X	Х	X X	X X	X X		Х	X X		-3 3	-4 4
Neem	K1		Х	Х	Х		1		Х	X	~	Х	Х	Х		Х	2	Х	Х	X	Х	Х	Х					2	5
	K2 K3	X X	X X	X X	X X	X X	0 0	X X	X X			X X	X X	X X		X X	3 3	X X	X X		X X	X X	X X			X X		4 4	7 7
Nopal	L1	x	Х	Х	Х		1	X	Х			Х	Х	Х		Х	0	Х	Х		Х	Х	Х		Х			1	2
	L2 L3	Х	X X	Х	Х	X X	0 2	Х	Х		X X	X X	Х	Х		X X	-2 3	X X	Х		Х	Х	X X		X X	X X		-4 3	-6 8
	L4	Х	Х			Х	2	Х		Х	X	Х				Х	0	Х		Х			Х		Х	Х		1	3
	L5 L6	X X	X X			X X	2 2	X X		¥	Х	X X				X X	3 0	X X		Х			X X	Х	X X	X X		3 -1	8 1
Onion	M1	x	x	Х	Х	X	0	X	Х	X X	^	Х	Х	Х		Х	0	x	Х	x	Х	Х	Х		x	x		1	1
Psyllium	N1 N2			X X	X X		3 3		X X	Х		X X	X X			X X	5 3		X X	Х		X X	X X	Х				6 5	14 11
	N3		Х		Х		1			Х					Х	Х	5	Х		Х					Х		Х	4	10
	N4 N5		X X	X X	X X	Х	1 0		X X	X X		X X	X X	X X		X X	2 2	X X	X X	X X	X X	X X	X X	Х	Х	Х		1 3	4 5
Siberian ginseng	01		x	Λ	Х	x	0		~	~		Х	x	~			7	x	~	~	~	x	Х		Х	x		4	11
Turmeric	P1 P2		Х	Х	X X	Х	3 0		Х			X X	Х	Х		X X	7 2		Х		Х	Х	X X		X X	Х	Х	8 1	18 3
	P3		x	X	X	x	0		x			Х	x	x		Х	2		x		x	x	Х	Х		x	x	1	3
	P4						5					Х				Х	7						Х		Х			8	20

### limitations, individual and total score calculated for each clinical trial based on Jadad, Delphi and Cochrane scales.

Jaded deficiencies: a; randomization mentioned, b; randomization method, c; double blind words, d; double blind method, e; description of withdrawals and dropouts. Delphi scale deficiencies: a; randomization performed, b; treatment allocation concealed, c; similarity at baseline, d; eligibility criteria specified, e; outcome assessor blinded, f; care provider blinded, g; patient blinded, h; point estimates and of variability presented for the primary outcome measured, l; intention-to-treat analysis. Cochrane scale deficiencies: a; randomization adequate, b; treatment allocation concealed, c; similarity at baseline, d; patient blinded, e; care provider blinded, f; outcome assessor blinded, g; co-interventions avoided or similar, h; compliance acceptable, l; description of withdrawals and dropouts, j; similarity in timing of the outcome assessment.



#### 5.2. Part of natural product used and its phytochemistry

Every individual part of a plant may vary with respect to the other part of the same plant in terms of nature of active ingredients or even the amount of similar active ingredient.<sup>[23]</sup> For instance, the antidiabetic effect was studied for seeds and leaves of Jambolan in these clinical trials. The seeds were observed with prominent antidiabetic effect whereas, the leaves for the same plant exhibited a lack of activity in diabetes. This is a self-explanatory evidence to choose wisely during selection of plant part as it may vary in phytochemistry.

### 5.3. Effects of extraction methods, temperatures and solvents upon the final dosage form preparation

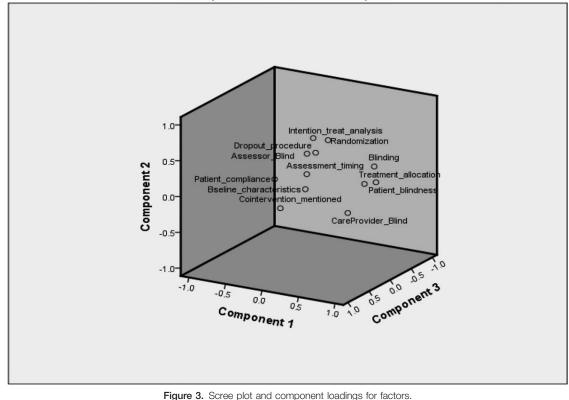
The process-selection for dosage form preparation (extract, tea, infusion, essential oil, etc), exerts a subtle difference in the final outcomes of a study. The phenomenon has been mentioned in very detail in previous reports.<sup>[24–26]</sup> For example, Nopal was applied in the form of steamed as well as broiled steamed dosage form in these reported clinical trials. A proper explanation is missing regarding part, dosage form of Nopal used, and the effect of heat/difference in composition of steamed and broiled steamed

#### Table 5

Principal components loading (PCA) for factors analyzed in clinical studies and KMO and Bartlett's test.

Factors	PC1	PC2	PC3	PC4
(A) Clinical trial was randomized or not?	0.610	0.141	0.140	-0.463
(B) Clinical trial was blinded or non-blinded?	0.665	-0.556	0.010	-0.032
(C) Treatment allocation was concealed or not?	0.806	-0.141	-0.213	0.123
(D) The outcome assessor was blinded or not?	0.270	0.399	-0.157	-0.610
(E) Patient was blinded in the study or not?	0.866	-0.286	-0.217	0.125
(F) The care provider was blinded or not?	0.634	0.186	-0.543	0.281
(G) The intention to treat analysis, was mentioned in clinical trial?	0.416	-0.066	0.602	-0.197
(H) Proper drop out procedure was mentioned?	0.640	0.249	0.320	-0.098
(I) Was the patient compliance for the clinical trial reported?	0.285	0.624	0.328	0.206
(J) Was the timing of outcome assessment mentioned?	0.111	-0.267	0.628	0.352
(K) Was the baseline characteristics for the group mentioned?	0.233	0.121	0.203	0.299
(L) Was any co-interventions mentioned?	0.168	0.654	-0.068	0.356
Variability %	23.12	15.83	13.11	11.38
Cumulative %	23.12	38.96	52.07	63.455
KMO and Bartlett's test				
Kaiser-Meyer-Olkin measure of sampling adequacy		0.659		
Bartlett's test of sphericity		Approx. Chi-square		289.58
		degree of freedom		66
		Significance		0.000

#### Component Plot in Rotated Space



Nopal dosage form in terms of active drug amount and therapeutic effects.

#### 5.4. Use of toxic and hazardous solvent for dosage form preparation

The use of toxic and hazardous solvents for extraction may be problematic. One of the clinical trial for fenugreek applied hydroalcoholic solvent for extract preparation. Another clinical study for bitter melon applied a technique for proper phytochemical screening which is interesting to see however, the same study utilized toxic solvents of carbon tetra chloride and benzene for

extraction which are well known to release highly toxic phosgene fumes when heated. Hence, toxicity profile needs to be reported for these extracts in preclinical studies. An effective widely used alternative approach now-a-days is, the use of green solvent and green extraction.<sup>[27]</sup>

#### 5.5. Clinical phase selection for study (Phase 0-V)

Phase-0 is a preliminary step in any clinical study where subtherapeutic dosing is tested in about ten individuals in order to determine the pharmacokinetics and pharmacodynamics profile.<sup>[28]</sup> This supportive data helps to safely administer any herb or

	Α	В	C	D	E	F	G	H	I.	J	K	L
A	1											
В	0.394 <sup>*</sup>	1										
С	0.305*	0.459 <sup>*</sup>	1									
D	$0.285^{\dagger}$	-0.052	0.181	1								
Е	0.389*	0.771*	0.699*	0.067	1							
F	0.157	0.176	0.656*	0.207	$0.600^{*}$	1						
G	0.252 <sup>†</sup>	0.223	0.242 <sup>†</sup>	0.108	0.248 <sup>†</sup>	-0.034	1					
Н	0.423 <sup>*</sup>	0.252 <sup>†</sup>	0.383*	0.184	0.372 <sup>*</sup>	0.251 <sup>†</sup>	0.330*	1				
I	0.222	-0.076	0.105	0.063	0.043	0.155	0.149	0.343*	1			
J	-0.062	0.115	0.115	-0.144	0.029	-0.106	0.270 <sup>†</sup>	0.138	0.039	1		
К	0.108	0.140	0.095	0.037	0.154	0.052	0.052	0.099	0.180	0.070	1	
L	0.087	-0.151	0.012	0.081	0.077	0.261 <sup>†</sup>	0.013	0.154	0.278 <sup>*</sup>	-0.051	0.080	1

\* Correlation is significant at the .01 level (2-tailed).

<sup>+</sup> Correlation is significant at the .05 level (2-tailed).

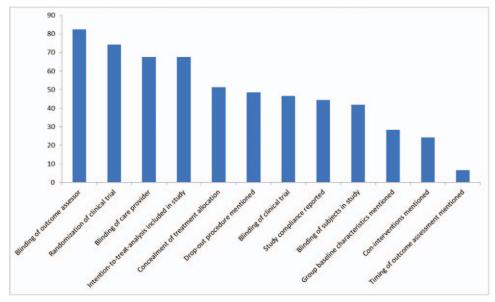


Figure 4. Descending order for drawbacks based upon "no" or "not reported" responses extracted from clinical.

herbal product in human participants, without compromising the subject's rights and values. The data regarding toxicity and sub-therapeutic dosing, that is, Phase-0, is not included in any clinical trial mentioned here. In addition, the clinical trials in this systemic review are mostly reported at a preliminary level of Phase-I/II which necessitates a major data regarding Phase III–V.

#### 5.6. Blinding and concealment of study

Natural products such as cinnamon, onion, and garlic possesses a particular smell/aroma and taste, the masking of which is utmost important to avoid any ambiguities/biasness in a study. Furthermore, to avoid any data manipulation, clinical studies needs to be of double-blind nature where both; the care provider/ product administrator and outcome assessor are blinded towards the product used, protocols applied, subjects group assigned, and parameters/data to be studied.<sup>[29,30]</sup> Unfortunately, majority of the clinical trials herein were observed to be non-blinded or single blinded on behalf of patients, health care providers or outcome assessors.

#### 5.7. Duration and compliance of clinical trials

The duration for these clinical trials ranged from week to months including 6 (cinnamon) and 20 months (gymnema) which are too lengthy and may be pose risks in certain conditions. No doubt,

diabetic patients are asked to continue antidiabetic medications on a regular basis however, the co-administration of a natural product with conventional medication may produce unavoidable circumstance due to potential herb-drug interactions in such chronic used patient. Thus more lengthy studies with frequent dosing may lead to non-compliance which was observed in all of the clinical trials reported here.<sup>[31–33]</sup>

#### 5.8. Potential herb-drug interactions

Severe or life threatening adverse effects have been reported when herbs are co-administered with conventional medicines. For example, bitter melon alongwith oral hypoglycemic may decrease blood glucose level<sup>[34,35]</sup> whereas, Aloe vera alongwith insulin/ oral hypoglycemic potentiates the hypoglycemic effect hence, needs a proper caution.<sup>[34,36]</sup> These clinical trials were unable to explain; how to co-administer the plant with conventional drugs? What is the half-life, excretion ratio/rate, plasma protein binding, and clearance mechanism for extract/herbs studied? Most of the clinical trials used Metformin (half-life: 6.2 h); however, none of them mentioned the dosage frequency for the natural product, information about co-administration, dosage-gap, half-life of natural products used, metabolic pathways and enzymes involved, as well as any herb-drug interactions for the products studied. For example, clinical trial for turmeric and metformin observed a pronounced effect, yet no any prior information were available for such effect.

#### Table 7

Scoring for clinical trials based on in-house grading sca	le (0–24 points).		
Quality of trial based on assigned scale	Frequency (N)	Percent (%)	Cumulative Percent
Very poor quality clinical trials (6 and below, i.e., negative value)	25	33.8	33.8
Poor quality clinical trials <sup>[7–12]</sup>	25	33.8	67.6
Acceptable quality clinical trials <sup>[13-18]</sup>	14	18.9	86.5
Good quality clinical trials <sup>[19-24]</sup>	10	13.5	100.0
Total	74	100.0	

#### 5.9. Dose of the natural product used

A dose of 1 to 6 g/day was observed in most of these clinical trials which apparently seems too high for any health related condition treatment. The question rises of how the powder/extract was converted to tablet/capsule with such a high amount? Based on size availability, "000" capsule is able to encompass a dose up to 1g (subjected to natural product density as it may can reduce to 700/800 mg in case of dense powders). Above all, administering the allowable powder amount/capsule with a frequency of three time/day is still unable to deliver a dose of 3 g or above whereas, a number of clinical trials reported a dose up to 6g/day. In particular, patient using conventional drugs (on conventional therapy) were given such high doses 3 to 4 times/day. This is a high risk trial with more chances and risks of life threatening herb-drug interactions. These studies completely skipped/failed to report proper information for managing the high doses/day in capsules, especially cinnamon (6g), fenugreek (10g), and nopal (500g).

#### 5.10. Placebo or psychological effect

Improper masking in some cases may produce psychological effects. One of the reported study using coconut oil for a placebo group observed alike effects in the all groups<sup>[37]</sup> which was explained due to a psychological phenomenon related to placebo. Most of the clinical trials reported herein were observed with a lack of proper coding/process, for natural products carrying intense smell.

#### 6. Future perspectives and recommendations

### 6.1. Ethnopharmacological relevance of the plant with the study

To conduct a herbal clinical trial, it is essential to know its source (family, genus, species), ethnobotanical/ethnopharmacological relevance with the study, part of the plant used and phytochemical profile, preclinical, and toxicity data available as well as the information regarding the PKs and PDs of the herbal active ingredients.<sup>[20–22]</sup>

#### 6.2. Identification and geographical information

Geographical location may affect the quality and quantity of active ingredient in a plant thus proper identification of geographical locations alongwith preliminary quality variation and standardization studies play a vital role for unification of the source intended for any clinical trial.<sup>[38,39]</sup> The pharmacological activities and toxicity profile must be ensured in animal and in vitro models as this will ease the uniformity of dose applied for an optimum activity of the plant.

#### 6.3. A need for extraction or isolation does exist?

Albeit, it's a tiresome job with much investment to isolate an active chemical whereas, herbal extract/powders are easy to apply/use which adds an additional advantage of synergism. This made a dogma shift more toward the use of herbs and herbal products. However, when it comes to composition, quantity, mechanism of action, and PKs and PDs of the active drug, its tricky at times to study herbal samples as they are mixture of multicomponent.<sup>[40]</sup> Thus isolation of active principle is highly

recommended as it is far better in order to evaluate the effect of a herbal drug at molecular or genetic level and to market the lead molecule as a potential drug candidate. For instance, the hypoglycemic polypeptide-p or p-insulin in *Momordica charantia*<sup>[41]</sup> is yet to be marketed. Likewise, eleutherosides presence makes Siberian ginseng more effective compared to *Panax ginseng* as a proper mechanism has been proposed for eleutherosides.<sup>[42]</sup>

#### 6.4. Selection and preparation of final dosage

Due to variation in extraction tools (shorter and greener extraction) and parameters (temperature, solvent, particle size, length of extraction, pressure used during extraction and combination of solvents), the final dosage form may vary in concentration and activity of the active drug.<sup>[24-26]</sup> Powder samples (more surface area) are known to enhance the solubility, absorption, PKs, and PDs of the herbal drugs or extracts. For example, the clinical trial for psyllium observed a marked difference in activity for soluble fibers Vs whole seeds. Similarly, bitter melon juice showed pronounced effect compared to the fruit powder. For temperature effect, dehydrated Nopal study showed no results whereas, for drying effect, shade dried bitter melon revealed no effect compared to fresh and unripe fruit. Currently, the researchers are focusing to prepare the nanodosage forms (nano-gels, micelles, nanoparticles and nanoemulsions) which are more target-oriented and effective at low doses. Curcumin-nano-micelle in one clinical trial exhibited excellent results.

#### 6.5. Dataset available for clinical phases studied (Phase 0-V)

Proper literature data for Phase 0-V is necessary. Phase-0, though necessary to determine the sub therapeutic/starting dose/toxicity and PKs in human, is often not mandatory for plants with well-known ethnopharmacological background. Thus background information is very important to decide the clinical trials phase.<sup>[43]</sup>

### 6.6. Implementation of plan for short duration, multicenter and large scale study

Clinical trials with shorter duration are more effective, particularly in a population where the patient is either asked to pause/drop the conventional therapy during a clinical study or the subjects are maintained on conventional and natural products together. This will avoid unnecessary life threatening consequences due to herb–drug interactions.<sup>[29,30]</sup>

#### 6.7. Strategy for treating co-markers or stress-relatedmarkers in diabetes

A high level of stress prevalence have been reported in diabetic population. Various byproduct such as Amadori, advanced glycation end products (glyoxal, methyl glyoxal, fructosamine, etc), or inflammatory (interleukin-1 $\beta$ , insulin-like growth factor 1 [IGF-1] and monocyte chemoattractant protein 1, etc) and stress-related markers (thiobarbituric acid-reactive substances, glutathione, Catalase, Superoxide dismutase, etc) may be interesting and fruitful to study. These clinical trials may help eliminate/reduce the burden of diabetes and its comorbid-ities.<sup>[44,45]</sup>

Table 8	
Additional points suggested by authority	ors for quality of clinical trials and its evaluation.
Ethnopharmacological relevance of the plant	Proper preliminary literature or data (in vitro animal models, cell culture studies, etc) needed to establish the role in diabetes
Identification and taxonomy of plant a. information regarding taxonomy	Identification of the correct plant and its part via authentic sources including herbarium, taxonomist, botanist and botanical gardens
b. information about plant part to use	Phytochemical screening for different plant parts with in vivo and in vitro models of pharmacological activities
c. quality variation and standardization	Quality variation for the same plant in terms of different geographical origins need to be standardized through green, short and reproducible analytical and pharmacological tools
Pharmacovigilance data of plant	Safety and efficacy data for Phase-0 with an extensive preclinical model for toxicity studies needed in order to rule out the side and adverse effects at a proper dose
Inclusion of co-markers treatment	Various non-conventional markers of stress, inflammation, glycation end products, etc, needs to be evaluated alongside the conventional markers

## 6.8. Translation of the clinical trials into special populations

In addition to adult male/female subjects, it would be more helpful to conduct these clinical trials with caution in special population (pregnant, breast feeding women, and geriatric).

#### 6.9. The need for a mechanistic approach

The herbs/herbal mixture may be challenging to determine the phytochemical profile hence, isolation is more preferable to overcome this loophole. However, if not required, a proper phytochemistry, suggested mechanism of action, metabolizing enzymes, and clearance pathways are least to be determined for any herbal product to be studied in a clinical trial.

#### 7. Conclusion

Apart from the loopholes and drawbacks of the clinical studies reported, the authors worked to add few additional important points (Table 8), which includes; the availability of data regarding ethnopharmacological relevance, pharmacovigilance of medicinal plant (identification of plant and its part to be used with proper phytochemical profile) and intention to focus on comarkers in diabetes. These points may facilitate researchers to plan a clinical trial with high quality and uniformity.

#### 8. Final note

The aim of the study was purely to evaluate the quality of reported clinical trials for natural products in diabetes and it does not aim to establish superiority of one clinical trial over the other nor does it intend to provide a comparison for the quality of researchers.

#### **Author contributions**

RA conceived the idea and designed the study with LHA and HNA. RA and all authors conducted literature review and wrote the introduction. RA, LHA, HNA along with MAA wrote the methodology. All the authors contributed in evaluation of each and individual clinical trial and scoring them on an excel sheet. LHA and HNA alongwith AFA, LSA, KNA, and HJA wrote the body parts including; ethnopharmacological relevance, clinical trials evaluation and schedules. RA wrote the discussion and future prospective whereas RA along with LHA and MAA performed statistical analysis. RA edited the final draft and all the authors reviewed and approved the final manuscript. Conceptualization: Rizwan - Ahmad, Lina Hussain AlLehaibi. Data curation: Rizwan - Ahmad, Lina Hussain AlLehaibi, Hind Nasser AlSuwaidan.

- Formal analysis: Rizwan Ahmad.
- Funding acquisition: Majed A Alkhathami.
- Investigation: Rizwan Ahmad.
- Methodology: Rizwan Ahmad, Ali Fuad Alghiryafi, Lyla Shafiq AlMubarak, Khawlah Nezar AlKhalifah, Hawra Jassim AlMubarak.
- Resources: Hind Nasser AlSuwaidan, Ali Fuad Alghiryafi, Khawlah Nezar AlKhalifah, Majed A Alkhathami.
- Software: Hawra Jassim AlMubarak.
- Supervision: Rizwan Ahmad.
- Validation: Rizwan Ahmad.
- Writing original draft: Rizwan Ahmad, Lina Hussain AlLehaibi.
- Writing review & editing: Rizwan Ahmad, Hind Nasser AlSuwaidan, Ali Fuad Alghiryafi, Lyla Shafiq AlMubarak, Khawlah Nezar AlKhalifah, Hawra Jassim AlMubarak, Majed A Alkhathami.

#### References

- Piero MN. Diabetes mellitus—a devastating metabolic disorder. Asian J Biomed Pharm Sci 2015;4:1–7.
- [2] Ozougwu O. The pathogenesis and pathophysiology of type 1 and type 2 diabetes mellitus. J Physiol Pathophysiol 2013;4:46–57.
- [3] Warjeet Singh L. Traditional medicinal plants of Manipur as antidiabetics. J Med Plants Res 2011;5:677–87.
- [4] A S , M N . A review of types 1 and 2 diabetes mellitus and their treatment with insulin. Am J Ther [Internet] 2006;13:349–61.
- [5] Federation ID. IDF Diabetes Atlas—2019. International Diabetes Federation; 2019. 144 p.
- [6] Necyk C, Zubach-Cassano L. Natural health products and diabetes: a practical review. Can J Diabetes [Internet] 2017;41:642–7.
- [7] Barbagallo M, Dominguez LJ. Diabetes and clinical research magnesium and type 2 diabetes: an update ClinMed. Int J Diabetes Clin Res 2015;2:1–5.
- [8] Medagama AB, Bandara R. The use of Complementary and Alternative Medicines (CAMs) in the treatment of diabetes mellitus: Is continued use safe and effective? Nutr J 2014;13:1–9.
- [9] Bjorklund G, Dadar M, Pivina L, et al. The role of zinc and copper in insulin resistance and diabetes mellitus. Curr Med Chem 2020;27: 6643–57.
- [10] Joseph B, Jini D. Antidiabetic effects of Momordica charantia (bitter melon) and its medicinal potency. Asian Pacific J Trop Dis 2013;3:93–102.
- [11] Marles RJ, Farnsworth NR. Antidiabetic plants and their active constituents. Phytomedicine [Internet] 1995;2:137–89.
- [12] Akhondzadeh S. The importance of clinical trials in drug development. Avicenna J Med Biotechnol 2016;84:
- [13] Barnes RW. Understanding investigative clinical trials. J Vasc Surg 1989;9:609–18.

- [14] Shanmugasundaram ERB, Rajeswari G, Baskaran K, et al. Use of Gymnema sylvestre leaf extract in the control of blood glucose in insulindependent diabetes mellitus. J Ethnopharmacol 1990;30:281–94.
- [15] Baskaran K, Ahamath BK, Shanmugasundaram KR, et al. Antidiabetic effect of a leaf extract from Gymnema sylvestre in non-insulindependent diabetes mellitus patients. J Ethnopharmacol 1990;30:295– 305.
- [16] Maithili Karpaga Selvi N, Sridhar MG, Swaminathan RP, et al. Efficacy of turmeric as adjuvant therapy in type 2 diabetic patients. Indian J Clin Biochem 2015;30:180–6.
- [17] Balamash K, Albar O, Wang Q, et al. Effect of Kyolic<sup>®</sup> aged garlic extract on glycaemia, lipidaemia and oxidative stress in patients with type 2 diabetes mellitus. J Diabetes Res Clin Metab 2012;1:18.
- [18] Dineshkumar B, Analava M, Manjunatha M. Antidiabetic and hypolipidaemic effects of few common plants extract in type 2 diabetic patients at Bengal. Int J Diabetes Metab 2010;18:59–65.
- [19] Berger VW, Alperson SY. A general framework for the evaluation of clinical trial quality. Rev Recent Clin Trials 2009;4:79–88.
- [20] Heinrich M, Appendino G, Efferth T, et al. Best practice in research overcoming common challenges in phytopharmacological research. J Ethnopharmacol [Internet] 2020;246:112230.
- [21] Almubayedh H, Ahmad R. Ethnopharmacology, phytochemistry, biological activities, and therapeutic applications of Cedrela serrata Royle: a mini review. J Ethnopharmacol [Internet] 2020;246:112206.
- [22] Almubayedh H, Ahmad R. Ethnopharmacological uses, phytochemistry, biological activities of Debregeasia salicifolia: a review. J Ethnopharmacol [Internet] 2019;231:179–86.
- [23] Shaw D, Graeme L, Pierre D, et al. Pharmacovigilance of herbal medicine. J Ethnopharmacol [Internet] 2012;140:513-8.
- [24] Ahmad R, Ahmad N, Al-Anaki WS, et al. Solvent and temperature effect of accelerated solvent extraction (ASE) coupled with ultra-highpressure liquid chromatography (UHPLC-PDA) for the determination of methyl xanthines in commercial tea and coffee. Food Chem [Internet] 2020;311:126021.
- [25] Ahmad R, Ahmad N, Shehzad A. Solvent and temperature effects of Accelerated solvent extraction (ASE) coupled with Ultra-high pressure liquid chromatography (UHPLC-DAD) technique for determination of Thymoquinone in commercial food samples of black seeds (Nigella sativa). Food Chem [Internet] 2019;309:125740.
- [26] Ahmad R, Ahmad N, Shehzad A. Solvent and temperature effects of accelerated solvent extraction (ASE) with Ultra-high pressure liquid chromatography (UHPLC-PDA) technique for determination of Piperine and its ICP-MS analysis. Ind Crops Prod [Internet] 2019;136:37–49.
- [27] Vian M, Breil C, Vernes L, et al. Green solvents for sample preparation in analytical chemistry. Curr Opin Green Sustain Chem [Internet] 2017;5:44–8.
- [28] Mahan VL. Clinical trial phases. Int J Clin Med 2014;5:1374-83.
- [29] Ahmad R. Current clinical status of osteopathy: study based on retrospective evidences of six years, a systemic review. Annu Res Rev Biol 2017;20:1–20.
- [30] Ahmad R. Current clinical status of homeopathy: an evidence based retrospective six years review. Annu Res Rev Biol 2018;22:1–15.
- [31] Furman BL, Candasamy M, Bhattamisra SK, et al. Reduction of blood glucose by plant extracts and their use in the treatment of diabetes mellitus; discrepancies in effectiveness between animal and human studies. J Ethnopharmacol 2020;247:2020.
- [32] European Medicines Agency (EMA). Guideline on clinical investigation of medicinal products in the treatment or prevention of Diabetes Mellitus. Eur Med Agency [Internet] 2012;44:1–28.
- [33] Zheng W, Chang B, Chen J. Improving participant adherence in clinical research of traditional Chinese medicine. Evid Based Complement Altern Med 2014;2014:376058.
- [34] Posadzki P, Watson L, Ernst E. Herb-drug interactions: an overview of systematic reviews. Br J Clin Pharmacol 2013;75:603–18.
- [35] Hui H, Tang G, Go VLW. Hypoglycemic herbs and their action mechanisms. Chin Med 2009;4:1–11.
- [36] Surjushe A, Vasani R, Saple D. Aloe vera: a short review. Indian J Dermatol 2008;53:163–6.
- [37] Ahmad R, Naqvi AA, Al-Bukhaytan HM, et al. Evaluation of aromatherapy with lavender oil on academic stress: a randomized placebo controlled clinical trial. Contemp Clin Trials Commun [Internet] 2019;14:100346.
- [38] Ahmad R, Ahmad N, Amir M, et al. Quality Variation and standardization of black pepper (Piper nigrum): a comparative

geographical evaluation based on instrumental and metabolomics analysis. Biomed Chromatogr [Internet] 2020;34:e4772.

- [39] Ahmad R, Ahmad N, Mohd AM, et al. Variation in Nigella sativa quality and its standardization via instrumental analysis: A study based on geographical origin. Notulae Botanicae Horti Agrobotanici Cluj-Napoca 2020;48:1141–54.
- [40] Adebajo AC, Iwalewa EO, Obuotor EM, et al. Pharmacological properties of the extract and some isolated compounds of Clausena lansium stem bark: anti-trichomonal, antidiabetic, anti-inflammatory, hepatoprotective and antioxidant effects. J Ethnopharmacol 2009;122:10–9.
- [41] Raman A, Lau C. Anti-diabetic properties and phytochemistry of Momordica charantia L. (Cucurbitaceae). Phytomedicine [Internet] 1996;2:349–62.
- [42] Yara-Varón E, Li Y, Balcells M, et al. Vegetable oils as alternative solvents for green oleo-extraction, purification and formulation of food and natural products. Molecules 2017;22:1–24.
- [43] World Health Organization (WHO). Operational guidance: information needed to support clinical trials. Geneva: World Heal Organ; 2005, p. 15.
- [44] Mooy JM, De Vries H, Grootenhuis PA, et al. Major stressful life events in relation to prevalence of undetected type 2 diabetes: The Hoorn Study. Diabetes Care 2000;23:197–201.
- [45] Tian M, Qing C, Cao XZ, et al. Differentailly expressed genes (DEGs) between cDNA libraries AfD0 and AfR5. J Chem Inf Model [Internet] 2016;27:449–55.
- [46] Ssenyange CW, Namulindwa A, Oyik B, et al. Plants used to manage type ii diabetes mellitus in selected districts of central Uganda. Afr Health Sci 2015;15:496–502.
- [47] Dey L, Attele AS, Yuan CS. Alternative therapies for type 2 diabetes. Altern Med Rev 2002;7:45–58.
- [48] Haddad PS, Depot M, Settaf A, et al. Comparative study on the medicinal plants most recommended by traditional practitioners in Morocco and Canada. J Herbs Spices Med Plants 2003;10:25–45.
- [49] Tracy TS, Kingston RL. Herbal Products: Toxicology and Clinical Pharmacology. 2nd ed. Germany: Springer Science and Business Media. Humana Press; 2007. XIII, 288 p.
- [50] Tarak D, Namsa ND, Tangjang S, et al. An inventory of the ethnobotanicals used as anti-diabetic by a rural community of Dhemaji district of Assam, Northeast India. J Ethnopharmacol [Internet] 2011;138:345–50.
- [51] Almubayedh H, Ahmad R, Naqvi AA, et al. Ethnopharmacological uses and public knowledge regarding Cinnamomum zeylanicum in Khobar, Saudi Arabia. J Pharm Bioallied Sci 2018;10:159–65.
- [52] Mardaninejad S, Janghorban M, Vazirpour M. Collection and identification of medicinal plants used by the indigenous people of Mobarakeh (Isfahan), southwestern Iran. J Herb Drugs 2013;4:23–32.
- [53] Amiri MS, Joharchi MR. Ethnobotanical investigation of traditional medicinal plants commercialized in the markets of Mashhad, Iran. Avicenna J phytomed [Internet] 2013;3:254–71.
- [54] Asadi-Samani M, Moradi MT, Mahmoodnia L, et al. Traditional uses of medicinal plants to prevent and treat diabetes; an updated review of ethnobotanical studies in Iran. J Nephropathol 2017;6:118–25.
- [55] Ahmad M, Khan MA, Arshad M, et al. Ethnophytotherapical approaches for the treatment of diabetes by the local inhabitants of District Attock (Pakistan). Ethnobot Leafl 2005;2005:24.
- [56] Rachid A, Rabah D, Farid L, et al. Ethnopharmacological survey of medicinal plants used in the traditional treatment of diabetes mellitus in the North Western and South Western Algeria. J Med Plants Res 2012;6:2041–50.
- [57] Keter LK, Mutiso PC. Ethnobotanical studies of medicinal plants used by Traditional Health Practitioners in the management of diabetes in Lower Eastern Province, Kenya. J Ethnopharmacol [Internet] 2012;139:74–80.
- [58] Eddouks M, Maghrani M, Lemhadri A, et al. Ethnopharmacological survey of medicinal plants used for the treatment of diabetes mellitus, hypertension and cardiac diseases in the south-east region of Morocco (Tafilalet). J Ethnopharmacol 2002;82:97–103.
- [59] Leach MJ. Gymnema sylvestre for diabetes mellitus: a systematic review. J Altern Complement Med 2007;13:977–83.
- [60] Elavarasi S, Saravanan K. Ethnobotanical study of plants used to treat Diabetes by tribal people of Kolli hills, namakkal district, Tamilnadu, Southern India. Int J PharmTech Res 2012;4:404–11.
- [61] Musharaf K. Ethnobotanical studies on plant resources of Sheikh Maltoon, District Mardan, Pakistan. Med Plant Res 2014.

- [62] Mahabub Nawaz MD, Hossain AH, Karim M, et al. An ethnobotanical survey of Jessore district in Khulna division, Bangladesh. Am J Sustain Agric 2009;3:238–43.
- [63] Ocvirk S, Kistler M, Khan S, et al. Traditional medicinal plants used for the treatment of diabetes in rural and urban areas of Dhaka, Bangladesh —an ethnobotanical survey. J Ethnobiol Ethnomed 2013;9:1–8.
- [64] Goyal M. Traditional plants used for the treatment of diabetes mellitus in Sursagar constituency, Jodhpur, Rajasthan - An ethnomedicinal survey. J Ethnopharmacol [Internet] 2015;174:364–8.
- [65] Singh DR. A review on different benefits of mushroom. IOSR J Pharm Biol Sci 2017;12:107–11.
- [66] Khatun S. Research on mushroom as a potential source of nutraceuticals: a review on indian perspective. Am J Exp Agric 2012;2:47–73.
- [67] Devi S, Kumar D, MK. Ethnobotanical values of antidiabetic plants of M.P. Region, India. J Med Plants Stud 2016;4:26–8.
- [68] Atawodi SE, Atawodi JC. Azadirachta indica (neem): a plant of multiple biological and pharmacological activities. Phytochem Rev 2009;8:601–20.
- [69] Thirumalai T, Beverly CD, Sathiyaraj K, et al. Ethnobotanical Study of Anti-diabetic medicinal plants used by the local people in Javadhu hills Tamilnadu, India. Asian Pac J Trop Biomed 2012;2:S910–3.
- [70] Tahraoui A, El-Hilaly J, Israili ZH, et al. Ethnopharmacological survey of plants used in the traditional treatment of hypertension and diabetes in south-eastern Morocco (Errachidia province). J Ethnopharmacol 2007;110:105–17.
- [71] Amirehsani KA, Wallace DC. Tés, Licuados, and Cápsulas: herbal selfcare remedies of Latino/Hispanic immigrants for type 2 diabetes. Diabetes Educ 2013;39:828–40.
- [72] Jaradat N. Ethnopharmacological survey of natural products in Palestine. An-Najah Univ J Res – Nat Sci 2005;19:13–67.
- [73] Hernandez-Galicia E, Aguilar-Contreras A, Aguilar-Santamaria L, et al. Studies on hypoglycemic activity of Mexican medicinal plants. Proc West Pharmacol Soc 2002;45:118–24.
- [74] Arenas PM, Molares S, Aguilar Contreras A, et al. Ethnobotanical, micrographic and pharmacological features of plant-based weight-loss products sold in naturist stores in Mexico City: the need for better quality control. Acta Bot Brasil 2013;27:560–79.
- [75] Yadav MK, Pradesh U. Ethno medicinal plants with antidiabetic activity: a review Mukesh Kumar Yadav \* 1. Gyanendra Tripathi 2 Parul Tripathi 3 2015;6:4570–8.
- [76] Bailey CJ, Day C. Traditional plant medicines as treatments for diabetes. Diabetes Care 1989;12:553–64.
- [77] Velayudhan KC, Dikshit N, Abdul Nizar M. Ethnobotany of turmeric (Curcuma longa L.). Indian J Tradit Knowl 2012;11:607–14.
- [78] Yongchaiyudha S, Rungpitarangsi V, Bunyapraphatsara N, et al. Antidiabetic activity of Aloe vera L. juice. I. Clinical trial in new cases of diabetes mellitus. Phytomedicine 1996;3:241–3.
- [79] Bunyapraphatsara N, Yongchaiyudha S, Rungpitarangsi V, et al. Antidiabetic activity of Aloe vera L. juice II. Clinical trial in diabetes mellitus patients in combination with glibenclamide. Phytomedicine 1996;3:245–8.
- [80] Huseini HF, Kianbakht S, Hajiaghaee R, et al. Anti-hyperglycemic and anti-hypercholesterolemic effects of aloe vera leaf gel in hyperlipidemic type 2 diabetic patients: a randomized double-blind placebo-controlled clinical trial. Planta Med 2012;78:311–6.
- [81] Zarrintan A, Mobasseri M, Zarrintan A, et al. Effects of aloe vera supplements on blood glucose level and lipid profile markers in type 2 diabetic patients—a randomized clinical trial. Pharm Sci [Internet] 2015;21:65–71.
- [82] Choudhary M, Kochhar A, Sangha J. Hypoglycemic and hypolipidemic effect of Aloe vera L. in non-insulin dependent diabetics. J Food Sci Technol 2014;51:90–6.
- [83] Jenkins AL, Morgan LM, Bishop J, et al. Co-administration of a konjacbased fibre blend and American ginseng (Panax quinquefolius L.) on glycaemic control and serum lipids in type 2 diabetes: a randomized controlled, cross-over clinical trial. Eur J Nutr 2018;57:2217–25.
- [84] Vuksan V, Sievenpiper JL, Koo VYY, et al. American ginseng (Panax quinquefolius L) reduces postprandial glycemia in nondiabetic subjects and subjects with type 2 diabetes mellitus. Arch Intern Med 2000;160:1009–13.
- [85] Vuksan V, Stavro MP, Sievenpiper JL, et al. Similar postprandial glycemic reductions with escalation of dose and administration time of American ginseng in type 2 diabetes. Diabetes Care 2000;23:1221–6.
- [86] Vuksan V, Xu ZZ, Jovanovski E, et al. Efficacy and safety of American ginseng (Panax quinquefolius L.) extract on glycemic control and

cardiovascular risk factors in individuals with type 2 diabetes: a double-blind, randomized, cross-over clinical trial. Eur J Nutr [Internet] 2019;58:1237–45.

- [87] Hoggard N, Cruickshank M, Moar KM, et al. A single supplement of a standardised bilberry (Vaccinium myrtillus L.) extract (36% wet weight anthocyanins) modifies glycaemic response in individuals with type 2 diabetes controlled by diet and lifestyle. J Nutr Sci 2013;2:1–9.
- [88] Blevins SM, Leyva MJ, Brown J, et al. Effect of cinnamon on glucose and lipid. Diabetes Care 2007;30:2236–7.
- [89] Khan A, Safdar M, Ali Khan MM, et al. Cinnamon improves glucose and lipids of people with type 2 diabetes. Diabetes Care 2003; 26:3215–8.
- [90] Vanschoonbeek K, Thomassen BJW, Senden JM, et al. Cinnamon supplementation does not improve glycemic control in postmenopausal type 2 diabetes patients. J Nutr 2006;136:977–80.
- [91] Crawford P. Effectiveness of cinnamon for lowering hemoglobin A1C in patients with type 2 diabetes: a randomized, controlled trial. J Am Board Fam Med 2009;22:507–12.
- [92] Mang B, Wolters M, Schmitt B, et al. Effects of a cinnamon extract on plasma glucose, HbA1c, and serum lipids in diabetes mellitus type 2. Eur J Clin Invest 2006;36:340–4.
- [93] Khan R, Khan Z, Shah S. Cinnamon may reduce glucose, lipid and cholesterol level in type 2 diabetic individuals. Pakistan J Nutr 2010;9:430–3.
- [94] Lu T, Sheng H, Wu J, et al. Cinnamon extract improves fasting blood glucose and glycosylated hemoglobin level in Chinese patients with type 2 diabetes. Nutr Res [Internet] 2012;32:408–12.
- [95] Altschuler JA, Casella SJ, MacKenzie TA, et al. The effect of cinnamon on A1C among adolescents with type 1 diabetes. Diabetes Care 2007;30:813–6.
- [96] Vafa M, Mohammadi F, Shidfar F, et al. Effects of cinnamon consumption on glycemic status, lipid profile and body composition in type 2 diabetic patients. Int J Prev Med [Internet] 2012;3:531–6.
- [97] Akilen R, Tsiami A, Devendra D, et al. Glycated haemoglobin and blood pressure-lowering effect of cinnamon in multi-ethnic Type 2 diabetic patients in the UK: a randomized, placebo-controlled, doubleblind clinical trial. Diabet Med 2010;27:1159–67.
- [98] Verma N, Usman K, Patel N, et al. A multicenter clinical study to determine the efficacy of a novel fenugreek seed (Trigonella foenumgraecum) extract (FenfuroTM) in patients with type 2 diabetes. Food Nutr Res 2016;60:1–8.
- [99] Ranade M, Mudgalkar N. A simple dietary addition of fenugreek seed leads to the reduction in blood glucose levels: a parallel group, randomized single-blind trial. Ayu 2017;38:24.
- [100] Lu FR, Shen L, Qin Y, et al. Clinical observation on trigonella foenumgraecum L. total saponins in combination with sulfonylureas in the treatment of type 2 diabetes mellitus. Chin J Integr Med 2008;14:56–60.
- [101] Kassaian N, Azadbakht L, Forghani B, et al. Effect of Fenugreek seeds on blood glucose and lipid profiles in type 2 diabetic patients. Int J Vit Nutr Res 2009;79:4–9.
- [102] Gupta A, Gupta R, Lal B. Effect of Trigonella foenum-graecum (Fenugreek) seeds on glycaemic control and insulin resistance in type 2 diabetes mellitus: a double blind placebo controlled study. J Assoc Physicians India 2001;49:1057–61.
- [103] Sundaram G, Ramakrishnan T, Parthasarathy H, et al. Fenugreek, diabetes, and periodontal disease: A cross-link of sorts!. J Indian Soc Periodontol 2018;22:122–6.
- [104] Zarvandi M, Rakhshandeh H, Abazari M, et al. Safety and efficacy of a polyherbal formulation for the management of dyslipidemia and hyperglycemia in patients with advanced-stage of type-2 diabetes. Biomed Pharmacother 2017;89:69–75.
- [105] Atkin M, Laight D, Cummings MH. The effects of garlic extract upon endothelial function, vascular inflammation, oxidative stress and insulin resistance in adults with type 2 diabetes at high cardiovascular risk. A pilot double blind randomized placebo controlled trial. J Diabetes Complications [Internet] 2016;30:723–7.
- [106] Sukandar EY, Permana H, Adnyana IK, et al. Clinical study of turmeric (Curcuma longa L.) and Garlic (Allium sativum L) extracts as antihyperglycemic and antihyperlipidemic agent in type-2 diabetesdyslipidemia patients. Int J Pharmacol 2010;6:438–45.
- [107] Sobenin IA, Nedosugova LV, Filatova LV, et al. Metabolic effects of timereleased garlic powder tablets in type 2 diabetes mellitus: the results of double-blinded placebo-controlled study. Acta Diabetol 2008;45:1–6.
- [108] Kumar R, Chhatwal S, Arora S, et al. Antihyperglycemic, antihyperlipidemic, anti-inflammatory and adenosine deaminase-lowering effects of garlic in patients with type 2 diabetes mellitus with obesity. Diabetes Metab Syndr Obes Targets Ther 2013;6:49–56.

- [109] Manafikhi R, Kalie L, Lahdo R. Effects of garlic supplementation on fasting blood sugar. HbA1c and lipid profile in type 2 diabetics receiving metformin and glyburide 2015;3:11–8.
- [110] Ashraf R, Khan RA, Ashraf I. Garlic (Allium sativum) supplementation with standard antidiabetic agent provides better diabetic control in type 2 diabetes patients. Pak J Pharm Sci 2011;24:565–70.
- [111] Khan R. Effects of garlic on blood glucose levels and HbA1c in patients with type 2 diabetes mellitus. J Med plant Res 2011;5:2922–8.
- [112] Chhatwal S, Sharma R, Sharma G, et al. To study the antihyperglycaemic and lipid lowering effect of garlic as an adjunct to metformin in patients of type 2 diabetes mellitus with obesity. Int J Basic Clin Pharmacol 2012;1:22.
- [113] Joffe DJ, Freed SH. Effect of extended release gymnema sylvestre leaf extract (Beta Fast GXR) alone or in combination with oral hypoglycemics or insulin regimens for type 1 and type 2 diabetes. Diabetes Control Newsl 2001;30.
- [114] Al-Romaiyan A, Liu B, Asare-Anane H, et al. A novel Gymnema sylvestre extract stimulates insulin secretion from human islets in vivo and in vitro. Phyther Res 2010;24:1370–6.
- [115] Paliwal R, Kathori S, Upadhyay B. Effect of gurmar (Gymnema sylvestre) powder intervention on the blood glucose levels among diabetics. Stud Ethno-Med 2009;3:133–5.
- [116] Teixeira CC, Fuchs FD, Weinert LS, et al. The efficacy of folk medicines in the management of type 2 diabetes mellitus: results of a randomized controlled trial of Syzygium cumini (L.) Skeels. J Clin Pharm Ther 2006;31:1–5.
- [117] Teixeira CC, Weinert LS, Barbosa DC, et al. Syzygium cumini (L.) skeels in the treatment of type 2 diabetes [2]. Diabetes Care 2004;27:3019–20.
- [118] Akhtar MS. Trial of Momordica charantia linn (Karela) powder in patients with maturity-onset diabetes. J Pak Med Assoc 1982;32:106–7.
- [119] Fuangchan A, Sonthisombat P, Seubnukarn T, et al. Hypoglycemic effect of bitter melon compared with metformin in newly diagnosed type 2 diabetes patients. J Ethnopharmacol 2011;134:422–8.
- [120] John AJ, Cherian R, Subhash HS, et al. Evaluation of the efficacy of bitter gourd (Momordica charantia) as an oral hypoglycemic agent: a randomized controlled clinical trial [3]. Indian J Physiol Pharmacol 2003;47:363–5.
- [121] Tongia A, Tongia SK, Dave M. Phytochemical determination and extraction of momordica charantia fruit and its hypoglycemic potentiation of oral hypoglycemic drugs in diabetes mellitus (NIDDM). Indian J Physiol Pharmacol 2004;48:241–4.
- [122] Rahman IU, Khan RU, Rahman KU, et al. Lower hypoglycemic but higher antiatherogenic effects of bitter melon than glibenclamide in type 2 diabetic patients. Nutr J 2015;14:1–7.
- [123] Baldwa VS, Bhandari CM, Pangaria A, et al. Clinical trial in patients with diabetes mellitus of an insulin-like compound obtained from plant source. Ups J Med Sci 1977;82:39–41.
- [124] Cortez-Navarrete M, Martínez-Abundis E, Pérez-Rubio KG, et al. Momordica charantia administration improves insulin secretion in type 2 diabetes mellitus. J Med Food 2018;21:672–7.
- [125] Dans AML, Villarruz MVC, Jimeno CA, et al. The effect of Momordica charantia capsule preparation on glycemic control in type 2 diabetes mellitus needs further studies. J Clin Epidemiol 2007;60:554–9.
- [126] Inayat-ur-Rahman , Malik SA, Bashir M, et al. Serum sialic acid changes in non-insulin-dependant diabetes mellitus (NIDDM) patients following bitter melon (Momordica charantia) and rosiglitazone (Avandia) treatment. Phytomedicine 2009;16:401–5.

- [127] Konno S, Tortorelis DG, Fullerton SA, et al. A possible hypoglycaemic effect of maitake mushroom on type 2 diabetic patients [5]. Diabet Med 2001;18:1010.
- [128] Kochhar A, Sharma N, Sachdeva R. Effect of supplementation of Tulsi (Ocimum sanctum) and Neem (Azadirachta indica) leaf powder on diabetic symptoms, anthropometric parameters and blood pressure of non insulin dependent male diabetics. Stud Ethno-Med 2009;3:5–9.
- [129] Kumari DJ. Hypoglycaemic effect of Moringa oleifera and Azadirachta indica in type 2 diabetes mellitus. Bioscan 2010;5:211–4.
- [130] López-Romero P, Pichardo-Ontiveros E, Avila-Nava A, et al. The effect of Nopal (Opuntia Ficus Indica) on postprandial blood glucose, incretins, and antioxidant activity in mexican patients with type 2 diabetes after consumption of two different composition breakfasts. J Acad Nutr Diet [Internet] 2014;114:1811–8.
- [131] Castañeda-Andrade I, Gonzalez-Sanchez J, Frati-Munari AC. Hypoglycemic effect of an Opuntia streptacanta Lemaire dialysate. J Prof Assoc Cactus Dev 1997;2:73–5.
- [132] Knishinsky R. Prickly pear cactus medicine: Treatments for diabetes, cholesterol, and the immune system. 144 pages, Published by Inner Traditions/Bear & Co; 2004 Jun 7.
- [133] Eldin IMT, Ahmed EM, Abd EHM. Preliminary study of the clinical hypoglycemic effects of Allium cepa (Red Onion) in type 1 and type 2 diabetic patients. Environ Health Insights 2010;4:71–7.
- [134] Soltanian N, Janghorbani M. Effect of flaxseed or psyllium vs. placebo on management of constipation, weight, glycemia, and lipids: a randomized trial in constipated patients with type 2 diabetes. Clin Nutr ESPEN [Internet] 2019;29:41–8.
- [135] Noureddin S, Mohsen J, Payman A. Effects of psyllium vs. placebo on constipation, weight, glycemia, and lipids: a randomized trial in patients with type 2 diabetes and chronic constipation. Complement Ther Med 2018;40:1–7.
- [136] Feinglos MN, Gibb RD, Ramsey DL, et al. Psyllium improves glycemic control in patients with type-2 diabetes mellitus. Bioact Carbohydrates Diet Fibre 2013;1:156–61.
- [137] Abutair AS, Naser IA, Hamed AT. Soluble fibers from psyllium improve glycemic response and body weight among diabetes type 2 patients (randomized control trial). Nutr J [Internet] 2016;15:1–7.
- [138] Pastors JG, Blaisdell PW, Balm TK, et al. Psyllium fiber reduces rise in postprandial glucose and insulin concentrations in patients with noninsulin-dependent diabetes. Am J Clin Nutr 1991;53:1431–5.
- [139] Enno F, Gleske J. Siberian Ginseng results in beneficial effects on glucose metabolism in diabetes type 2 patients: a double blind placebocontrolled study in comparison to Panax Ginseng. Int J Clin Nutr [Internet] 2013;1:11–7.
- [140] Rahimi HR, Mohammadpour AH, Dastani M, et al. The effect of nano-curcumin on HbA1c, fasting blood glucose, and lipid profile in diabetic subjects: a randomized clinical trial. Avicenna J phytomed 2016;6:567.
- [141] Na LX, Yan BL, Jiang S, et al. Curcuminoids target decreasing serum adipocyte-fatty acid binding protein levels in their glucose-lowering effect in patients with type 2 diabetes. Biomed Environ Sci 2014; 27:902–6.
- [142] Na LX, Li Y, Pan HZ, et al. Curcuminoids exert glucoselowering effect in type 2 diabetes by decreasing serum free fatty acids: a double-blind, placebo-controlled trial. Mol Nutr Food Res 2013;57:1569–77.