
236



RESEARCH ARTICLE

Psychotropic Medication of Acute Episodes of Mood Disorders: Current Prescription Attitude in Two Psychiatric Wards in Cagliari, Italy

Gioia Baggiani¹, Luca Ambrosiani¹, Pierfranco Trincas², Caterina Burrai³ and Alberto Bocchetta^{1,*}

¹Section of Neuroscience and Clinical Pharmacology, Department of Biomedical Sciences, University of Cagliari, Cagliari, Italy

²Psychiatric Ward Unit 2, "Santissima Trinità Hospital", ATS Sardegna, ASSL Cagliari, Cagliari, Italy ³Psychiatric Ward Unit 1, "Santissima Trinità Hospital", ATS Sardegna, ASSL Cagliari, Cagliari, Italy

Received: May 17, 2018	Revised: September 25, 2018	Accepted: October 2, 2018

Abstract:

Background:

Medication of acute episodes of mood disorders has changed over the last decades following the results of randomized clinical trials.

Objective:

The aim of this study was to analyze medication prescribed at discharge from two psychiatric wards. We focused on hospitalization as one of the best opportunities to start prophylaxis.

Methods:

We examined retrospectively the clinical records of 357 patients hospitalized for mood episodes in two psychiatric wards in the Cagliari area (SPDC-1 and SPDC-2) between 1 January and 31 December 2016. We focused on the psychotropic medication prescribed at discharge from the hospital.

Results:

Most patients were discharged with antipsychotics (86%) and/or benzodiazepines (89%). Combined medication was frequent, including various co-administration of first-generation and/or second-generation antipsychotics (26% of patients), or antipsychotics combined with mood-stabilizers (51% of patients). There was a preferential prescription of first-generation antipsychotics in SPDC-1, and of second-generation antipsychotics in SPDC-2. Prescription of lithium was significantly more frequent in SPDC-1.

Conclusion:

Although the treatment was in line with randomized clinical trials, the choice of individual psychotropic agents differed significantly between the two wards. Different prescription attitudes can have consequences on the long-term outcome of patients discharged from the hospital after an acute mood episode.

Keywords: Mood disorders, Bipolar and related disorders, Suicide, Lithium, Valproic Acid, Carbamazepine, Lamotrigine, Antipsychotic agents.

* Address correspondence to this author at the Section of Neurosciences and Clinical Pharmacology, Department of Biomedical Sciences, University of Cagliari, *via* Ospedale 46, 09124 Cagliari, Italy, Tel: +39 070 6092321; Fax: +39 070 653584; E-mail: bocchett@unica.it

1. INTRODUCTION

Psychotropic medication of acute episodes of mood (affective) disorders has changed over the last decades. In particular, second-generation antipsychotics and anticonvulsants have progressively substituted first-generation antipsychotics and lithium in the treatment of acute episodes of bipolar disorder [1]. A series of randomized clinical trials has resulted in the approval of several drugs by regulatory agencies [2,3]. However, the long-term outcome after an acute episode has rarely been the subject of controlled studies [4]. This represents an unmet need because mood disorders tend to recur, are associated with a high risk of suicide, and prophylaxis is crucial [5]. In the case of recurrences requiring hospitalization, the prescription attitude of healthcare professionals has changed a lot over time. In particular, the prescription of lithium therapy varied through the years despite its established efficacy in the long-term outcome [6] and its unique suicide-preventing property [7].

As reviewed by Perugi and Fornaro [8], several national and international guidelines have been developed to provide a synthesis of current scientific knowledge developed by the integration of the evidence-based data with the rational clinical practice and the experience. However, there may be a divergence between common clinical practice attitudes and the existing guidelines. Guidelines warrant continuous updates: An example is provided in the UK by the National Institute for Health and Care Excellence (NICE) [9].

The debate is not merely academic because prescription choices can influence public health and have a relevant socioeconomic impact.

Our group has been involved in research and clinical work of mood disorder over the last four decades. In particular, CB and AB started their professional career in the late 1970s, when lithium therapy was introduced in Sardinia, and have experienced the changes in both diagnostic instruments and medication armamentarium. We have noticed that prescription attitudes have apparently resulted in a decline in the use of lithium in Cagliari area, despite the growing literature evidence of its superiority in specific circumstances. The lack of initiatives from local institutional agencies to explore this phenomenon prompted us to undertake this study, with a secondary aim of contributing to the global field beyond the local region.

The principal aim of this study was to analyze the psychotropic medication prescribed at discharge from two psychiatric wards to the patients hospitalized for mood (affective) episodes over one calendar year. We focused particularly on lithium therapy, based on the consideration that a hospital stay is one of the best opportunities to start (or reinforce) prophylaxis.

2. MATERIALS AND METHODS

We examined retrospectively the clinical records of the patients hospitalized for affective episodes (ICD-10 F30-F39) in two psychiatric wards in the Cagliari area between January 1 and December 31, 2016. According to the reform introduced in Italy in 1978, SPDC (Servizio Psichiatrico di Diagnosi e Cura = Psychiatric Diagnosis and Care Service) provides for the needs of patients requiring medical treatment involving a stay in the hospital, both in the case of voluntary admissions and in that of compulsory treatment [10]. In the Cagliari area, up to December 2008, there was a single SPDC with 30 hospital beds for the approximately 300,000 inhabitants. Thereafter, the service was divided into two wards (for which we will use the names SPDC-1 and SPDC-2). Both services are part of the framework of the general hospital "Santissima Trinità" with 15 and 12 hospital bed, respectively. For the purpose of this study, we extracted the following data from the charts of patients who had been hospitalized at least once in 2016 for an affective episode: Demographic characteristics, diagnosis, age of onset of the disorder, prior psychotropic medication with particular attention to lithium treatment, number of prior hospitalizations, history of suicide attempts and history of alcohol or drug abuse. We also focused on the psychotropic medication prescribed at discharge from the hospital. In 28 cases, patients were hospitalized more than once during 2016, therefore the last hospitalization was chosen as the index one.

3. RESULTS

Demographic and clinical characteristics of the 357 patients studied are shown in Table 1. The duration of stay in the hospital ranged between one day and approximately six weeks. The mean duration was longer for SPDC-1.

The two wards differed in the proportion of ICD-10 diagnoses Fig. (1). In particular, SPDC-1 patients were diagnosed more often with "classical" bipolar disorder (F30-F31), whereas SPDC-2 patients were more often diagnosed with unspecified (F39) or schizoaffective (F25) disorders.

I	SPDC-1 (n = 161)	SPDC-2 (n = 196)
Female, n (%)	93 (57.8)	115 (58.7)
Male, n (%)	68 (42.2)	81 (41.3)
Current age, mean (± SD)	46 (±13.7)	47.4 (±13.1)
Days of hospitalization (mean)	10.5 (±7.8) *	8.1 (±8.1)*
Age at onset, mean (± SD)	32 (±15)	30 (±12.4)
Hospitalized for the first time, n (%)	59 (36.6)	80 (40.8)
History of suicide attempts, n (%)	52 (32.3)	50 (26.5)
History of alcohol abuse, n (%)	18 (11.2)	29 (14.8)
History of drug abuse, n (%)	23 (14.3)	28 (14.3)

Table 1. Demographic and clinical characteristics of the 357 patients hospitalized in the two psychiatric wards SPDC-1 and SPDC-2.

*p = 0.0045

The great majority of patients were discharged from the two psychiatric wards with antipsychotics (306/357 = 86%) and benzodiazepines (317/357 = 89%). At discharge, apart from benzodiazepines, there was an extensive prescription of combined medication, including 92/357 (26%) cases with various combinations of first-generation and/or second-generation antipsychotics, and 181/357 (51%) cases with antipsychotics combined with mood-stabilizers.

With regard to specific classes of drugs, there was a preferential prescription of first-generation antipsychotics in SPDC-1 and a preferential prescription of second-generation antipsychotics in SPDC-2 Fig. (2). A slightly non-significant higher proportion of patients from SPDC-1 was discharged with antidepressants, probably reflecting the slight (non-significant) greater proportion of depressive episodes in SPDC-1 (Fig. 1).

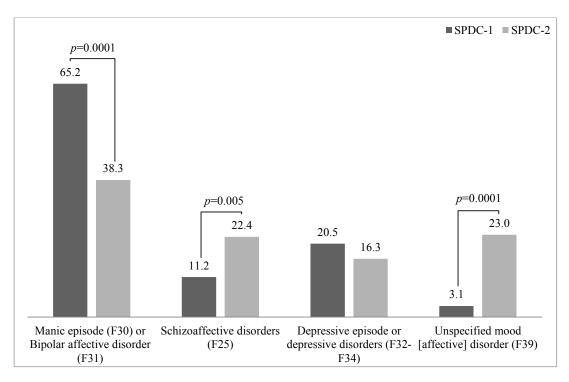


Fig. (1). Rates (%) of ICD-10 diagnoses in patients hospitalized in the two psychiatric wards SPDC-1 (n = 161) and SPDC-2 (n = 196).

Principal individual drugs prescribed at discharge from the two wards are shown in Table 2. Haloperidol was the most prescribed first-generation antipsychotic in both wards, followed by promazine. Quetiapine was the most prescribed second-generation antipsychotic in both wards, followed by aripiprazole.

In any case, haloperidol was prescribed more often in SPDC-1 than SPDC-2, whereas the two-second generation antipsychotics olanzapine and aripiprazole were prescribed more often in SPDC-2 than SPDC-1.

Drugs n, (%)		SPDC 1 (n =161)	SPDC 2 (n = 196)	р	
First-generation	on antipsychotics				
	haloperidol	47 (29.2)	33 (16.8)	0.0072	
	promazine	29 (18.0)	25 (12.8)	0.1834	
	chlorpromazine	7 (4.3)	3 (1.5)	0.1952	
	others	2 (1.2)	1 (0.5)	0.5908	
Second-generation	ation antipsychotics				
	quetiapine	40 (24.8)	55 (28.1)	0.5479	
	aripiprazole	18 (11.2)	38 (19.4)	0.0404	
	olanzapine	9 (5.6)	26 (13.3)	0.0192	
	asenapine	11 (6.8)	6 (3.1)	0.1330	
	clozapine	9 (5.6)	10 (5.1)	0.4322	
	risperidone	9 (5.6)	13 (6.6)	0.8258	
	others	6 (3.7)	7 (3.6)	1.0000	
Anticonvulsar	nts				
	valproate	40 (24.8)	53 (27.0)	0.7164	
	carbamazepine	12 (7.5)	19 (9.7)	0.5717	
	lamotrigine	5 (3.1)	5 (2.6)	0.7591	
	others	7 (4.3)	18 (9.2)	0.0953	
Lithium		55 (34.2)	33 (16.8)	0.0002	

Tab	le 2.	Med	ication	prescri	bed	at c	lischai	rge	from	the	hosp	ital	•
-----	-------	-----	---------	---------	-----	------	---------	-----	------	-----	------	------	---

Differences in proportions were calculated with Fisher's exact test. P values < 0.05 are displayed in bold.

Prescription at the discharge of anticonvulsants officially approved for mood disorders (carbamazepine, valproate, and lamotrigine) was similar between the two SPDCs, either as a class Fig. (2) or as individual compounds Table 2. In 25 cases, treatment at discharge included anticonvulsants that are not officially approved in Italy for mood disorders (gabapentin, topiramate, oxcarbazepine, and pregabalin).

The attitude of prescribing lithium at discharge differed significantly between the two SPDCs Fig. (2) and Table 2.

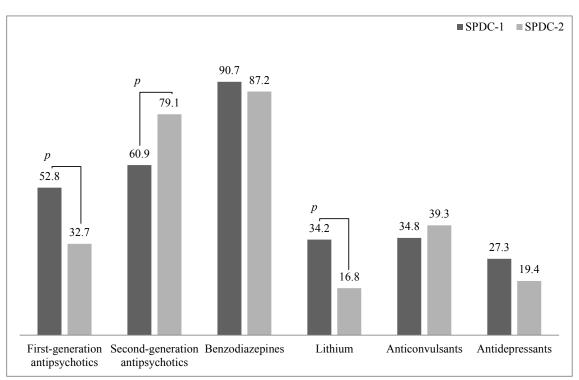


Fig. (2). Rates (%) of medication prescribed at discharge from the two psychiatric wards SPDC-1 (n. of patients = 161) and SPDC-2 (n. of patients = 196).

In particular, of the 53 patients who had already been treated with lithium before the index episode, a greater proportion of those hospitalized in SPDC-1 was discharged again with lithium compared to those in SPDC-2 (15/24 = 62% *versus* 4/29 = 14%; p = 0.0004). Of the 102 patients with a history of prior suicide attempts, lithium was prescribed at discharge to a greater proportion of patients from SPDC-1 than SPDC-2 (19/52 = 37% versus 7/50 = 14%; p = 0.0121).

4. DISCUSSION

This survey of acute mood (affective) episodes requiring hospitalization in two psychiatric wards was undertaken to test the current prescription attitude in the "real world", compared to the context of treatment guidelines and randomized clinical trials. The latter has resulted in the approval of several new drugs (principally antimanic agents) by regulatory agencies from different countries. Prescription patterns have changed over the last two decades in favor of newer medications. This shift, however, may not be completely based on evidence with regard to the therapeutic phases that follow an acute episode (*eg.* continuation, maintenance, prophylaxis). These results confirm that, even if regulatory recommendations are followed with regard to acute treatments, there may be wide variations in treatment choices, that may have consequences in terms of public health and have a relevant socioeconomic impact (such as subsequent recurrence rate, quality of life, tolerability, suicide prevention, *etc*).

4.1. Old Antimanic Agents (Lithium and First-Generation Antipsychotics)

The first modern medication in mood disorders was introduced almost 70 years ago but still represents the gold standard. In fact, the Australian psychiatrist John Cade described the antimanic properties of lithium in 1949 [11]. Five years later, Mogens Schou and his colleagues implemented the first placebo-controlled double-blind trial in psychopharmacology, confirming the antimanic properties of lithium [12]. Subsequent controlled studies in the early 1970s provided evidence that lithium is also able to prevent recurrences of bipolar disorder [13]. Thereafter, there has been a great evolution in the design of clinical trials across the various phases of bipolar disorder. The efficacy of treatments for acute mania has been established, replicated and accepted widely [14]. The armamentarium has extended, as witnessed by the great variety of compounds prescribed to the patients from this study. As controlled trials often conclude for non-inferiority of a new active compound versus a comparison active medication, the therapeutic choice is left to the preferences of the individual clinicians.

With regard to acute mania, many drugs have been approved in different countries since the 1970s. For example, the US Food and Drug Administration (FDA) approved lithium in 1970 and the neuroleptic chlorpromazine in 1973. Other medications have long been used in acute mania but not necessarily approved by regulatory authorities. Paradoxically, haloperidol, which is not FDA-approved has been used as a comparison treatment in many modern trials of acute mania, as reviewed by Cipriani and colleagues [15]. Haloperidol is not promoted any more by the manufacturer due to its long stay in the market, nevertheless, it was one of the most prescribed individual medication to the patients from this study.

4.2. Clozapine

Another example of the discrepancies between the real world and randomized clinical trials is clozapine, which has been used as monotherapy or as add-on therapy in particular in the case of treatment-resistant mania, but whose effects were addressed by uncontrolled trials alone [16, 17].

Clozapine was prescribed to a small proportion of patients from this study (approximately 5%), supposedly those with treatment-resistant episodes. One reason for clozapine's limited use is its side-effect profile (including constipation, hypersalivation, weight gain), and its association with the serious adverse effect of agranulocytosis [18]. The latter is fairly uncommon and can be prevented in long-term maintenance by monthly blood-counts, mandatory in most countries, including Italy. However, it must be underscored that clozapine may have antisuicide properties, as shown at least in patients diagnosed with schizophrenia [19, 20]. According to a Swedish population-based cohort study, clozapine shows a positive benefit-risk ratio when comparing the benefit of reducing suicide and suicide attempts to the risk of agranulocytosis [21].

4.3. Anticonvulsants

Carbamazepine was prescribed to less than 10% of patients discharged from SPDC-1 and SPDC-2. Carbamazepine has been used in the treatment of various phases of bipolar disorder since the early 1980s [22] but was eventually

approved by FDA in 2004 for acute mania alone. In this case, the development of an extended-release capsule formulation prompted the two randomized placebo-controlled trials required for approval [23, 24]. In Europe, the use of carbamazepine for mood disorders was launched in the 1980s but is now in decline for several reasons, including its relatively slow time to efficacy and its side-effect profile (dizziness, ataxia, diplopia, fatigue, and nausea). A slow titration is usually recommended in the treatment of acute episodes (much slower compared to valproate). The declining use of carbamazepine could also be attributed to a reduced interest by the manufacturer.

There have been some studies comparing carbamazepine to lithium in the maintenance phase of mood disorder, finding it somewhat less effective [25, 26]. In our experience, adding carbamazepine to lithium can restore prophylactic effectiveness in patients with bipolar disorder who proved refractory to lithium monotherapy [27]. In Italy, there is an example of the influence of "non-scientific" reasons for the changing attitude of prescribing anticonvulsants in mood disorders. Despite valproate's antimanic properties had been reported since the 1960-1970s, Italian psychiatrists had to prescribe valproate "off-label" for many years or use the analog valpromide that had been approved earlier as "coadjuvant in depressive states and manic excitement, and in psychomotor agitation". Eventually, after the introduction of a prolonged-release valproate formulation in Italy, the manufacturer applied for and obtained approval for treatment and prevention of mania associated with bipolar disorder in the 2000s. In the US, valproate semisodium had been approved in 1995 for acute mania and a dramatic change in prescription patterns followed at the expense of lithium [28 - 30].

The relatively small number of patients (3%) treated with lamotrigine at discharge from SPDC-1 and SPDC-2 can be attributed to the probable excess of patients with predominant manic than depressive episodes. Moreover, lamotrigine did not demonstrate efficacy in four out of five placebo-controlled clinical studies in the acute treatment of bipolar depression [31], as opposed to its prophylactic effect on depressive recurrences [32]. However, there has been a debate about this so-called "disconnect between initial judgments of lamotrigine *versus* its real-world effectiveness in managing bipolar disorder" [33, 34].

Focusing on the challenging problem of bipolar depression, Ketter [35] stated that "some FDA-approved treatments are helpful during acute and maintenance phases of therapy, but there is a significant unmet need for effective bipolar depression treatments with favorable side-effect profiles. Newer agents offer the promise of improvements in tolerability, but additional research is needed to actualize this promise into better treatments for patients struggling with bipolar depression" [35].

Other anticonvulsants, such as gabapentin, topiramate, oxcarbazepine, and pregabalin, were also prescribed to some patients included in this survey, even if their efficacy has not been established by controlled studies [36 - 38].

4.4. Second-Generation Antipsychotics

Between 2000 and 2004, there has been an "explosion" of controlled trials that resulted in FDA approval for acute mania of the second-generation antipsychotics olanzapine, risperidone, quetiapine, ziprasidone and aripiprazole [2]. Thereafter, other agents (asenapine, lurasidone, paliperidone, cariprazine, loxapine inhalation powder) have been studied and approved by FDA for either manic, mixed, or depressive phases of bipolar disorder or schizoaffective disorder. However, approval and current availability of individual agents vary across other countries.

4.5. Real World Versus Randomized Clinical Trials

As the acute response to treatment was beyond the scope of this survey, we focused on medication prescribed at discharge from the hospital. In fact, a hospital stay is one of the best opportunities to start (or reinforce) prophylaxis of mood disorders. Prophylaxis should be taken into account because mood disorders are often recurrent, affect the quality of life, and are associated with long-term increased mortality particularly due to suicide [5].

Unfortunately, controlled studies do not generally test long-term effectiveness because of the elevated costs of such trials. There are even discrepancies in the definitions of phases of mood disorders (*e.g.* relapses versus recurrences) and their therapy (*e.g.* continuation, maintenance, prophylaxis, *etc.*) [2]. It must also be underlined that the term "mood stabilizer" is not used by regulatory agencies.

Cipriani and colleagues [39] in their review of study designs of long-term studies for bipolar disorder underscored the problem of "enrichment design": all randomized clinical trials selected patients who responded to acute treatment to increase the treatment effect observed in the long-term phase. By contrast, in the prescribing information sheets for all second-generation antipsychotics, the reported indication was 'maintenance treatment of bipolar disorder'. They

242 Clinical Practice & Epidemiology in Mental Health, 2018, Volume 14

concluded that "extrapolation of results from enrichment studies to the more general population of patients should be carried out cautiously because average treatment benefits are likely to be less in unselected patients" [39].

The results from our "real world" survey indicate that, even if the medication has been prescribed in compliance with the indications of regulatory agencies for acute episodes of mood disorders, the prescription attitude has differed significantly among hospital clinicians serving at the two psychiatric wards studied. Individual specialists make their own decision about the patients under their care.

Some choices might have been influenced by the current trend to limit hospital stays as much as possible (indeed, the mean stay averaged 8-10 days). This could be one of the reasons why benzodiazepines and more sedative first-generation or second-generation antipsychotics (*e.g.* promazine or quetiapine) were prescribed to most patients to control agitation, irrespective of diagnosis. Supposedly, sedative drugs were maintained at the time of discharge because the task of tapering or withdrawing them was left to the outpatient specialists once the agitation improved. With regard to benzodiazepines, it must be underscored that, in the 1980-1990s, prior to the advent of Divalproex and second-generation antipsychotics, adjunctive treatment with lorazepam or clonazepam was studied for acute mania in the US. For example, one double-blind study [40] concluded that lorazepam may offer an efficacious and safe alternative to haloperidol as an adjunctive treatment to lithium in the clinical management of the early phase of manic agitation in a subgroup of bipolar patients. However, as reviewed in a meta-analysis published in 2004, trial designs with benzodiazepines were considered heterogeneous and patient number was limited. The conclusion was that clonazepam is efficient and safe in the treatment of acute mania, but the results remain inconclusive for lorazepam [41].

Valproate may be prescribed more often than lithium thanks to its more rapid titration to achieve a quick therapeutic response [42]. In fact, for both humanitarian and economic reasons, interest in rapidly reducing symptoms of mania with pharmacologic loading strategies has increased [42].

Current biological treatment of acute agitation or aggression in the inpatient setting has recently been reviewed [42]. Among the pharmacologic agents studied in randomized controlled trials, second-generation antipsychotics have the best evidence to support efficacy [43].

4.6. Combined Medication

The extensive prescription of combined regimens is not unexpected. In fact, it has been shown that combined antipsychotic/mood stabilizer have efficacy advantages over antipsychotic or mood stabilizer monotherapy at least in acute mania, and should be considered as first-line therapy [44, 45]. However, the lower tolerability of combinations should also be taken into account.

In a systematic review, Fornaro and colleagues [46] reported that regardless of type or current mood episode polarity of bipolar disorder, prevalence rates up to 85% and 36% were found using the most permissive (two or more medications at once) and the most conservative (four or more) operative definitions for polypharmacy, respectively. Moreover, lithium prescription rates ranged from 13% to 33% in patients receiving polypharmacy according to conservative and permissive definitions, possibly suggesting a reduced need for augmentation of combination strategies for those cases with a favorable lifetime lithium response and/or long-lasting treatment as well as less likelihood of lithium response over the time most severe cases possibly exposed to a more complex polypharmacy overall.

4.7. Current Positions

With regard to individual agents, Bauer and Gitlin [47] commented that although first-generation antipsychotics are also effective, unquestionably, the second-generation antipsychotics now dominate the pharmacotherapy of acute mania. This reflects both their clear efficacy as shown in studies and meta-analysis, their ease of administration, relatively more benign side effect profiles (certainly compared to first-generation antipsychotics), and their rapidity of response compared to lithium.

However, the ideal mood stabilizer has to be effective against both mania and depression, without any risk of increasing the incidence of opposite episodes. Unfortunately, some antipsychotics can increase the risk of depression and antidepressants can trigger mania if used as monotherapy [48]. This problem is sometimes overlooked in the context of acute episodes, because the aim may be the short-term response.

4.8. Differences Between SPDC-1 and SPDC-2

The different lithium prescribing attitude on discharge deserves a particular discussion. In some patients, prior

nonresponse or side effects may have influenced the confirmation or the discontinuation of lithium therapy: However, this cannot be ruled out from our data. It should be noted that abandoning lithium prophylaxis may be associated with an increase of suicide in high-risk patients, even in the event of an incomplete mood stabilization [49, 50].

No similar evidence is available regarding currently prescribed alternatives to lithium, including carbamazepine [51], valproate [30], and gabapentin [52]. Moreover, even a systematic review of data from randomized trials, that necessarily focused on shorter-term treatment periods, confirmed that lithium is effective in the prevention of suicide, deliberate self-harm, and death from all causes in patients with mood disorders, compared to placebo and other active treatments [53, 54].

Coryell reviewed early (1973-1976) and recent (2000-2003) lithium versus placebo trials, as well as those assigned to alternative mood stabilizers *versus* placebo and concluded that differing success rates in early and more recent maintenance trials strongly suggest a cohort effect in which the lithium responders have been relatively unavailable for being recruited into recent maintenance trials [6].

In an evaluation of real-world long-term outcome, lithium has recently been found as the most effective moodstabilizer in a study of the comparative effectiveness of pharmacologic treatments in the prevention of psychiatric rehospitalization in a Finnish nationwide cohort of 18,018 patients with bipolar disorder followed up for a mean of 7.2 years [55].

Similar conclusions were reported by a recent systematic review of non-randomized controlled observational studies [56]. Maintenance lithium monotherapy was associated with improved outcome compared with another mood stabilizer in monotherapy, including valproate, lamotrigine, olanzapine, quetiapine, unspecified anticonvulsants, carbamazepine/lamotrigine, unspecified atypical antipsychotics and unspecified antipsychotics. Lithium in combination with other mood stabilizers was found to be superior to lithium monotherapy in some analyses, but not in others [56].

The significant differences observed between SPDC-1 and SPDC-2 warrant some interpretation. Both wards are located in the same hospital and derive from the division of one single SPDC occurred in 2008. There was a tendency to keep the original staff of the old SPDC in SPDC-1, while the SPDC-2 personnel was new. Indeed, the mean age of the psychiatrists serving in 2016 differed between SPDC-1 and SPDC-2 (59.2 vs 50.8; p = 0.017). We can speculate that the different professional experience has influenced both the diagnostic and the prescription attitude: perhaps SPDC-1 clinicians have been prone to diagnose patients with classical nosographic entities compared to their younger SPDC-2 colleagues who have often concluded for unspecified or for schizoaffective disorders. Similarly, the older SPDC-1 clinicians have preferred first-generation antipsychotics and the younger SPDC-2 clinicians have preferred second-generation antipsychotics. We can hypothesize that experienced clinicians keep their long-lasting habits and are less prone to novelty.

4.9. Tolerability

Another aspect that could be overlooked in the choice of therapy for acute episodes is the tolerability of psychotropic drugs. Cipriani and colleagues [15] underscored that evidence comparing drugs is poor, but clinicians and patients should consider different side effect profiles as an important issue to inform their choice. For example, their Cochrane review comparing haloperidol with other active treatments concluded that haloperidol is associated with less weight gain than olanzapine, but with a higher incidence of tremor and other movement disorders [15].

Efficacy advantages of co-treatment with antipsychotics and mood-stabilizers versus monotherapy should be balanced with its greater adverse event burden, including weight gain-related, extrapyramidal, tremor, sedation/somnolence, vomiting, and glucose/lipid-related adverse events [57]. With regard to the maintenance phase, lithium appears the least likely to cause substantial weight gain among mood stabilizers studied in randomized trials [6].

Aripiprazole can induce gastrointestinal disturbances (nausea and constipation) and movement disorders (in particular akathisia). Comparative trials with medicines other than haloperidol and lithium are few, so the precise position of aripiprazole in therapy remains unclear [58].

Aripiprazole appears to have a superior tolerability profile when used as maintenance treatment. Side effects like a headache, insomnia, and extrapyramidal side effects, such as tremor and akathisia may be treatment limiting in some cases [59]. Aripiprazole was also associated with higher levels of high-density lipoprotein, but no difference in extrapyramidal symptoms in the maintenance phase versus placebo or in comparison with other medication such as haloperidol or lithium [60].

244 Clinical Practice & Epidemiology in Mental Health, 2018, Volume 14

Besides tolerability of the acute and the immediately following phase, that have been addressed by controlled trials, the choice of clinicians should consider potential adverse events associated with longer-term treatment in the real world. For example, the aforementioned recent Finnish nationwide cohort study examined hospitalizations owing to physical illness (besides psychiatric re-hospitalizations) for 7.2 years [55]. In the comparison between the three most frequently used medication, lithium was associated with the lowest incidence of subsequent hospitalization owing to physical illness, followed by valproate and quetiapine [55].

It must be underscored that the 7.2-year follow-up could not reveal any adverse event associated with longer-term exposure, including the decline in renal function observed in patients treated with lithium for decades [61, 62].

Acute treatment with valproate has commonly been associated with nausea, vomiting, diarrhea, sedation, and tremor. Long-term treatment can also induce alopecia and polycystic ovarian disease. Hepatic and pancreatic toxicity have been reported, as well as an unusual encephalopathy associated with hyperammonemia. Dealberto reviewed fourteen cases of encephalopathy in the psychiatric setting published between 1995 and 2005: Ammonia concentrations varied across the reported cases from normal to ten-fold the upper limit of the normal range [63]. Raja and Azzoni found a correlation between valproate concentration and ammonemia in patients hospitalized in a psychiatric ward [64]. We confirmed that valproate can increase ammonemia [65]. Median concentrations were significantly higher in a group of 42 outpatients (20 µmol/L) treated with valproate for a median of 48 months compared with the group of 44 outpatients treated with other mood stabilizers (12.5 µmol/L). However, clinically relevant concentrations were rare [65].

5. SPECULATION

Sometimes, prescription attitudes in the real world are not completely evidence-based. Some differences can be attributed to the aforementioned variations across national regulatory agencies. One of the potential factors may be the increasing influence of American psychiatric literature worldwide.

In the 1980s, before the advent of second-generation antipsychotics and divalproex, ICD-9 was the official diagnostic system in use but DSM-III have also introduced in Italy along with its new concept of affective disorders (including those with mood-congruent and mood-incongruent psychotic features). Acute mania was generally treated with first-generation antipsychotics and/or benzodiazepines, based on severity. Lithium or carbamazepine were also frequently prescribed.

DSM-IV and ICD-10 were introduced in the 1990s. The first controlled Divalproex study for mania was published in 1994 [66], and the use of second-generation antipsychotics began to extend from schizophrenia to mood disorders [67].

Meanwhile, the efficacy of lithium was questioned particularly by Joanna Moncrieff in a series of papers published in very influential British and American psychiatric journals. She strongly challenged the validity of the pioneering trials of lithium prophylaxis in bipolar disorder [68 - 71]. She rekindled the "therapeutic myth", suggesting that these trials "produced spurious results owing to flawed methods", and concluded that "a close reexamination of these studies" was due. In the US, a dramatic change in prescription patterns followed the 1994's Divalproex study at the expense of lithium, as confirmed by several surveys [28 - 30].

Thereafter, numerous studies and meta-analyses clearly demonstrated the efficacy/effectiveness of lithium, which has been used as a comparator in modernly designed trials.

Moreover, with regard to longer term outcome, it must be underscored that in the only random assignment study, valproate was generally less effective than lithium as maintenance treatment in bipolar disorder [72, 73], and the European Medicine Agency has withdrawn valproate's indication as a maintenance treatment.

It must also be underlined that in the 2000-2010s, as commented by Bauer and Gitlin [47], aggressive pharmaceutical firm marketing of these agents [second-generation antipsychotics] has certainly added to their popularity.

CONCLUSION

Although the treatment of acute mood disorders may be in line with randomized clinical trials and treatment guidelines, rates of prescription of individual psychotropic agents may differ significantly, as in the two psychiatric wards in this study. It must be underscored that different prescription attitudes can have relevant consequences on the

long-term outcome of patients in terms of effectiveness, tolerability and mortality, as suggested by observational studies carried out in the "real world".

LIST OF ABBREVIATIONS

- SPDC = Servizio Psichiatrico di Diagnosi e Cura (Psychiatric Diagnosis and Care Service).
- FDA = Food and Drug Administration

ETHICS APPROVAL AND CONSENT TO PARTICIPATE

This is an observational descriptive retrospective study. According to national laws, the local Ethics Committee does not require any specific informed consent for non-interventional studies. All analyses were conducted on anonymous and aggregate data.

HUMAN AND ANIMAL RIGHTS

No Animals/Humans were used for studies that are base of this research.

CONSENT FOR PUBLICATION

Not applicable.

CONFLICT OF INTEREST

The authors declare no conflict of interest, financial or otherwise.

ACKNOWLEDGEMENTS

Declared none.

REFERENCES

 Kessing LV, Vradi E, Andersen PK. Nationwide and population-based prescription patterns in bipolar disorder. Bipolar Disord 2016; 18(2): 174-82.

[http://dx.doi.org/10.1111/bdi.12371] [PMID: 26890465]

- Bocchetta A. Bipolar Disorder.Clinical trials in psychopharmacology A better brain. Oxford: Wiley-Blackwell 2010; pp. 125-47. [http://dx.doi.org/10.1002/9780470749180.ch7]
- [3] Geddes JR, Miklowitz DJ. Treatment of bipolar disorder. Lancet 2013; 381(9878): 1672-82. [http://dx.doi.org/10.1016/S0140-6736(13)60857-0] [PMID: 23663953]
- [4] Miura T, Noma H, Furukawa TA, *et al.* Comparative efficacy and tolerability of pharmacological treatments in the maintenance treatment of bipolar disorder: A systematic review and network meta-analysis. Lancet Psychiatry 2014; 1(5): 351-9. [http://dx.doi.org/10.1016/S2215-0366(14)70314-1] [PMID: 26360999]
- [5] Grande I, Berk M, Birmaher B, Vieta E. Bipolar disorder. Lancet 2016; 387(10027): 1561-72.
 [http://dx.doi.org/10.1016/S0140-6736(15)00241-X] [PMID: 26388529]
- [6] Coryell W. Maintenance treatment in bipolar disorder: A reassessment of lithium as the first choice. Bipolar Disord 2009; 11(Suppl. 2): 77-83. [http://dx.doi.org/10.1111/j.1399-5618.2009.00712.x] [PMID: 19538687]
- [7] Lewitzka U, Severus E, Bauer R, Ritter P, Müller-Oerlinghausen B, Bauer M. The suicide prevention effect of lithium: More than 20 years of evidence-a narrative review. Int J Bipolar Disord 2015; 3(1): 32.
 [http://dx.doi.org/10.1186/s40345-015-0032-2] [PMID: 26183461]
- [8] Perugi G, Fornaro M. Bipolar disorder treatment guidelines and their limits in every day clinical practice. Giorn Ital Psicopat 2011; 17: 261-4. Available from: http://www.jpsychopathol.it/article/bipolar-disorder-treatment-guidelines-and-their-limits-in-every-day-clinical-practice/
- [9] Bipolar Disorder: The NICE Guideline on the Assessment and Management of Bipolar Disorder in Adults, Children and Young People in Primary and Secondary Care. Leicester, UK: British Psychological Society 2018.
- [10] Invernizzi G. Community psychiatry in Italy 1998. Available from: http://www.psychiatryonline.it/node/3947
- [11] Cade JF. Lithium salts in the treatment of psychotic excitement. Med J Aust 1949; 2(10): 349-52.
 [PMID: 18142718]

- Schou M, Juel-Nielsen N, Strömgren E, Voldby H. The treatment of manic psychoses by the administration of lithium salts. J Neurol Neurosurg Psychiatry 1954; 17(4): 250-60.
 [http://dx.doi.org/10.1136/jnnp.17.4.250] [PMID: 13212414]
- [13] Muzina DJ, Calabrese JR. Maintenance therapies in bipolar disorder: Focus on randomized controlled trials. Aust N Z J Psychiatry 2005; 39(8): 652-61.
 [http://dx.doi.org/10.1080/j.1440-1614.2005.01649.x] [PMID: 16050919]
- [14] Smith LA, Cornelius V, Warnock A, Tacchi MJ, Taylor D. Pharmacological interventions for acute bipolar mania: A systematic review of randomized placebo-controlled trials. Bipolar Disord 2007; 9(6): 551-60. [http://dx.doi.org/10.1111/j.1399-5618.2007.00468.x] [PMID: 17845269]
- [15] Cipriani A, Rendell JM, Geddes JR. Haloperidol alone or in combination for acute mania. Cochrane Database Syst Rev 2006; (3): CD004362. [PMID: 16856043]
- [16] Calabrese JR, Kimmel SE, Woyshville MJ, et al. Clozapine for treatment-refractory mania. Am J Psychiatry 1996; 153(6): 759-64. [http://dx.doi.org/10.1176/ajp.153.6.759] [PMID: 8633686]
- [17] Suppes T, Webb A, Paul B, Carmody T, Kraemer H, Rush AJ. Clinical outcome in a randomized 1-year trial of clozapine versus treatment as usual for patients with treatment-resistant illness and a history of mania. Am J Psychiatry 1999; 156(8): 1164-9. [PMID: 10450255]
- [18] Asenjo Lobos C, Komossa K, Rummel-Kluge C, et al. Clozapine versus other atypical antipsychotics for schizophrenia. Cochrane Database Syst Rev 2010; (11): CD006633. [PMID: 21069690]
- [19] Meltzer HY, Alphs L, Green AI, et al. Clozapine treatment for suicidality in schizophrenia: International Suicide Prevention Trial (InterSePT). Arch Gen Psychiatry 2003; 60(1): 82-91.
 [http://dx.doi.org/10.1001/archpsyc.60.1.82] [PMID: 12511175]
- [20] Tiihonen J, Lönnqvist J, Wahlbeck K, *et al.* 11-year follow-up of mortality in patients with schizophrenia: A population-based cohort study (FIN11 study). Lancet 2009; 374(9690): 620-7.
 [http://dx.doi.org/10.1016/S0140-6736(09)60742-X] [PMID: 19595447]
- [21] Ringbäck Weitoft G, Berglund M, Lindström EA, Nilsson M, Salmi P, Rosén M. Mortality, attempted suicide, re-hospitalisation and prescription refill for clozapine and other antipsychotics in sweden-a register-based study. Pharmacoepidemiol Drug Saf 2014; 23(3): 290-8. [http://dx.doi.org/10.1002/pds.3567] [PMID: 24435842]
- [22] Post RM, Ketter TA, Uhde T, Ballenger JC. Thirty years of clinical experience with carbamazepine in the treatment of bipolar illness: Principles and practice. CNS Drugs 2007; 21(1): 47-71. [http://dx.doi.org/10.2165/00023210-200721010-00005] [PMID: 17190529]
- [23] Weisler RH, Kalali AH, Ketter TA. A multicenter, randomized, double-blind, placebo-controlled trial of extended-release carbamazepine capsules as monotherapy for bipolar disorder patients with manic or mixed episodes. J Clin Psychiatry 2004; 65(4): 478-84. [http://dx.doi.org/10.4088/JCP.v65n0405] [PMID: 15119909]
- [24] Weisler RH, Keck PE Jr, Swann AC, Cutler AJ, Ketter TA, Kalali AH. Extended-release carbamazepine capsules as monotherapy for acute mania in bipolar disorder: A multicenter, randomized, double-blind, placebo-controlled trial. J Clin Psychiatry 2005; 66(3): 323-30. [http://dx.doi.org/10.4088/JCP.v66n0308] [PMID: 15766298]
- [25] Greil W, Ludwig-Mayerhofer W, Erazo N, et al. Lithium versus carbamazepine in the maintenance treatment of bipolar disorders--a randomised study. J Affect Disord 1997; 43(2): 151-61. [http://dx.doi.org/10.1016/S0165-0327(96)01427-9] [PMID: 9165384]
- [26] Hartong EG, Moleman P, Hoogduin CA, Broekman TG, Nolen WA. Prophylactic efficacy of lithium versus carbamazepine in treatment-naive bipolar patients. J Clin Psychiatry 2003; 64(2): 144-51. [http://dx.doi.org/10.4088/JCP.v64n0206] [PMID: 12633122]
- [27] Bocchetta A, Chillotti C, Severino G, Ardau R, Del Zompo M. Carbamazepine augmentation in lithium-refractory bipolar patients: A prospective study on long-term prophlyactic effectiveness. J Clin Psychopharmacol 1997; 17(2): 92-6. [http://dx.doi.org/10.1097/00004714-199704000-00005] [PMID: 10950470]
- [28] Fenn HH, Robinson D, Luby V, et al. Trends in pharmacotherapy of Schizoaffective and bipolar affective disorders: A 5-year naturalistic study. Am J Psychiatry 1996; 153(5): 711-3. [http://dx.doi.org/10.1176/ajp.153.5.711] [PMID: 8615421]
- [29] Blanco C, Laje G, Olfson M, Marcus SC, Pincus HA. Trends in the treatment of bipolar disorder by outpatient psychiatrists. Am J Psychiatry 2002; 159(6): 1005-10. [http://dx.doi.org/10.1176/appi.ajp.159.6.1005] [PMID: 12042190]
- [30] Goodwin FK, Fireman B, Simon GE, Hunkeler EM, Lee J, Revicki D. Suicide risk in bipolar disorder during treatment with lithium and divalproex. JAMA 2003; 290(11): 1467-73. [http://dx.doi.org/10.1001/jama.290.11.1467] [PMID: 13129986]
- [31] Calabrese JR, Huffman RF, White RL, et al. Lamotrigine in the acute treatment of bipolar depression: Results of five double-blind, placebocontrolled clinical trials. Bipolar Disord 2008; 10(2): 323-33.

[http://dx.doi.org/10.1111/j.1399-5618.2007.00500.x] [PMID: 18271912]

- [32] Goodwin GM, Bowden CL, Calabrese JR, et al. A pooled analysis of 2 placebo-controlled 18-month trials of lamotrigine and lithium maintenance in bipolar I disorder. J Clin Psychiatry 2004; 65(3): 432-41. [http://dx.doi.org/10.4088/JCP.v65n0321] [PMID: 15096085]
- [33] Parker G, McCraw S. The 'disconnect' between initial judgments of lamotrigine vs. its real-world effectiveness in managing bipolar disorder. A tale with wider ramifications. Acta Psychiatr Scand 2015; 132(5): 345-54. [http://dx.doi.org/10.1111/acps.12427] [PMID: 25912532]
- [34] Bowden CL. Common sources of disparate results and experience in clinical practice vs. results from phase 2 registration studies: lamotrigine as a prototype. Acta Psychiatr Scand 2015; 132(5): 355-6. [http://dx.doi.org/10.1111/acps.12436] [PMID: 25968405]
- [35] Ketter TA. Acute and maintenance treatments for bipolar depression. J Clin Psychiatry 2014; 75(4): e10. [http://dx.doi.org/10.4088/JCP.13010tx2c] [PMID: 24813411]
- [36] Vasudev A, Macritchie K, Vasudev K, Watson S, Geddes J, Young AH. Oxcarbazepine for acute affective episodes in bipolar disorder. Cochrane Database Syst Rev 2011; (12): CD004857.
 [PMID: 22161387]
- [37] Pigott K, Galizia I, Vasudev K, Watson S, Geddes J, Young AH. Topiramate for acute affective episodes in bipolar disorder in adults. Cochrane Database Syst Rev 2016; 9: CD003384. [PMID: 27591453]
- [38] Houghton KT, Forrest A, Awad A, et al. Biological rationale and potential clinical use of gabapentin and pregabalin in bipolar disorder, insomnia and anxiety: Protocol for a systematic review and meta-analysis. BMJ Open 2017; 7(3): e013433. [http://dx.doi.org/10.1136/bmjopen-2016-013433] [PMID: 28348186]
- [39] Cipriani A, Barbui C, Rendell J, Geddes JR. Clinical and regulatory implications of active run-in phases in long-term studies for bipolar disorder. Acta Psychiatr Scand 2014; 129(5): 328-42. [http://dx.doi.org/10.1111/acps.12223] [PMID: 24289821]
- [40] Lenox RH, Newhouse PA, Creelman WL, Whitaker TM. Adjunctive treatment of manic agitation with lorazepam versus haloperidol: A double-blind study. J Clin Psychiatry 1992; 53(2): 47-52. [PMID: 1541605]
- [41] Curtin F, Schulz P. Clonazepam and lorazepam in acute mania: A Bayesian meta-analysis. J Affect Disord 2004; 78(3): 201-8. [http://dx.doi.org/10.1016/S0165-0327(02)00317-8] [PMID: 15013244]
- [42] Keck PE Jr, McElroy SL, Bennett JA. Pharmacologic loading in the treatment of acute mania. Bipolar Disord 2000; 2(1): 42-6. [http://dx.doi.org/10.1034/j.1399-5618.2000.020106.x] [PMID: 11254019]
- [43] Correll CU, Yu X, Xiang Y, Kane JM, Masand P. Biological treatment of acute agitation or aggression with schizophrenia or bipolar disorder in the inpatient setting. Ann Clin Psychiatry 2017; 29(2): 92-107.
 [PMID: 28463343]
- [44] Grande I, Vieta E. Pharmacotherapy of acute mania: Monotherapy or combination therapy with mood stabilizers and antipsychotics? CNS Drugs 2015; 29(3): 221-7.
 [http://dx.doi.org/10.1007/s40263-015-0235-1] [PMID: 25711483]
- [45] Glue P, Herbison P. Comparative efficacy and acceptability of combined antipsychotics and mood stabilizers versus individual drug classes for acute mania: Network meta-analysis. Aust N Z J Psychiatry 2015; 49(12): 1215-20. [http://dx.doi.org/10.1177/0004867415614109] [PMID: 26546499]
- [46] Fornaro M, De Berardis D, Koshy AS, et al. Prevalence and clinical features associated with bipolar disorder polypharmacy: A systematic review. Neuropsychiatr Dis Treat 2016; 12: 719-35. [http://dx.doi.org/10.2147/NDT.S100846] [PMID: 27099503]
- [47] Bauer M, Gitlin M. The essential guide to lithium treatment. Cham: Springer International Publishing 2016. [http://dx.doi.org/10.1007/978-3-319-31214-9]
- [48] Karanti A, Kardell M, Lundberg U, Landén M. Changes in mood stabilizer prescription patterns in bipolar disorder. J Affect Disord 2016; 195: 50-6.

[http://dx.doi.org/10.1016/j.jad.2016.01.043] [PMID: 26859073]

- [49] Bocchetta A, Ardau R, Burrai C, Chillotti C, Quesada G, Del Zompo M. Suicidal behavior on and off lithium prophylaxis in a group of patients with prior suicide attempts. J Clin Psychopharmacol 1998; 18(5): 384-9. [http://dx.doi.org/10.1097/00004714-199810000-00006] [PMID: 9790156]
- [50] Ahrens B, Müller-Oerlinghausen B. Does lithium exert an independent antisuicidal effect? Pharmacopsychiatry 2001; 34(4): 132-6. [http://dx.doi.org/10.1055/s-2001-15878] [PMID: 11518473]
- [51] Thies-Flechtner K, Müller-Oerlinghausen B, Seibert W, Walther A, Greil W. Effect of prophylactic treatment on suicide risk in patients with major affective disorders. Data from a randomized prospective trial. Pharmacopsychiatry 1996; 29(3): 103-7. [http://dx.doi.org/10.1055/s-2007-979553] [PMID: 8738314]

- [52] Collins JC, McFarland BH. Divalproex, lithium and suicide among Medicaid patients with bipolar disorder. J Affect Disord 2008; 107(1-3): 23-8.
 [http://dx.doi.org/10.1016/j.jad.2007.07.014] [PMID: 17707087]
- [53] Cipriani A, Pretty H, Hawton K, Geddes JR. Lithium in the prevention of suicidal behavior and all-cause mortality in patients with mood disorders: a systematic review of randomized trials. Am J Psychiatry 2005; 162(10): 1805-19. [http://dx.doi.org/10.1176/appi.ajp.162.10.1805] [PMID: 16199826]
- [54] Cipriani A, Hawton K, Stockton S, Geddes JR. Lithium in the prevention of suicide in mood disorders: Updated systematic review and metaanalysis. BMJ 2013; 346: f3646. [http://dx.doi.org/10.1136/bmj.f3646] [PMID: 23814104]
- [55] Lähteenvuo M, Tanskanen A, Taipale H, et al. Real-world effectiveness of pharmacologic treatments for the prevention of rehospitalization in a finnish nationwide cohort of patients with bipolar disorder. JAMA Psychiatry 2018; 75(4): 347-55. [http://dx.doi.org/10.1001/jamapsychiatry.2017.4711] [PMID: 29490359]
- [56] Kessing LV, Bauer M, Nolen WA, Severus E, Goodwin GM, Geddes J. Effectiveness of maintenance therapy of lithium vs other mood stabilizers in monotherapy and in combinations: A systematic review of evidence from observational studies. Bipolar Disord 2018. Epub ahead of print [http://dx.doi.org/10.1111/bdi.12623] [PMID: 29441712]
- [57] Galling B, Garcia MA, Osuchukwu U, Hagi K, Correll CU. Safety and tolerability of antipsychotic-mood stabilizer co-treatment in the management of acute bipolar disorder: Results from a systematic review and exploratory meta-analysis. Expert Opin Drug Saf 2015; 14(8): 1181-99.
 [http://dx.doi.org/10.1517/14740338.2015.1053457] [PMID: 26107820]
- [58] Brown R, Taylor MJ, Geddes J. Aripiprazole alone or in combination for acute mania. Cochrane Database Syst Rev 2013; (12): CD005000. [PMID: 24346956]
- [59] Sayyaparaju KK, Grunze H, Fountoulakis KN. When to start aripiprazole therapy in patients with bipolar mania. Neuropsychiatr Dis Treat 2014; 10: 459-70.
 [PMID: 24648740]
- [60] Li DJ, Tseng PT, Stubbs B, et al. Efficacy, safety and tolerability of aripiprazole in bipolar disorder: An updated systematic review and meta-analysis of randomized controlled trials. Prog Neuropsychopharmacol Biol Psychiatry 2017; 79((Pt B)): 289-301.
- [61] Bocchetta A, Ardau R, Fanni T, et al. Renal function during long-term lithium treatment: A cross-sectional and longitudinal study. BMC Med 2015; 13: 12. [http://dx.doi.org/10.1186/s12916-014-0249-4] [PMID: 25604586]
- [62] Tondo L, Abramowicz M, Alda M, et al. Long-term lithium treatment in bipolar disorder: Effects on glomerular filtration rate and other metabolic parameters. Int J Bipolar Disord 2017; 5(1): 27. [http://dx.doi.org/10.1186/s40345-017-0096-2] [PMID: 28480485]
- [63] Dealberto MJ. Valproate-induced hyperammonaemic encephalopathy: Review of 14 cases in the psychiatric setting. Int Clin Psychopharmacol 2007; 22(6): 330-7. [http://dx.doi.org/10.1097/YIC.0b013e3281c61b28] [PMID: 17917551]
- [64] Raja M, Azzoni A. Valproate-induced hyperammonaemia. J Clin Psychopharmacol 2002; 22(6): 631-3. [http://dx.doi.org/10.1097/00004714-200212000-00019] [PMID: 12454569]
- [65] Bocchetta A, Siddu A, Sardu C, Sarnicola A, Martinelli V. Ammonemia in bipolar patients on maintenance treatment with valproic acid. J Clin Psychopharmacol 2012; 32(1): 148-50. [http://dx.doi.org/10.1097/JCP.0b013e318240a4a7] [PMID: 22217957]
- [66] Bowden CL, Brugger AM, Swann AC, *et al.* Efficacy of divalproex *vs* lithium and placebo in the treatment of mania. JAMA 1994; 271(12): 918-24.

[http://dx.doi.org/10.1001/jama.1994.03510360044034] [PMID: 8120960]

- [67] Ravindran AV, Jones BW, al-Zaid K, Lapierre YD. Effective treatment of mania with olanzapine: 2 case reports. J Psychiatry Neurosci 1997; 22(5): 345-6. [PMID: 9401315]
- [68] Moncrieff J. Lithium revisited. A re-examination of the placebo-controlled trials of lithium prophylaxis in manic-depressive disorder. Br J Psychiatry 1995; 167(5): 569-73. [http://dx.doi.org/10.1192/bjp.167.5.569] [PMID: 8564310]
- [69] Moncrieff J. Lithium revisited. Br J Psychiatry 1996; 168(6): 789. [http://dx.doi.org/10.1192/bjp.168.6.789a] [PMID: 8773829]
- [70] Moncrieff J. Lithium: Evidence reconsidered. Br J Psychiatry 1997; 171(2): 113-9.
 [http://dx.doi.org/10.1192/bjp.171.2.113] [PMID: 9337944]
- [71] Moncrieff J. Forty years of lithium treatment. Arch Gen Psychiatry 1998; 55(1): 92-3. [http://dx.doi.org/10.1001/archpsyc.55.1.92] [PMID: 9435770]

Medication of Mood Disorders in Two Psychiatric Wards

- [72] Moncrieff J. BALANCE investigators and collaborators. Lithium plus valproate combination therapy versus monotherapy for relapse prevention in bipolar I disorder (BALANCE): A randomised open-label trial. Lancet 2010; 375(9712): 385-95.
- [73] Cipriani A, Reid K, Young AH, Macritchie K, Geddes J. Valproic acid, valproate and divalproex in the maintenance treatment of bipolar disorder. Cochrane Database Syst Rev 2013; (10): CD003196.
 [PMID: 24132760]

© 2018 Baggiani et al.

This is an open access article distributed under the terms of the Creative Commons Attribution 4.0 International Public License (CC-BY 4.0), a copy of which is available at: https://creativecommons.org/licenses/by/4.0/legalcode. This license permits unrestricted use, distribution, and reproduction in any medium, provided the original author and source are credited.