Research Article

Health Behaviors and Overweight in Nursing Home Employees: Contribution of Workplace Stressors and Implications for Worksite Health Promotion

Helena Miranda,^{1,2} Rebecca J. Gore,¹ Jon Boyer,^{1,3} Suzanne Nobrega,¹ and Laura Punnett¹

 ¹Department of Work Environment & Center for the Promotion of Health in the New England Workplace (CPH-NEW), University of Massachusetts Lowell, Lowell, MA 01854, USA
²School of Health Sciences, University of Tampere, 33014 Tampere, Finland
³Boston Children's Hospital, Boston, MA 02115, USA

Correspondence should be addressed to Laura Punnett; laura_punnett@uml.edu

Received 10 October 2014; Accepted 13 March 2015

Academic Editor: Noortje Wiezer

Copyright © 2015 Helena Miranda et al. This is an open access article distributed under the Creative Commons Attribution License, which permits unrestricted use, distribution, and reproduction in any medium, provided the original work is properly cited.

Background. Many worksite health promotion programs ignore the potential influence of working conditions on unhealthy behaviors. *Methods.* A study of nursing home employees (56% nursing aides) utilized a standardized questionnaire. We analyzed the cross-sectional associations between workplace stressors and obesity, cigarette smoking, and physical inactivity. *Results.* Of 1506 respondents, 20% reported exposure to three or more workplace stressors (physical or organizational), such as lifting heavy loads, low decision latitude, low coworker support, regular night work, and physical assault. For each outcome, the prevalence ratio was between 1.5 and 2 for respondents with four or five job stressors. Individuals under age 40 had stronger associations between workplace stressors and smoking and obesity. *Conclusions.* Workplace stressors were strongly associated with smoking, obesity, and physical inactivity, even among the lowest-status workers. Current working conditions affected younger workers more than older workers. Although this study is cross-sectional, it has other strengths, including the broad range of work stressors studied. Strenuous physical work and psychosocial strain are common among low-wage workers such as nursing home aides. Workplace health promotion programs may be more effective if they include measures to reduce stressful work environment features, so that working conditions support rather than interfere with employee health.

1. Introduction

Obesity, smoking, and physical inactivity represent important and preventable health risks. They are typically framed as the result of individual "lifestyle" choices and often targeted through health promotion programs that seek to motivate individual behavior change. A common venue for these programs is the workplace. However, workplace health promotion (WHP) programs sometimes suffer from low participation and uneven results, especially for low-income workers [1]. There are various possible reasons, including time and financial constraints and failure to incorporate a systems approach into program design [2–6].

In addition, working conditions themselves may contribute to individuals' unhealthy behaviors. For example, obesity has been linked with night work, long work hours, psychosocial job strain, and job insecurity [7–17]. Physical inactivity during leisure hours has been associated with low decision latitude (both in passive jobs and those with high strain) and frequent involuntary overtime [13, 18–24]. In some populations, smoking habits have been positively correlated with high job demands and job strain and negatively with resources at work (including job control), social support from coworkers and supervisors, and low social capital at work, a construct that overlaps with both social support and participation in decision-making [13, 23, 25–30].

Nonetheless, the literature is inconsistent on all of these associations. Among possible reasons both the lack of formal theoretical hypotheses and, somewhat in contrast, an incomplete set of risk factors are suggested (possibly stemming from excessive reliance on *a priori* models in this relatively early stage of accruing evidence) [9, 16]. Many of these

studies have analyzed data from the general population, where the separate contributions of working conditions and socioeconomic status (SES) may be difficult to disentangle, even with multivariable statistical methods. Further, potential effect modification within these associations has been largely ignored, with the exception of comparing risks between men and women.

Limited decision-making at work is a dominant feature of jobs that are low in the organizational hierarchy, and lower SES workers are typically more exposed to other physical and psychosocial workplace stressors [31, 32], as well as risks from other aspects of their physical and social environment [33]. As a result they may experience additive or even synergistic health effects. However, the cooccurrence of these hazards has rarely been taken into account.

It is well-established that inactivity, obesity, and a variety of chronic diseases become more common with age in the general population. Thus it would be of value to understand better the trajectory of risk and its determinants over the life course. Yet potential effect modification by age on the association between work and health behaviors has been studied with surprising rarity.

This study was a part of a larger project ("ProCare") examining a variety of factors influencing employee health in a large chain of skilled nursing facilities providing long-term care [34–38]. The purpose of the present analyses was to investigate the exposures of nursing home workers to physical and organizational stressors, whether these work exposures were associated with personal health risks, and (if so) whether the associations differed by age.

2. Methods

2.1. Study Population and Procedures. Questionnaires were distributed to employees in 18 nursing homes, in several states of the U.S., within a single company in 2006–2009. The surveys were timed relative to the implementation of a Safe Resident Handling program. In 12 centers, baseline surveys were administered during the week of initial training for department heads (defined as the implementation date), just prior to installation of the resident handling equipment. In the other 6 centers, the first surveys were conducted at least one year after program implementation, using a very similar instrument. The first (or "entry") survey in each center was selected for these cross-sectional analyses.

All permanent full- and part-time clinical employees were eligible to participate. Clinical employees included nursing aides (NA), licensed practical nurses (LPN), and registered nurses (RN) as well as other direct care personnel such as physical and occupational therapists. In addition, office, laundry, food service, and janitorial staff were recruited for follow-up surveys in four centers, where a participatory WHP program was under consideration for the entire workforce.

Questionnaires were distributed at the nursing homes by members of the study team and completed by most workers during scheduled break times. For those who could not be met in person, such as third-shift and weekend employees, a prestamped, addressed return envelope was provided. Employees who returned the completed survey with the informed consent form received compensation of \$20. The study proposal was approved by the Institutional Review Board of the University of Massachusetts Lowell (protocol #06-1403).

The self-administered questionnaire collected detailed information on demographic characteristics (e.g., age, gender, length of education, and ethnic origin), working conditions, health behaviors, and health status. To the extent possible, questions were derived from preexisting, validated items and scales.

2.2. Health Behaviors and Obesity. There were three outcome variables. Physical exercise was assessed by a single question: "how many times a week on average do you work up a sweat (at least 20 min per session, e.g., fast walking, jogging, bicycling, swimming, rowing, etc.)?" Response categories were none; some but less than once a week; 1–3 times per week; more than 3 times per week. Physical inactivity (yes/no) was defined as "none" versus any. Smoking was categorized as current, former, or never. Body mass index (BMI) was computed from self-reported weight and height; "obese" was defined as BMI of 30.0 or above.

2.3. Work Environment Characteristics. The questionnaire addressed psychological demands of work, job control, coworker support, and supervisor support (2 items each, from the Job Content Questionnaire (JCQ)) [39]; adequate staffing (1 item: "my work area is adequately staffed"); schedule control [40] (2 items); and regular night shift work (1 question). Workplace safety and climate issues included perceived safety (4 items, 2 from Griffin and Neal [41] and 2 developed by the investigators); having been assaulted at work by a resident, resident's visitor or family member in the past 3 months; and tolerance of discrimination (1 item: "this organization practices zero tolerance for discrimination"). Respondents were also asked about work-family interference [42] (3 items), employer support for family or other personal responsibilities (1 item), and other paid jobs outside the survey workplace. Physical requirements at work were characterized in terms of moving or lifting heavy loads (1 item, JCQ); rapid and continuous physical activity (1 item, JCQ); and awkward postures (3 items, JCQ). The sum of these 5 exposures was labeled "physically demanding work."

All survey items were assessed with a 4-point Likert scale (strongly disagree; disagree; agree; strongly agree) and were dichotomized for these analyses between "disagree" and "agree." For multi-item scales, the sum of the items (after reversing where appropriate) was dichotomized so as to create categories corresponding as closely as possible to the average of the original item distributions (e.g., if 22% of the workers replied "agree" or "strongly agree" to the first item, and 18% to the second item, their sum was dichotomized so that 20% agreed).

2.4. Statistical Analysis. The three outcome variables were the health behaviors of smoking and physical inactivity, plus obesity. The prevalences of the outcomes and the workplace stressors were compared by job title, geographical region

TABLE 1: Self-rei	ported workin	g conditions and	personal factors,	by io	b title: 1,506 U	J.S. nursing	y home emi	plov	ees.
INDEL I. OCH IC	ported workin	s contantions and	personal factors,	0, 10	0 mic. 1,500 C	.o. marsing	s nonne enn	p10 y	cco.

	Nursing aides $(n = 836)^{**}$	Other jobs [*] $(n = 661)^{**}$
Physical requirements at work	i de la construcción de la constru	
Heavy lifting (%)	63	47
Rapid and continuous physical activity (%)	85	64
Awkward working postures (%)	75	55
Physically demanding work (%)	60	38
Work organization		
Low decision latitude (%)	27	25
High psychological demands (%)	91	88
Job strain (high demand, low control) (%)	25	21
Low schedule control (%)	21	20
Regular night shift (%)	25	20
Social support at work		
Low coworker support (%)	36	28
Low supervisor support (%)	25	17
Safety and work climate		
One or more assaults at work in the past 3 months (%)	51	32
Poor safety climate (%)	64	53
Employer tolerates discrimination (%)	21	16
Work-family balance and second jobs		
Imbalance between work and family life (%)	46	43
Low employer support for family or other personal responsibilities (%)	51	36
Having another paid job (%)	21	20
Health behaviors and obesity		
Current smoker (%)	27	21
Physically inactive (%)	24	22
Obese (BMI > 30) (%)	36	32
Demographics		
Age (mean \pm SD)	38.8 ± 12.8	44.0 ± 11.9
Gender: female (%)	91	87

*Licensed practical nurses (LPNs), registered nurses (RNs), physical and occupational therapists, office, laundry, food service, and janitorial staff.

**Numbers of respondents vary slightly among rows due to missing values.

(southern versus northern East Coast), and age group (under 40 years versus 40 or older).

Associations between outcomes and workplace stressors were assessed by cross-tabulation and log-binomial regression to estimate prevalence ratios (PRs) with 95% confidence intervals (CIs). If the log-binomial model failed to converge, the COPY method was used [43]. To limit the number of independent variables in the models, the five stressors with the highest crude associations with each outcome were chosen to construct an index with 5 levels (exposed to 0, 1, 2, 3, or 4-5 of the factors) for subsequent modeling. All models included gender, geographical region, education, and age (unless age-stratified). Tests of linear trend in effect with the exposure index were obtained by weighted linear regression of the model coefficients on the number of stressors, weighting by the inverse of the standard error of the coefficient.

There was some variation in outcomes by race/ethnicity but no confounding of the associations with exposure indices, so the models did not include ethnicity. The proportion of missing values in each variable in the analyses was at most 4%. All statistical analyses used the statistical software package SAS (version 9.1, SAS Institute Inc, Cary, NC, USA).

3. Results

3.1. Response, Demographics, and Job Characteristics. Questionnaires were received from 1,506 persons, of whom about 56% were nursing aides (Table 1). Response rate for the clinical staff was about 72% of the complete workforce rosters.

The age, gender, and race distributions were all consistent with the workforce demographics for these workplaces. Survey respondents were 89% female. Almost half (47%) were white, non-Latino, with a large difference by region: more African-American or African (67%) in the states farther south and a majority white in more northern states. The average age was 41 years (standard deviation (SD) 13); nursing aides were about 5 years younger than other employees, on average (Table 1). The mean length of work in the same type of job was 11 years (SD 10), although one in four workers reported over 17 years seniority. Lifetime experience

	Younger than 40 years $(n = 690)^*$	40 years and older $(n = 737)^*$
Physical requirements at work		
Heavy lifting (%)	61	51
Rapid and continuous physical activity (%)	82	70
Awkward working postures (%)	74	59
Physically demanding work (%)	59	43
Work organization		
Low decision latitude (%)	26	26
High psychological demands (%)	92	87
Job strain (high demand, low control) (%)	23	23
Low schedule control (%)	23	17
Working at night (%)	22	23
Social support at work		
Low coworker support (%)	34	31
Low supervisor support (%)	22	20
Safety and work climate		
One or more assaults at work in the past 3 months (%)	48	38
Poor safety environment (%)	63	54
Employer tolerates discrimination (%)	19	18
Work-family balance and second jobs		
Imbalance between work and family life (%)	49	41
Low employer support for family or other personal responsibilities (%)	45	43
Having another paid job (%)	22	19
Health behaviors and obesity		
Current smoker (%)	24	26
Physically inactive (%)	23	23
Obese (BMI > 30) (%)	30	38

TABLE 2: Self-reported working conditions and personal factors, by age group: 1,506 U.S. nursing home employees.

*Number of respondents varied slightly among rows due to missing values.

in similar work (from questionnaires) was 6 to 8 years more than seniority in the current job (from workforce rosters). In the 4 centers where nonclinical workers were recruited they were slightly underrepresented (34% of all employees, 20% of respondents).

Survey respondents were 34% obese, 24% currently smoking, and 23% physically inactive outside of work. One in five held at least one other paid job. Employees reported high psychological demands at work (88% of respondents), awkward postures (65%), poor safety climate (60%), lifting heavy loads (57%), and work-family imbalance (43%). The prevalence of these stressors did not differ importantly by job title, although aides reported more physically heavy and psychologically demanding work, more recent assaults at work, and lower employer support for family responsibilities compared to all other workers combined (Table 1). There were moderate to high correlations among many of these factors [38].

Workers younger than 40 consistently reported more workplace stressors than those aged over 40 (Table 2), especially physical workload and safety problems. No major differences were seen in smoking or inactivity between the age groups, but older individuals were more likely to be obese. 3.2. Work Environment, Health Behaviors, and Obesity. Associations between the study outcomes and the separate work stressors were generally modest when examined separately, although there were many trends in the expected directions, that is, worse health behaviors with more stressful working conditions. In age-stratified cross-tabulations, associations were somewhat stronger among younger participants, the largest differences being for physical demands with smoking and night work with obesity. In contrast, the association between violence and physical inactivity was stronger among older than younger individuals.

The risk of obesity was linearly associated in multivariable modeling with the sum of these occupational features: low decision latitude, low coworker support, lifting heavy loads, night work, and recent physical assault. Twelve percent were not exposed to any of these stressors, whereas 27% were exposed to three or more and 8% to all five. The prevalence ratio was 1.8 for workers exposed to four or five stressors, compared to none; among nursing aides alone the PR was 2.0. Age strongly modified the risks, which were higher for younger workers (Figure 1).

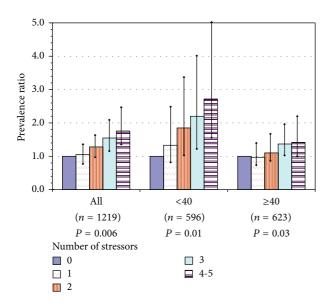


FIGURE 1: Overweight or obesity among U.S. nursing home employees, as a function of number of workplace stressors in the current job, for all participants and by age group: prevalence ratios with 95% confidence intervals for each level above 0 stressors and P value for test of linear trend. Index = sum of workplace stressors: poor coworker support, low decision latitude, recent assault(s) at work, work at night, and lifting heavy loads. Models adjusted for gender, education, and region; adjusted for age only in model of all workers.

Current smoking was almost twice as high among workers exposed to at least 3 of 5 job stressors: low decision latitude, low supervisor support, having another paid job, physically demanding work, and recent physical assault (18% of workers). The effect was about the same when estimated for aides alone and much stronger among younger workers, with PRs of 2 and 2.5 for those with 3 and 4-5 exposures, respectively (Figure 2).

Physical inactivity showed the strongest trend with work stressors, of the three outcomes. The associated exposures were low decision latitude, low coworker support, employer tolerance of discrimination in the workplace, work-family imbalance, and night work. Of all workers, 21% reported 3 or more stressors. The risk of being inactive was approximately 2-fold for workers with 3 or more stressors, compared to none; the linear trend was similar for aides alone and varied little between the two age groups (Figure 3).

4. Discussion

4.1. Study Findings and Interpretations. Our survey results were consistent with a broader literature that the long-term care sector is a physically and psychologically demanding work environment [44–50], with a high frequency of physical assault on clinical staff [51–53]. Certified nursing assistants and other aides, who make up more than one-half of this workforce, experience particularly high physical and psychosocial workload.

Less appreciated to date is the extent to which these working conditions affect workers' "lifestyle." In this study, the

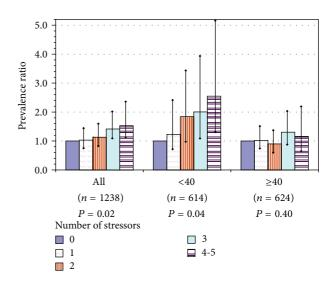


FIGURE 2: Current smoking among U.S. nursing home employees, as a function of number of workplace stressors in the current job, for all participants and by age group: prevalence ratios with 95% confidence intervals for each level above 0 stressors and *P* value for test of linear trend. Index = sum of workplace stressors: low decision latitude, low supervisor support, recent assault(s) at work, having another paid job, and physically demanding work. Models adjusted for gender, education, and region; adjusted for age only in model of all workers.

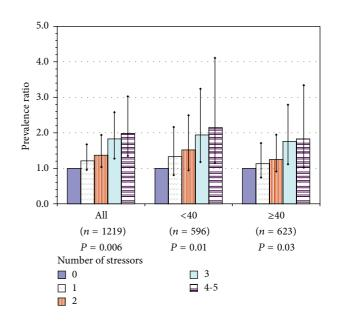


FIGURE 3: Physical inactivity among U.S. nursing home employees, as a function of number of workplace stressors in the current job, for all participants and by age group: prevalence ratios with 95% confidence intervals for each level above 0 stressors and P value for test of linear trend. Index = sum of workplace stressors: poor coworker support, low decision latitude, employer toleration of discrimination, work-family imbalance, and work at night. Models adjusted for gender, education, and region; adjusted for age only in model of all workers.

cooccurring workplace stressors had a linear association with health behaviors so that the higher the number of challenging working conditions, the more likely the reports of unhealthy behaviors. The risks were about two times higher for those exposed to 3 or more stressors, which applied to one-fifth of all workers. While shiftwork and low decision latitude have previously been linked to health behaviors, some of the contributing exposures in this population, physical workload, assault, work-family imbalance, and perceived toleration of discriminatory behavior, have not previously been reported.

The present findings are consistent with other evidence for the effect on health behaviors of psychosocial strain, night work, and low social support at work, although as noted above the literature is inconsistent to date and in fact discussions of some of these have been quite vigorous (e.g., [54–57]). There are many possible reasons for the inconsistent findings, related both to methodologic approaches and the joint distributions of independent variables within study populations. These issues cannot be resolved within the scope of the present work, only reflected upon in the effort to judge how to interpret these findings.

Among plausible reasons for disagreement, there may be a previous lack of attention to effect modification of some exposures by others, for example, if assault or night work is more potent in low-control jobs. It is common to "adjust for" numerous risk factors in multivariable regression modeling. However, to the extent that these are associated with each other, overadjustment may dilute the risk ratios for causally important variables. The choice of which domain is primary (for example, does SES explain away the effect of job exposures or vice versa?) reflects a priori beliefs about mechanism of effect that should be acknowledged explicitly not buried within modeling decisions. Examining associations within SES strata is a simple way to determine both the range of exposures within those strata and whether or not the effect is seen in each subgroup. At the very least these associations deserve continuing investigation to understand better the range of mechanisms that might operate in different settings and subgroups.

Further, the specific operationalization of conceptual domains may have great influence on the findings. For example, in one study, high job control was associated with leisure-time physical activity, whereas job demands alone had no such association [19].

Another issue in this multifactorial web is the possibility that different individuals express the strain through different health behaviors: some may self-medicate with food, while others smoke or drink more as a way to cope with stress and fatigue. Of note, a few investigators have taken the useful approach of examining the effect of job strain on multiple health risks simultaneously, to understand more fully the nature of the effect across parallel outcomes (e.g., [54, 58]).

Our study revealed age differences that have not been reported before: obesity and smoking had considerably stronger associations with workplace hazards among younger workers than among older ones. In fact, in the few prior analyses of effect modification by age in this area, other investigators have reported opposite trends from the present findings. Among Finnish nurses, those who consistently worked nights or rotating shifts both smoked more and were more often overweight than day workers. However, both of these effects interacted positively with age, so that nurses over 45 years had larger attributable increases [12]. Similarly, among men working on offshore oil/gas installations, higher age predicted higher BMI [59].

We cannot explain the discrepancy, but our findings show an effect in the opposite direction for both obesity and smoking. These results may be affected by "healthy worker" selection: the median turnover rate among all direct care staff in in U.S. nursing homes is 50% [60] and the high rate may be related to stressful working conditions [38]. Hence, those older workers who remained in their jobs may be more adapted to their working conditions or may have developed other coping strategies for work-related stress than smoking or comfort eating. Alternatively, increased work experience and age might be protective against these risks among older workers, but it seems more likely that weight, exercise, and smoking behaviors become more difficult to change later in life. If our results are valid, they have implications for the public health importance of improving the work environment in nursing homes, as the impact on the health behaviors of younger workers would have long-term benefits over the full course of their lives, including after retirement.

There are likely multiple mechanisms by which stressful features of the work environment influence health behaviors and weight gain; these deserve more attention. Finding time and energy for exercise may be challenging after a physically or emotionally fatiguing work day; difficulty in balancing work with family demands, especially common for working women, may exacerbate this [61]. Beyond its behavioral effects, chronic stress also leads to deposition of intra-abdominal fat [62]. Comfort eating, as well as other unhealthy behaviors, serves as coping strategies for many workers to better tolerate or relieve work-induced stress [63-65]. Intention to exercise is also often disrupted [66, 67]. Shiftwork and excessively long work hours disrupt sleep and metabolism [68-71], in turn increasing the risk of obesity and metabolic syndrome [72]. Shiftwork interferes with exercise through physiological as well as behavioral mechanisms [73].

4.2. Strengths and Weaknesses of the Study. The present study is cross-sectional, so we cannot determine the temporal direction of these associations: that is, did exposure to stressful working conditions predate the occurrence of smoking, overweight, or inactivity or merely play a role in their continuation. Another methodological weakness is that some individuals may have underestimated their body weight or smoking or overstated their exercise levels. Reassuringly, Huerta et al. reported that self-reported smoking has moderately good reliability [74]. BMI computed from self-reported data is underestimated by about one unit, with slightly larger effects in persons 60 years of age and little variation by ethnicity [75–77]. Such an effect here would likely have resulted in negligible information bias in the overall associations.

This study also has several important strengths. The limited range of job titles surveyed helped to reduce the likelihood of unmeasured confounding by other features of socioeconomic status. The high proportion of respondents who were nursing aides provided sufficient statistical power to confirm that these associations were observed even in the lowest SES group. Moreover, the high response rate helped to guard against selection bias and produced a sample with demographic characteristics representative of the entire company workforce (i.e., 200,000 people). Generalizability of the results is also strengthened by the fact that this sample of U.S. nursing home employees had health behaviors comparable to the national female workforce [78].

5. Conclusion

The health of healthcare workers, along with turnover and other consequences, is of high international concern. The job features implicated in this study are also known to be widespread in the healthcare sector. Nonetheless, there have been remarkably few studies examining workplace stressors and health behaviors specifically among healthcare workers. Frequent exposure to threats and violence and poor social climate at work predicted smoking relapse in nursing aides [26]. Workplace violence, job strain, and role conflicts also increased risk of poor sleep among nursing aides [47].

These findings suggest that WHP programs might benefit from recognizing and addressing the contribution of the work environment, whether direct or indirect, to the health and health behaviors of individual employees. In the present study, work experiences such as heavy lifting, assault, night work, low social support, and low decision latitude were all linked negatively to personal health behaviors. These aspects of the work environment thus appear to impact employee health indirectly as well as directly. Because these adverse working conditions are especially common for low-wage workers, it is reasonable to hypothesize that preventive efforts might also reduce some socioeconomic disparities in health.

Many workplace stressors are remediable through training, improved job design, and organizational changes [5, 34, 79–82]. However, far too few WHP programs address these important potential determinants of the very behaviors they seek to change. The U.S. Total Worker Health program (http://www.cdc.gov/NIOSH/twh/), within which this study was carried out, is one initiative to improve program design by encouraging greater sensitivity to the effects of working conditions [83, 84].

Abbreviations

- BMI: Body mass index
- CI: Confidence intervals
- JCQ: Job content questionnaire
- LPN: Licensed practical nurses
- NA: Nursing aides
- PR: Prevalence ratios
- RN: Registered nurses
- SAS: Statistical analysis system
- SD: Standard deviation
- SES: Socioeconomic status
- WHP: Workplace health promotion.

Disclosure

Helena Miranda is an occupational Physician and Epidemiologist and Adjunct Professor, School of Health Sciences, University of Tampere, Finland. Laura Punnett is Professor of Occupational Epidemiology and Ergonomics, Department of Work Environment, University of Massachusetts Lowell (UML), and Co-Director of the Center for the Promotion of Health in the New England Workplace (CPH-NEW). Rebecca J. Gore is Senior Biostatistician, Department of Work Environment, UML. Jon Boyer is an occupational Ergonomist employed in the Environmental Health & Safety Department, Boston Children's Hospital. Suzanne Nobrega is Program Manager and Outreach Director at CPH-NEW. Promoting Physical and Mental Health of Caregivers through Trans-disciplinary Intervention ("ProCare") is the name of a research project within CPH-NEW.

Disclaimer

The contents are solely the responsibility of the authors and do not necessarily represent the official views of NIOSH.

Conflict of Interests

The authors declare that there is no conflict of interests regarding the publication of this paper.

Authors' Contribution

Helena Miranda assisted with questionnaire design, developed the analytic strategy, conducted the statistical analyses, and drafted the paper. Laura Punnett conceived of the Pro-Care research project (study design, development of the survey instrument, and data collection), advised and reviewed the statistical results, and contributed to writing the paper. Rebecca J. Gore supervised data entry and management and contributed to data analysis and interpretation. Jon Boyer and Suzanne Nobrega had major responsibilities in data collection and reviewed the overall study goals and strategy. All authors read and approved the final paper.

Acknowledgments

The authors thank Nicole Champagne, Marian Flum, Susan Y. Yuhas, Donna LaBombard, and Deborah Slack-Katz for coordinating site access for data collection. Alicia Kurowski, Michelle Laboda, Jeff Dussetschleger, and members of the ProCare Research Team assisted in collecting survey data; Susan Yuhas, Lindsay Casavant, and Kim Winchester performed data entry and management. Rajashree Kotejoshyer and Laura Kernan assisted with literature review. This work was supported by Grant no. U19-OH008857 from the U.S. National Institute for Occupational Safety and Health (NIOSH/CDC). The contents are solely the responsibility of the authors and do not necessarily represent the official views of NIOSH.

References

- S. J. W. Robroek, F. J. van Lenthe, P. van Empelen, and A. Burdorf, "Determinants of participation in worksite health promotion programmes: a systematic review," *International Journal of Behavioral Nutrition and Physical Activity*, vol. 6, article 26, 2009.
- [2] B. E. Birken and L. A. Linnan, "Implementation challenges in worksite health promotion programs," *North Carolina Medical Journal*, vol. 67, supplement 6, pp. 438–441, 2006.
- [3] M. Cherniack and S. Lahiri, "Barriers to implementation of workplace health interventions: an economic perspective," *Journal of Occupational & Environmental Medicine*, vol. 52, supplement 9, pp. 934–942, 2010.
- [4] L. A. Linnan, G. Sorensen, G. Colditz, N. Klar, and K. M. Emmons, "Using theory to understand the multiple determinants of low participation in worksite health promotion programs," *Health Education and Behavior*, vol. 28, no. 5, pp. 591–607, 2001.
- [5] A. Noblet and A. D. LaMontagne, "The role of workplace health promotion in addressing job stress," *Health Promotion International*, vol. 21, no. 4, pp. 346–353, 2006.
- [6] B. J. Weiner, M. A. Lewis, and L. A. Linnan, "Using organization theory to understand the determinants of effective implementation of worksite health promotion programs," *Health Education Research*, vol. 24, no. 2, pp. 292–305, 2009.
- [7] E. J. Brunner, T. Chandola, and M. G. Marmot, "Prospective effect of job strain on general and central obesity in the Whitehall II Study," *American Journal of Epidemiology*, vol. 165, supplement 7, pp. 828–837, 2007.
- [8] K. H. Escoto, S. A. French, L. J. Harnack, T. L. Toomey, P. J. Hannan, and N. R. Mitchell, "Work hours, weight status, and weight-related behaviors: a study of metro transit workers," *International Journal of Behavioral Nutrition and Physical Activity*, vol. 7, article 91, 2010.
- [9] H. Gram Quist, U. Christensen, K. B. Christensen, B. Aust, V. Borg, and J. B. Bjorner, "Psychosocial work environment factors and weight change: a prospective study among Danish health care workers," *BMC Public Health*, vol. 13, no. 1, article 43, 2013.
- [10] M. Inoue, S. Tsurugano, M. Nishikitani, and E. Yano, "Effortreward imbalance and its association with health among permanent and fixed-term workers," *BioPsychoSocial Medicine*, vol. 4, supplement 1, pp. 1–8, 2010.
- [11] M. Ishizaki, H. Nakagawa, Y. Morikawa et al., "Influence of job strain on changes in body mass index and waist circumference—6 year longitudinal study," *Scandinavian Journal of Work, Environment & Health*, vol. 34, supplement 4, pp. 288–296, 2008.
- [12] M. Kivimäki, P. Kuisma, M. Virtanen, and M. Elovainio, "Does shift work lead to poorer health habits? A comparison between women who had always done shift work with those who had never done shift work," *Work & Stress*, vol. 15, no. 1, pp. 3–13, 2001.
- [13] T. Lallukka, E. Lahelma, O. Rahkonen et al., "Associations of job strain and working overtime with adverse health behaviors and obesity: evidence from the Whitehall II Study, Helsinki Health Study, and the Japanese Civil Servants Study," *Social Science and Medicine*, vol. 66, no. 8, pp. 1681–1698, 2008.
- [14] T. Lallukka, S. Sarlio-Lähteenkorva, L. Kaila-Kangas, J. Pitkäniemi, R. Luukkonen, and P. Leino-Arjas, "Working conditions and weight gain: a 28-year follow-up study of

industrial employees," *European Journal of Epidemiology*, vol. 23, no. 4, pp. 303–310, 2008.

- [15] A. S. Ostry, S. Radi, A. M. Louie, and A. D. LaMontagne, "Psychosocial and other working conditions in relation to body mass index in a representative sample of Australian workers," *BMC Public Health*, vol. 6, article 53, 2006.
- [16] S. Solovieva, T. Lallukka, M. Virtanen, and E. Viikari-Juntura, "Psychosocial factors at work, long work hours, and obesity: a systematic review," *Scandinavian Journal of Work, Environment and Health*, vol. 39, no. 3, pp. 241–258, 2013.
- [17] Y. Yamada, M. Kameda, Y. Noborisaka, H. Suzuki, M. Honda, and S. Yamada, "Excessive fatigue and weight gain among cleanroom workers after changing from an 8-hour to a 12-hour shift," *Scandinavian Journal of Work, Environment & Health*, vol. 27, supplement 5, pp. 318–326, 2001.
- [18] C. Brisson, B. Larocque, J. Moisan, M. Vézina, and G. R. Dagenais, "Psychosocial factors at work, smoking, sedentary behavior, and body mass index: a prevalence study among 6995 white collar workers," *Journal of Occupational and Environmental Medicine*, vol. 42, no. 1, pp. 40–46, 2000.
- [19] B. Choi, P. L. Schnall, H. Yang et al., "Psychosocial working conditions and active leisure-time physical activity in middle-aged US workers," *International Journal of Occupational Medicine and Environmental Health*, vol. 23, no. 3, pp. 239–253, 2010.
- [20] E. I. Fransson, K. Heikkilä, S. T. Nyberg et al., "Job strain as a risk factor for leisure-time physical inactivity: an individualparticipant meta-analysis of up to 170,000 men and women: the IPD-Work Consortium," *American Journal of Epidemiology*, vol. 176, no. 12, pp. 1078–1089, 2012.
- [21] A. Kouvonen, M. Kivimäki, M. Elovainio, M. Virtanen, A. Linna, and J. Vahtera, "Job strain and leisure-time physical activity in female and male public sector employees," *Preventive Medicine*, vol. 41, no. 2, pp. 532–539, 2005.
- [22] A. Kouvonen, J. Vahtera, T. Oksanen et al., "Chronic workplace stress and insufficient physical activity: a cohort study," *Occupational and Environmental Medicine*, vol. 70, no. 1, pp. 3–8, 2013.
- [23] S. T. Nyberg, E. I. Fransson, K. Heikkilä et al., "Job strain and cardiovascular disease risk factors: Meta-analysis of individualparticipant data from 47,000 men and women," *PLoS ONE*, vol. 8, no. 6, Article ID e67323, 2013.
- [24] K. M. Wemme and M. Rosvall, "Work related and non-work related stress in relation to low leisure time physical activity in a Swedish population," *Journal of Epidemiology and Community Health*, vol. 59, no. 5, pp. 377–379, 2005.
- [25] K. Albertsen, V. Borg, and B. Oldenburg, "A systematic review of the impact of work environment on smoking cessation, relapse and amount smoked," *Preventive Medicine*, vol. 43, no. 4, pp. 291–305, 2006.
- [26] W. Eriksen, "Work factors as predictors of smoking relapse in nurses' aides," *International Archives of Occupational and Environmental Health*, vol. 79, no. 3, pp. 244–250, 2006.
- [27] K. Heikkilä, S. T. Nyberg, E. I. Fransson et al., "Job strain and tobacco smoking: an individual-participant data meta-analysis of 166 130 adults in 15 European studies," *PLoS ONE*, vol. 7, no. 7, Article ID e35463, 2012.
- [28] A. Kouvonen, M. Kivimäki, M. Virtanen, J. Pentti, and J. Vahtera, "Work stress, smoking status, and smoking intensity: an observational study of 46 190 employees," *Journal of Epidemiology and Community Health*, vol. 59, no. 1, pp. 63–69, 2005.
- [29] A. Kouvonen, T. Oksanen, J. Vahtera et al., "Work-place social capital and smoking cessation: the Finnish Public Sector Study," *Addiction*, vol. 103, no. 11, pp. 1857–1865, 2008.

- [30] S. Radi, A. Ostry, and A. D. LaMontagne, "Job stress and other working conditions: relationships with smoking behaviors in a representative sample of working Australians," *The American Journal of Industrial Medicine*, vol. 50, no. 8, pp. 584–596, 2007.
- [31] A. D'Errico, L. Punnett, M. Cifuentes et al., "Hospital injury rates in relation to socioeconomic status and working conditions," *Occupational and Environmental Medicine*, vol. 64, no. 5, pp. 325–333, 2007.
- [32] H. J. Lipscomb, D. Loomis, M. A. McDonald, R. A. Argue, and S. Wing, "A conceptual model of work and health disparities in the United States," *International Journal of Health Services*, vol. 36, no. 1, pp. 25–50, 2006.
- [33] S. L. Baron, S. Beard, L. K. Davis et al., "Promoting integrated approaches to reducing health inequities among low-income workers: applying a social ecological framework," *American Journal of Industrial Medicine*, vol. 57, no. 5, pp. 539–556, 2014.
- [34] L. Punnett, M. Cherniack, R. Henning, T. Morse, P. Faghri, and CPH-NEW Research Team, "A conceptual framework for integrating workplace health promotion and occupational ergonomics programs," *Public Health Reports*, vol. 124, supplement 1, pp. 16–25, 2009.
- [35] A. Kurowski, J. Boyer, S. Fulmer, R. Gore, and L. Punnett, "Changes in ergonomic exposures of nursing assistants after the introduction of a safe resident handling program in nursing homes," *International Journal of Industrial Ergonomics*, vol. 42, no. 6, pp. 525–532, 2012.
- [36] H. Miranda, L. Punnett, and R. J. Gore, "Musculoskeletal pain and reported workplace assault: a prospective study of clinical staff in nursing homes," *Human Factors*, vol. 56, no. 1, pp. 215– 227, 2014.
- [37] J. Qin, A. Kurowski, R. Gore, and L. Punnett, "The impact of workplace factors on filing of workers' compensation claims among nursing home workers," *BMC Musculoskeletal Disorders*, vol. 15, no. 1, article 29, 2014.
- [38] Y. Zhang, L. Punnett, and R. Gore, "Relationships among employees' working conditions, mental health, and intention to leave in nursing homes," *Journal of Applied Gerontology*, vol. 33, no. 1, pp. 6–23, 2014.
- [39] R. A. Karasek, C. Brisson, N. Kawakami, I. L. D. Houtman, P. M. Bongers, and B. C. Amick III, "The Job Content Questionnaire (JCQ): an instrument for internationally comparative assessments of psychosocial job characteristics," *Journal of Occupational Health Psychology*, vol. 3, no. 4, pp. 322–355, 1998.
- [40] A. Büssing, "Social tolerance of working time scheduling in nursing," Work & Stress, vol. 10, no. 3, pp. 238–250, 1996.
- [41] M. A. Griffin and A. Neal, "Perceptions of safety at work: a framework for linking safety climate to safety performance, knowledge, and motivation," *Journal of Occupational Health Psychology*, vol. 5, no. 3, pp. 347–358, 2000.
- [42] B. A. Gutek, S. Searle, and L. Klepa, "Rational versus gender role explanations for work-family conflict," *Journal of Applied Psychology*, vol. 76, no. 4, pp. 560–568, 1991.
- [43] J. A. Deddens and M. R. Petersen, "Approaches for estimating prevalence ratios," *Occupational and Environmental Medicine*, vol. 65, supplement 7, pp. 501–506, 2008.
- [44] F. K. Ejaz, L. S. Noelker, H. L. Menne, and J. G. Bagaka'S, "The impact of stress and support on direct care workers' job satisfaction," *The Gerontologist*, vol. 48, supplement 1, pp. 60– 70, 2008.
- [45] J. A. Engels, J. W. J. Van der Gulden, T. F. Senden, C. A. W. M. Hertog, J. J. Kolk, and R. A. Binkhorst, "Physical work load

and its assessment among the nursing staff in nursing homes," *Journal of Occupational and Environmental Medicine*, vol. 36, supplement 3, pp. 338–345, 1994.

- [46] J. A. Engels, J. W. J. van der Gulden, T. F. Senden, and B. Van't Hof, "Work related risk factors for musculoskeletal complaints in the nursing profession: results of a questionnaire survey," *Occupational and Environmental Medicine*, vol. 53, no. 9, pp. 636–641, 1996.
- [47] W. Eriksen, B. Bjorvatn, D. Bruusgaard, and S. Knardahl, "Work factors as predictors of poor sleep in nurses' aides," *International Archives of Occupational and Environmental Health*, vol. 81, no. 3, pp. 301–310, 2008.
- [48] J. Geiger-Brown, A. M. Trinkoff, K. Nielsen, S. Lirtmunlikaporn, B. Brady, and E. I. Vasquez, "Nurses' perception of their work environment, health, and well-being: a qualitative perspective," AAOHN Journal, vol. 52, no. 1, pp. 16–22, 2004.
- [49] M. Van Den Tooren and J. De Jonge, "Managing job stress in nursing: what kind of resources do we need?" *Journal of Advanced Nursing*, vol. 63, no. 1, pp. 75–84, 2008.
- [50] N. van Vegchel, J. de Jonge, T. Meijer, and J. P. H. Hamers, "Different effort constructs and effort-reward imbalance: effects on employee well-being in ancillary health care workers," *Journal of Advanced Nursing*, vol. 34, no. 1, pp. 128–136, 2001.
- [51] D. Gates, E. Fitzwater, and P. Succop, "Relationships of stressors, strain, and anger to caregiver assaults," *Issues in Mental Health Nursing*, vol. 24, supplement 8, pp. 775–793, 2003.
- [52] D. G. Morgan, N. J. Stewart, C. D'Arcy, D. Forbes, and J. Lawson, "Work stress and physical assault of nursing aides in rural nursing homes with and without dementia special care units," *Journal of Psychiatric and Mental Health Nursing*, vol. 12, supplement 3, pp. 347–358, 2005.
- [53] D. J. Myers, D. Kriebel, R. Karasek, L. Punnett, and D. H. Wegman, "The social distribution of risk at work: acute injuries and physical assaults among healthcare workers working in a long-term care facility," *Social Science & Medicine*, vol. 64, no. 4, pp. 794–806, 2007.
- [54] K. Heikkilä, E. I. Fransson, S. T. Nyberg et al., "Job strain and health-related lifestyle: findings from an individual-participant meta-analysis of 118,000 working adults," *The American Journal* of *Public Health*, vol. 103, no. 11, pp. 2090–2097, 2013.
- [55] B. Choi, S. Ko, P. Landsbergis, M. Dobson, and P. Schnall, "Job strain and health-related lifestyle," *American Journal of Public Health*, vol. 104, no. 3, p. e3, 2014.
- [56] P. Smith, "Potentially misleading conclusions: job strain and health behaviors," *American Journal of Public Health*, vol. 104, no. 3, p. e4, 2014.
- [57] K. Heikkilä, S. T. Nyberg, and M. Kivimäki, "Respond," American Journal of Public Health, vol. 104, no. 3, pp. e4–e5, 2014.
- [58] A. Väänänen, A. Kouvonen, M. Kivimäki et al., "Workplace social capital and co-occurrence of lifestyle risk factors: the Finnish Public Sector Study," *Occupational and Environmental Medicine*, vol. 66, no. 7, pp. 432–437, 2009.
- [59] K. R. Parkes, "Shift work and age as interactive predictors of body mass index among offshore workers," *Scandinavian Journal of Work, Environment & Health*, vol. 28, no. 1, pp. 64–71, 2002.
- [60] American Health Care Association, 2012 Staffing Report, American Health Care Association, Washington, DC, USA, 2014, http://www.ahcancal.org/research_data/staffing/Documents/ 2012_Staffing_Report.pdf.

- [61] E. Roos, S. Sarlio-Lähteenkorva, T. Lallukka, and E. Lahelma, "Associations of work-family conflicts with food habits and physical activity," *Public Health Nutrition*, vol. 10, no. 3, pp. 222– 229, 2007.
- [62] P. A. Schulte, G. R. Wagner, A. Ostry et al., "Work, obesity, and occupational safety and health," *American Journal of Public Health*, vol. 97, no. 3, pp. 428–436, 2007.
- [63] N. Champagne, S. Nobrega, M. Abreu et al., "Obesity/overweight and the role of working conditions: a qualitative, participatory investigation of low-wage workers," Under review.
- [64] J. Mouchacca, G. R. Abbott, and K. Ball, "Associations between psychological stress, eating, physical activity, sedentary behaviours and body weight among women: a longitudinal study," *BMC Public Health*, vol. 13, no. 1, article 828, 2013.
- [65] S. J. Torres and C. A. Nowson, "Relationship between stress, eating behavior, and obesity," *Nutrition*, vol. 23, no. 11-12, pp. 887–894, 2007.
- [66] N. Payne, F. Jones, and P. R. Harris, "Employees' perceptions of the impact of work on health behaviours," *Journal of Health Psychology*, vol. 18, no. 7, pp. 887–899, 2013.
- [67] M. A. Stults-Kolehmainen and R. Sinha, "The effects of stress on physical activity and exercise," *Sports Medicine*, vol. 44, no. 1, pp. 81–121, 2014.
- [68] A. Lowden, C. Moreno, U. Holmbäck, M. Lennernäs, and P. Tucker, "Eating and shift work—effects on habits, metabolism, and performance," *Scandinavian Journal of Work, Environment and Health*, vol. 36, no. 2, pp. 150–162, 2010.
- [69] J. Bass and J. S. Takahashi, "Circadian integration of metabolism and energetics," *Science*, vol. 330, no. 6009, pp. 1349–1354, 2010.
- [70] M. S. Bray and M. E. Young, "Regulation of fatty acid metabolism by cell autonomous circadian clocks: time to fatten up on information?" *The Journal of Biological Chemistry*, vol. 286, no. 14, pp. 11883–11889, 2011.
- [71] P. Tucker, J.-C. Marquié, S. Folkard, D. Ansiau, and Y. Esquirol, "Shiftwork and metabolic dysfunction," *Chronobiology International*, vol. 29, no. 5, pp. 549–555, 2012.
- [72] T. E. Gildner, M. A. Liebert, P. Kowal, S. Chatterji, and J. J. Snodgrass, "Sleep duration, sleep quality, and obesity risk among older adults from six middle-income countries: findings from the study on global ageing and adult health (SAGE)," *American Journal of Human Biology*, vol. 26, no. 6, pp. 803–812, 2014.
- [73] G. Atkinson and D. Davenne, "Relationships between sleep, physical activity and human health," *Physiology & Behavior*, vol. 90, no. 2-3, pp. 229–235, 2007.
- [74] M. Huerta, G. Chodick, R. D. Balicer, N. Davidovitch, and I. Grotto, "Reliability of self-reported smoking history and age at initial tobacco use," *Preventive Medicine*, vol. 41, no. 2, pp. 646– 650, 2005.
- [75] I. B. Ahluwalia, I. Tessaro, S. Rye, and L. Parker, "Self-reported and clinical measurement of three chronic disease risks among low-income women in West Virginia," *Journal of Women's Health*, vol. 18, no. 11, pp. 1857–1862, 2009.
- [76] M. F. Kuczmarski, R. J. Kuczmarski, and M. Najjar, "Effects of age on validity of self-reported height, weight, and body mass index: findings from the third National Health and Nutrition Examination Survey, 1988–1994," *Journal of the American Dietetic Association*, vol. 101, no. 1, pp. 28–34, 2001.
- [77] L. Pan, D. A. Galuska, B. Sherry et al., "Differences in prevalence of obesity among black, white, and Hispanic adults—United States, 2006–8," *Morbidity and Mortality Weekly Report*, vol. 58, no. 27, pp. 740–744, 2006.

- [78] J. R. Pleis and J. W. Lucas, "Summary health statistics for U.S. adults: National Health Interview Survey, 2007," Vital and Health Statistics Series 10, vol. 240, pp. 1–159, 2009.
- [79] A. D. LaMontagne, T. Keegel, A. M. Louie, A. Ostry, and P. A. Landsbergis, "A systematic review of the job-stress intervention evaluation literature, 1990–2005," *International Journal of Occupational and Environmental Health*, vol. 13, no. 3, pp. 268–280, 2007.
- [80] A. D. LaMontagne, T. Keegel, and D. Vallance, "Protecting and promoting mental health in the workplace: developing a systems approach to job stress," *Health Promotion Journal of Australia*, vol. 18, no. 3, pp. 221–228, 2007.
- [81] A. D. LaMontagne, A. Martin, K. M. Page et al., "Workplace mental health: developing an integrated intervention approach," *BMC Psychiatry*, vol. 14, article 131, 2014.
- [82] L. Punnett, N. Warren, R. Henning, S. Nobrega, and M. Cherniack, "Participatory ergonomics as a model for integrated programs to prevent chronic disease," *Journal of Occupational and Environmental Medicine*, vol. 55, no. 12, pp. S19–S24, 2013.
- [83] M. Cherniack, R. Henning, J. A. Merchant, L. Punnett, G. R. Sorensen, and G. Wagner, "Statement on national worklife priorities," *American Journal of Industrial Medicine*, vol. 54, no. 1, pp. 10–20, 2011.
- [84] G. Sorensen, P. Landsbergis, L. Hammer et al., "Preventing chronic disease in the workplace: a workshop report and recommendations," *American Journal of Public Health*, vol. 101, supplement 1, pp. S196–S207, 2011.