JOURNAL OF Evolutionary Biology

Variation in the post-mating fitness landscape in fruit flies

C. FRICKE*† & T. CHAPMAN* 向

*School of Biological Sciences, University of East Anglia, Norwich Research Park, Norwich, UK †Institute for Evolution and Biodiversity, University of Muenster, Muenster, Germany

Keywords:

Drosophila melanogaster; selection analysis; selection gradient; sex peptide; sexual conflict; thin-plate spline.

Abstract

Sperm competition is pervasive and fundamental to determining a male's overall fitness. Sperm traits and seminal fluid proteins (Sfps) are key factors. However, studies of sperm competition may often exclude females that fail to remate during a defined period. Hence, the resulting data sets contain fewer data from the potentially fittest males that have most success in preventing female remating. It is also important to consider a male's reproductive success before entering sperm competition, which is a major contributor to fitness. The exclusion of these data can both hinder our understanding of the complete fitness landscapes of competing males and lessen our ability to assess the contribution of different determinants of reproductive success to male fitness. We addressed this here, using the Drosophila melanogaster model system, by (i) capturing a comprehensive range of intermating intervals that define the fitness of interacting wild-type males and (ii) analysing outcomes of sperm competition using selection analyses. We conducted additional tests using males lacking the sex peptide (SP) ejaculate component vs. genetically matched (SP^+) controls. This allowed us to assess the comprehensive fitness effects of this important Sfp on sperm competition. The results showed a signature of positive, linear selection in wild-type and SP^+ control males on the length of the internating interval and on male sperm competition defence. However, the fitness surface for males lacking SP was distinct, with local fitness peaks depending on contrasting combinations of remating intervals and offspring numbers. The results suggest that there are alternative routes to success in sperm competition and provide an explanation for the maintenance of variation in sperm competition traits.

Introduction

Post-copulatory male–male contests in the form of sperm competition were first described by Parker (1970) and, since then, huge research effort has been dedicated to understanding and identifying the underlying mechanisms involved (reviewed in Simmons, 2001). Studies conducted on diverse vertebrates, and particularly controlled laboratory experiments in invertebrate systems, have highlighted the importance to success in sperm competition of the timing of matings, reproductive trait morphology, differential sperm

Correspondence: Tracey Chapman, School of Biological Sciences, University of East Anglia, Norwich Research Park, Norwich, NR4 7TJ, UK. Tel.: +44 (0)1603 593210; fax: +44 (0)1603 592250; e-mail: tracey.chapman@uea.ac.uk

quality and the actions of seminal fluid proteins (Simmons, 2001; Pizzari & Parker, 2009; Sirot *et al.*, 2014). The results show that interactions between the ejaculates of different males inside females are extremely common and represent an important arena for determining the fitness of interacting males and females.

In insects, last male sperm precedence dominates, and data from *Drosophila melanogaster* suggest that the degree of second male sperm precedence is associated with male lifetime reproductive success (Fricke *et al.*, 2010). Here, sperm competition occurs after a female has remated and both first and second male ejaculates are simultaneously present to compete for fertilizations. Male sperm 'offence' is one of two contrasting roles males can adopt and occurs when a male encounters a mated female and hence has to gain a remating in

© 2017 THE AUTHORS. J. EVOL. BIOL. 30 (2017) 1250-1261

1250 JOURNAL OF EVOLUTIONARY BIOLOGY PUBLISHED BY JOHN WILEY & SONS LTD ON BEHALF OF EUROPEAN SOCIETY FOR EVOLUTIONARY BIOLOGY THIS IS AN OPEN ACCESS ARTICLE UNDER THE TERMS OF THE CREATIVE COMMONS ATTRIBUTION LICENSE, WHICH PERMITS USE, DISTRIBUTION AND REPRODUCTION IN ANY MEDIUM, PROVIDED THE ORIGINAL WORK IS PROPERLY CITED. order to dominate the subsequent fertilization set and outcompete the first mate. This measure is often quantified as P2 (the proportion of second male paternity). In contrast, when a male is the first to mate, his reproductive success is increased by defending his ejaculate against competition with, or usurpation by, ejaculates of subsequent mating males (sperm 'defence'). This is often measured in double-mating assays as P1 or the proportion of paternity gained by the first male after a second mating occurred. One potentially successful male strategy can be to delay the onset of remating to increase the exclusive usage of first male sperm for fertilizations before entering sperm competition. Supporting this, a longer interval between two matings often results in higher offspring productivity for the first male (e.g. Snook, 1998). However, we know little about the contribution of the number of offspring produced during the internating period sired by the first male to fitness, and the sperm competition dynamics that ensue.

It has long been assumed that females would only remate when their sperm stores and productivity had declined (Gromko et al., 1984). Reduced sperm representation of the first male would then lead to a higher paternity share for the second male. In line with this, there is an overall trend for second male paternity share to increase with extended intermating interval (Simmons, 2001). However, this effect depends on the timing of remating and the dynamics of egg laying. For example, in the seed beetle Callosobruchus maculatus, manipulation of oviposition opportunities results in the second male gaining higher paternity scores (Eady et al., 2004). Without manipulation, the length of the remating interval has no effect on second male paternity share (Eady et al., 2004). However, there are notable exceptions, for example in the solitary wasp Aphytis melinus, extensions of the time to remating, through the agency of mate guarding by the first male, significantly reduces the second male's paternity gain (Allen et al., 1994). Similarly, longer remating intervals decrease second male paternity share in the water strider Gerris lacustris, (Danielsson & Askenmo, 1999) or have no effect on paternity, as in the flour beetle Tribolium castaneum (Bernasconi et al., 2006) or Drosophila montana (Aspi, 1992). The mechanisms underlying these patterns are not clear, but sperm storage dynamics (Danielsson & Askenmo, 1999; Eady et al., 2004) and female sperm storage organ morphology (Bernasconi et al., 2006) seem likely explanations. All these studies either measured offspring production during the internating interval or paternity share of the second male, but none measured both traits simultaneously. Our main aim here was to capture pre- and post-remating data, in order to better describe the reproductive potential of males in the first male role and how their productivity was shaped first by the period of exclusive access to females' eggs and then by the paternity gained after remating.

We used the *Drosophila melanogaster* fruit fly model system both to capitalize on genetic tools and on the wealth of relevant background knowledge. For example, at remating, sperm from the current mate physically displaces resident sperm (Manier *et al.*, 2010), with longer, slower sperm being more likely to remain in the fertilization set (Lüpold *et al.*, 2012). Following mating, excess sperm are often ejected by the female (Snook & Hosken, 2004; Manier *et al.*, 2010) and a male's subsequent success in sperm competition is dependent on the numerical representation of his sperm in the seminal receptacle (Lüpold *et al.*, 2012).

Nonsperm components, particularly those seminal fluid proteins and peptides (Sfps) produced in the accessory glands of the male reproductive tract, are also key (Chapman, 2001; Fiumera et al., 2005, 2007). For example, although sperm traits aid males in remaining in competition in the fertilization set (Manier et al., 2010; Lüpold et al., 2012), Sfps such as Acp36DE are involved in ensuring the efficient storage of sperm (Neubaum & Wolfner, 1999). Other Sfps regulate the efficient retention (Acp29AB, Wong et al., 2008) or release (sex peptide (SP) or Acp70AA, Avila et al., 2010) of sperm from storage, which can alter the outcome of sperm competition (Chapman et al., 2000; Wong et al., 2008; Fricke et al., 2009; Avila et al., 2010). A number of other Sfps are also important determinants of sperm competitive success for males in both the first and second mating roles. A key aspect of sperm defence is a male's ability to delay his ejaculate entering into sperm competition by extending the period in which females are unwilling to remate. The length of the internating interval is rarely investigated in detail in standard experimental set-ups. In D. melanogaster, female willingness to remate is suppressed by transfer of SP (Chapman et al., 2003; Liu & Kubli, 2003; Smith et al., 2009). This delay benefits males (Fricke et al., 2009) and variation in SP expression is associated with the length of time to remating (Smith et al., 2009). Apart from an effect on remating latency, SP also increases female egg output (Chapman et al., 2003; Liu & Kubli, 2003) and regulates sperm release from female storage organs (Avila et al., 2010), thus altering sperm offence dynamics (Fricke et al., 2009; Avila et al., 2010).

Collectively, these findings show that many traits affect male sperm competitive success. A further characteristic of such traits is that they exhibit wide phenotypic and genetic variability (Fiumera *et al.*, 2005, 2007; Snook *et al.*, 2010; Lüpold *et al.*, 2012). This is important in the context of the existence of complex nontransitive sperm competition dynamics (Clark *et al.*, 2000; Zhang *et al.*, 2013), which may contribute to the maintenance of genetic variation. Hence, there may be different routes to success via different male roles, or complex dynamics and/or unknown underlying tradeoffs between different determinants of sperm competitive ability. A potential problem in making progress in

^{© 2017} THE AUTHORS. J. EVOL. BIOL. 30 (2017) 1250-1261

JOURNAL OF EVOLUTIONARY BIOLOGY PUBLISHED BY JOHN WILEY & SONS LTD ON BEHALF OF EUROPEAN SOCIETY FOR EVOLUTIONARY BIOLOGY

this context is that in order to understand the complexity, it is important to capture the full range of post-mating interactions. We addressed this issue here by measuring the outcome from a more comprehensive and unmanipulated range of intermating intervals.

To do this, we aimed to use a design to address three potential concerns with sperm competition studies in D. melanogaster in which sexually mature females are mated to one male and then 24-72 h later to a second male. (i) First mating males who are good defenders and prevent females from remating in the time window set by the researcher are likely to be discarded from the experiment, as only double-mated females are retained. These exclusions may penalize the most successful males, that is those that are most effective at preventing females from remating. (ii) The use of specified longer remating interval time points (e.g. 72 h) may result in high remating rates overall, but lump together the best and the poorest sperm defenders in one grouping. iii) Some studies have given females remating opportunities over several days without direct observations. These will lack detailed knowledge of when or how often females remated and include variable numbers of good and poor sperm defenders. The overall effect of (i-iii) is to obscure the precise sperm competition dynamics. It is also important to understand the whole landscape of the interactions between males during sperm competition to identify and accurately quantify potential tradeoffs. We gained a more comprehensive understanding of the fitness determinants of first mating males, by examining the relationship between the intermating interval and the number of offspring gained during this period. We then tested how these two variables affected sperm competition dynamics by scoring male success in sperm defence. We did this for wild-type males and then for males lacking male ejaculate sex peptide (SP), in order to understand the impact of this key seminal fluid protein on sperm competition dynamics across the whole range of remating intervals. We then compared fitness landscapes for wild-type, sex peptide-lacking and SP⁺ control males and estimated selection gradients for the internating interval and offspring number in relation to their impact on male fitness.

Materials and methods

Culturing methods

Dahomey wild-type flies for these experiments were from an outbred population collected in the 1970s in Benin, Africa, and maintained in the laboratory since then. The populations were maintained at 25 °C and ~60% RH and a 12-h:12-h light: dark cycle in cages held at large population size with overlapping generations. All stocks were maintained on standard sugaryeast (SY) food (100 g brewer's yeast, 50 g sucrose, 15 g agar, 30 mL Nipagin (10% w/v solution), 3 mL

propionic acid, 1 L water). To collect eggs for the experiments, females were allowed to oviposit on an agar-grape juice plate (50 g agar, 600 mL red grape juice, 42.5 mL Nipagin (10% w/v solution), 1.1 L water) containing a smear of yeast paste. The next day. 100 first-instar larvae were transferred to a glass vial (75 mm height \times 25 mm diameter) containing 7 mL of SY food with the addition of live yeast granules. This standard density rearing reduced environmentally determined variation in adult body size, and any residual variation has little effect on mating trait expression (Edward & Chapman, 2012). Eclosing adults were collected under ice anaesthesia, sorted by sex and held in single sex groups of ten. We allowed these adults to mature for 2-3 days before use in the experiment.

Fitness landscape of wild-type males in sperm competition

On the first day of the experiment, we took 100 Dahomey wild-type males and mated them individually to a virgin wild-type female each. We observed pairs continuously, recorded the beginning and end of each mating and discarded pairs if they did not mate at all within 2 h. Immediately after a successful mating ended, the male was removed and replaced by a wild-type competitor male carrying the dominant Stubble (Sb) mutation as a marker phenotype. Marker males were matched to the wild-type genetic background by backcrossing Birmingham;Sb[1]/TM6 (Bloomington Drosophila Stock Centre #2539) for six generations into the Dahomey genotype, to generate Dah;Sb[1]. After the initial matings, we continued to watch pairs continuously to record rematings. If a remating did not happen within 6 h of observation, pairs were separated and females were held singly until the next day when they were provided again with a competitor male for 6 h and again observed continuously. This was repeated every day until remating occurred for all of the oncemated females. The latency and duration of mating were recorded for the first as well as the second mating. The internating interval was calculated as the time between the start times of the two successive matings. After a successful second mating, the male was removed and the female transferred to a fresh vial to oviposit. Females were then transferred into new oviposition vials daily for 4 days before being discarded. All vacated vials, as well as the first set of vials from before the second mating, were then incubated for 12 days to allow the offspring to emerge. We counted the total number of offspring, including those produced during the internating interval before the second mating. Offspring produced after the second mating were counted and scored for the Sb or non-Sb phenotype to assign paternity. Thus, for each wild-type male, we gained data on the length of the internating interval,

© 2017 THE AUTHORS. J. EVOL. BIOL. 30 (2017) 1250-1261

the number of offspring gained during this period, sperm competitive success and total offspring production.

Fitness landscape of SP-lacking and SP-transferring males in sperm competition

We repeated the above experiment using as the first male a SP-lacking (SP^0) or a SP-transferring (SP^+) control male and Dah Sb[1] males as the second mates, as before. The sample size was 100 males of each genotype initially mated to a virgin Dahomey wild-type female. SP^{0} and SP^{+} control males were generated by crossing virgin $\Delta 130/TM3$, Sb, ry females to SP⁰/TM3, Sb, ry or SP^{0} , $SP^{+}/TM3$, Sb, ry males, respectively. $\Delta 130/SP^{0}$ male offspring do not produce and transfer SP, and $\Delta 130/SP^0$, SP⁺ male offspring were SP-transferring, genetically matched controls (Liu & Kubli, 2003). All lines used to generate the SP⁺ and SP⁰ males had been backcrossed into the Dahomey wild-type background. $\Delta 130/TM3$, Sb, ry was backcrossed for three generations and chromosomes 1, 2 and 4 of the SP⁰/TM3, Sb, ry and SP⁰,SP⁺/ TM3, Sb, ry stocks for four generations. The sperm competition experiment was conducted exactly as described above with the exception that after the second mating, we only allowed females to lay eggs over two 24-h periods instead of four.

Statistical analysis

Analyses were mainly performed using R v.3.2.1 (R Development Core Team 2015) and RStudio v.0.98.1103. Correlations were performed using SPSS v20. We present summary data as means \pm SE throughout. We performed selection analyses to test for linear and nonlinear selection pressures on male-induced latency to remating and male sperm defence ability. Prior to these analyses, we calculated male relative fitness (w) for the first male to mate. First, we summed the total number of offspring produced before and after remating per male and then for each individual male, we calculated his relative fitness compared to his treatment group by dividing the total number of offspring produced by the mean (Lande & Arnold, 1983). When performing calculations for the SP^0 and the SP^+ control males, each treatment was standardized separately by its treatment mean. Latency to remating and male competitive success, measured as the proportion of offspring gained by the first male (number of first male offspring after remating divided by the total number of offspring produced after remating), were both z-score-standardized to units of standard deviation with a mean of 0. Using male relative fitness as the response variable and these standardized data for latency to remating and the proportion of first male offspring after remating as the explanatory variables, we performed multivariate first-order and second-order polynomial regressions to test for linear and nonlinear selection (Lande & Arnold, 1983; Brodie et al., 1995). We compared models of varying complexity and inspected the diagnostic plots to select the best error distribution. We report the results as partial F-tests to first test whether linear selection and nonlinear selection were acting, before proceeding to estimate the mode and strength of selection on latency to remating and first male sperm defence ability. First-order polynomial regression provided the selection gradient β , which was given by the partial regression coefficients from the multivariate regression. The cross-product (γ_{ii}) and quadratic regression coefficient (γ_{ii}) for our traits of interest, as estimated in a second-order polynomial, describe the curvature of the selection surface (Lande & Arnold, 1983). These coefficients were used to build a gamma matrix and perform canonical rotation to account for the observation that γ often underestimates the strength of nonlinear selection (because cross-products can represent correlational selection between traits (Blows & Brooks, 2003)). Canonical rotation controls for correlation between traits by eliminating the cross-products and estimating the major axes of the response surface. Each new eigenvector (m_i) represents one major axis and the contribution from the variables tested (here latency to remating and male P1 success) on a new composite trait is calculated (Phillips & Arnold, 1989; Blows & Brooks, 2003). Prior to canonical rotation, the quadratic coefficients in the gamma matrix were doubled to correctly estimate the mode of selection (Stinchcombe et al., 2008). The contribution of the original traits to the major axes, as revealed by canonical rotation, was then determined. These new variables were then placed back into a second-order polynomial regression, with the quadratic terms in the model representing the significance of nonlinear selection (see Blows et al., 2003).

We also compared the selection surfaces for the $SP^0/$ SP^+ experiment. Our analysis contained two traits of interest, and we therefore followed the steps outlined in Rundle et al. (2005). We tested separately for differences between treatments in linear and nonlinear selection on latency to remating and first male sperm defence ability. To test for differences in linear selection between first matings with SP^0/SP^+ on latency to remating or male sperm defence ability, we extended the model to include the interaction terms between treatment and our two traits. We then used a single partial F-test and compared the full model including the two interaction terms with a model lacking both terms. Comparing the curvature of nonlinear selection, we added all possible two-way interactions as well as all possible three-way interactions between the treatment and the quadratic and cross-products. We then compared the full model with the reduced model from which all three-way interactions had been removed, and reported the results from the partial F-test.

To display the data, we either used plot.gam (2D figures) from the mgcv package (Wood, 2015) or the Tps

© 2017 THE AUTHORS. J. EVOL. BIOL. 30 (2017) 1250-1261

command (3D figures) from the fields package (Nychka et al., 2015). The mgcv package facilitates the use of generalized additive models in which a nonparametric smoother is fitted to the data (Crawley, 2007). In this, the fitness function corresponds to a cubic spline and portrays the relationship between fitness and trait values for individuals (Schluter, 1988). The graphs representing fitness functions as cubic splines are from models containing both traits of interest, a Gaussian error distribution and smoothing parameters fitted as the value that minimizes the generalized cross-validation (GCV) score (Schluter, 1988). The Tps command in the fields package similarly uses the GCV score to fit a thin-plate spline regression to portray the relationship between fitness, latency to remating and first male sperm defence ability in a contour or 3D plot.

Results

Fitness landscape of wild-type males in sperm competition

A total of 96 virgin females successfully mated a first time, and of these, 62.5% remated within 6 h immediately following the first mating. Of the remaining females, 52.7% remated during the 6-h observation period the second day, whereas a minority of females (n = 7) were not willing to remate until day 4 (Fig. 1). In terms of the simple binary relationships between traits, we observed that males able to elicit a longer refractory period produced significantly more offspring in the intermating period (Spearman's rho = 0.884, P < 0.001; Fig. S1a), but fathered fewer offspring after remating (r = -0.437, P < 0.001). Thus, males that elicited a long refractory period were less successful when entering sperm competition (r = -0.375, P < 0.001; Fig. S1b). There was also a significant negative relationship between the number of offspring produced before and after remating (r = -0.339, P = 0.001, Fig. S2). The length of the remating interval was an important determinant of male fitness as it was significantly positively correlated with total focal offspring production (r = 0.408, P < 0.01). The number of offspring produced during the intermating period contributed a larger fraction of overall offspring production for males inducing longer remating intervals (Fig. 2).

The selection analyses tested for the strength and form of selection acting on male-induced latency to female remating and sperm competitive success. The results showed that the first-order polynomial regression, which included standardized latency to remating and P1, provided a good model fit and significant explanation of the variation in male fitness ($F_{2,92} = 159.28$, P < 0.001, $r^2 = 0.78$). Removing these two traits in turn from the full model with Gaussian errors in an analysis of deviance showed that both traits contributed significantly to variation in fitness (partial F-tests; latency to

remating: $F_{1,93} = 243.12$, P < 0.001; male sperm defence: $F_{1,93} = 163.48$, P < 0.001). Both variables were under positive linear selection, with slightly stronger selection acting on latency to remating (Table S1). Fitness increased in a monotonic fashion as male-induced latency to remating increased (Fig. 3a), whereas the relationship of fitness with increasing P1 reached a plateau and thereafter seemed to give diminishing returns (Fig. 3b). Extending the model to include the square and cross-products revealed evidence for nonlinear selection also acting on the two traits ($F_{3,89} = 3.59$, P = 0.017). The negative quadratic coefficient for male sperm defence ability (P1) indicated that there was a convex curvature of the selection surface for this trait, with multiple fitness peaks (Table S1).

The canonical rotation confirmed that the major curvature of the fitness surface was caused by variation in male sperm defence ability and less so by male-induced latency (Table S1). This curvature was significant as shown by the finding that exclusion of the two crossproduct terms significantly reduced the fit of the model $(F_{2,92} = 5.45, P = 0.006)$. However, it was the new variable m₂ that demonstrated significant stabilizing selection (P < 0.01, Table S1) and it mainly represented the contribution of P1. The value for m_1 was marginally nonsignificant (P = 0.053) with a major contribution from male-induced latency to remating, indicating that the induction of longer latency was under strong selection (Table S1). Despite its significant relationship with fitness, the curvature was fairly modest (Fig. 3c, see Fig. S3 for a 3D representation).

Fitness landscape of SP-lacking and SP-transferring control males in sperm competition

As expected, SP transfer was a key component in determining the length of male-induced remating latency and was also key to the extent of overall male fitness benefits. 94% of virgin females mated with a SP-lacking male, and of these, 92.5% remated within 6 h and all the remaining females remated the following day. In contrast, 97% of virgin females accepted a first mating with a SP⁺ control male and of these females only 50.5% remated within 6 h. On the second day, 70.2% of the remaining females remated, whereas three females did not remate until day 4 of the experiment and one female did not remate at all (Fig. 4). Females mated to SP⁺ control males remated on average after 1125.3 ± 111.8 min, whereas females not receiving SP during their first mating remated after only 276.7 \pm 35.3 min. A Mann–Whitney U-test revealed that the distribution of latency to remating was significantly different for the SP^+ and SP^0 treatments (P < 0.001).

In both SP^+ and SP^0 treatments, males benefitted significantly from a longer intermating interval (positively correlated with the number of offspring; SP^0 :

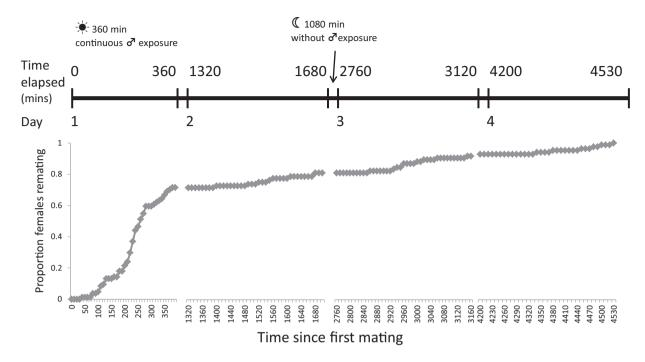


Fig. 1 Cumulative remating rate against time (in minutes) for the wild-type male experiment. 96 Dahomey wild-type females were mated as virgins to a Dahomey wild-type male and then exposed to a second wild-type *Dah;Sb[1]* male for 6 h each day for a maximum of 4 days until a second mating occurred.

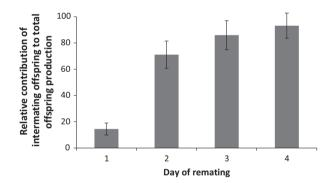


Fig. 2 Relative proportion of offspring produced in the intermating interval out of the total number of offspring produced, against day of remating for the wild-type experiment. The number of offspring from the intermating period represented a successively larger fraction of overall offspring production as males induced longer remating intervals (increasing day of remating).

Spearman's rho = 0.601, P < 0.01; SP^+ : r = 0.785, P < 0.01). However, the fitness pay-off was much greater for the SP^+ control males (Fig. 5 and S4). On average, SP^0 males produced 6.1 \pm 1.6 offspring during the intermating interval, whereas SP^+ control males had 43.1 \pm 6.0 offspring ($t_{107.4} = 5.95$, P < 0.0001). The length of the intermating period correlated positively with the number of offspring produced after a second mating for SP^+ control males (r = 0.396, P < 0.01,

Fig. 5) and with the proportion of paternity gained (P1: r = 0.460, P < 0.01). In SP^0 males, the overall shorter intermating interval reduced the magnitude of these potential fitness benefits, as indicated by the nonsignificant relationships between fitness and offspring numbers after remating (r = 0.130, P = 0.216) or P1 (r = 0.145, P = 0.169). Even though SP^0 males gained more offspring after remating in absolute numbers ($SP^0 = 37.4 \pm 3.6$; $SP^+ = 23.6 \pm 3.6$, $t_{185} = 2.73$, P = 0.007), this was not enough to cancel out the loss of progeny during the intermating period, as shown by an overall higher reproductive success for control males ($SP^0 = 43.5 \pm 4.0$; $SP^+ = 66.6 \pm 8.0$ offspring in total; $t_{139} = 2.59$, P = 0.011).

Selection analysis revealed evidence for significant linear selection (deviance = 107.68, $F_{2,183}$ = 128.00, P < 0.001; all models were generalized linear models fitted with a quasipoisson error distribution). Both male-induced latency to remating (deviance = 27.67, $F_{1,184}$ = 65.77, P < 0.001) and male sperm defence ability (deviance = 58.98, $F_{1,184}$ = 140.21, P < 0.001) were under directional selection (Table S2). However, there was a clear difference for SP^+ and SP^0 males (deviance = 12.65, $F_{2,181}$ = 18.18, P < 0.001). The length of the intermating interval showed a loose relationship with fitness for the SP^0 males, in contrast to a strong contribution of success in sperm defence to overall fitness (Fig. 6a, b). This pattern was reversed for the control males, as there was a strong positive relationship



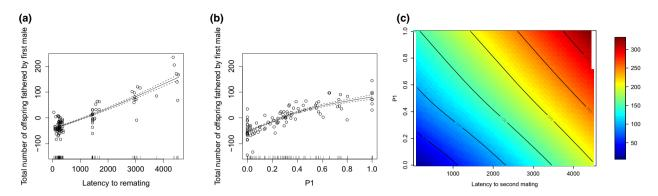


Fig. 3 Wild-type male fitness, latency to second mating and P1. Panels (a) and (b) show cubic splines of the relationship between male fitness and (a) intermating interval (latency to second mating), or (b) male sperm defence ability (P1). Panel (c) shows the relationship between fitness, intermating interval (latency to second mating) (*x*-axis, minutes) and sperm defence ability (*y*-axis, P1). The colours show the potential fitness gain resulting from the different combinations of remating interval and P1. Male fitness is the total number of offspring fathered by the first male before and after remating. Latency to remating was measured as the time between a female's first mating and second mating, in minutes. After the first successful mating, the male was immediately replaced with a new male and pairs were continuously observed for 6 h daily until a remating occurred. After remating, offspring were collected over the next 4 days and the proportion offspring fathered by the first male was scored. Hatched lines represent \pm SE.

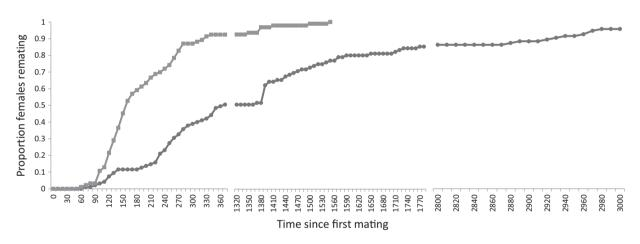


Fig. 4 Cumulative remating rate against time (in minutes) in the SP male experiment. 94 wild-type Dahomey females were mated as virgins to males lacking sex peptide (SP^0 , light grey with squares) and 96 to a sex peptide-transferring control male (SP^+ , dark grey with dots). Both sets of females were then exposed to a wild-type Dah;Sb[1] male for 6 h each day until a second mating occurred.

between fitness and latency to remating and a monotonic increase with increasing P1 success (Fig. 6c, d). Fitness pay-offs overall were higher for SP^+ than for SP^0 males.

There was also evidence for nonlinear selection shaping the relationship between fitness, the length of the remating interval and first male sperm defence (deviance = 37.48, $F_{3,180}$ = 49.08, P < 0.001). However, there was no significant difference overall in the individual fitness surfaces for the two male genotypes (i.e. SP^0 vs. SP^+ control; deviance = 1.06, $F_{3,175}$ = 1.68, P = 0.17, Fig. 6e,f). The fitness surface for SP^0 males had a clear saddle shape with lowest fitness returns at intermediate lengths of the intermating interval and two peaks at the two extreme ends. Fitness peaks at these two extremes occurred when combined with males gaining high paternity shares (Fig. 6e). The fitness surface for the SP^+ males was more rugged with highest returns at long intermating intervals. However, particularly for the later latencies, the surface needs to be interpreted with caution. Most females had remated by day 3 (~90% see Fig. 4), and hence, this part of the fitness landscape is based on few data. However, we did make use of all available replicates to strengthen our estimate when calculating the shape of the fitness surface. Local fitness peaks depended on sperm

© 2017 THE AUTHORS. *J. EVOL. BIOL.* **30** (2017) 1250-1261 JOURNAL OF EVOLUTIONARY BIOLOGY PUBLISHED BY JOHN WILEY & SONS LTD ON BEHALF OF EUROPEAN SOCIETY FOR EVOLUTIONARY BIOLOGY

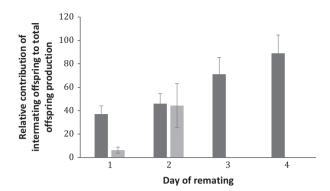


Fig. 5 For the comparison of SP-lacking $(SP^{0}, \text{ light grey})$ with SP-transferring control males $(SP^{+}, \text{ dark grey})$, the relative proportion of the number of offspring produced in the intermating interval out of the total number of offspring produced, against day of remating, is depicted. The number of offspring from the intermating period represented a successively larger fraction of overall offspring production as males induced longer remating intervals (increasing day of remating).

competition outcomes with one optimum each towards the two extremes of no or complete paternity share (Fig. 6f). These results should also be interpreted with caution, as a larger sample size might produce smoother fitness surfaces. However, we also note that a similar sample produced a smooth fitness surface in the wildtype male experiment.

To further explore these patterns, we performed canonical rotation separately for the SP^0 and SP^+ male treatments, and used the combined table including data for both male genotypes in the analysis. Excluding both squared products from the regression significantly reduced the fit of the model ($F_{2,183} = 19.98$, P < 0.001). Both m_1 and m_2 significantly explained curvature in the fitness surface for both male treatments. As for the wild-type male analysis, the new vector m_1 mainly represented the length of the intermating interval and m_2 mainly success in male sperm defence (Table S2). However, the two traits displayed small shifts and reversal in trait combination in their loadings on the new axes

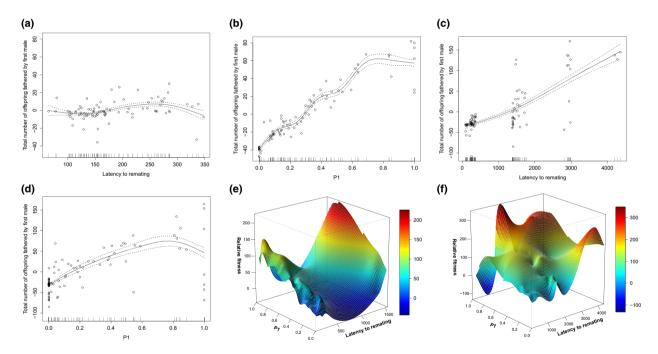


Fig. 6 SP^+ and SP^0 male fitness, latency to second mating and P1. Cubic splines to illustrate the relationship between fitness and maleinduced latency to remating (a) + (c) and male sperm defence (P1) success (b) + (d) for SP^0 (a, b) and SP^+ (c, d) males. Note the different scales on the fitness ordinates for the two male genotypes. Data points for seven females (of 94) remating on day two in the SP^0 treatment were excluded as they exerted undue leverage and forced the model to define an area of badly represented parameter space, with a large gap to the remaining 87 data points. Similarly, one data point for the SP^+ treatment was excluded, as the female did not remate within the 4 day window. 3D plots of the fitness landscape for (e) SP-lacking (SP^0) and (f) SP-transferring, genetically matched control (SP^+) males. Displayed is the combined impact of the male-induced length of the intermating interval and his sperm defence (P1) success on fitness. Fitness is measured as the total number of offspring produced by the focal male and is shown on the z-axis. The height and colour of the landscape display the potential fitness gain resulting from the different combination of intermating interval and P1. The ruggedness in the surface for SP^+ control males for remating intervals longer than 2000 min should be interpreted with caution, as this part of the landscape was based on few data points (90% of females remated by day 3).

© 2017 THE AUTHORS. J. EVOL. BIOL. 30 (2017) 1250-1261

for SP^{0} vs. SP^{+} males (Table S2; Fig. S5a,b). The results for the SP^{+} treatment were similar to the wild-type males, with latency to remating having a strong negative loading and male sperm defence a minor positive loading on m₁ and both a positive loading on m₂ (Fig. 5a). In the SP^{0} treatment, both traits had a negative loading on m₁ and also latency to remating loaded negatively on m₂ (Table S2; Fig. 5b). Hence, the selection surfaces differed from each other for the two male genotypes, with different trait combinations causing curvatures in those surfaces.

Discussion

We estimated the natural length of the intermating interval in twice-mated females and found that about half of the females remated within 6 h after their first mating. Males that induced longer intervals gained significant fitness benefits by increasing their reproductive output and delaying the onset of sperm competition. The length of the time until remating also affected sperm competition dynamics, and we confirmed that the transfer of ejaculatory sex peptide (SP) was key to these processes.

A large fraction of females remated shortly after a first mating. Receipt of SP significantly affected these dynamics, as 90% of females not receiving SP remated within 6 h after a first mating, whereas only 50-60% of females did so when receiving SP. SP seems to require some time to exert its effect on female remating behaviour, and during this time window, when the response is still developing, early rematings may be frequent. This means that the method used to measure remating can affect the outcome observed. Our results are in contrast to previous work that reported few rematings (<10%) occurring 4 h after a first mating to SP^0 males (Liu & Kubli, 2003; Peng *et al.*, 2005), but in line with other studies showing high early rematings (>60%) (Van Vianen & Bijlsma, 1993; Bretman et al., 2010; Smith et al., 2017). The length of female remating rate is determined by receipt of SP but also has a heritable basis (Sgro et al., 1998; Lüpold et al., 2013). Hence, differences between female genotypes could partly explain the inconsistent results. Our continuous exposure of females to second mating males, and the resulting high frequency of rapid rematings, could also be a result of high male activity and courtship (Boulton & Shuker, 2016).

The rapid rematings in the SP^{0} treatment often occurred before any offspring from the first male were produced. Our evidence suggests that this high incidence was not due to pseudocopulations, as (i) all matings exceeded the threshold for sperm transfer of >5 min (Gilchrist & Partridge, 2000), (ii) females mated to SP^{0} males are reported to have equal numbers of sperm in storage in comparison with controls (Avila *et al.*, 2010), and (iii) in our previous work, we rarely observed infertile pairings from SP^0 matings (2/19 3-day-old females mated to SP^0 males produced no offspring, vs. 1/20 controls (Fricke *et al.*, 2013)). Instead, the data highlight the importance of the oviposition-enhancing effect of SP (Chapman *et al.*, 2003; Liu & Kubli, 2003) and that male stimulation of female oviposition rate was key to male fitness gains during the intermating interval.

Our data show that female early remating occurs and can have profound effects on male reproductive success - delaying remating provided first males with large fitness benefits and this trait was under strong directional selection. The length of the internating interval also impacts upon the outcome of sperm competition (Lüpold et al., 2013) as it can affect the number of sperm remaining in the fertilization set (Manier et al., 2010; Lüpold et al., 2012). In line with this idea, we found a negative correlation between length of the internating interval and male P1 success (r = -0.313, P = 0.002). In contrast, Fiumera *et al.* (2007), using 96 chromosome 3 substitution lines, allowed rematings after 48 h and instead reported a positive correlation between intermating interval fecundity and male sperm defence and offence success and strong variation in P1 success among lines. A similar pattern of a longer remating interval decreasing second male paternity has been reported in the water strider G. lacustris (Danielsson & Askenmo, 1999) and the solitary wasp A. melinus (Allen et al., 1994). Differences in the outcomes of how remating interval affects sperm competition could be due to male variance in fecundity-enhancing efficiency or in the number of sperm transferred or stored. Under a scenario where males induce long remating intervals, differences in the ability to elicit female oviposition would affect not only the paternity gained before entering sperm competition but also the number of sperm remaining in the fertilization set, hence sperm defence ability.

Sperm competition dynamics may be very different in early rematings (Smith et al., 2017). Sperm competition is initiated in many existing studies after the sperm of the first male has already been stored and used for fertilization (e.g. Manier et al., 2010; Lüpold et al., 2012, 2013). Our work here captured sperm competition dynamics across an extended range covering the period before first male sperm is fully stored. This included the period during which first male sperm can be ejected and during which the first eggs transit the female reproductive tract. Males in our study could still gain a high proportion of fertilizations even if females remated within 6 h after the first mating. This indicates that sufficient sperm were still retained in the fertilization set. SP could be a mediator of these dynamics, with pleiotropic effects - benefitting male reproductive output after a single mating (Chapman et al., 2003; Liu & Kubli, 2003; Fricke et al., 2009) and regulating sperm release from storage (Avila et al., 2010). However, SP

© 2017 THE AUTHORS. J. EVOL. BIOL. 30 (2017) 1250-1261

appears to play no role in the transit of sperm into storage (Avila et al., 2010). Instead, SP might protect sperm from being replaced after they successfully entered storage. Equal numbers of sperm from SP^0 and SP^+ males are found in storage shortly after mating, but 4 days after mating significantly more sperm from SP^0 males remains, in comparison with sperm from SP⁺ males (Avila et al., 2010). This is consistent with the finding that particularly in the SP^0 male treatment, we observed high P1 values after early rematings, in which females were likely to retain many stored sperm. For the SP-lacking males, we found a strong link between male sperm defence success (P1) and fitness, whereas the relationship between fitness and length of the intermating interval was flat. This impact of the length of the internating interval and P1 on fitness shifted when males transferred SP, and the length of the intermating interval had a major effect on male fitness gains. Both SP-transferring control and wild-type males showed no covariation between sperm defence and remating inhibition. In contrast, in the SP⁰ treatment, we found a significant positive signature of a correlational selection gradient between these two traits. This might be due to pleiotropic effects in the SP^0 males, where a lack of SP results in both early rematings and more sperm remaining in the fertilization set due to fewer sperm being released from storage (Avila et al., 2010).

In wild-type and control males, the length of intermating interval and P1 both positively impacted on fitness and showed evidence of linear and nonlinear selection. One combination that led to maximum fitness was a long internating interval and high P1 values. However, latency to remating strongly affected male fitness, and for male sperm defence, the fitness surface revealed some curvature with diminishing returns. There was little evidence that both traits jointly determined fitness or that there was a trade-off, as the length of the intermating interval and male sperm defence ability had very distinct loadings on the new axes after canonical rotation, indicating that their effects were largely independent. Thus, although maximum gain was reached by combining high values for both traits, a loss in offspring production before engaging in sperm competition could not be rebalanced by high P1 values. An additional source contributing to male fitness was variation in female fecundity. Variation among males in the extent to which they can enhance female egg laying is expected to contribute to overall differences in female fecundity (Smith et al., 2009; Tennant et al., 2014) as well as female condition. However, how much variation in female fecundity contributes to male fitness might also depend on a male's genotype. SP-lacking males induce lower rates of oviposition in females and, combined with quick rematings, male reproductive success is mostly explained by P1 and variation in female fecundity. In contrast, for SP-transferring males, the length of the intermating interval and the male's fecundity-enhancing ability contribute more strongly to reproductive success, and variation in female fecundity is expected to explain less of the variation in male fitness.

The relationship of male-induced latency to remating and sperm defence success, with fitness was nearly a plane for wild-type males, yet more rugged for the SP⁺ control males. The differences might be due to variation in husbandry, such as lower-density culture for the SP^+ in comparison with wild type maintained in cage cultures. The parental lines to generate the SP^0 and SP^+ males were back-crossed into the genetic background of the Dahomey wild type, except for chromosome 3, on which the SP deletion, and a number of sperm competition genes, is present (Fiumera et al., 2007). It is possible that individual replicates with strong phenotypes could have had an above-average influence on some extreme points, resulting in a rugged fitness surface. However, we think this less likely for the reason that the wild-type population at similar sample size gave a smooth plane.

Even despite the differences in the shape of the fitness surfaces, both types of males shared a similar pattern, where fitness was maximized at long internating intervals and towards high P1 values. This was in stark contrast to the fitness surface of SP^{0} males, which showed a distinct saddle shape at intermediate values for both traits. In the SP^{0} treatment, males with early rematings still gained fitness, particularly in combination with high sperm defence.

By observing the length of intermating intervals and measuring fecundity before and sperm competition dynamics after remating, we highlighted determinants of male reproductive success. This extended existing protocols to encompass shorter remating intervals and avoided minimizing the fitness of good sperm defenders. However, it may not fully reflect dynamics in nature. We restricted dynamics to one remating and, while this might be representative of the dynamics of triple matings (Morrow et al., 2005), extending the approach to more realistic scenarios to study more traits and hence study potential trade-offs would be useful. In conclusion, we measured across the naturally occurring length of the intermating period and observed complexity in male fitness surfaces and revealed different routes to fitness maxima. Hence, the existence of such peaks shows evidence for the maintenance of genetic variation in traits related to sperm competition arising due to sexual competition and conflict (Hall et al., 2008, 2010).

Acknowledgments

We thank Darrell Green for help in conducting the mating observations and scoring offspring numbers. CF

^{© 2017} THE AUTHORS. J. EVOL. BIOL. 30 (2017) 1250-1261

was supported by the German Science Foundation (FR-2973/1-1) and TC by the BBSRC (BB/H008047/1) and NERC (NE/J024244/1; NE/K004697/1).

Conflict of interests

The authors declare that they have no conflict of interests.

References

- Allen, G.R., Kazmer, D.J. & Luck, R.F. 1994. Post-copulatory male behaviour, sperm precedence and multiple mating in a solitary parasitoid wasp. *Anim. Behav.* 48: 635–644.
- Aspi, J. 1992. Incidence and adaptive significance of multiple mating in females of two boreal *Drosophila virilis*-group species. *Ann. Zool. Fenn.* 29: 147–159.
- Avila, F.W., Ravi Ram, K., Bloch Qazi, M.C. & Wolfner, M.F. 2010. Sex peptide is required for the efficient release of stored sperm in mated *Drosophila* females. *Genetics* 186: 595– 600.
- Bernasconi, G., Brostaux, Y., Meyer, E.P. & Arnaud, L. 2006. Do spermathecal morphology and inter-mating interval influence paternity in the polyandrous beetle *Tribolium castaneum*? *Behaviour* 143: 643–658.
- Blows, M.W. & Brooks, R. 2003. Measuring nonlinear selection. Am. Nat. 162: 815–820.
- Blows, M.W., Brooks, R. & Kraft, P.G. 2003. Exploring complex fitness surfaces: multiple ornamentation and polymorphism in male guppies. *Evolution* **57**: 1622–1630.
- Boulton, R.A. & Shuker, D.M. 2016. Polyandry is context dependent but not convenient in a mostly monandrous wasp. Anim. Behav. 112: 119–125.
- Bretman, A., Lawniczak, M.K.N., Boone, J. & Chapman, T. 2010. A mating plug protein reduces early female remating in *Drosophila melanogaster*. J. Insect Physiol. 56: 107–113.
- Brodie, E.D., Moore, A.J. & Janzen, F.J. 1995. Visualizing and quantifying natural selection. *Trends Ecol. Evol.* **10**: 313–318.
- Chapman, T. 2001. Seminal fluid-mediated fitness traits in *Drosophila*. *Heredity* **87**: 511–521.
- Chapman, T., Neubaum, D.M., Wolfner, M.F. & Partridge, L. 2000. The role of male accessory gland protein Acp36DE in sperm competition in *Drosophila melanogaster*. *Proc. R. Soc. Lond. Ser. B Biol. Sci.* **267**: 1097–1105.
- Chapman, T., Bangham, J., Vinti, G., Seifried, B., Lung, O., Wolfner, M.F. et al. 2003. The sex peptide of *Drosophila mel*anogaster: female post-mating responses analyzed by using RNA interference. *Proc. Natl. Acad. Sci. USA* 100: 9923– 9928.
- Clark, A.G., Dermitzakis, E.T. & Civetta, A. 2000. Nontransitivity of sperm precedence in *Drosophila*. *Evolution* **54**: 1030– 1035.
- Crawley, M.J. 2007. *The R Book*. John Wiley & Sons, Chichester, UK.
- Danielsson, I. & Askenmo, C. 1999. Male genital traits and mating interval affect mate fertilization success in the water strider *Gerris lacustris. Behav. Ecol. Sociobiol.* 46: 149–156.
- Eady, P.E., Rugman-Jones, P. & Brown, D.V. 2004. Prior oviposition, female receptivity and last-male sperm precedence in the cosmopolitan pest *Callosobruchus maculatus* (Coleoptera : Bruchidae). *Anim. Behav.* 67: 559–565.

- Edward, D.A. & Chapman, T. 2012. Sex-specific effects of developmental environment on reproductive trait expression in *Drosophila melanogaster*. *Ecol. Evol.* **2**: 1362–1370.
- Fiumera, A.C., Dumont, B.L. & Clark, A.G. 2005. Sperm competitive ability in *Drosophila melanogaster* associated with variation in male reproductive proteins. *Genetics* 169: 243– 257.
- Fiumera, A.C., Dumont, B.L. & Clark, A.G. 2007. Associations between sperm competition and natural variation in male reproductive genes on the third chromosome of *Drosophila melanogaster*. *Genetics* **176**: 1245–1260.
- Fricke, C., Wigby, S., Hobbs, R. & Chapman, T. 2009. The benefits of male ejaculate sex peptide transfer in *Drosophila melanogaster. J. Evol. Biol.* 22: 275–286.
- Fricke, C., Martin, O.Y., Bretman, A., Bussiere, L.F. & Chapman, T. 2010. Sperm competitive ability and indices of lifetime reproductive success. *Evolution* 64: 2746–2757.
- Fricke, C., Green, D., Mills, W.E. & Chapman, T. 2013. Agedependent female responses to a male ejaculate signal alter demographic opportunities for selection. *Proc. R. Soc. B Biol. Sci.* 280: 20130428.
- Gilchrist, A.S. & Partridge, L. 2000. Why it is difficult to model sperm displacement in Drosophila melanogaster: the relation between sperm transfer and copulation duration. *Evolution* **54**: 534–542.
- Gromko, M.H., Newport, M.E.A. & Kortier, M.G. 1984. Sperm dependence of female receptivity to remating in *Drosophila melanogaster. Evolution* **38**: 1273–1282.
- Hall, M.D., Bussiere, L.F., Hunt, J. & Brooks, R. 2008. Experimental evidence that sexual conflict influences the opportunity, form and intensity of sexual selection. *Evolution* 62: 2305–2315.
- Hall, M.D., Lailvaux, S.P., Blows, M.W. & Brooks, R.C. 2010. Sexual conflict and the maintenance of multivariate genetic variation. *Evolution* **64**: 1697–1703.
- Lande, R. & Arnold, S.J. 1983. The measurement of selection on correlated characters. *Evolution* **37**: 1210–1226.
- Liu, H. & Kubli, E. 2003. Sex-peptide is the molecular basis of the sperm effect in *Drosophila melanogaster*. *Proc. Natl. Acad. Sci. USA* 100: 9929–9933.
- Lüpold, S., Manier, M.K., Berben, K.S., Smith, K.J., Daley, B.D., Buckley, S.H. *et al.* 2012. How multivariate ejaculate traits determine competitive fertilization success in *Drosophila melanogaster. Curr. Biol.* 22: 1667–1672.
- Lüpold, S., Pitnick, S., Berben, K.S., Blengini, C.S., Belote, J.M. & Manier, M.K. 2013. Female mediation of competitive fertilization success in *Drosophila melanogaster*. *Proc. Natl. Acad. Sci. USA* 110: 10693–10698.
- Manier, M.K., Belote, J.M., Berben, K.S., Novikov, D., Stuart, W.T. & Pitnick, S. 2010. Resolving mechanisms of competitive fertilisation success in *Drosophila melanogaster*. *Nature* 328: 354–357.
- Morrow, E.H., Stewart, A.D. & Rice, W.R. 2005. Patterns of sperm precedence are not affected by female mating history in *Drosophila melanogaster*. *Evolution* **59**: 2608–2615.
- Neubaum, D.M. & Wolfner, M.F. 1999. Mated *Drosophila melanogaster* females require a seminal fluid protein, Acp36DE, to store sperm efficiently. *Genetics* **153**: 845–857.
- Nychka, D., Furrer, R. & Sain, S. 2015. Package "fields." CRAN.
- Parker, G.A. 1970. Sperm competition and its evolutionary consequences in the insects. *Biol. Rev.* 45: 525–567.

© 2017 THE AUTHORS. J. EVOL. BIOL. 30 (2017) 1250-1261

- Peng, J., Zipperlen, P. & Kubli, E. 2005. *Drosophila* sex-peptide stimulates female innate immune system after mating via the Toll and Imd pathways. *Curr. Biol.* **15**: 1690–1694.
- Phillips, P.C. & Arnold, S.J. 1989. Visualizing multivariate selection. *Evolution* **43**: 1209–1222.
- Pizzari, T. & Parker, G.A. 2009. Sperm competition and sperm phenotype. In: *Sperm Biology - An Evolutionary Perspective* (T.R. Birhead, D.J. Hosken & S. Pitnick, eds), pp. 207–245. Academic Press, Oxford, UK.
- R Development Core Team 2015. *R: A Language and Environment for Statistical Computing.* R Foundation for Statistical Computing, Vienna, Austria.
- Rundle, H.D., Chenoweth, S.F., Doughty, P. & Blows, M.W. 2005. Divergent selection and the evolution of signal traits and mating preferences. *PLoS Biol.* 3: 1988–1995.
- Schluter, D. 1988. Estimating the form of natural selection on a quantitative trait. *Evolution* **42**: 849–861.
- Sgro, C.M., Chapman, T. & Partridge, L. 1998. Sex-specific selection on time to remate in *Drosophila melanogaster*. *Anim. Behav.* **56**: 1267–1278.
- Simmons, L.W. 2001. Sperm Competition and its Evolutionary Consequences in the Insects. Princeton University Press, Princeton, NJ.
- Sirot, L.K., Wong, A., Chapman, T. & Wolfner, M.F. 2014. Sexual conflict and seminal fluid proteins: a dynamic landscape of sexual interactions. In: *The Genetics and Biology of Sexual Conflict* (W.R. Rice & S. Gavrilets, eds), pp. 49–72. Cold Spring Harbor Laboratory Press, Cold Spring Harbor.
- Smith, D.T., Hosken, D.J., FFrench-Constant, R.H. & Wedell, N. 2009. Variation in sex peptide expression in *D. melanoga*ster. Genet. Res. Camb. **91**: 237–242.
- Smith, D.T., Clarke, N.V.E., Boone, J.M., Fricke, C. & Chapman, T. 2017. Sexual conflict over remating interval is modulated by the sex peptide pathway. Proc. R. Soc. Lond. Ser. B-Biol. Sci. 284: 20162394.
- Snook, R.R. 1998. The risk of sperm competition and the evolution of sperm heteromorphism. *Anim. Behav.* 56: 1497– 1507.
- Snook, R.R. & Hosken, D.J. 2004. Sperm death and dumping in *Drosophila*. *Nature* **428**: 939–941.
- Snook, R.R., Bacigalupe, L.D. & Moore, A.J. 2010. The quantitative genetics and coevolution of male and female reproductive traits. *Evolution* 64: 1926–1934.
- Stinchcombe, J.R., Agrawal, A.F., Hohenlohe, P.A., Arnold, S.J. & Blows, M.W. 2008. Estimating nonlinear selection gradients using quadratic regression coefficients: double or nothing? *Evolution* 62: 2435–2440.
- Tennant, H.M., Sonser, E.E. & Long, T.A.F. 2014. Variation in male effects on female fecundity in *Drosophila melanogaster*. *J. Evol. Biol.* 27: 449–454.
- Van Vianen, A. & Bijlsma, R. 1993. The adult component of selection in *Drosophila melanogaster* - some aspects of early remating activity of females. *Heredity* **71**: 269–279.

- Wong, A., Albright, S.N., Giebel, J.D., Ravi Ram, K., Shuqing, J., Fiumera, A.C. *et al.* 2008. A role for Acp29AB, a predicted seminal fluid lectin, in female sperm storage in *Drosophila melanogaster. Genetics* 180: 921–931.
- Wood, S. 2015. Package "mgcv."
- Zhang, R., Clark, A.G. & Fiumera, A.C. 2013. Natural genetic variation in male reproductive genes contributes to nontransitivity of sperm competitive ability in *Drosophila melanogaster. Mol. Ecol.* 22: 1400–1415.

Supporting information

Additional Supporting Information may be found online in the supporting information tab for this article: **Figure S1** For the wild type male experiment, the relationship between the length of the intermating interval (in minutes) and (a) the number of offspring gained by the first male to mate before remating occurred, (b) the proportion of offspring (P1) gained by the first male to mate.

Figure S2 For the wild type male experiment, the number of offspring produced before and after remating.

Figure S3 A 3D representation of the fitness surface for wild type experiment males for two post-mating traits: male induced length of remating interval and sperm defence ability.

Figure S4 The relationship between the length of the intermating interval and the number of offspring produced during this interval for (a) SP^{0} males and (b) SP^{+} control males.

Figure S5 Fitness surfaces for SP^0 (a,c) and SP^+ (b,d) control males after canonical rotation, where axis M_1 mainly represents the length of the remating interval and axis M_2 a male's success in sperm defence.

Table S1 Tests for directional selection on mating-
induced latency to remating and first male sperm
defense ability in the wild type male experiment.

Table S2 Tests for directional selection on matinginduced latency to remating and first male sperm defense ability in the SP^0 and SP^+ control male experiment.

Data deposited at Dryad: https://doi.org/10.5061/dryad.j2n46

Received 5 November 2016; revised 24 March 2017; accepted 3 April 2017