Orthodontic Treatment Needs of 12-year-old Schoolgoing Children of Mysuru District, Karnataka, India: A Cross-sectional Study

¹Bhagyalakshmi Avinash, ²Basapura M Shivalinga, ³Somanthan Balasubramanian, ⁴Suma Shekar ⁵Byalakere R Chandrashekar, ⁶Battalli S Avinash

ABSTRACT

Health is the extent of functional or metabolic regulation of a living body. Many researchers have shown that oral health is directly related to the systemic condition of a person. The various researches done has shown that there is an increase in need for orthodontic treatment in most of the countries. Hence judicious planning of providing orthodontic services on a population basis is necessary to appraise the requirement of resources and manoeuvre for providing such a service.

Keywords: Awareness, Dental health component, Esthetic component, Index of orthodontic treatment need, Malocclusion.

How to cite this article: Avinash B, Shivalinga BM, Balasubramanian S, Shekar S, Chandrashekar BR, Avinash BS. Orthodontic Treatment Needs of 12-year-old School-going Children of Mysuru District, Karnataka, India: A Cross-sectional Study. Int J Clin Pediatr Dent 2018;11(4):307-316.

Source of support: Nil

Conflict of interest: None

INTRODUCTION

Oral health connects with other health systems of the body. Good oral health is important for overall well-being of an individual. Oral health is a critical component of health and hence, must be included in the provision of health care and the design of community-based programs.¹

Improving the health and well-being of every individual will help in improving the public health of the country. Public health is nothing but a consolidation of

^{1,4,6}Reader, ^{2,5}Professor, ³Research Director

^{1,2,4}Department of Orthodontics, JSS Dental College & Hospital Mysuru, Karnataka, India

³Department of Water and Health, JSS Academy of Higher Education & Research, Mysuru, Karnataka, India

⁵Department of Preventive and Community Dentistry, JSS Dental College & Hospital, Mysuru, Karnataka, India

⁶Department of Periodontics, JSS Dental College & Hospital Mysuru, Karnataka, India

Corresponding Author: Bhagyalakshmi Avinash, Reader Department of Orthodontics, JSS Dental College & Hospital Mysuru, Karnataka, India, Phone: +919902764937, e-mail: drbhagya_la@yahoo.co.in

interdisciplinary approaches of epidemiology, biostatistics, and health services.

Malocclusion is a misalignment or incorrect relation between the teeth of the two dental arches when they approach each other as the jaws close. Malocclusion is the most common oral health problem along with dental caries, gingivitis, and dental fluorosis.²

Malocclusion varies from country to country and also among different races. Studies have been done worldwide to know the prevalence of malocclusion. Nigeria,³ Malaysia,⁴ and Spain⁵ have reported the prevalence as 13, 37, and 41% respectively.

India is a vast and a developing country. Our country is striving to put an end to the many health-related disorders. A strong reason for this might be due to the insufficient execution of preventive health care facilities which definitely requires a strong base of epidemiological data. The results of the epidemiological studies on malocclusion not only helps in planning orthodontic treatment but also offers a rational approach for determining the etiological factors of malocclusions.⁶

There are various epidemiological studies on malocclusion in India. But there are few of them which have studied the variations of malocclusion between the states. Table 1 lists some of the states wherein the epidemiological data about malocclusion are available.⁷

There are various ways of recording malocclusion.^{37,38} Among the various types of occlusal indices, the index of orthodontic treatment need (IOTN; treatment priority) allows the categorization of malocclusion according to the level of treatment need.^{39,40}

Objectives of the Study

- To assess the severity of malocclusion in 12-year-old school-going children of Mysuru district
- To assess the awareness of malocclusion in 12-year-old school-going children of Mysuru district
- To test the agreement between the orthodontist and the child regarding the treatment need and to assess the different types of malocclusion present among 12-year-old school-going children of Mysuru district. Keeping this as a background, this study has been undertaken to assess the orthodontic treatment need of 12-year-old school-going children of Mysuru district.

Bhagyalakshmi Avinash et al

State	Author	Malocclusion status
Himachal Pradesh	Chauhan et al ⁸	31% severe malocclusion
	Pruthi et al ⁹	53% malocclusion
Rajasthan	Trehan et al ¹⁰	66.7%
Rajaothan	Dhar et al ¹¹	36.42%
Andhra Pradesh	Muppa et al ¹²	14.3% class l
Anunia Flauesh		9.95% class I
		5.33% class III
		20.8% urban
	Suma et al ¹³	14.9% rural
Kerala	Jacob and Mathew ¹⁴	49.2%
Tamil Nadu	Kannappan ¹⁵	19.6%
	Radha Krishna et al ¹⁶	62.5%
	Joseph John and Dhinaha ¹⁷	25.1% definite malocclusion
		6.2% handicapping malocclusion
Delhi	Kharbanda et al ¹⁸	91.6% class I
		4.6% class II
	10	3.4% class III
Madhya Pradesh	Jalili et al ¹⁹	14.4%
Haryana	Gauba et al ²⁰	14.4% class I
		13.5% class II
		1.3% class III
	Singh et al ²¹	55.3%
Punjab	Corruccini et al ²² and Singh et al ²³	Crossbite
Chhattisgarh	Ashok Kumar et al ²⁴ and Shetty et al ²⁵	2.9% definite malocclusion
		25% severe malocclusion
		1.4% handicapping malocclusion
Uttar Pradesh	Singh et al, ²⁶ Katiyar et al, ²⁷ and Lew and Foong ²⁸	34.09%
Maharashtra	Shaikh and Desai, ²⁹ Nainani and Sugandh ³⁰	77.9% class I
		5.04% class II
		2.5% class III
Gujarat	Joshi and Makhija ³¹	spacing
Karnataka	Dinesh et al ³²	23% class I
		4.5% class II
		1.3% class III
	Shivakumar et al ³³	3.7% severe malocclusion
		15.7% moderate malocclusion
		80.1% little/no malocclusion
	Prasad and Savadi ³⁴	51.5-85.7%
	Phaphe et al ³⁵	17.8% class I
		30.1% class II
		1.6% class III
	Siddegowda and Rani ³⁶	
		32.8%

MATERIALS AND METHODS

A cross-sectional descriptive survey was planned among the school children of Mysuru district. A prior permission from the Deputy Director for Public Instructions was obtained. Also, prior permission was obtained from the concerned school authorities. The epidemiological survey was planned to be conducted in four taluks of Mysuru district. The sample size was determined using sample size formula for prevalence study. The prevalence rate was fixed at 40% and relative precision was 0.12. The sample size obtained was 840 subjects.

Two-stage sampling was planned out. In the first stage of sampling, four taluks were selected using simple

random sampling by lottery method. Out of 840 subjects, 210 subjects were equally distributed to four taluks of Mysuru district. In the second stage of sampling, from each Taluk, schools were selected randomly to include 210 subjects by lottery method. In each school, children in the age group of 12 years were chosen using the class attendance register.

Inclusion Criteria

- Children aged 12 years in the sampled schools.
- Children who provided both informed consent from parents and informed assent to participate in the study.



Orthodontic Treatment Needs of 12-year-old School-going Children

Exclusion Criteria

- History of previous orthodontic treatment
- Rampant caries
- Any other craniofacial anomalies and syndromes Informed consent and informed assent were given a week prior by the parents of the child and the child.

To know the perceived orthodontic treatment need, the esthetic component (AC) of the IOTN was used. The children were given 10 colored photographs of anterior teeth displaying various forms of malocclusion and were asked to pick photograph on the esthetic scale that most closely resembled their own dentition. The children were shown a face mirror initially which was later removed so that they refreshed the memory. The children were not allowed to look into the mirror while viewing the photograph.

To determine the normative orthodontic treatment need, in our study, we have used the modified version of IOTN. A single orthodontist carried out the examination. Type III examination as recommended by the American Dental Association, which includes inspection using mirror and a probe done under good illumination, was conducted. The examination was performed under natural light in the school premises using disposable gloves and mouth mirrors. A periodontal probe was used for millimeter measurement. Sufficient number of autoclaved instruments was carried to the examination site to avoid the interruption during the study.

For each of these two assessment tools, IOTN dental health component (DHC), IOTN-AC, patients were categorized into three groups as having (Table 2):

- 1. Little/no orthodontic treatment need
- 2. Moderate orthodontic treatment need
- 3. Definite orthodontic treatment need

At the end of the clinical examination, a school oral health education lecture was given to all the children in the school to create awareness about dental health and orthodontic treatment.

Statistical Analysis

Data were transformed into Statistical Package for the Social Sciences (SPSS) Windows version 16, where cleaning, coding, recoding, crosschecking, and processing and analysis were done by the statistician.

The following statistical tests were applied.

- Frequency
- Descriptive

Table 2: Levels of treatment need

	Little/no need	Moderate need	Definite need
IOTN-DHC	1–2	3	4–5
IOTN-AC	1–3	4–6	7–10

- Cross-tabulations (Contingency table analysis)
- Chi-square test
- Kappa statistic

All the statistical methods were carried out through the SPSS for Windows (version 16.0).

RESULTS

The results of the study will be discussed under the following headings:

Prevalence of Malocclusion in Mysuru District

Out of the 845 participants, 409 (48.4%) were boys and 436 (51.6%) were girls.

Orthodontic Treatment need in Relation to Gender

The tabular and graphical representation is shown in Table 3 and Graph 1 respectively.

From Table 3 and Graph 1 it is observed that

- The participants were from rural-based taluks than the urban (Mysuru taluk).
- The maximum numbers of participants were from government schools rather than private aided and private unaided schools.
- The maximum participants were girls compared with boys.
- The malocclusion/IOTN classification reveals that among 409 boys, 163 (39.9%) had little need for orthodontic treatment, while 125 (30.6%) had moderate need, and 121 (29.6%) had definite need for orthodontic treatment. Among 436 girls, 190 (43.6%) had little need for orthodontic treatment, while 122 (28%) had moderate need, and 124 (28.4%) had definite need for orthodontic treatment.
- There was no statistically significant difference with regard to orthodontic treatment need between male and girl study participants in the present study (p = 0.53).
- This was true even when a separate comparison was made between boys and girls in Mysuru taluk (p = 0.44), Nanjanagud taluk (p = 0.98), Hunsur taluk (p = 0.35), and T-Narsipur taluk (p = 0.76).

Study of Awareness about Orthodontic Treatment Need in Mysuru District

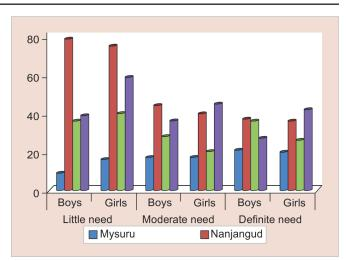
The EC of IOTN was used to know the perceptive level of orthodontic treatment need (Table 4 and Graph 2).

Orthodontic Treatment Need in Relation to Type of School

Among 186 male participants from government schools, 110 (59.1%) had little need, 37 (19.9%) had moderate need,

International Journal of Clinical Pediatric Dentistry, July-August 2018;11(4):307-316

		Table 3: Or	Table 3: Orthodontic treatment	t need based on IO	TN-DHC in relatio	need based on IOTN-DHC in relation to gender in four taluks of Mysuru district	aluks of Mysuru di	strict	
	Little	Little need	Moderate need	e need	Definit	Definite need	Total	al	
Taluk name	Taluk name Boys, n (%)	Girls, n (%)	Boys, n (%)	Girls, n (%)	Boys, n (%)	Girls, n (%)	Boys, n (%) Girls, n (%)	Girls, n (%)	Statistical Inference
Mysuru	9 (36.0) (19.1)	9 (36.0) (19.1) 16 (64.0) (30.2) 17 (50.0) (36.2)	17 (50.0) (36.2)	17 (50.0) (32.1)	21 (51.2) (44.7)	20 (48.8) (37.7)	47 (47.0) (100)	53 (53.0) (100)	$17 (50.0) (32.1) 21 (51.2) (44.7) 20 (48.8) (37.7) 47 (47.0) (100) 53 (53.0) (100) \chi^2 \cdot 1.63, \text{ df} \cdot 2, \text{ p} \cdot 0.44 24 24 24 24 24 24 24 $
Nanjangud	79 (51.3) (49.4)	Nanjangud 79 (51.3) (49.4) 75 (48.7) (49.7) 44 (52.4) (27.5)	44 (52.4) (27.5)	40 (47.6) (26.5)	37 (50.7) (23.1)	36 (49.3) (23.8)	160 (51.4) (100)	151 (48.6) (100)	40 (47.6) (26.5) 37 (50.7) (23.1) 36 (49.3) (23.8) 160 (51.4) (100) 151 (48.6) (100) χ^2 . 0.048, df: 2, p: 0.98
Hunsur	36 (47.4) (36.0)	36 (47.4) (36.0) 40 (52.6) (46.5)	28 (58.3) (28.0)	20 (41.7) (23.3)	36 (58.1) (36.0)	26 (41.9) (30.2)	100 (53.8) (100)	86 (46.2) (100)	20 (41.7) (23.3) 36 (58.1) (36.0) 26 (41.9) (30.2) 100 (53.8) (100) 86 (46.2) (100) χ^2 . 2.12, df: 2, p: 0.35
T-Narsipura	39 (39.8) (38.2)	T-Narsipura 39 (39.8) (38.2) 59 (60.2) (40.4) 36 (44.4) (35.3)	36 (44.4) (35.3)	45 (55.6) (30.8)	27 (39.1) (26.5)	42 (60.9) (28.8)	102 (41.1) (100)	146 (58.9) (100)	$45 (55.6) (30.8) 27 (39.1) (26.5) 42 (60.9) (28.8) 102 (41.1) (100) 146 (58.9) (100) \chi^2 \cdot 0.553, \text{ df: } 2, \text{ p: } 0.76 $
Total	163 (46.2) (39.9)	163 (46.2) (39.9) 190 (53.8) (43.6) 125 (50.6) (30.6)	125 (50.6) (30.6)	122 (49.4) (28.0)	121 (49.4) (29.6)	124 (50.6) (28.4)	409 (48.4) (100)	436 (51.6) (100)	122 (49.4) (28.0) 121 (49.4) (29.6) 124 (50.6) (28.4) 409 (48.4) (100) 436 (51.6) (100) χ^2 : 1.28, df: 2, p: 0.53
			Tab	Table 4: Orthodontic treatment need based on IOTN-EC	eatment need bas	ed on IOTN-EC			
		Little need	Ŵ	Moderate need		Definite need		Total	



0.03

2 p:

2 p: 0.01

df: đ:

9.81 7.17 ... × , Z

(55.7) (100) .6) (100)

(51.

436 (147

(48.4) (100) (44.3) (100)

409 (117

(55.9) (14.2)

82

49 (44.1) (12.0)

82

(56.8) (26.4)

108 (

(67.0)

(53.7) (

6 (65.0)

(61.

(46.3)

252 20

Total

37

(57.3) (69.4)

102 292

(42.7) (

Private unaided

6

4

 χ^2 : 0.81 df: 2 p: 0.67 χ^2 : 3.56 df: 2 p: 0.17

221 (54.3) (100)

186 (45.7) (100) 106 (60.9) (100)

40 (50.6) (18.1)

6

39 (49.4) (21. 6 (54.5) (5.7) 4 (19.0) (3.4)

41 (52.6) (18.6) 13 (27.7) (19.1) 28 (43.1) (19.0) (43.2) (18.8)

37 (47.4) (19.9) 34 (72.3) (32.1) (56.9) (31.6)

140 (56.0) (63.3)

110 (44.0) (59.1)

50 (43.1) (73.5)

66 (56.9) (62.3)

Private aided Government

Boys, n (%)

Girls, n (%)

Boys, n (%)

Type of school

5 (45.5) (7.4) (81.0) (11.

Girls, n (%)

Boys, n (%)

Girls, n (%)

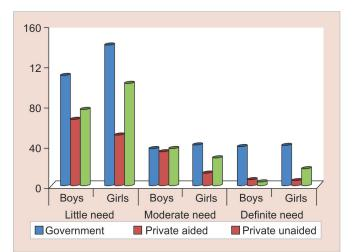
Boys, n (%)

Girls, n (%)

68 (39.1) (100)

Statistical Inference

Graph 1: Orthodontic treatment need based on IOTN-DHC in relation to gender in four taluks of Mysuru district



Graph 2: Orthodontic treatment need based on IOTN-AC in relation to gender and type of school

and 39 (21%) had definite need for orthodontic treatment. Among 221 girls from government schools, 140 (63.3%) had little need, 41 (18.6%) had moderate need, and 40 (18.1%) had definite need for orthodontic treatment. There was no significant difference between boys and girls with regard to ECs of IOTN in government schools (p = 0.67, Table 4 and Graph 2).

This was true even when a separate comparison between boys and girls was done in private aided (p = 0.17) school. However, definite orthodontic treatment need was significantly higher among girl participants when an exclusive gender-wise comparison was made in private unaided schools (p = 0.03).

Conclusion-When compared with the different types of schools, it is observed that private unaided school children were mainly concerned with dental appearance than the government and private aided school children. This is due to the fact that children



		•						
	Perceptive	need	Definite need,					
Normative need	Little need, n (%)	Moderate need, n (%)	n (%)	Total				
Little need	301 (85.3) (55.3)	43 (12.2) (22.6)	9 (2.5) (8.1)	353 (100) (41.8)				
Moderate need	130 (52.6) (23.9)	99 (40.1)	18 (7.3) (16.2)	247 (100) (29.2)				
Definite need	113 (46.1) (20.8)	48 (19.6) (25.3)	84 (34.3) (75.7)	245 (100) (29.0)				
Total	544 (64.4) (100)	190 (22.5) (100)	111 (34.3) (100)	845 (100) (100)				
Nominal by nominal— Cramer's V	Measure of agreement— Kappa	Assmp.Std Error ^a	Approx. T ^b	p-value				
0.355	0.319	0.025	13.853	<0.001				

 Table 5: Association between normative and perceptive orthodontic treatment need among study participants

drawn from private unaided schools are from upper economically favored society.

As the prevalence rate of malocclusion at normative level and perceptive level is understood, it is necessary to know how well the child's and orthodontist's opinions match with respect to the treatment need and also to know which type of malocclusion is most frequent in Mysuru district.

Agreement between the Orthodontist and the Child and the Frequency and Types of Malocclusion in Mysuru District

There was a weak but statistically significant agreement between normative orthodontic treatment need which is assessed by DHCs of IOTN with the perceptive orthodontic need which was assessed by ECs of IOTN (Kappa coefficient—0.319, p < 0.001) (Table 5).

Frequency of Different Types of Malocclusion

Demographics play an important role in assessing the type of malocclusion. For example, Caucasians are known to have class III tendency and people of African origin tend to have bimaxillary protrusion. In India, even though there is a mix of different ethnic groups, the population in Kerala has tendency toward bimaxillary protrusion.

Among 409 boys, 4 (1%) had missing teeth, 153 (37.4%) had an increased overjet, 35 (8.6%) had crossbite, 191 (46.7%) had displacement, and 26 (6.4%) had overbite. Among 436 girls, 3 (0.7%) had missing teeth, 184 (42.2%) had an increased overjet, 32 (7.3%) had crossbite, 198 (50.9%) had displacement, and 19 (4.4%) had overbite. Displacement of teeth was the most common malocclusion trait followed by an increase in overjet among both boys and girls in the present study with missing teeth being the least prevalent. However, the difference in the distribution of these malocclusion traits between boys and girls was not statistically significant (p = 0.48). This was evident even when a separate comparison was made among participants from Mysuru (p = 0.94), Nanjangud (p = 0.38), Hunsur (p = 0.07), and T-Narsipur taluk (p = 0.07)0.07) (Table 6 and Graph 3).

DISCUSSION

Children of 12 years age have a good capacity to remember, retrieve, and apply information related to specific events and experience. Psychological theories believe that bullying victims are often socially isolated and suffer from psychological problems including anxiety and depression.⁴¹ Name calling and teasing in childhood can leave lasting impressions extending into adulthood. People, who are satisfied with their facial appearance and presumably their dental appearance, seem to be more self-confident and have higher self-esteem than those who are dissatisfied with their facial appearance.⁴² Severe malocclusions were associated with feelings of uselessness, shamefulness and inferiority.³⁷

Prevalence of Malocclusion in Mysuru District

The present study was designed to provide information about the orthodontic treatment needs and the prevalence of malocclusion among 12-year-old school-going children.

In the present study, 58.2% of the subjects were in need of orthodontic treatment. A similar study in Travancore population⁴³ reported 53.3% in need of orthodontic treatment. However, studies done by Singh et al,⁴⁴ Amado et al⁴⁵ showed 68.4 and 83.8% in need of orthodontic therapy. This difference could be because the latter studies were done on the higher age-range subjects. Also, since the latter studies are done on subjects in Himachal Pradesh and Kerala, there might be racial differences.

On the contrary, studies done on Japanese population,⁴⁶ Iranian population,⁴⁷, and American population⁴⁸ showed the even higher percentage of malocclusion. The greater percentages of malocclusion from these studies may be due to racial variations, different sample size, genetic predisposition, differences in lifestyle, and variation in growth and facial skeleton.

In the present study, boys had a higher need for orthodontic treatment (60.2%) as compared with girls (53.6%). But this was not statistically significant (p = 0.53,

ur taluks of Mysuru district	Overbite Total Statistical	Boys, n (%) Girls, n (%) Boys, n (%) Girls, n (%) inference	1 (33.3) 2 (66.7) 47 (47.0) 53 (53.0) X ² : 0.76,	(2.1) (3.8) (100) (100) df: 4, p:	0.94	3 (37.5) 5 (62.5) 160 (51.4) 151 (48.6) X ² : 4.20,	(3.3) (100) (100) df: 4,	p: 0.38	10 (76.9) 3 (23.1) 100 (53.8) 86 (46.2) X ² : 8.54,	(10.0) (3.5) (100) (100) df: 4,	p: 0.07	12 (57.1) 9 (42.9) 102 (41.1) 146 (58.9) X ² : 6.97,	(11.8) (6.2) (100) df: 4,	p: 0.07	26 (57.8) 19 (42.2) 409 (48.4) 436 (51.6) X ² : 3.49,	(4.4) (100) (100) df: 4,	p: 0.48
Table 6: Prevalence of various malocclusion traits in relation to gender among participants in four taluks of Mysuru district	Crossbite Displacement	Boys, n (%) Girls, n (%) Boys, n (%) Girls, n (%)	11 (45.8) 13 (54.2) 18 (51.4) 17 (48.6)	(23.4) (24.5) (38.3) (32.1)		10 (71.4) 4 (28.6) 72 (47.7) 79 (52.3)	(6.2) (2.6) (45.0) (52.3)		10 (47.6) 11 (52.4) 40 (60.6) 26 (39.4)	(10.0) (12.8) (40.0) (30.2)		4 (50.0) 4 (50.0) 61 (44.5) 76 (55.5)	(3.9) (2.7) (59.8) (52.1)		35 (52.2) 32 (47.8) 191 (49.1) 198 (50.9)	(8.6) (7.3) (46.7) (45.4)	
Table 6: Prevalence of various ma	teeth Overjet	Taluk name Boys, n (%) Girls, n (%) Boys, n (%) Girls, n (%) Boys, n (%)	2 (66.7) 16 (45.7) 19 (54.3)	(3.8) (34.0) (35.8)		4)	(0.7) (46.2) (41.1)		0 (0) (0) 38 (45.2) 46 (54.8)	(38.0) (53.5)		0 (0) (0) 25 (30.5) 57 (69.5)			3 (42.9) 153 (45.4) 184 (54.6) 35 ((0.7) (37.4) (42.2)	
	Missing teeth	Taluk name Boys, n (%) G	Mysuru 1 (33.3) 2	(2.1) (3		Nanjangud 1 (50.0) 1	(0.6) (0		Hunsur 2 (100) 0			T-Narsipura 0 (0) (0) 0				(1.0) (0	

Table 3 and Graph 1). Similar results were obtained in the studies done by Otuyemi et al,³ Onyeaso and Sanu,⁴⁹ and Onyeaso.⁵⁰ However, this contrasts the finding of Esa et al⁴ on Malaysian children, and Naveen Kumar et al⁵¹ on Davangere children. This difference could be due to variation in the dentofacial morphology for boys and girls globally. Also, there were no statistically significant differences in relation to gender in each taluk.

Awareness about Orthodontic Treatment need in Mysuru district

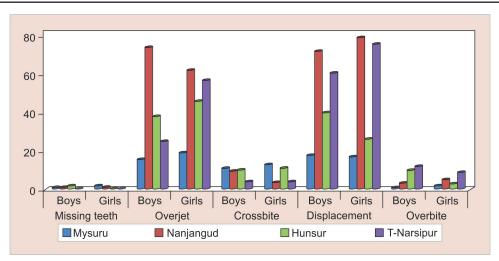
The second objective of this study was to know the perceptive orthodontic treatment need. To assess this, the EC of index of orthodontic treatment need (AC-IOTN) was used. Only 35.6% of the subjects felt that they are in need of orthodontic treatment. This means that the subjects prefer to get orthodontic treatment not because of functional concerns or to prevent the loss of tissues within the oral cavity but because of the consequences of the esthetic impairment caused by malocclusion. The inconsistencies highlighted between the child's perception and normative needs in our study are supported by the findings of de Oliveira and Sheiham⁵² and de Oliveira et al.⁵³ The explanation for this could be that some children have remarkable levels of concerns for minor discrepancy, whereas others are more tolerant of major occlusal problems. The finding of this study is in accordance with the studies done by Al-Sarheed et al,⁵⁴ Kerosuo et al,⁵⁵ Kok et al,⁴¹ and Ghijselings et al,⁵⁶ but contrary to the study done by Onyeaso and Arowojolu,⁵⁷ whose study found a higher percentage of perceptive need among their subjects, i.e., 81.7%. This difference might be because of the inclusion of wide age range of the subjects (12–18 years).

The study found that girls were more aware regarding orthodontic treatment and this was statistically significant (Table 4 and Graph 2). This is in accordance with the study done by Jung.⁵⁸

Agreement between the Orthodontist and the Child and the Frequency and the Types of Malocclusion in Mysuru District

Several studies have indicated that patients overestimate their pretreatment condition more than the clinicians. When the agreement between the orthodontist and the child was checked, there was a weak agreement (kappa coefficient: 0.319, p < 0.001, Table 6) between the orthodontist and the child. This means that the child's self-perception and the orthodontist's perception of the subjects categorized most of the subjects as having mild treatment need (child-determined IOTN-AC, 64.4% mild;





Graph 3: Distribution of various malocclusion traits in relation to gender among participants in four taluks of Mysuru district

orthodontist-determined IOTN-DHC, 41.8% mild). Our results are in agreement with those of Abu Alhaija et al,⁵⁹ who found that students between 13 and 17 years of age were more inclined to rate themselves as having no need of treatment. Kolawole et al⁶⁰ also found that a higher percentage of children perceived their malocclusions on the attractive end of the esthetic scale (92%) while the orthodontist found 37.6% in moderate-to-definite treatment need. This clearly shows that the awareness about the presence of malocclusion is less.

When the measurement of agreement between the orthodontist and the child with respect to gender was checked, there was a statistically significant difference in girls (kappa coefficient: 0.344, p < 0.001, Table 5). The measurement of the agreement was higher in girls compared with boys. Although malocclusion is dependent on gender, when it comes to the understanding between the orthodontist and the child about the disorder, it was evident that girls agreed with the professional judgment compared with boys. This difference might be because girls tend to be more cooperative and understanding. According to Amoda et al,⁴⁵ Cucalon and Smith,⁶¹ girls exhibit a significantly greater level of cooperation with orthodontic treatment. Southard et al⁶² also found that girls were more cooperative when the Millon Adolescent Personality Inventory was applied to the orthodontic patients.

Frequency of Different Types of Malocclusion

In the present study, 58.2% children presented with malocclusion. Distribution of malocclusion in population showed that a maximum number of children, i.e., 46%, presented with displacement, 39.9% presented with increased overjet, 7.9% presented with crossbite, 5.3% presented with increased overbite, and 0.8% presented

with missing teeth. The increased frequency of displacement and overjet in the study population can be explained by this being ascribed to the reduction in the jaw size with evolution and due to the transition of diet from coarse to soft. These results are in accordance with the results of other studies by other researchers.⁶³ Our finding that displacement is the most common feature (46%) contrasts the with that of Siddiqui et al⁶⁴ who found increased overjet to be the most common trait leading to malocclusion. A contributing factor for this difference is that Siddiqui et al⁶⁴ studied orthodontic patients presenting to a clinic. Increased overjet is an obvious sign of malocclusion in one's mouth and patients presenting to clinics will be to some extent aware of their malocclusion status, whereas patients presenting displacement may or may not be aware of their clinical malocclusion. The results of our study are also supported by a study done by Borzabadi-Farahani et al.⁶⁵

There was no statistically significant difference between the type of malocclusion and gender. This is in accordance with the study done by Grand et al,⁶⁶ Nadim et al,⁶⁷ Reddy et al,⁶⁸ Onyeaso,⁶⁹ Kaur et al,⁷⁰ and Lauc.⁷¹

CONCLUSION

The observations recorded from our study are as follows:

Severity of Malocclusion

- Little/no need for orthodontic treatment which may or may not require orthodontic treatment is observed in 41.8% of the subjects with 43.7% in girls and 39.9% in boys.
- Moderate need for orthodontic treatment which requires treatment is observed in 29.2% of the subjects with 27.8% in girls and 30.6% in boys.

• Definite need for orthodontic treatment where treatment is mandatory is observed in 29% of the subjects with 28.5% in girls and 29.6% in boys.

Awareness of Orthodontic treatment

- The awareness about orthodontic treatment need is in 35.6% of the subjects with 32.9% in girls and 38.4% in boys.
- The awareness of little/no need for orthodontic treatment is in 64.4% of the subjects with 67.1% in girls and 61.6% in boys.
- The awareness of moderate need for orthodontic treatment is observed in 22.5% of the subjects with 18.6% in girls and 26.4% in boys.
- The awareness of definite need is observed in 13.1% of the subjects with 14.3% in girls and 12% in boys.
- There is a lack of agreement between the orthodontist and the child which indicates that the awareness about the malocclusion and its treatment is lacking in the society.

Frequency of Malocclusion

The malocclusion parameters as recorded by the modified version of IOTN is as follows:

- Missing teeth is observed in 0.8% of the subjects.
- Overjet is observed in 39.9% of the subjects.
- Crossbite is observed in 7.9% of the subjects.
- Displacement is observed in 46% of the subjects.
- Overbite is observed in 5.3% of the subjects.

Limitations of the Study

- Children other than 12 years of age were not included.
- Awareness of the parent toward orthodontic treatment is not included.
- It is only an observational study and no intervention is done.

REFERENCES

- 1. National Institute of Dental and Craniofacial Research. Chapter 1: the meaning of oral health. Rockville (MD): NIH; 2000. [cited 2000 Jul]. Available from: www.nidcr.nih.gov.
- 2. Winslow CE. The untilled field of public health. Mod Med 1920;2:183-191.
- 3. Otuyemi OD, Ogunyinka A, Dosumu O, Cons NC, Jenny J. Malocclusion and orthodontic treatment need of secondary school students in Nigeria according to the Dental Aesthetic Index (DAI). Int Dent J 1999 Aug;49(4):203-210.
- Esa R, Razak IA, Allister JH. Epidemiology of malocclusion and orthodontic treatment need of 12-13-year-old Malaysian schoolchildren. Community Dental Health 2001 Mar;18(1): 31-36.
- 5. Baca-Garcia A, Bravo M, Baca P, Baca A, Junco P. Malocclusion and orthodontic treatment need in a group of Spanish

adolescents using dental aesthetic index. Int Dent J 2004 Jun;54(3):138-142.

- Hassan R, Rahimah AK Occlusion, malocclusion and method of measurements—an overview. Arch Orofac Sci 2007 Jan;2: 3-9.
- 7. Agarwal SS, Jayan B, Chopra SS. An overview of malocclusion in India. J Dent Health Oral Disord Ther 2015 Dec;3(3):1-4.
- Chauhan D, Sachdev V, Chauhan T, Gupta KK. A study of malocclusion and orthodontic treatment needs according to dental aesthetic index among school children of a hilly state of India. J Int Soc Prev Community Dent 2013 Jan;3(1):32-37.
- 9. Pruthi N, Sogi GM, Fotedar S. Malocclusion and deleterious oral habits in a north Indian adolescent population: a correlational study. Eur J Gen Dent 2013 Aug;2(3):257-263.
- 10. Trehan M, Chugh VK, Sharma S. Prevalence of malocclusion in Jaipur, India. Int J Clin Pediatr Dent 2009 Jan;2(1):23-25.
- Dhar V, Jain A, Van Dyke TE, Kohli A. Prevalence of gingival diseases, malocclusion and fluorosis in school-going children of rural areas in Udaipur district. J Indian Soc Pedod Prev Dent 2007 Apr-Jun;25(2):103-105.
- Muppa R, Bhupathiraju P, Duddu MK, Dandempally A, Karre DL. Prevalence and determinant factors of malocclusion in population with special needs in South India. J Indian Soc Pedod Prev Dent 2013 Apr-Jun;31(2):87-90.
- Suma S, Chandra Shekar BR, Manjunath BC. Assessment of malocclusion status in relation to area of residence among 15 year old school children using Dental Aesthetic Index. Int J Dent Clin 2011 Apr-Jun;3(2):14-17.
- Jacob PP, Mathew CT. Occlusal pattern study of school children (12-15 years) of Trivandrum city. J Indian Orthod Assoc 1969 Oct;41(10):271-274.
- 15. Kannapan JG. Comparison of oral diseases of school children in Madras, India. J Indian Dent Assoc 1980;52:271-273.
- 16. Radha Krishna G, Saritha V, Suryaprakash VN. A study to determine the prevalence of malocclusion in primary dentition in suburban population in Chennai. Orthod Cyber J 2013;5: 1-19.
- 17. Joseph John S, Dhinaha PS. Prevalence of malocclusion and treatment needs of 12 year old school children, Chennai using the dental aesthetic index (DAI). J Pierre Fauchard Acad 2011 Jan;25(1):14-21.
- Kharbanda OP, Sidhu SS, Sundaram KR, Shukla DK. Oral habits in school going children of Delhi: a prevalence study. J Indian Soc Pedo Prev Dent 2003 Sep;21(3):120-124.
- Jalili VP, Sidhu SS, Kharhanda OP. Status of malocclusion in Tribal children of Mandu (Central India). J Indian Orthod Soc 1993 Apr;24(2):41-46.
- 20. Guaba K, Ashima G, Tewari A, Utreja A. Prevalence of malocclusion and abnormal oral habits in North Indian rural children. J Indian Soc Pedod Prev Dent 1998 Mar;16(1):26-30.
- Singh AA, Singh B, Kharhancda OP, Shukla DK, Goswami K, Gupta S. Malocclusion and its traits in rural school children from Haryana. J Indian Orthod Soc 1998 Jul-Sep;31(3): 76-80.
- 22. Corruccini RS, Flander LB, Kaul SS. Mouth breathing, occlusion and modernisation in a North Indian population. An epidemiological study. Angle Orthod 1985 Jul;55(3):190-196.
- 23. Singh SP, Utreja A, Chawla HS. Distribution of malocclusion types among thumb suckers seeking orthodontic treatment. J Indian Soc Pedod Prev Dent 2008 Dec;26(Suppl 3):S114-S117.
- 24. Ashok Kumar D, Varghese RK, Chaturvedi SS, Agrawal A, Fating C, Makkad RS. Prevalence of malocclusion among



Orthodontic Treatment Needs of 12-year-old School-going Children

children and adolescents residing in orphanages of Bilaspur, Chattishgarh, India. J Adv Oral Res 2012 Sep-Dec;3(3): 21-28.

- 25. Shetty RM, Shetty M, Shetty NS, Reddy H, Shetty S, Agrawal A. Oral habits in children of Rajnandgaon, Chhattisgarh, India—a prevalence study. Int J Public Health Dent 2013 Jan-Jun;4(1):1-7.
- 26. Singh M, Saini A, Saimbi CS, Bajpai AK. Prevalence of dental diseases in 5 to 14 years-old school children in rural areas of the Barabanki district, Uttar Pradesh, India. Indian J Dent Res 2011 May-Jun;22(3):396-399.
- 27. Katiyar R, Singh GK, Mehrotra D, Singh A. Surgical-orthodontic treatment of a skeletal class III malocclusion. Natl J Maxillofac Surg 2010 Jul;1(2):143-149.
- Lew KK, Foong WC. Horizontal skeletal typing in an ethnic Chinese population with true class III malocclusion. Br J Orthod 1993 Feb;20(1):19-23.
- 29. Shaikh HS, Desai DH. Varieties of malocclusion among orthodontic patients. J Ind Dent Ass 1966 Jul;38(7):201-203.
- Nainani JT, Sugandh R. Prevalence of malocclusion in school children of Nagpur Rural Region—an epidemiological study. JIDA 2011;5(8):865-867.
- 31. Joshi MR, Makhija PG. Some observation on spacing in normal deciduous dentition of 100 Indian children from Gujarat. Br J Orthod 1984 Apr;11(2):75-79.
- 32. Dinesh RB, Arnitha HM, Munshi AK. Malocclusion and orthodontic treatment need of handicapped individuals in South Canara, India. Int Dent J 2003 Feb;53(1):13-18.
- 33. Shivakumar KM, Chandu GN, Subba Reddy VV, Shafiulla MD. Prevalence of malocclusion and orthodontic treatment needs among middle and high school children of Davangere City, India by using Dental Aesthetic Index. J Indian Soc Pedod Prev Dent 2009 Oct-Dec;27(4):211-218.
- Prasad AR, Savadi SC. Epidemiology of malocclusion: a report of a survey conducted in Bangalore. J Indian Orthod Soc 1971 Jan;3:43-55.
- Phaphe S, Kallur R, Vaz A, Gajapurada J, Raddy S, Mattigatti S. To determine the prevalence rate of malocclusion among 12 to 14-year-old schoolchildren of Urban Indian population (Bagalkot). J Contemp Dent Pract 2012 May-Jun;13(3):316-321.
- 36. Siddegowda R, Rani MS. Assessment of malocclusion in school children of Karnataka state between the age groups of 10-12 years and 13-16 years. A cross-sectional descriptive survey. IOSR J Dent Med Sci 2013 Nov-Dec;11(3):6-12.
- Premkumar, S. Graber: incidence and recognition of malocclusion. In: Premkumar S, editor. Graber's textbook of orthodontics: basic principles and practice. India: Elsevier; 2009; pp. 155-200.
- Brook PH, Shaw WC. The development of an index for orthodontic treatment priority. Eur J Orthod 1989 Aug;11(3): 309-320.
- 39. Peter E, Valoathan A. IOTN and PAR index: comparison and uses. J Indian Orthod Soc 1997 Jun;30:85-89.
- Richmond S, Shaw WC, Stephens CD, Webb WG, Roberts CT, Andrews M. Orthodontics in the general dental service of England and Wales: a critical assessment of standards. Br Dent J 1993 May;174(9):315-329.
- 41. Kok YV, Mageson P, Harradine NW, Sprod AJ. Comparing a quality of life measure and the Aesthetic component of the index of orthodontic treatment need (IOTN) in assessing orthodontic treatment need and concern. J Orthod 2004 Dec;31(4):312-318.

- 42. Reddy S, John J, Sarvanan S, Arumugham IM. Normative and perceived orthodontic needs among 12 year old school children in Chennai, India—a comparative study. Appl Tech Innov 2010 Nov;3(3):40-47.
- 43. Roopesh R, Manoj KM, Sidharthan B, Manjusha KK. Evaluation of prevalence and severity of malocclusion in South Travancore population. J Int Oral Health 2015 Jul;7(7):94-97.
- 44. Singh S, Sharma A, Sandhu N, Mehta K. The prevalence of malocclusion and orthodontic treatment needs in school going children of Nalagarh, Himachal Pradesh, India. Indian J Dent Res 2016 May-Jun;27(3):317-322.
- 45. Amado JN, Sierraa AM, Gallon A, Alvarez C, Baccettic T. Relationship between personality traits and cooperation of adolescent orthodontic patients. Angle Orthod 2008 Jul;78(4):688-691.
- 46. Ansai T, Miyazaki H, Katoh Y, Yamashita Y, Takehara T, Jenny J, Cons NC. Prevalence of malocclusion in high school students in Japan according to the dental aesthetic index. Comm Dent Oral Epidemiolol 1993 Oct;21(5):303-305.
- 47. Danaei SM, Amirrad F, Salehi P. Orthodontic treatment needs of 12-15 year old students in Shiraz, Islamic Republic of Iran. East Mediterr Health J 2007 Mar-Apr;13(2):326-334.
- Onyeaso CO, BeGole EA, Orthodontic treatment need in an accredited orthodontic centre in North America: a pilot study. J Contemp Dent Pract 2006 May;7(2):87-94.
- 49. Onyeaso CO, Sanu OO. Perception of personal dental appearance in Nigeria adolescents. Am J Orthod Dentofac Orthop 2005 Jun;127(6):700-706.
- 50. Onyeaso CO. Orthodontic concern of parents compared with orthodontic treatment need assessed by Dental Aesthetic Index (DAI) in Ibaden, Nigeria. Odontostomatol Trop 2003 Mar;26(101):13-20.
- 51. Naveen Kumar B, Mohapatra A, Ramesh N, Ravishankar TL. Prevalence of malocclusion and orthodontic treatment need among 12-15 years old school children in Davangere, Karnataka, India. Pak Oral Dent J 2010;30(1):181-185.
- 52. de Oliveira CM, Sheiham A. The relationship between normative orthodontic treatment need and oral health-related quality of life. Community Dent Oral Epidemiol 2003 Dec;31(6):426-436.
- 53. de Oliveira CM, Sheiham A, Tsakos G, O'Brien KD. Oral health related quality of life and the IOTN index as predictors of children's perceived needs and acceptance for orthodontic treatment. Br Dent J 2008 Apr;204(7):1-5.
- 54. Al-Sarheed M, Bedi R, Hunt NP. Orthodontic treatment need and self perception of 11-16 year old Saudi Arabian children with a sensory impairment attending special schools. J Orthod 2003 Mar;30(1):39-44.
- 55. Kerosuo H, Al Enezi S, Kerosuo E, Abdulkarim E. Association between normative and self perceived orthodontic treatment need among Arab high school students. Am J Orthod Dentofacial Orthop 2004 Mar;125(3):373-378.
- Ghijselings I, Brosens V, Williams G, Fieuws S, Clijmans M, Lemiere J. Normative and self-perceived orthodontic treatment need in 11- to 16-year-old children. Eur J Orthod 2014 Apr;36(2):179-185.
- 57. Onyeaso CO, Arowojolu MO. Perceived, desired and normatively determined treatment need among orthodontically untreated Nigerian adolescents. West Afr J Med 2003 Jan-Mar;22(1):5-9.
- Jung MH. Quality of life and self-esteem of female orthognathic surgery patients. J Oral Maxillofac Surg 2016 Jun;74(6):1240.e1-1240.e7.

- 59. Abu Alhaija ES, Al-Nimri KS, Al-Khateeb SN. Self perception of malocclusion among Jordanian school children. Eur J Orthod 2005 Jun;27(3):292-295.
- 60. Kolawole KA, Otuyemi DE, Jebode SO, Unweni AA. Awareness for malocclusion and desire for orthodontic treatment need in 11-14year old Nigerian school and their parents. Aust Orthod J 2008 May;24(1):21-25.
- 61. Cucalon A 3rd, Smith RJ. Relationship between by adolescent orthodontics patients and performance on psychological tests. Angle Orthod 1990 Summer;60(2):107-114.
- 62. Southard KA, Tolley EA, Arheart KL, Hackett-Renner CA, Southard TE. Application of the Millon Adolescent Personality Inventory in evaluating orthodontic compliance. Am J Orthod Dentofacial Orthop 1991 Dec;100(6):553-561.
- 63. Kharbanda OP. What is the prevalence of malocclusion in India? Do we know orthodontic treatment needs of our country. J Indian Orthod Soc 1999 Apr-Jun;32(2):33-41.
- 64. Siddiqui TA, Shaikh A, Fida M. Agreement between orthodontist and patient perception using Index of Orthodontic Treatment Need. Saudi Dent J 2014 Oct;26(4):156-165.
- 65. Borzabadi-Farahani A, Borzabadi-Farahani A, Eslamipour F. Orthodontic treatment needs in an urban Iranian population

in epidemiological study of 11-14 years old children. Eur J Paediatr Dent 2009 Jun;10(2):69-74.

- Grando G, Young AA, Vedovello Filho M, Vedovello SA, Ramirez-Yañez GO. Prevalence of malocclusions in a young Brazilian population. Int J Orthod Milwaukee 2008 Summer;19(2):13-16.
- Nadim R, Aslam K, Rizwan S. Frequency of malocclusion among 12 -15 years old school children in three sectors of Karachi. Pak Oral Dent J 2014 Sep;34(3):510-514.
- Reddy ER, Manjula M, Sreelakshmi N, Rani ST, Aduri R, Patil BD. Prevalence of malocclusion among 6 to 10 year old Nalgonda school children. J Int Oral Health 2013 Dec;5(6): 49-54.
- 69. Onyeaso CO. Prevalence of malocclusion among adolescents in Ibadan, Nigeria. Am J Orthod Dentofacial Orthop 2004 Nov;126(5):604-607.
- Kaur H, Pavithra US, Abraham R. Prevalence of malocclusion among adolescents in South Indian population. J Int Soc Prev Community Dent 2013 Jul-Dec;3(2):97-102.
- Lauc T. Orofacial analysis on the Adriatic islands: an epidemiological study of malocclusions on Hvar Island. Eur J Orthod 2003 Jun;25(3):273-278.