

# 

**Citation:** Osakunor DNM, Sengeh DM, Mutapi F (2018) Coinfections and comorbidities in African health systems: At the interface of infectious and noninfectious diseases. PLoS Negl Trop Dis 12(9): e0006711. https://doi.org/10.1371/journal. pntd.0006711

**Editor:** Andréa Gazzinelli, Universidade Federal de Minas Gerais, BRAZIL

Published: September 20, 2018

**Copyright:** © 2018 Osakunor et al. This is an open access article distributed under the terms of the Creative Commons Attribution License, which permits unrestricted use, distribution, and reproduction in any medium, provided the original author and source are credited.

**Funding:** Our research is supported by the Thrasher Research Fund 12440, Wellcome Trust 108061/Z/15/Z, Oak Foundation, and the British Academy EC170137. Our research is commissioned by the National Institute for Health Research, using Official Development Assistance (ODA) funding 16/136/33. DNMO is supported by the Darwin Trust of Edinburgh. The views expressed in this publication are those of the authors and not necessarily those of the NHS, the National Institute of Health Research, or the Department of Health. The funders had no role in study design, data collection and analysis, decision to publish, or preparation of the manuscript. REVIEW

# Coinfections and comorbidities in African health systems: At the interface of infectious and noninfectious diseases

#### Derick Nii Mensah Osakunor<sup>1</sup>\*, David Moinina Sengeh<sup>2</sup>, Francisca Mutapi<sup>1,3</sup>

1 Centre for Infection, Immunity and Evolution, Institute of Immunology and Infection Research, University of Edinburgh, Ashworth Laboratories, Edinburgh, United Kingdom, **2** International Business Machines Research Africa, Johannesburg, South Africa, **3** National Institute for Health Research, Global Health Research Unit Tackling Infections to Benefit Africa, University of Edinburgh, Ashworth Laboratories, Edinburgh, United Kingdom

\* d.osakunor@ed.ac.uk

# Abstract

There is a disease epidemiological transition occurring in Africa, with increasing incidence of noninfectious diseases, superimposed on a health system historically geared more toward the management of communicable diseases. The persistence and sometimes emergence of new pathogens allows for the occurrence of coinfections and comorbidities due to both infectious and noninfectious diseases. There is therefore a need to rethink and restructure African health systems to successfully address this transition. The historical focus of more health resources on infectious diseases requires revision. We hypothesise that the growing burden of noninfectious diseases may be linked directly and indirectly to or further exacerbated by the existence of neglected tropical diseases (NTDs) and other infectious diseases within the population. Herein, we discuss the health burden of coinfections and comorbidities and the challenges to implementing effective and sustainable healthcare in Africa. We also discuss how existing NTD and infectious disease intervention programs in Africa can be leveraged for noninfectious disease intervention. Furthermore, we explore the potential for new technologies—including artificial intelligence and multiplex approaches—for diagnosis and management of chronic diseases for improved health provision in Africa.

# Introduction

The top 10 diseases that account for the most disability-adjusted life years (DALYs) and cause of death in Africa include both infectious and noninfectious diseases, with the amount of DALYs contributed by noninfectious diseases almost catching up to those of infectious diseases [1]. What these data do not indicate is the level of comorbidity within the population, a reflection predominantly of the vertical management of diseases in African countries and a legacy of the historical focus on communicable diseases. In particular, when reporting causes of death, the contribution of comorbidities arising from infectious and noninfectious diseases is not reported. Population studies indicate that several tropical infectious diseases show common epidemiological patterns with age and share risk factors, including poor sanitation and

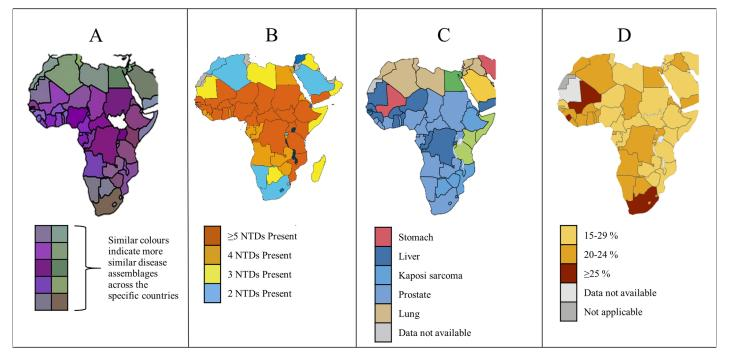
**Competing interests:** DMS is employed by IBM Research - Africa (<u>http://www.research.ibm.com/</u>). The authors declare no other competing interests exist.

lack of safe water [2]. Environmental and socioeconomic factors contribute to the coexistence of these pathogens in the same individual and cause concomitant morbidity [2].

Infectious disease co-occurrence exhibits distinct spatial patterns [3]. This co-occurrence, so-called pathogeographic patterns (Fig 1), observed in sub-Saharan Africa (SSA), overlaps with the distribution of neglected tropical diseases (NTDs) [4] and cancers, directly linked to infections (Fig 1). These NTDs include bacterial, parasitic, protozoal, and viral infections, as per the World Health Organisation (WHO) NTD list from the 10th meeting of the WHO Strategic and Technical Advisory Group for NTDs in 2017 (http://www.who.int/neglected\_diseases/diseases/en/), with the most common NTDs being helminth parasites [4]. Helminths have been implicated in several noninfectious diseases including endomyocardial fibrosis [5], hypertension [6, 7], iron deficiency anaemia [8], and cancer [9].

In a recent pilot study, we evaluated a multiplex immunoglobulin (Ig) M and IgG antibody response fingerprinting platform for determining exposure history to pathogens using serum from a Zimbabwean population. Initial analysis showed evidence of recent exposure (IgM) to an array of infections (Fig 2). This platform also allowed the detection of responses to childhood vaccinations, as indicated by the high titres of responses against poliovirus in the child compared to the adolescent and adult. Although this exposure history requires further validation through other diagnostic methods, including parasitology and molecular approaches, it gives an indication of potential coinfections, as already described by others [3, 4].

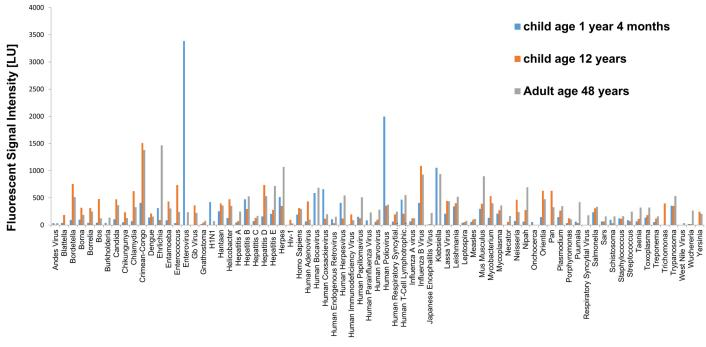
In addition to diseases arising from infectious pathogens, there is also an increase in chronic noninfectious diseases, including high blood pressure, cardiovascular diseases, diabetes, and cancer. Direct and indirect interactions between infectious and noninfectious diseases have been poorly studied, particularly in African settings. For instance, there are now

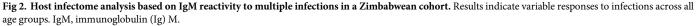


**Fig 1.** Adapted maps of Africa showing the overlap of neglected tropical diseases (NTDs), infectious, and noninfectious diseases. The figure shows (A) pathogeographic patterns of 187 global human infectious diseases [3], (B) patterns of the six most common neglected tropical diseases [4], (C) burden of the most frequently diagnosed cancer among males [10], and (D) probability of dying from the four main noninfectious diseases between the ages of 30 and 70 years [11]. Infectious diseases show distinct spatial patterns (A), which overlap with the most common neglected tropical diseases (B), commonly diagnosed cancers (C), and the mortality rates from major noninfectious diseases including cardiovascular diseases, cancer, chronic respiratory diseases, and diabetes (D).

https://doi.org/10.1371/journal.pntd.0006711.g001

## PLOS | NEGLECTED TROPICAL DISEASES





https://doi.org/10.1371/journal.pntd.0006711.g002

suggestions that mental illness may be an inflammatory disease [12, 13], but the sources of inflammation and their relative contribution to mental illness have yet to be determined. Aetiological and mechanistic experimental studies suggest that NTDs, including parasitic infections, may contribute to this inflammation [14]. For example, helminth infection during pregnancy has been suggested to impair neurocognitive development in infants [15], but mechanistic studies have yet to be conducted. Apart from well-known infections, such as human immunodeficiency virus (HIV) and human papilloma virus (HPV) that are risk factors for some cancers [16, 17], there is increasing evidence that inflammation from infectious pathogens contributes to the aetiology of diabetes and coronary artery disease [18, 19].

With increasing coinfections and comorbidities, there is a need to investigate aetiological links between these two groups of diseases (infectious and noninfectious), and to invest in horizontal health systems approaches and training of healthcare workers to manage multiple and chronic conditions. In this review, we hypothesise that the growing burden of noninfectious diseases may be linked directly/indirectly, or further compounded by the existence of NTDs and other infectious diseases. We explore the challenges/barriers to implementing effective and consistent healthcare in SSA in the face of the observed disease trends. We discuss how existing NTDs and other infectious disease intervention programmes and infrastructure can be leveraged for noninfectious disease intervention, diagnosis, and long-term management of diseases, for improved health provision in Africa.

#### Methodology

A literature review was conducted using electronic databases, including Pubmed/Medline, Google Scholar, and WHO (<u>http://www.who.int</u>). For the entire review, we searched for research articles with keywords relevant to each section of the review. We analysed all articles published and included those relevant to the scope of this review. A systematic review of literature (PubMed) was done to determine the impact of coinfections in Africa. Search terms for the systematic review were (a) [(Co-infection\* OR Coinfection\*) AND (Co-morbid\* OR Comorbid\*) AND (Africa) AND (Health impact\*)] (b) [(Co-infection\* OR Coinfection\*) AND (Co-morbid\* OR Comorbid\*) AND (Africa) AND (Africa) AND (Health impact\*) AND Helminth\*)]. Selection criteria included human studies, original articles, studies that relate coinfection or comorbidity to a secondary health impact, and articles published in the last 10 years as at January 2018.

# Health impact of coinfections

The outcome of coinfections can be asymptomatic, symptomatic, and sometimes fatal. While there are studies—predominantly in experimental models—suggesting the health benefits of infection, e.g., with helminth infections as described through the hygiene hypothesis [20], there are few studies from human populations. These experimental studies may be informative at the mechanistic level, but their phenotypic and thus clinical relevance in humans requires careful and well-designed studies. Animal models of natural infection bridge the gap between experimental and human studies, and these indicate that coinfections can influence population-level disease and mortality patterns, which ultimately influence interventions. For example, a study in African cattle showed that concurrent infection of *Theileria parva* with less pathogenic species of *Theileria* resulted in a reduction in *T. parva*-associated mortality [21]. Nonetheless, parasite coinfections in a cattle study showed antagonistic effects that compromised the health of cattle [22].

In human populations, detrimental effects of coinfections have been reported. Polyparasitic infections in Africa have been associated with a higher tendency for wasting, splenomegaly, and anaemia [23]. As shown in Table 1, a systematic review of literature on the health impacts of coinfections in the SSA region suggests the apparent lack of adequate research evidence on the subject matter. The impact of coinfections on health will become more evident as more holistic approaches are taken to studying the health of the host rather than focusing on just pairs of parasite–host relationships or on the interaction and impact of two infections (predominantly HIV and another disease) as has been the predominant practice.

# **Epidemiology in transition**

#### From acute/episodic diseases to chronic conditions

In addition to communicable diseases, there is an increasing burden of noninfectious diseases such as hypertension, stroke, cancer, and diabetes in the SSA region. This concurrent health challenge is compounded by the lack of marked progress in the control of infection and malnutrition, if at all [42, 43]. The insurgence of noninfectious diseases is a "time bomb" for Africa, with the region expected to record the world's largest increase in noninfectious disease deaths by 2030 [44]. Already, countries in northern and southern Africa account for more than three quarters and close to a half of all deaths to noninfectious diseases, respectively [45].

HIV is now a chronic infection; increased access to antiretroviral therapy (ART) has substantially improved health and reduced the risk of HIV transmission, increasing the life expectancy of HIV patients to one close to that of uninfected populations [46]. Thus, there is an increasing number of over 50-year-old patients living with chronic HIV, and the impact of HIV and ageing on the acquisition of noninfectious diseases like diabetes become key [46], requiring long-term management and care.

Lymphatic filariasis and onchocerciasis pose a serious public health problem in Africa, causing long-term chronic infection with permanent and long-term disability [47]. In human filariasis infections, coinfections with other infectious diseases is common and can affect

Year	Source	Disease dynamics	Health impacts
2007	Hoffmann and Thio 2007 [24]	Hepatitis B virus–HIV	Liver enzyme alterations, reducing antiretroviral tolerance and increasing its toxic effects. Blunt immune recovery from antiretroviral therapy.
2009	Hadley and Naude 2009 [25]	HIV-Tuberculosis-Malignant tumours	Increased mortality.
	Degarege, Animut et al., 2009 [26]	Malaria-Soil-transmitted helminths	Impact on malaria severity, although small.
2010	lsa, Gwamzhi et al., 2010 [27]	Hepatitis B and C viruses-HIV/AIDS	Impact on causing hepatotoxicity.
	Sangweme, Midzi et al., 2010 [ <u>28]</u>	Schistosomiasis-Malaria	Higher peripheral blood malaria parasite density, promoting transmission.
	Modjarrad and Vermund 2010 [29]	HIV-Tuberculosis-Syphilis	Tuberculosis and syphilis may increase HIV viral load, increasing disease progression.
2012	Ntusi, Badri et al., 2012 [ <u>30]</u>	Acinetobacter baumannii-HIV/AIDS	Increased mortality.
	Faurholt-Jepsen, Range et al., 2012 [ <u>31</u> ]	Tuberculosis-Diabetes	Poor treatment outcomes including delayed recovery of body mass and haemoglobin levels, hence poor recovery from disease.
	Webb, Barrett et al., 2012 [32]	Chronic myeloid leukaemia-HIV	Poor cytogenic response to leukaemia treatment.
	van den Bogaart, Berkhout et al., 2012 [ <u>33</u> ]	Visceral leishmaniasis-Malaria	Early detection results in good prognosis, but patients stand a high risk of severe symptoms of leishmaniasis.
2013	Ladep, Agbaji et al., 2013 [ <u>34]</u>	Hepatitis B virus–HIV	Reduced survival. With the appropriate treatment Tenofovir, this impact may be annulled
	Taye, Alemayehu et al., 2013 [35]	Podoconiosis-Soil-transmitted helminths	Increased blood losses/anaemia.
2014	Baldassarre, Mdodo et al., 2014 [36]	HIV/AIDS-Cryptococcal meningitis	Increased mortality.
	Knight, Muloiwa et al., 2014 [37]	HIV-Stevens Johnson syndrome-Toxic epidermal necrolysis	Increased risk of systemic bacterial infection and mortality.
	Biraro, Egesa et al., 2014 [38]	Helminths, malaria, or HIV coinfection in household contacts of Tuberculosis patients	No evidence of increased risk to latent Tuberculosis. Th1 cytokine responses in those with prior BCG vaccination was reduced.
	Degarege, Animut et al., 2014 [39]	Malaria–Helminths	Undernutrition; severity is comparable to those with single infections.
2015	Umanah, Ncayiyana et al., 2015 [40]	HIV-Tuberculosis	Treatment failures and increased mortality.
2017	Morawski, Yunus et al., 2017 [41]	HIV-Hookworm	Decreased CD4 <sup>+</sup> T cell counts during antiretroviral therapy.

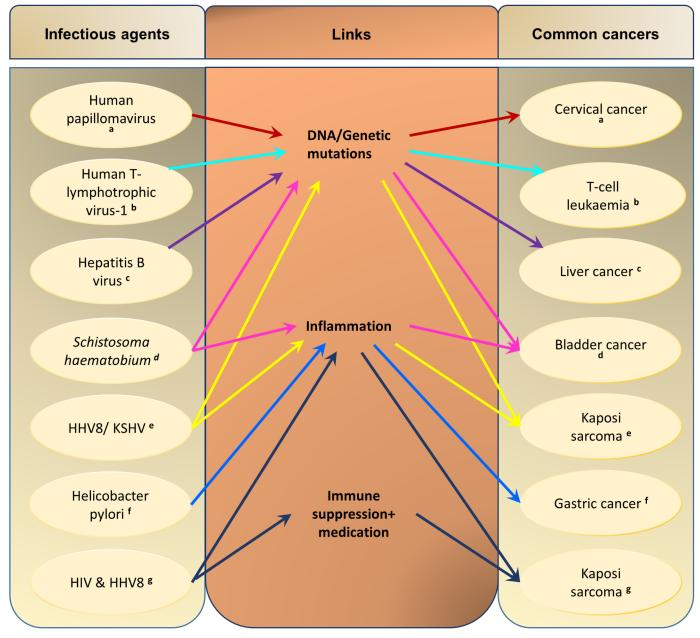
#### Table 1. Summary of publications on health impacts of coinfections in Africa within the last 10 years.

Systematic review of literature (PubMed); electronic search terms were (a) [(Co-infection\* OR Coinfection\*) AND (Co-morbid\* OR Comorbid\*) AND (Africa) AND (Health impact\*)] (b) [(Co-infection\* OR Coinfection\*) AND (Co-morbid\* OR Comorbid\*) AND (Africa) AND (Health impact\*) AND Helminth\*)]. Selection criteria: human studies, original articles, and studies that relate coinfection or comorbidity to a secondary health impact published in the last 10 years. **Abbreviations:** AIDS, acquired immune deficiency syndrome; BCG, Bacillus Calmette–Guérin; CD4<sup>+</sup>, cluster of differentiation 4.

https://doi.org/10.1371/journal.pntd.0006711.t001

protective immune responses for infections like malaria and tuberculosis (TB) [48]. Chronic long-term management of filarial infections thus become a very important component of healthcare. This is crucial, especially to prevent secondary infections that may worsen late-stage diseases.

While there are many risk factors associated with the growing number of cancers in Africa, infectious diseases play a significant role (Fig 3). About a third of new cancers in Africa are due to viral, bacterial, or parasitic infections [49]. The implication of this increasing comorbidity of cancer and infectious diseases in Africa means that disease screening, diagnosis, treatment, and care need to be revised to determine potential multiple interventions.



**Fig 3. Summary of infections and the types of cancers they cause, via direct or indirect links.** Each coloured line/alphabet represents a pathological pattern. Information adapted from <sup>a</sup>Crosbie, Einstein, and colleagues, 2013 [16]; <sup>b</sup>Ahmadi Ghezeldasht, Shirdel, and colleagues, 2013 [55]; <sup>c</sup>Marra, Sordelli, and colleagues, 2011 [56]; <sup>d</sup>Mostafa, Sheweita, and colleagues, 1999 [57]; <sup>e</sup>Dittmer and Damania, 2016 [58]; <sup>f</sup>Polk and Peek, 2010 [59]; and <sup>g</sup>Bower, Nelson, and colleagues, 2005 [17]. HHV8, human herpes virus 8; KSHV, Kaposi sarcoma-associated herpesvirus; HIV, human immunodeficiency virus.

https://doi.org/10.1371/journal.pntd.0006711.g003

Developing countries bear over 80% of the global cardiovascular disease burden [50]. At the same time, although previously rare, diabetes has emerged as an important noninfectious disease in SSA [51]. Such metabolic diseases are currently affecting individuals at a much younger age than when compared to developed countries [52]. While individualised approaches to preventing nutritional and metabolic disease can be effective in developed countries, they are not affordable or feasible for the poorer population in low-income countries.

Therefore, societal approaches such as those that have been used in public health educational/ awareness campaigns for infectious diseases, notably HIV, will have to be implemented.

The socioeconomic and cultural environment around this current epidemiologic situation in SSA differs from that in most Western countries. In SSA, noninfectious diseases were not anticipated, were accompanied by cultural misconceptions, and have historically received less attention and health budget allocation compared to communicable diseases [53]. Chronic diseases will require long-term management, incurring a cost for both the individual and an already overburdened healthcare system. However, healthcare systems in SSA are designed to provide more acute care, and many are ill-equipped to provide long-term care for chronic conditions, as exemplified in Tanzania [54].

#### Problems arising from coinfection and comorbidity

**The healthcare system.** Despite some differences among health systems across Africa, these exhibit some similar structural and organisational formats. <u>Table 2</u> summarises the general nature and challenges associated with national health systems across Africa by using model countries in different regions of the continent.

The coexistence of multiple infectious and noninfectious diseases, characterised by multiple comorbidities, presents unique problems for healthcare delivery in SSA. From the simulated

Table 2	Health systems in	Africa: Structure and	challenges.
---------	-------------------	-----------------------	-------------

Region	Model country	System structure	Challenges	Source
Anglophone	Tanzania	Bottom-up approach. Village health services for remote areas at level 1. Level 2 consists of dispensary services for localities with larger populations. Level 3 offers services to even larger populations, up to 50,000 people.	Lack of access for the poor due to the copayment system, insurance requirements, and the insurgence of private physician practices. Absenteeism, low morale, inadequate qualified work force, lack of equipment and supplies. Centralisation at the high level of care.	[63, 64]
	Kenya	Well organised and pyramidal, with dispensaries, health centres, subdistrict hospitals/private clinics, provincial and national hospitals.	Recurrent strikes by doctors, problems with financing health systems, high cost of health services, HIV/AIDS and malaria alone consumes the greatest part of resources.	[ <u>65</u> ]
	Uganda	Village health teams and community medicine distributors at level 1. Higher up is the health centre II in parishes, health centre III in sub-country, health centre IV, the regional referral hospitals, and three national referral and teaching hospitals.	Village volunteers can be unreliable, lower levels are quick to refer cases. Inadequate infrastructure, inequity in health services, lack of sustenance, low remuneration for staff, paucity of specialised physicians, poor training, high rates of staff layoffs. Poor data collection and utilisation.	[66]
Francophone	Cote d'Ivoire	Follows the 1996 health system organisation with three-tier pyramidal structure. Level 1: health, urban medical, school and university health centres. Level 2: general, regional and specialised hospitals. Level 3: specialised health institutes.	Low level of qualified personnel (one doctor per 10,000). High cost of universal healthcare led to its abandonment, hence lots of out of pocket care.	[63]
	Senegal	Similar structure to that of Cote d'Ivoire. Pyramidal with three levels. Central level: Ministry of Health. Regional level: local health systems. Peripheral level: health districts.	Disparities in distribution of facilities across the country. Sustained by government budget and relies a lot on donor support. Inadequate workforce, inadequate training, poor infrastructure and communication machinery. Social and religious barriers with disparities in quality of care.	[63]
Lusophone	Angola	Has three levels. Primary level: referral health centres or district hospitals, health posts. Secondary care: specialised facilities and general hospitals. Tertiary care: specialised health facilities and central hospitals	Lack of proper remunerations, inadequate allocation of resources by leadership, lack of decentralisation, persistent shortage of essential drugs, lack of data collection and availability.	[67]
	Mozambique	Has four levels. Primary level: health posts (the least equipped) and health centres. Secondary level: rural hospitals and urban hospitals. Tertiary level: five general and seven provincial and district hospitals. Quaternary level: three central hospitals.	Shortage of qualified staff to brain drain, and the system has some of the lowest salaries in Africa. Over reliance on foreign donor support makes it unsustainable. Poor infrastructure and absence of diagnostic tools. Inequitable distribution of health facilities.	[ <u>68</u> ]
Hispanophone	Equatorial Guinea	Similar structure to that of other countries with a national Ministry of health, Tertiary, Secondary, and Primary healthcare facilities.	Poor leadership and governance, low health financing (93.5% of health cost is out of pocket). Poor service delivery, lack of skilled physicians, and poor management of medical resources. Lack of available health data countrywide.	[69]

https://doi.org/10.1371/journal.pntd.0006711.t002

global economic output losses of US\$47 trillion from noninfectious diseases over the next few decades [60], low- and middle-income countries are unlikely to be equipped to bear most of this burden. Lessons from chronic HIV management suggest that identifying infected individuals, creating access to therapy, and addressing the multiple complications associated with long-term care requires a well-resourced healthcare system [61]. African health systems are geared toward a more episodic regime of healthcare, without capacity to absorb more patients into chronic disease care in an efficient, affordable, and sustainable manner [54]. Multiplex disease management models, differential diagnostic ability, and proper interventions are essential for long-term patient care. The success of HIV management, including the UNAIDS HIV 90:90:90 care continuum [62], relies on adherence to prescribed medicines, long-term follow up of patients, self-management, and behavioural change by patients.

Health systems in Africa need to be strengthened to improve effectiveness and efficiency across both rural and urban areas, reducing resource wastage, tailoring the training of health-care providers to the needs of the specific population, along with proper compensation for healthcare providers. Currently, the health system across Africa follows different structural and funding models (see Table 2) and lessons can be learnt from the different models to improve on service delivery and accessibility for comorbidities.

#### Diagnosis

What is the patient suffering from?. The existing infrastructure in most parts of SSA is not equipped for differential diagnosis. Appropriate basic diagnostic tests to support clinical symptoms may be lacking. For example, in Tanzania, less than 50% of patients with severe malaria (based on WHO clinical criteria) were laboratory confirmed [70], and in Ghana, 40% of such patients were confirmed to have bacterial sepsis and not malaria [71]. Conditions like anaemia, which are common in areas coendemic for different pathogens, still have no simple point-of-care diagnostic tests available. In some cases, despite availability of the technology, conditions are still not diagnosed, e.g., in 15% of Kenyan children with a clinical history of anaemia or malaria, haemoglobin levels were not measured [72]. Where there are diagnostic tests available, their utility may be compromised by the lack of a reference standard test, as occurs in childhood peritoneal tuberculosis (CPTB). In a modelling analysis of five different methods, including the sensitive mycobacterial cultures, tests failed to detect almost 40% of CPTB [73]. In addition, there are reports of challenges with quality control and reproducibility, with very few or nonexistent national laboratory guidelines [74]. Most available diagnostic tests are usually validated in Western populations, without guidelines for use in different populations where a different disease ecology exists. A study in a helminth-infected African population showed that routine allergy diagnostics are impaired by IgE antibodies to the carbohydrate epitope galactose- $\alpha$ -Gal, induced by the parasite infection [75]. Hence, some diagnostic tests used in the SSA region may be failing due to not having been developed/optimised for use in polyparasitic individuals or those presenting with comorbidities.

Lack of centralisation of services impacts healthcare delivery, e.g., in HIV management, nonprofit and commercial organisations are operating specialised independent laboratories [74], which leads to an efficient but exclusive vertical system for HIV management in populations affected by other infectious and noninfectious conditions. Indeed, the absence of evidence-based medicine contributes to poor patient outcomes, misdiagnosis in favour of more common illnesses, delayed treatment, and significant morbidity and mortality.

**Patient engagement in healthcare.** The importance of the role of the patient in healthcare decisions is increasingly and internationally being recognised, particularly in interventions integrating behavioural change [76]. Central to patient engagement is communication, i.e.,

communicating the diagnostic procedure and results, followed by interventions accessible to the patient. In African health systems, context-appropriate communication of the diagnosis to the patient is challenged by poor education and knowledge of the disease process. A study conducted in South Africa showed that within the African cultural context, most patients viewed the definite diagnosis as having been bewitched, associated it with poor prognosis, and barely understood their diagnosis. On the other hand, health workers expressed concern of inadequate training and lack of competence in communicating diagnosis [77]. In rural Cameroon, most patients tend to disagree with the diagnosis, depending on how well they understood explanations given by the provider. Practitioners often do not give appropriate explanations, do not support patients to express their opinions, and tend to show signs of disapproval when patients do [78]. The ability to communicate diagnosis and, in effect, treatment options becomes more important in the context of coinfections and comorbidities. These highlight important obstacles to appropriate patient care and the need to include proper patient-provider communication as part of healthcare delivery in the face coinfections and comorbidities. Knowledge, attitude, and practice (KAP) studies, including those on both infectious [79] and noninfectious diseases [80], indicate that poor knowledge is associated with practices that increase risk of disease or poor disease management.

What has the patient died of?. In addition to establishing a final diagnosis, autopsies relate the cause of death to associated pathologies that may be present, thereby establishing an interaction [81]. This is important in helping health experts find and track outbreaks, routine diseases and hazards, and helps family members be aware of the genetic risk of diseases. In most parts of SSA, issuing a death certificate is not mandatory and full autopsies are rare due to resource constraints and unwillingness of families to have an autopsy performed [82]. This leads to imprecise approaches to determining the cause of death. A major constraint on global health and development is the absence of mortality patterns due to specific diseases, raising questions on how representative available data are, in relation to populations that go uncounted for. Verbal autopsy is used as an alternative low-cost approach to determine cause of death, and WHO has developed international standards for verbal autopsy, revising its use with automated models [83]. This can be improved by combining verbal autopsies with minimally invasive autopsies (MIAs), an initiative endorsed by funding agencies such as the Bill & Melinda Gates Foundation (BMGF) [84]. Already, reports from Mozambique show significant agreement of MIA with full autopsies [85]. In most of these areas, where MIA is likely to be of benefit, infrastructure such as advanced radiology may not be available, and if at all, it may be expensive. Others have suggested that MIA protocols dependent on needle sampling be used in low- and middle-income countries, although its suitability has yet to be determined [86]. Data from this MIA-verbal autopsy system could be informative for improving future verbal autopsy standards and improving viability and cost of large-scale cause-of-death assignments within SSA.

#### Interventions

What is the desired outcome?. Diagnosis does not mean cure; therefore, advances in diagnostics must be matched with advances in interventions. Interventions must be informed by knowing what the desired outcome is and what tools are required or available to achieve this. For instance, there is need for a definition of what constitutes a healthy or sick African and what constitutes a healthy or weak immune system amidst all the coexisting infections and morbidities. For example, in a Ugandan healthy population, significant disparity has been described in absolute laboratory values when compared to populations outside SSA, suggesting the necessity to develop specific ranges for the African population [87]. Such heterogeneity is

important for contextualising interventions, e.g., initiation of antiretroviral therapy among HIV patients is informed by CD4 cell counts and any immune reconstitution interventions.

What is the most appropriate drug to use?. Administering treatment in populations affected by coinfections and requiring chronic long-term management requires sufficient knowledge of the type and species of infection, drug-drug interactions within specified populations to inform dosage, and the impact on drug resistance and treatment efficacy. For instance, experience from malaria intervention programmes shows that treatment regimen depends on the target species [88], and our recent studies indicated that repeated treatment was required in multi-Plasmodium species malaria-infected individuals when compared to individuals with single species infection (Amanfo and colleagues, in prep). Due to high prevalence of some conditions, clinicians may favour clinical diagnosis against laboratory evidence, treating symptoms instead of causes. For example, in malaria endemic areas, fever may not always be malaria [74], and in the advent of rapid diagnostic tests (RDTs), even in hard to reach areas, majority of these tests may come out negative; in 2014, about 142 million suspected cases of malaria tested negative worldwide [89]. With similar tests lacking for other diseases that cause fever, health workers are left in a dilemma and with nothing to offer. In 2016, a high proportion of febrile children in Africa did not receive medical attention due to poor access to healthcare and lack of awareness among caregivers [89]. Building a stronger health system to deal with such challenges is recommended [90]. Ideally, in cases of patients receiving multiple drugs for multiple conditions, drug-drug interactions need to be considered and managed to maximise efficacy while reducing toxicity. For example, in the administration of the antihelminthic Praziquantel along with Albendazole in multiparasitic interventions, the routine coadministration of both drugs may affect the total exposure of Albendazole [91].

Defining the impact of heritable traits on pharmacology and toxicology in African populations is essential for targeted interventions. For example, cytochrome P450 variants impact drug metabolism [92]. The application of pharmacogenetics can allow prediction of drug efficacy or failure in patients before a drug is deployed, saving time and cost from trial and error prescriptions [93] and may indirectly reduce the development of resistance [94]. Although this requires significant investment, it is clear that near-personalised management of HIV patients already occurring in Africa has already set the precedent.

#### **Potential solutions**

#### Leveraging existing platforms within health systems for disease control

Africa can leverage the successes of infectious disease control programmes to address the increasing burden of noninfectious and chronic diseases. These must encompass innovations that include both prevention and healthcare delivery.

#### **Operational approaches**

In many African countries, routine healthcare in the community is delivered through Community Health Workers/Volunteers (CHW). These CHWs are helping efforts to achieve universal healthcare at a low cost per person served. They have been trained to support chronic care and long-term interventions such as supporting community engagement and education, mass drug campaigns for NTD interventions, and maintaining compliance to HIV and tuberculosis treatment. For example, in a population with a high prevalence of HIV, Chibanda and colleagues initiated a low-cost "friendship bench" intervention, locally adapted from problemsolving therapy, to manage mental disorders [95]. In context, such interventions can deliver a successful, practical, yet culturally accepted treatment programme for long-term management of cases [96], with indirect benefits for compliance to treatment for HIV. In SSA, programmes such as these are rewarding for CHWs and can be sustained over long periods at low costs, hence applicable in the context of available poor health systems. Lessons learnt from HIV control in Malawi are being applied through integrating screening for hypertension into HIV care [97], and in Ghana, decentralised community-based hypertension care has been adapted from HIV management [98].

Control of infectious diseases can also be integrated for greater health impact as exemplified by antihelminthic treatment. Schistosomiasis has been linked to malaria infection in children [99], and schistosomiasis treatment in areas where malaria is coendemic has been shown to reduce malaria transmission [100]. Anthelimintic treatment, in addition to killing the parasites, has been shown to restore neurocognitive performance in school children [101, 102].

Of critical importance is the monitoring and evaluation of any changes within health systems, including integrating health service delivery into existing platforms. For example, what impact does the introduction of a new vaccine have on the health system? Does the expanded programme on immunization (EPI) system in affected countries adjust to cope with such impacts or does this create strains in the system?

#### **Optimising current interventions**

Current interventions can be optimised to prevent multiple disease conditions. For example, coadministration of the childhood vaccinations against influenza type B, whooping cough, tetanus, hepatitis B, and diphtheria as a single formulation (Pentavalent) [103] increases compliance. There are already indications that some current vaccines can have broad spectrum effects; the Bacillus Calmette–Guérin (BCG) vaccine can boost the immune system to resist multiple infections [104].

Promotion of already existing measures such as extended breastfeeding programmes has a positive impact on childhood disease and pathology. Breastmilk can contribute to bioactive factors of the innate immune system as well as enhance the protective ability of the gastrointestinal tract [105].

#### Integrating other platforms into health systems for control

**Probiotics and disease control.** The utility of probiotic therapy in maternal and child health presents great potential for disease prevention and management, and its role has been extensively reviewed [106]. Experimental studies have shown that intranasal probiotics of *Lactobacillus* strains stimulate immune responses in the respiratory tract, offering protection from viral (H1N1) infection [107, 108]. Probiotics have been used to deliver antigens or adjuvants directly to the "unfriendly" gastrointestinal tract in HIV vaccine development [109] and as a potential cryopreservative and immunomodulator of mucosal immune response in Hepatitis B vaccines [110]. Despite existing evidence on the role of probiotics to enhance vaccine-specific immunity, there is a need for rigorous longitudinal mechanistic and efficacy studies in paediatrics for different vaccines.

**Technology and artificial intelligence.** The use of artificial intelligence (AI), a specialised branch of computer science that deals with the ability of computers to perceive their environment and make decisions to maximise the chances of success of an event or goal, in African health systems is still limited but presents great potential. AI solutions can be used for decision support/validation, multiple-disease screening and diagnosis, including the use of genomic data and treatment optimisation within resource-constrained environments. A recent report presented a solution that integrates and analyses data across various sources, including disease incidence for clinical and operational decision support at the district level in Sierra Leone [111]. Disease screening, which involves reading images, can be fully or partially automated

using advances in computer vision and AI algorithms, coupled with the widespread availability of cell phones in Africa to enhance human expert capacity [112]. Network analyses can be used to establish links between diseases, ultimately informing treatment plans at the individual and population level [113]. Improving the rate of uptake and integrating AI platforms to electronic health records will improve individual healthcare as well as strengthen the African health system [114].

Mobile devices have become very popular in Africa and present great potential for improved healthcare delivery. An example is the mTRAC mobile health system being used in Uganda to report available stocks of medicines and the mHealth in Kenya to better understand the supply chain of medicines [115]. These will ensure that medicines reach patients who need it the most.

### Where to go from here

Overall, we are in an era in which there is long-term survival and management of chronic conditions. Some health systems have resources for chronic long-term care and support groups are available in some countries to empower and promote healthy lifestyles for patients living with such conditions; an example is Diabetes South Africa. The challenge is thus to equip current health systems to shift from episodic interventions for acute care and be resourced for chronic care and to make existing support groups and systems readily available to the poorest and illiterate groups of affected patients.

Adequate training should be available to next generation scientists and health workers to build local health, research, and development capabilities. Ongoing programmes include the Human Health and Heredity in Africa (H3Africa), aimed at training local scientists from Africa to develop treatments for conditions including infectious (e.g., tuberculosis and malaria) and noninfectious diseases (e.g., cardiovascular disease) [115]. Guidelines, drugs, and appropriate monitoring equipment also need to be in place, accessible but affordable to all and tailored to different levels of care [51].

The role of education through interactive media and mobile devices cannot be overemphasised. There have been calls for funding agencies, the media, and health institutions in Africa to be partisan in health knowledge generation and application beyond publication in scientific journals [116]. Development partners have promoted innovative ways of delivering HIV and reproductive health education to young people; for example, the MTV Shuga show (http:// www.mtvshuga.com/). The use of mobile phones is on the rise in Africa and present enormous potential for mobile health beyond direct patient care [117]. The mobile messaging platform WhatsApp has been demonstrated to be effective in enhancing the supervision of CHWs and creating innovative forms of community-based digitally supported professional development with minimal training [118]. This will go a long way to strengthen the formal healthcare system and enhance the role of CHWs in hard-to-reach areas. The photo sharing platform Instagram has been used by WHO, CDC, and others to broadcast public health messages for education and for sensitisation during public health crises [119].

A marked difference in healthcare can also be achieved through public–private partnerships. Ongoing initiatives like the Foundation for Chronic Disease Management (FCDM) by Novartis, in collaboration with International Business Machines (IBM) and Vodacom, is doing a great job by linking public health workers to those in the private sector to deliver quality but affordable healthcare to homes [115].

By conducting more target-oriented research in multiple disease systems, more realistic interventions will be achieved quickly for coinfections and comorbidities. To do this, researchers must shift toward collaborative and multidisciplinary studies, which can aid in

understanding disease interactions and their impact on overall health. Funders should be more willing to support such studies and be willing to fund riskier innovative research programmes with potential to benefit the health and wellbeing of millions of people. In addition, governing bodies and policy makers should be willing to incorporate findings from such studies and to prioritize both infectious and noninfectious diseases management.

## Key learning points

- There is an epidemiological transition in sub-Saharan Africa (SSA), with the insurgence of coinfection and comorbidities from both infectious/neglected tropical diseases (NTDs) and noninfectious diseases.
- Health systems in SSA are ill equipped to deal with this in terms of diagnosis, intervention, and long-term care.
- Basic scientific research in SSA must be target oriented, collaborative, and on multiple disease systems (i.e., horizontal approach) to enhance our understanding of disease interactions and their impact on overall health and to improve implementation.
- Current success stories or interventions in the management of infectious and NTDs in SSA can be leveraged for noninfectious diseases, addressing coinfections and comorbidities.

# Top five papers

- 1. Woolhouse ME, Thumbi SM, Jennings A, Chase-Topping M, Callaby R, Kiara H, et al. Co-infections determine patterns of mortality in a population exposed to parasite infection. Sci Adv. 2015;1(2):e1400026. doi: 10.1126/sciadv.1400026. PubMed PMID: 26601143; PubMed Central PMCID: PMCPMC4643819.
- Podoconiosis and soil-transmitted helminths (STHs): double burden of neglected tropical diseases in Wolaita zone, rural Southern Ethiopia. PLoS Negl Trop Dis. 2013;7(3):e2128. Epub 2013/03/22. doi: 10.1371/journal.pntd.0002128. PubMed PMID: 23516659; PubMed Central PMCID: PMCPMC3597475.
- 3. Bryan L, Conway M, Keesmaat T, McKenna S, Richardson B. Strengthening sub-Saharan Africa's health systems: a practical approach. McKinsey Quarterly. 2010.
- Nabyonga J, Orem J. From Knowledge to Policy: Lessons from Africa. Sci Transl Med. 2014;6(240). doi: ARTN 240ed13 <u>10.1126/scitranslmed.3008852</u>. PubMed PMID: WOS:000337909300006.
- Chibanda D, Mesu P, Kajawu L, Cowan F, Araya R, Abas MA. Problem-solving therapy for depression and common mental disorders in Zimbabwe: piloting a task-shifting primary mental health care intervention in a population with a high prevalence of people living with HIV. BMC Public Health. 2011;11:828. doi: 10. 1186/1471-2458-11-828.

#### Acknowledgments

We thank members of our research group (Parasite Immuno-epidemiology Group) at the University of Edinburgh for their comments on drafts of the manuscript.

#### References

- World Health Organization. Global Health Estimates (GHE) Geneva: World Health Organization; 2017 [cited 2017 19/12]. Available from: http://www.who.int/healthinfo/global\_burden\_disease/en/.
- Wilson S, Dunne DW. Advances in our understanding of the epidemiology of *Plasmodium* and schistosome infection: informing coinfection studies. Curr Opin Hiv Aids. 2012; 7(3):225–30. https://doi.org/ 10.1097/COH.0b013e328351b9fb PubMed PMID: WOS:000302783200004. PMID: 22327411
- Murray KA, Preston N, Allen T, Zambrana-Torrelio C, Hosseini PR, Daszak P. Global biogeography of human infectious diseases. Proc Natl Acad Sci U S A. 2015; 112(41):12746–51. https://doi.org/10. 1073/pnas.1507442112 PMID: 26417098; PubMed Central PMCID: PMCPMC4611664.
- Bhutta ZA, Sommerfeld J, Lassi ZS, Salam RA, Das JK. Global burden, distribution, and interventions for infectious diseases of poverty. Infect Dis Poverty. 2014; 3:21. <u>https://doi.org/10.1186/2049-9957-3-</u> 21 PMID: 25110585; PubMed Central PMCID: PMCPMC4126350.
- Berenguer A, Plancha E, Munoz Gil J. Right ventricular endomyocardial fibrosis and microfilarial infection. Int J Cardiol. 2003; 87(2–3):287–9. PMID: 12559553.
- de Cleva R, Herman P, Pugliese V, Zilberstein B, Saad WA, Rodrigues JJ, et al. Prevalence of pulmonary hypertension in patients with hepatosplenic Mansonic schistosomiasis—prospective study. Hepatogastroenterology. 2003; 50(54):2028–30. PMID: 14696458.
- Lapa M, Dias B, Jardim C, Fernandes CJ, Dourado PM, Figueiredo M, et al. Cardiopulmonary manifestations of hepatosplenic schistosomiasis. Circulation. 2009; 119(11):1518–23. https://doi.org/10. 1161/CIRCULATIONAHA.108.803221 PMID: 19273723.
- Smith JL, Brooker S. Impact of hookworm infection and deworming on anaemia in non-pregnant populations: a systematic review. Trop Med Int Health. 2010; 15(7):776–95. https://doi.org/10.1111/j.1365-3156.2010.02542.x PMID: 20500563; PubMed Central PMCID: PMCPMC2916221.
- Kaewpitoon N, Kaewpitoon SJ, Pengsaa P, Sripa B. Opisthorchis viverrini: the carcinogenic human liver fluke. World J Gastroenterol. 2008; 14(5):666–74. https://doi.org/10.3748/wjg.14.666 PMID: 18205254; PubMed Central PMCID: PMCPMC2683991.
- 10. World Health Organization. Global status report on noncommunicable diseases 2010: Geneva: World Health Organization; 2011.
- 11. World Health Organization. Global status report on noncommunicable diseases 2014. Geneva, Switzerland: World Health Organization, 2014.
- Berk M, Williams LJ, Jacka FN, O'Neil A, Pasco JA, Moylan S, et al. So depression is an inflammatory disease, but where does the inflammation come from? BMC Med. 2013; 11:200. <u>https://doi.org/10. 1186/1741-7015-11-200 PMID: 24228900</u>; PubMed Central PMCID: PMCPMC3846682.
- Tanaka T, Matsuda T, Hayes LN, Yang S, Rodriguez K, Severance EG, et al. Infection and inflammation in schizophrenia and bipolar disorder. Neurosci Res. 2017; 115:59–63. <u>https://doi.org/10.1016/j.neures.2016.11.002</u> PMID: 27856235.
- Wilson KD, Stutz SJ, Ochoa LF, Valbuena GA, Cravens PD, Dineley KT, et al. Behavioural and neurological symptoms accompanied by cellular neuroinflammation in IL-10-deficient mice infected with Plasmodium chabaudi. Malaria journal. 2016; 15(1):428. https://doi.org/10.1186/s12936-016-1477-1 PMID: 27557867; PubMed Central PMCID: PMCPMC4995805.
- Mireku MO, Boivin MJ, Davidson LL, Ouedraogo S, Koura GK, Alao MJ, et al. Impact of helminth infection during pregnancy on cognitive and motor functions of one-year-old children. PLoS Negl Trop Dis. 2015; 9(3):e0003463. https://doi.org/10.1371/journal.pntd.0003463 PMID: 25756357; PubMed Central PMCID: PMCPMC4355614.
- Crosbie EJ, Einstein MH, Franceschi S, Kitchener HC. Human papillomavirus and cervical cancer. Lancet. 2013; 382(9895):889–99. https://doi.org/10.1016/S0140-6736(13)60022-7 PMID: 23618600.
- Bower M, Nelson M, Young AM, Thirlwell C, Newsom-Davis T, Mandalia S, et al. Immune reconstitution inflammatory syndrome associated with Kaposi's sarcoma. J Clin Oncol. 2005; 23(22):5224–8. https://doi.org/10.1200/JCO.2005.14.597 PMID: 16051964.
- Kozarov E. Bacterial invasion of vascular cell types: vascular infectology and atherogenesis. Future Cardiol. 2012; 8(1):123–38. https://doi.org/10.2217/fca.11.75 PMID: 22185451; PubMed Central PMCID: PMCPMC3311919.

- Vaarala O, Yki-Jarvinen H. Diabetes: Should we treat infection or inflammation to prevent T2DM? Nat Rev Endocrinol. 2012; 8(6):323–5. https://doi.org/10.1038/nrendo.2012.31 PubMed PMID: WOS:000304195400001. PMID: 22430880
- Ramanan D, Bowcutt R, Lee SC, Tang MS, Kurtz ZD, Ding Y, et al. Helminth infection promotes colonization resistance via type 2 immunity. Science. 2016; 352(6285):608–12. https://doi.org/10.1126/ science.aaf3229 PMID: 27080105; PubMed Central PMCID: PMCPMC4905769.
- Woolhouse ME, Thumbi SM, Jennings A, Chase-Topping M, Callaby R, Kiara H, et al. Co-infections determine patterns of mortality in a population exposed to parasite infection. Sci Adv. 2015; 1(2): e1400026. https://doi.org/10.1126/sciadv.1400026 PMID: 26601143; PubMed Central PMCID: PMCPMC4643819.
- 22. Thumbi SM, de CBBM, Poole EJ, Kiara H, Toye P, Ndila M, et al. Parasite co-infections show synergistic and antagonistic interactions on growth performance of East African zebu cattle under one year. Parasitology. 2013; 140(14):1789–98. https://doi.org/10.1017/S0031182013001261 PMID: 24001119; PubMed Central PMCID: PMCPMC3829697.
- Hurlimann E, Yapi RB, Houngbedji CA, Schmidlin T, Kouadio BA, Silue KD, et al. The epidemiology of polyparasitism and implications for morbidity in two rural communities of Cote d'Ivoire. Parasit Vectors. 2014; 7:81. https://doi.org/10.1186/1756-3305-7-81 PMID: 24568206; PubMed Central PMCID: PMCPMC3942297.
- Hoffmann CJ, Thio CL. Clinical implications of HIV and hepatitis B co-infection in Asia and Africa. Lancet Infect Dis. 2007; 7(6):402–9. https://doi.org/10.1016/S1473-3099(07)70135-4 PMID: 17521593.
- Hadley GP, Naude F. Malignant solid tumour, HIV infection and tuberculosis in children: an unholy triad. Pediatric surgery international. 2009; 25(8):697–701. Epub 2009/07/08. https://doi.org/10.1007/ s00383-009-2409-8 PMID: 19582464.
- Degarege A, Animut A, Legesse M, Erko B. Malaria severity status in patients with soil-transmitted helminth infections. Acta tropica. 2009; 112(1):8–11. Epub 2009/06/06. <u>https://doi.org/10.1016/j.</u> actatropica.2009.05.019 PMID: 19497286.
- Isa SE, Gwamzhi LN, Akolo C, Giyan J. A prospective cohort study of immunologic and virologic outcomes in patients with HIV/AIDS and hepatitis virus co-infection in Jos, Nigeria. Nigerian journal of medicine: journal of the National Association of Resident Doctors of Nigeria. 2010; 19(3):279–85. Epub 2010/09/18. PMID: 20845631.
- Sangweme DT, Midzi N, Zinyowera-Mutapuri S, Mduluza T, Diener-West M, Kumar N. Impact of schistosome infection on *Plasmodium falciparum* Malariometric indices and immune correlates in school age children in Burma Valley, Zimbabwe. PLoS Negl Trop Dis. 2010; 4(11):e882. Epub 2010/ 11/19. https://doi.org/10.1371/journal.pntd.0000882 PMID: 21085468; PubMed Central PMCID: PMCPMC2976682.
- 29. Modjarrad K, Vermund SH. Effect of treating co-infections on HIV-1 viral load: a systematic review. Lancet Infect Dis. 2010; 10(7):455–63. https://doi.org/10.1016/S1473-3099(10)70093-1 PMID: 20610327; PubMed Central PMCID: PMCPMC3071714.
- Ntusi NB, Badri M, Khalfey H, Whitelaw A, Oliver S, Piercy J, et al. ICU-associated Acinetobacter baumannii colonisation/infection in a high HIV-prevalence resource-poor setting. PLoS ONE. 2012; 7(12): e52452. Epub 2013/01/10. https://doi.org/10.1371/journal.pone.0052452 PMID: 23300673; PubMed Central PMCID: PMCPMC3531465.
- Faurholt-Jepsen D, Range N, Praygod G, Kidola J, Faurholt-Jepsen M, Aabye MG, et al. The role of diabetes co-morbidity for tuberculosis treatment outcomes: a prospective cohort study from Mwanza, Tanzania. BMC Infect Dis. 2012; 12:165. Epub 2012/07/31. https://doi.org/10.1186/1471-2334-12-165 PMID: 22839693; PubMed Central PMCID: PMCPMC3462148.
- Webb MJ, Barrett CL, Pretorius C, van Jaarsveld MF, Louw VJ. Chronic myeloid leukaemia and human immunodeficiency virus (HIV) infection. International journal of hematology. 2012; 95(5):556– 63. Epub 2012/04/25. https://doi.org/10.1007/s12185-012-1073-2 PMID: 22527850.
- 33. van den Bogaart E, Berkhout MM, Adams ER, Mens PF, Sentongo E, Mbulamberi DB, et al. Prevalence, features and risk factors for malaria co-infections amongst visceral leishmaniasis patients from Amudat Hospital, Uganda. PLoS Negl Trop Dis. 2012; 6(4):e1617. Epub 2012/04/17. https://doi.org/10.1371/journal.pntd.0001617 PMID: 22506087; PubMed Central PMCID: PMCPMC3323524.
- 34. Ladep NG, Agbaji OO, Agaba PA, Muazu A, Ugoagwu P, Imade G, et al. Hepatitis B co-infection is aassociated with poorer survival of HIV-infected patients on highly active antiretroviral therapy in West Africa. Journal of AIDS & clinical research. 2013;Suppl 3. Epub 2013/06/29. https://doi.org/10.4172/ 2155-6113.s3-006 PMID: 25328814; PubMed Central PMCID: PMCPMC4199237.
- **35.** Taye B, Alemayehu B, Birhanu A, Desta K, Addisu S, Petros B, et al. Podoconiosis and soil-transmitted helminths (STHs): double burden of neglected tropical diseases in Wolaita zone, rural Southern

Ethiopia. PLoS Negl Trop Dis. 2013; 7(3):e2128. Epub 2013/03/22. https://doi.org/10.1371/journal. pntd.0002128 PMID: 23516659; PubMed Central PMCID: PMCPMC3597475.

- Baldassarre R, Mdodo R, Omonge E, Jaoko W, Baddley J, Pappas P, et al. Mortality after clinical management of AIDS-associated cryptococcal meningitis in Kenya. East African medical journal. 2014; 91 (5):145–51. Epub 2015/02/17. PMID: 25684784; PubMed Central PMCID: PMCPMC4324694.
- Knight L, Muloiwa R, Dlamini S, Lehloenya RJ. Factors associated with increased mortality in a predominantly HIV-infected population with Stevens Johnson syndrome and toxic epidermal necrolysis. PLoS ONE. 2014; 9(4):e93543. Epub 2014/04/04. https://doi.org/10.1371/journal.pone.0093543 PMID: 24695805; PubMed Central PMCID: PMCPMC3973591.
- Biraro IA, Egesa M, Toulza F, Levin J, Cose S, Joloba M, et al. Impact of co-infections and BCG immunisation on immune responses among household contacts of tuberculosis patients in a Ugandan cohort. PLoS ONE. 2014; 9(11):e111517. Epub 2014/11/06. https://doi.org/10.1371/journal.pone. 0111517 PMID: 25372043; PubMed Central PMCID: PMCPMC4221037.
- Degarege A, Animut A, Legesse M, Medhin G, Erko B. Malaria and helminth co-infection and nutritional status of febrile patients in Southern Ethiopia. J Infect Public Health. 2014; 7(1):32–7. Epub 2013/09/04. https://doi.org/10.1016/j.jiph.2013.05.007 PMID: 23999346.
- 40. Umanah T, Ncayiyana J, Padanilam X, Nyasulu PS. Treatment outcomes in multidrug resistant tuberculosis-human immunodeficiency virus co-infected patients on anti-retroviral therapy at Sizwe Tropical Disease Hospital Johannesburg, South Africa. BMC Infect Dis. 2015; 15:478. Epub 2015/10/30. <u>https://doi.org/10.1186/s12879-015-1214-3</u> PMID: <u>26511616</u>; PubMed Central PMCID: PMCPMC4625623.
- Morawski BM, Yunus M, Kerukadho E, Turyasingura G, Barbra L, Ojok AM, et al. Hookworm infection is associated with decreased CD4+ T cell counts in HIV-infected adult Ugandans. PLoS Negl Trop Dis. 2017; 11(5):e0005634. Epub 2017/05/26. https://doi.org/10.1371/journal.pntd.0005634 PMID: 28542260; PubMed Central PMCID: PMCPMC5462474.
- Mbanya JC, Motala AA, Sobngwi E, Assah FK, Enoru ST. Diabetes in sub-Saharan Africa. Lancet. 2010; 375(9733):2254–66. https://doi.org/10.1016/S0140-6736(10)60550-8 PMID: 20609971.
- Beaglehole R, Yach D. Globalisation and the prevention and control of non-communicable disease: the neglected chronic diseases of adults. Lancet. 2003; 362(9387):903–8. <u>https://doi.org/10.1016/S0140-6736(03)14335-8 PMID: 13678979</u>.
- 44. Holmes MD, Dalal S, Volmink J, Adebamowo CA, Njelekela M, Fawzi WW, et al. Non-communicable diseases in sub-Saharan Africa: the case for cohort studies. PLoS Med. 2010; 7(5):e1000244. https://doi.org/10.1371/journal.pmed.1000244 PMID: 20485489; PubMed Central PMCID: PMCPMC2867939.
- **45.** World Health Organization. Noncommunicable Diseases Country Profiles 2014. Geneva: World Health Organization, 2014.
- Nakagawa F, May M, Phillips A. Life expectancy living with HIV: recent estimates and future implications. Curr Opin Infect Dis. 2013; 26(1):17–25. https://doi.org/10.1097/QCO.0b013e32835ba6b1 PMID: 23221765.
- Taylor MJ, Hoerauf A, Bockarie M. Lymphatic filariasis and onchocerciasis. Lancet. 2010; 376 (9747):1175–85. https://doi.org/10.1016/S0140-6736(10)60586-7 PMID: 20739055.
- 48. Babu S, Bhat SQ, Kumar NP, Jayantasri S, Rukmani S, Kumaran P, et al. Human type 1 and 17 responses in latent tuberculosis are modulated by coincident filarial infection through cytotoxic T lymphocyte antigen-4 and programmed death-1. J Infect Dis. 2009; 200(2):288–98. https://doi.org/10. 1086/599797 PMID: 19505258; PubMed Central PMCID: PMCPMC2997351.
- 49. Nacher M, Roué T. The Spectrum of Infectious Disease-Related Cancers. 2015. In: Tropical Hemato-Oncology [Internet]. Springer, Cham.
- Yach D, Kellogg M, Voute J. Chronic diseases: an increasing challenge in developing countries. Trans R Soc Trop Med Hyg. 2005; 99(5):321–4. https://doi.org/10.1016/j.trstmh.2005.02.001 PMID: 15780337.
- Levitt NS. Diabetes in Africa: epidemiology, management and healthcare challenges. Heart. 2008; 94 (11):1376–82. https://doi.org/10.1136/hrt.2008.147306 PMID: 18519551.
- Lopez AD, Mathers CD, Ezzati M, Jamison DT, Murray CJ. Global and regional burden of disease and risk factors, 2001: systematic analysis of population health data. Lancet. 2006; 367(9524):1747–57. https://doi.org/10.1016/S0140-6736(06)68770-9 PMID: 16731270.
- Assah F, Mbanya JC. Diabetes in Sub-Saharan Africa. 2017. In: Diabetes Mellitus in Developing Countries and Underserved Communities [Internet]. Springer, Cham; [33–48].
- 54. Bryan L, Conway M, Keesmaat T, McKenna S, Richardson B. Strengthening sub-Saharan Africa's health systems: a practical approach. McKinsey Quarterly. 2010.

- 55. Ahmadi Ghezeldasht S, Shirdel A, Assarehzadegan MA, Hassannia T, Rahimi H, Miri R, et al. Human T Lymphotropic Virus Type I (HTLV-I) Oncogenesis: Molecular Aspects of Virus and Host Interactions in Pathogenesis of Adult T cell Leukemia/Lymphoma (ATL). Iran J Basic Med Sci. 2013; 16(3):179– 95. PMID: 24470860; PubMed Central PMCID: PMCPMC3881257.
- 56. Marra M, Sordelli IM, Lombardi A, Lamberti M, Tarantino L, Giudice A, et al. Molecular targets and oxidative stress biomarkers in hepatocellular carcinoma: an overview. J Transl Med. 2011; 9:171. https://doi.org/10.1186/1479-5876-9-171 PMID: 21985599; PubMed Central PMCID: PMCPMC3213217.
- Mostafa MH, Sheweita SA, O'Connor PJ. Relationship between schistosomiasis and bladder cancer. Clin Microbiol Rev. 1999; 12(1):97–111. PMID: 9880476; PubMed Central PMCID: PMCPMC88908.
- Dittmer DP, Damania B. Kaposi sarcoma-associated herpesvirus: immunobiology, oncogenesis, and therapy. J Clin Invest. 2016; 126(9):3165–75. https://doi.org/10.1172/JCI84418 PMID: 27584730; PubMed Central PMCID: PMCPMC5004954.
- Polk DB, Peek RM Jr., Helicobacter pylori: gastric cancer and beyond. Nat Rev Cancer. 2010; 10 (6):403–14. https://doi.org/10.1038/nrc2857 PMID: 20495574; PubMed Central PMCID: PMCPMC2957472.
- Bloom D, Cafiero E, Jané-Llopis E, Abrahams-Gessel S, Bloom L, Fathima S, et al. The Global Economic Burden of Noncommunicable Diseases. Program on the Global Demography of Aging, 2012.
- Schackman BR, Gebo KA, Walensky RP, Losina E, Muccio T, Sax PE, et al. The lifetime cost of current human immunodeficiency virus care in the United States. Med Care. 2006; 44(11):990–7. <u>https://</u> doi.org/10.1097/01.mlr.0000228021.89490.2a PMID: 17063130.
- McMahon JH, Medland N. 90-90-90: how do we get there? Lancet HIV. 2014; 1(1):e10–1. <u>https://doi.org/10.1016/S2352-3018(14)70017-7 PMID: 26423810.</u>
- Azevedo MJ. The State of Health System(s) in Africa: Challenges and Opportunities. Historical Perspectives on the State of Health and Health Systems in Africa, Volume II: The Modern Era. Cham: Springer International Publishing; 2017. p. 1–73.
- 64. Ministry of Health and Social Welfare. Dar-es-Salaam, Tanzania: 2013.
- Wamai RG. The Kenya Health System—Analysis of the situation and enduring challenges. Jmaj. 2009; 52(2):134–40.
- Kwesigabo G, Mwangu MA, Kakoko DC, Warriner I, Mkony CA, Killewo J, et al. Tanzania's health system and workforce crisis. J Public Health Policy. 2012; 33 Suppl 1:S35–44. https://doi.org/10.1057/jphp.2012.55 PMID: 23254848.
- 67. USAID. Angola Health System Assessment 2010. Bethesda, Maryland: USAID, 2010.
- **68.** International Insulin Foundation. Mozambique's Health System 2014 [cited 2018 21/06]. Available from: http://www.access2insulin.org/mozambiques-health-system.html.
- 69. Spielberg LA, Adams LV. Africa: A practical guide for global health workers: UPNE; 2011.
- Reyburn H, Mbatia R, Drakeley C, Carneiro I, Mwakasungula E, Mwerinde O, et al. Overdiagnosis of malaria in patients with severe febrile illness in Tanzania: a prospective study. BMJ. 2004; 329 (7476):1212. https://doi.org/10.1136/bmj.38251.658229.55 PMID: 15542534; PubMed Central PMCID: PMCPMC529364.
- Evans JA, Adusei A, Timmann C, May J, Mack D, Agbenyega T, et al. High mortality of infant bacteraemia clinically indistinguishable from severe malaria. QJM. 2004; 97(9):591–7. https://doi.org/10. 1093/qjmed/hch093 PMID: 15317928.
- 72. English M, Esamai F, Wasunna A, Were F, Ogutu B, Wamae A, et al. Assessment of inpatient paediatric care in first referral level hospitals in 13 districts in Kenya. Lancet. 2004; 363(9425):1948–53. https://doi.org/10.1016/S0140-6736(04)16408-8 PMID: 15194254.
- Schumacher SG, van Smeden M, Dendukuri N, Joseph L, Nicol MP, Pai M, et al. Diagnostic Test Accuracy in Childhood Pulmonary Tuberculosis: A Bayesian Latent Class Analysis. Am J Epidemiol. 2016; 184(9):690–700. https://doi.org/10.1093/aje/kww094 PMID: 27737841; PubMed Central PMCID: PMCPMC5100832.
- 74. Petti CA, Polage CR, Quinn TC, Ronald AR, Sande MA. Laboratory medicine in Africa: a barrier to effectivehealth care. Clin Infect Dis. 2006; 42(3):377–82. <u>https://doi.org/10.1086/499363</u> PMID: 16392084.
- 75. Arkestal K, Sibanda E, Thors C, Troye-Blomberg M, Mduluza T, Valenta R, et al. Impaired allergy diagnostics among parasite-infected patients caused by IgE antibodies to the carbohydrate epitope galactose-alpha 1,3-galactose. J Allergy Clin Immun. 2011; 127(4):1024–8. https://doi.org/10.1016/j.jaci. 2011.01.033 PubMed PMID: WOS:000289055800025. PMID: 21376382
- 76. McDonald KM, Bryce CL, Graber ML. The patient is in: patient involvement strategies for diagnostic error mitigation. BMJ Qual Saf. 2013; 22 Suppl 2:ii33–ii9. https://doi.org/10.1136/bmjqs-2012-001623 PMID: 23893394; PubMed Central PMCID: PMCPMC3786634.

- 77. Brown O, Goliath V, van Rooyen DRM, Aldous C, Marais LC. Strategies and challenges for communicating the diagnosis of cancer in cross-cultural clinical settings-Perspectives from South African healthcare professionals. J Psychosoc Oncol. 2017; 35(6):758–75. https://doi.org/10.1080/07347332. 2017.1329767 PMID: 28506183.
- 78. Labhardt ND, Schiess K, Manga E, Langewitz W. Provider-patient interaction in rural Cameroon—how it relates to the patient's understanding of diagnosis and prescribed drugs, the patient's concept of illness, and access to therapy. Patient Educ Couns. 2009; 76(2):196–201. <u>https://doi.org/10.1016/j.pec.2008.12.020</u> PMID: 19168317.
- 79. Mwai J, Njenga S, Barasa M. Knowledge, attitude and practices in relation to prevention and control of schistosomiasis infection in Mwea Kirinyaga county, Kenya. BMC Public Health. 2016; 16(1):819. https:// doi.org/10.1186/s12889-016-3494-y PMID: 27538885; PubMed Central PMCID: PMCPMC4991016.
- Hjelm K, Mufunda E. Zimbabwean diabetics' beliefs about health and illness: an interview study. BMC Int Health Hum Rights. 2010; 10:7. https://doi.org/10.1186/1472-698X-10-7 PMID: 20462425; PubMed Central PMCID: PMCPMC2885329.
- Costache M, Lazaroiu AM, Contolenco A, Costache D, George S, Sajin M, et al. Clinical or postmortem? The importance of the autopsy; a retrospective study. Maedica (Buchar). 2014; 9(3):261–5. PMID: 25705288; PubMed Central PMCID: PMCPMC4305994.
- Cox JA, Lukande RL, Kateregga A, Mayanja-Kizza H, Manabe YC, Colebunders R. Autopsy acceptance rate and reasons for decline in Mulago Hospital, Kampala, Uganda. Trop Med Int Health. 2011; 16(8):1015–8. https://doi.org/10.1111/j.1365-3156.2011.02798.x PMID: 21564428.
- Leitao J, Chandramohan D, Byass P, Jakob R, Bundhamcharoen K, Choprapawon C, et al. Revising the WHO verbal autopsy instrument to facilitate routine cause-of-death monitoring. Glob Health Action. 2013; 6:21518. https://doi.org/10.3402/gha.v6i0.21518 PMID: 24041439; PubMed Central PMCID: PMCPMC3774013.
- 84. Mosbergen D. Bill And Melinda Gates: Autopsies Could Prevent Epidemics, Save Countless Lives.: The Huffington Post; 2015 [updated 20/05/2015; cited 2016 14/12]. Available from: <u>http://www.huffingtonpost.co.uk/entry/autopsies-on-children-bill-melinda-gates\_n\_7289610</u>.
- Bassat Q, Castillo P, Martinez MJ, Jordao D, Lovane L, Hurtado JC, et al. Validity of a minimally invasive autopsy tool for cause of death determination in pediatric deaths in Mozambique: An observational study. PLoS Med. 2017; 14(6):e1002317. https://doi.org/10.1371/journal.pmed.1002317 PMID: 28632739; PubMed Central PMCID: PMCPMC5478091.
- Martinez MJ, Massora S, Mandomando I, Ussene E, Jordao D, Lovane L, et al. Infectious cause of death determination using minimally invasive autopsies in developing countries. Diagn Microbiol Infect Dis. 2016; 84(1):80–6. https://doi.org/10.1016/j.diagmicrobio.2015.10.002 PMID: 26508103.
- Lugada ES, Mermin J, Kaharuza F, Ulvestad E, Were W, Langeland N, et al. Population-based hematologic and immunologic reference values for a healthy Ugandan population. Clin Diagn Lab Immunol. 2004; 11(1):29–34. https://doi.org/10.1128/CDLI.11.1.29-34.2004 PMID: <u>14715541</u>; PubMed Central PMCID: PMCPMC321349.
- World Health Organization. Guidelines for the Treatment of Malaria. Geneva: World Health Organization; 2015. Available from: Available from: https://www.ncbi.nlm.nih.gov/books/NBK294430/.
- 89. World Health Organization. World malaria report 2014. Geneva: World Health Organization, 2014.
- Vogel G. Malaria-free but still sick: What's giving millions of kids fevers?: Science; 2018 [cited 2018 20/06]. Available from: http://www.sciencemag.org/news/2018/03/malaria-free-still-sick-whats-giving-millions-kids-fevers.
- Pawluk SA, Roels CA, Wilby KJ, Ensom MH. A Review of Pharmacokinetic Drug–Drug Interactions with the Anthelmintic Medications Albendazole and Mebendazole. Clinical pharmacokinetics. 2015; 54 (4):371–83. https://doi.org/10.1007/s40262-015-0243-9 PMID: 25691367
- Rajman I, Knapp L, Morgan T, Masimirembwa C. African Genetic Diversity: Implications for Cytochrome P450-mediated Drug Metabolism and Drug Development. EBioMedicine. 2017; 17:67–74. https://doi.org/10.1016/j.ebiom.2017.02.017 PMID: 28237373; PubMed Central PMCID: PMCPMC5360579.
- Roses AD. Pharmacogenetics and the practice of medicine. Nature. 2000; 405(6788):857–65. https:// doi.org/10.1038/35015728 PMID: 10866212.
- 94. Rioux PP. Clinical trials in pharmacogenetics and pharmacogenomics: methods and applications. Am J Health Syst Pharm. 2000; 57(9):887–98; quiz 99–901. PMID: 10840530.
- 95. Chibanda D, Mesu P, Kajawu L, Cowan F, Araya R, Abas MA. Problem-solving therapy for depression and common mental disorders in Zimbabwe: piloting a task-shifting primary mental health care intervention in a population with a high prevalence of people living with HIV. BMC Public Health. 2011; 11:828. https://doi.org/10.1186/1471-2458-11-828 PMID: 22029430; PubMed Central PMCID: PMCPMC3210104.

- 96. Chibanda D, Bowers T, Verhey R, Rusakaniko S, Abas M, Weiss HA, et al. The Friendship Bench programme: a cluster randomised controlled trial of a brief psychological intervention for common mental disorders delivered by lay health workers in Zimbabwe. Int J Ment Health Syst. 2015; 9:21. https://doi.org/10.1186/s13033-015-0013-y PMID: 27408619; PubMed Central PMCID: PMCPMC4940904.
- Muronya W, Sanga E, Talama G, Kumwenda JJ, van Oosterhout JJ. Cardiovascular risk factors in adult Malawians on long-term antiretroviral therapy. Trans R Soc Trop Med Hyg. 2011; 105(11):644– 9. https://doi.org/10.1016/j.trstmh.2011.07.016 PMID: 21924753.
- **98.** Family Health International. Community-based Hypertension Improvement Project (ComHIP) Durham, USA: Family Health International (FHI 360); [cited 2017 19/12]. Available from: <a href="https://www.fhi360.org/projects/community-based-hypertension-improvement-project-comhip">https://www.fhi360.org/projects/community-based-hypertension-improvement-project-comhip</a>.
- Getie S, Wondimeneh Y, Getnet G, Workineh M, Worku L, Kassu A, et al. Prevalence and clinical correlates of *Schistosoma mansoni* co-infection among malaria infected patients, Northwest Ethiopia. BMC Res Notes. 2015; 8:480. https://doi.org/10.1186/s13104-015-1468-2 PMID: 26415939; PubMed Central PMCID: PMCPMC4585811.
- 100. Ndeffo Mbah ML, Skrip L, Greenhalgh S, Hotez P, Galvani AP. Impact of *Schistosoma mansoni* on malaria transmission in Sub-Saharan Africa. PLoS Negl Trop Dis. 2014; 8(10):e3234. <u>https://doi.org/ 10.1371/journal.pntd.0003234 PMID: 25329403</u>; PubMed Central PMCID: PMCPMC4199517.
- Nokes C, Grantham-McGregor SM, Sawyer AW, Cooper ES, Bundy DA. Parasitic helminth infection and cognitive function in school children. Proc Biol Sci. 1992; 247(1319):77–81. https://doi.org/10. 1098/rspb.1992.0011 PMID: 1349184.
- Nokes C, Grantham-McGregor SM, Sawyer AW, Cooper ES, Robinson BA, Bundy DA. Moderate to heavy infections of *Trichuris trichiura* affect cognitive function in Jamaican school children. Parasitology. 1992; 104 (Pt 3):539–47. PMID: 1641252.
- Bairwa M, Pilania M, Rajput M, Khanna P, Kumar N, Nagar M, et al. Pentavalent vaccine: a major breakthrough in India's Universal Immunization Program. Hum Vaccin Immunother. 2012; 8(9):1314– 6. https://doi.org/10.4161/hv.20651 PMID: 22894968; PubMed Central PMCID: PMCPMC3579914.
- 104. Kleinnijenhuis J, Quintin J, Preijers F, Joosten LA, Jacobs C, Xavier RJ, et al. BCG-induced trained immunity in NK cells: Role for non-specific protection to infection. Clin Immunol. 2014; 155(2):213–9. <u>https://doi.org/10.1016/j.clim.2014.10.005</u> PMID: <u>25451159</u>; PubMed Central PMCID: PMCPMC5084088.
- 105. Jakaitis BM, Denning PW. Human breast milk and the gastrointestinal innate immune system. Clin Perinatol. 2014; 41(2):423–35. https://doi.org/10.1016/j.clp.2014.02.011 PMID: 24873841; PubMed Central PMCID: PMCPMC4414019.
- 106. Weichert S, Schroten H, Adam R. The role of prebiotics and probiotics in prevention and treatment of childhood infectious diseases. Pediatr Infect Dis J. 2012; 31(8):859–62. <u>https://doi.org/10.1097/INF.</u> 0b013e3182620e52 PMID: 22801095.
- Harata G, He F, Hiruta N, Kawase M, Kubota A, Hiramatsu M, et al. Intranasal administration of *Lactobacillus rhamnosus* GG protects mice from H1N1 influenza virus infection by regulating respiratory immune responses. Lett Appl Microbiol. 2010; 50(6):597–602. <u>https://doi.org/10.1111/j.1472-765X</u>. 2010.02844.x PMID: 20438620.
- Hori T, Kiyoshima J, Shida K, Yasui H. Effect of intranasal administration of *Lactobacillus casei* Shirota on influenza virus infection of upper respiratory tract in mice. Clin Diagn Lab Immunol. 2001; 8(3):593–7. https://doi.org/10.1128/CDLI.8.3.593-597.2001 PMID: 11329464; PubMed Central PMCID: PMCPMC96107.
- 109. Chamcha V, Jones A, Quigley BR, Scott JR, Amara RR. Oral Immunization with a Recombinant Lactococcus lactis-Expressing HIV-1 Antigen on Group A Streptococcus Pilus Induces Strong Mucosal Immunity in the Gut. J Immunol. 2015; 195(10):5025–34. https://doi.org/10.4049/jimmunol.1501243 PMID: 26482408; PubMed Central PMCID: PMCPMC4637245.
- Sharma K, Malik B, Goyal AK, Rath G. Development of probiotic-based immunoparticles for pulmonary immunization against Hepatitis B. J Pharm Pharmacol. 2014; 66(11):1526–33. <u>https://doi.org/10.1111/jphp.12247</u> PMID: 25039788.
- 111. Pore M, Sengeh DM, Mugambi P, Purswani NV, Sesay T, Arnold AL, et al. Design and evaluation of a web-based decision support tool for district-level disease surveillance in a low-resource setting. AMIA 2017; Washington DC2017.
- Quinley KE, Gormley RH, Ratcliffe SJ, Shih T, Szep Z, Steiner A, et al. Use of mobile telemedicine for cervical cancer screening. J Telemed Telecare. 2011; 17(4):203–9. https://doi.org/10.1258/jtt.2011. 101008 PMID: 21551217; PubMed Central PMCID: PMCPMC3746464.
- Champlin C, Bell D, Schocken C. Al medicine comes to Africa's rural clinics. IEEE Spectrum. 2017; 54 (5):42–8.

- 114. Akanbi MO, Ocheke AN, Agaba PA, Daniyam CA, Agaba EI, Okeke EN, et al. Use of Electronic Health Records in sub-Saharan Africa: Progress and challenges. J Med Trop. 2012; 14(1):1–6. PMID: 25243111; PubMed Central PMCID: PMCPMC4167769.
- 115. Jimenez J. 3 ways to improve healthcare in Africa: World Economic Forum; 2015 [cited 2018 20/06]. Available from: https://www.weforum.org/agenda/2015/01/3-ways-to-improve-healthcare-in-africa/.
- 116. Nabyonga J, Orem J. From Knowledge to Policy: Lessons from Africa. Sci Transl Med. 2014; 6(240). doi: ARTN 240ed1310.1126/scitranslmed.3008852. PubMed PMID: WOS:000337909300006.
- 117. Forrest JI, Wiens M, Kanters S, Nsanzimana S, Lester RT, Mills EJ. Mobile health applications for HIV prevention and care in Africa. Curr Opin Hiv Aids. 2015; 10(6):464–71. https://doi.org/10.1097/COH. 000000000000198 PMID: 26352394.
- 118. Henry JV, Winters N, Lakati A, Oliver M, Geniets A, Mbae SM, et al. Enhancing the supervision of community health workers with WhatsApp mobile messaging: Qualitative findings from 2 low-resource settings in Kenya. Glob Health Sci Pract. 2016; 4(2):311–25. https://doi.org/10.9745/GHSP-D-15-00386 PMID: 27353623; PubMed Central PMCID: PMCPMC4982254.
- 119. Kamel Boulos MN, Giustini DM, Wheeler S. Instagram and WhatsApp in health and healthcare: An overview. Future Internet. 2016; 8(3):37.