



# The Age, Sex, and Geographical Distribution of Self-Reported Asthma Triggers on Children With Asthma in China

#### Changhao Zhang<sup>†</sup>, Yan Kong<sup>†</sup> and Kunling Shen<sup>\*</sup>

Department of Respiratory Diseases, Beijing Children's Hospital, Capital Medical University, National Clinical Research Center of Respiratory Diseases, National Center for Children's Health, Beijing, China

**Background:** Asthma can be exacerbated by many triggers, and the heterogeneity of asthma triggers is clear among children with asthma. This study describes asthma triggers using a large-scale electronic dataset from the smartphone-based Chinese Children's Asthma Action Plan (CCAAP) app and aims to examine the difference in asthma triggers among different subgroups of children with asthma.

## **OPEN ACCESS**

#### Edited by:

Yusei Ohshima, University of Fukui, Japan

#### Reviewed by:

Aleksandar Sovtic, The Institute for Health Protection of Mother and Child Serbia, Serbia Andrea Coverstone, Washington University School of Medicine in St. Louis, United States

#### \*Correspondence:

Kunling Shen kunlingshen1717@163.com

<sup>†</sup>These authors have contributed equally to this work and share first authorship

#### Specialty section:

This article was submitted to Pediatric Pulmonology, a section of the journal Frontiers in Pediatrics

Received: 31 March 2021 Accepted: 27 July 2021 Published: 03 September 2021

#### Citation:

Zhang C, Kong Y and Shen K (2021) The Age, Sex, and Geographical Distribution of Self-Reported Asthma Triggers on Children With Asthma in China. Front. Pediatr. 9:689024. doi: 10.3389/fped.2021.689024 **Methods:** Data from the smartphone-based CCAAP app between February 22, 2017, and November 23, 2020, were reviewed, and children with asthma who reported their asthma triggers were enrolled. Eight common asthma triggers were listed in the software: upper respiratory infection (URI), allergen sensitization, exercise, emotional disturbances, pungent odors, air pollution/smog, weather change, and tobacco smoke. We compared the incidence of asthma triggers among different subgroups (<6 years vs. 6–17 years; boy vs. girl; eastern region vs. central region vs. western region).

Results: We enrolled 6,835 patients with self-reported asthma triggers. When compared by sex, boys had a higher proportion of exercise-triggered asthma than girls (boys vs. girls, 22.5 vs. 19.7%, p < 0.05). The proportion of patients <6 years of age with URI-triggered asthma was higher than that of patients 6–17 years of age (<6 vs. 6–17 years, 80.9 vs. 74.9%, p < 0.001). Patients 6–17 years of age were more likely than patients <6 years of age to report five of the asthma triggers: allergen sensitization (<6 vs. 6-17 years, 26.6 vs. 35.8%, p < 0.001), exercise (<6 vs. 6-17 years, 19.3 vs. 23.7%, p < 0.001), pungent odors (<6 vs. 6–17 years, 8.8 vs. 12.7%, p < 0.001), air pollution/smog (<6 vs. 6–17 years, 9.4 vs. 16.2%, p < 0.001), and tobacco smoke (<6 vs. 6–17 years, 3.5 vs. 5.3%, p < 0.001). In subgroups based on geographical distribution, asthma triggering of allergen sensitization was reported to be the most common in patients from the eastern region (eastern region vs. central region vs. western region, 35.0 vs. 24.6 vs. 28.0%, p < 0.001). Exercise-triggered asthma was found to be the most prevalent among patients from the central region (eastern region vs. central region vs. western region, 21.6 vs. 24.8 vs. 20.4%, p < 0.05). However, the proportion of patients with air pollution/smog as an asthma trigger was the lowest among those from the western region (eastern region vs. central region vs. western region, 14.1 vs. 14.1 vs. 10.8%, *p* < 0.05).

1

**Conclusion:** Children with asthma present different types of asthma triggers, both allergenic and nonallergenic. Age, sex, and geographical distribution affect specific asthma triggers. Preventive measures can be implemented based on a patient's specific asthma trigger.

Keywords: asthma trigger, asthma, children, age, sex, geographical distribution

## BACKGROUND

More than 334 million people of all ages suffer from asthma worldwide (1). It is predicted that by 2025, the number of patients with asthma will increase by another 100 million (2). Asthma is the most frequent chronic disease in children. The goals of asthma management are to achieve good symptom control and to reduce the risk for asthma exacerbation (3). Asthma exacerbation not only seriously affects the quality of life of children with asthma but also places a great burden on families and society (4). Asthma triggers are the factors that lead to asthma exacerbations. To improve the control of asthma in children, it is necessary to analyze the characteristics of asthma triggers. A variety of asthma triggers have been found thus far, such as infections, exercise, allergens, environmental factors, and emotions (5). To further reduce asthma exacerbation, it is of great significance to understand the characteristics of asthma triggers and to formulate corresponding preventive measures (6, 7). Many factors impact asthma triggers, including age, sex, and geographical distribution differences.

A previous study conducted in the Kunming area in China reported impacts of age and sex on asthma triggers among children with asthma (8). However, no nationwide study of children with asthma in China focused on identifying factors correlating with asthma triggers. The objective of our study was to analyze the sex, age, and geographical distribution differences associated with asthma triggers among children with asthma in China. Although the geographical environment, ethnic characteristics, cultural background, and economic conditions may differ between China and other countries, our findings may still provide some reference for improving asthma management in children across different counties.

## METHODS

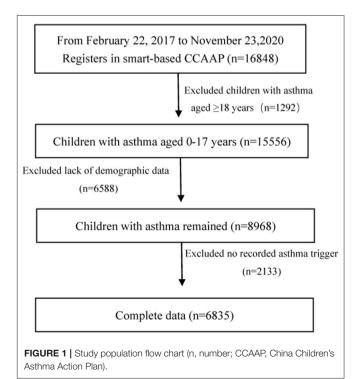
## **Study Design and Setting**

To improve the management of children with asthma in China, the Chinese Children's Asthma Action Plan (CCAAP) was announced in Beijing in 2017. It was formulated by the China National Respiratory Diseases Clinical Medicine Research Center, the Respiratory Group of the Pediatric Branch of the Chinese Medical Association, and the Pediatric Professional Committee of the Chinese Medical Education Association. The CCAAP, which has a paper version and an electronic version, can help children with asthma cope with the loss of asthma control. The smartphone-based CCAAP app was used to help parents better achieve children's asthma management in their homes (9) and could be freely downloaded in China. This is a cross-sectional study based on smartphone-based CCAAP data.

Doctors from 31 provinces in China used the app for asthma management among children. Patients can maintain close contact with their doctors through the app and can send information to doctors through the app. In our study, 326 doctors maintained close contact with their patients. The doctors included pediatricians, pediatric respiratory physicians, and pediatric allergists. When the parents of the patients downloaded the app, they signed an informed consent form.

## **Data Source and Extraction**

This study analyzed data collected by the smartphone-based CCAAP app among children with asthma from February 22, 2017, to November 23, 2020. The patients' demographic characteristics (year of birth, sex, and geographical distributions) and other information (asthma triggers, history of inhalant allergen sensitization) were collected when the patients started



Abbreviations: AAP, asthma action plan; CCAAP, Chinese Children's Asthma Action Plan; URI, upper respiratory infection; RV, rhinovirus; PCV13, 13-valent pneumococcal conjugate vaccine; PPV23, pneumococcal polysaccharide 23-valent vaccine; EIB, exercise-induced bronchoconstriction; AH, absolute humidity; SABA, short-acting Beta2 agonist; ETS, environmental tobacco smoke.

to use the app. The inclusion criteria were as follows: (1) only questionnaires answered completely concerning age, sex, geographical distributions, and asthma triggers were considered appropriate for the study; (2) only children with asthma aged 0-17 years were included.

### Subgroups

Subgroup analyses of asthma triggers were conducted by age, sex, and geographical distribution. Age classification of patients was based on whether they were younger than 6 years old. All patients were divided into a <6-year group and a 6–17-year group. The sex subgrouping was based on boy and girl. According to the principle of combining the level of economic and technological development with geographical distributions in China, the geographical distribution subgroups consisted of the western region, the central region, and the eastern region.

TABLE 1   Patient baseline characteristics.								
Factors	N (%)	Mean $\pm$ SD (years)						
Age								
All participants	6,835	$6.7\pm3.2$						
<6 years	3,277 (47.9%)	$4.2 \pm 1.4$						
6-17 years	3,558 (52.1%)	$9.1 \pm 2.3$						
Sex	6,835							
Воу	4,613 (67.5%)							
Girl	2,222 (32.5%)							
Geographical distribution #	6,835							
Eastern region	3,696 (54.1%)							
Central region	789 (11.5%)							
Western region	2350 (34.4%)							
History of inhalant allergen sensitization	5,011*							
Dust mites	3,402 (67.9%)							
Mold	1,072 (21.4%)							
Cockroaches	286 (5.7%)							
Pets	746 (14.9%)							
Spring pollen	1,020 (20.4%)							
Autumn pollen	930 (18.6%)							
The number of asthma triggers	6,835							
One asthma trigger	3,143 (46.0%)							
Two asthma triggers	1,578 (23.1%)							
Three asthma triggers	1,212 (17.7%)							
Four asthma triggers	507 (7.4%)							
Five or more asthma triggers	395 (5.8%)							

\*The total number of participants is 6,835 among them 5,011 participants that had reported history of inhalant allergen sensitization.

# Eastern region: Fujian (n = 1119), Shandong (n = 630), Beijing (n = 575), Hebei (n = 401), Tianjin (n = 388), Liaoning (n = 273), Guangxi (n = 270), Guangdong (n = 98), Jiangsu (n = 78), Shanghai (n = 67), Zhejiang (n = 49), and Hainan (n = 18).

Central region: Inner Mongolia (n = 244), Shaanxi (n = 178), Hunan (n = 145), Henan (n = 141), Jiangxi (n = 127), Anhui (n = 88), Hubei (n = 74), Heilongjiang (n = 26), and Jilin (n = 10).

Western region: Shaanxi (n = 824), Chongqing (n = 231), Yunnan (n = 216), Guizhou (n = 198), Xinjiang (n = 153), Sichuan (n = 77), Gansu (n = 64), Qinghai (n = 39), Ningxia (n = 32), and Tibet (n = 2).

#### **Perceived Asthma Triggers and Allergens**

When patients registered in the app, they needed to report whether asthma attacks had previously been triggered by any of the following eight factors: upper respiratory infection (URI), allergen sensitization, exercise, emotional disturbances, pungent odors, air pollution/smog, weather change, and tobacco smoke.

Data regarding the history of inhalant allergen sensitization were collected. Specifically, inhalant allergens included mites, mold, cockroaches, pets, spring pollen, and autumn pollen.

## **Statistics**

Quantitative data are presented as the mean and SD. Frequency and percentage are used to represent categorical data. The chisquare test was to compare categorical clinical variables. p < 0.05were considered statistically significant. Data were analyzed using SPSS 25.0 (SPSS Inc., USA).

# RESULTS

#### **Baseline Characteristics**

From February 22, 2017, to November 23, 2020, 16,848 children with asthma used the smartphone-based CCAAP app. We excluded 1,292 patients aged  $\geq$ 18 years. In addition, 8,721 patients with incomplete data on age, sex, geographical distribution, and asthma triggers were also excluded. In total,

TABLE 2 | Age distribution by asthma trigger.

Factors	N (%) (N = 6,835)	<6 years	6-17 years	Mean age (years)
URI				
Yes	5,316 (77.8%)	$4.2\pm1.4$	$9.0\pm2.3$	$6.6\pm3.1$
No	1,519 (22.2%)	$4.2\pm1.4$	$9.5\pm2.5$	$7.3\pm3.3$
Allergen	sensitization			
Yes	2,145 (31.4%)	$4.4\pm1.4$	$9.4\pm2.4$	$7.3\pm3.2$
No	4,690 (68.6%)	$4.1\pm1.4$	$9.0\pm2.3$	$6.5\pm3.1$
Exercise				
Yes	1,473 (21.6%)	$4.5\pm1.4$	$9.4\pm2.5$	$7.3\pm3.2$
No	5,362 (78.4%)	$4.1\pm1.4$	$9.0\pm2.3$	$6.6\pm3.1$
Emotiona	al disturbances			
Yes	390 (5.7%)	$4.4\pm1.4$	$9.3\pm2.6$	$6.8\pm3.2$
No	6,445 (94.3%)	$4.2 \pm 1.4$	$9.1\pm2.3$	$6.7\pm3.2$
Pungent	odors			
Yes	741 (10.8%)	$4.4\pm1.4$	$9.6\pm2.6$	$7.5\pm3.3$
No	6,094 (89.2%)	$4.2 \pm 1.4$	$9.1\pm2.3$	$6.7\pm3.1$
Air pollut	ion/smog			
Yes	885 (12.9%)	$4.7\pm1.4$	$9.4 \pm 2.4$	$7.8\pm3.1$
No	5,950 (87.1%)	$4.1\pm1.4$	$9.1\pm2.3$	$6.6\pm3.1$
Weather	change			
Yes	2,462 (36.0%)	$4.3\pm1.4$	$9.2\pm2.3$	$6.9 \pm 3.1$
No	4,373 (64.0%)	$4.1\pm1.4$	$9.1 \pm 2.4$	$6.7 \pm 3.2$
Tobacco	smoke			
Yes	303 (4.4%)	$4.3\pm1.6$	$9.9\pm2.6$	$7.8\pm3.5$
No	6,532 (95.6%)	$4.2\pm1.4$	$9.1 \pm 2.3$	$6.7 \pm 3.1$

6,835 patients were included. **Figure 1** shows the patient screening procedure.

**Table 1** provides the baseline characteristics of the patients. The mean age of all patients was 6.7 years. Boys comprised the majority of the patients (67.5%). Most patients were from the eastern region in China, accounting for 54.1% of the patient sample.

**Table 2** shows the mean age of patients by asthma trigger. The mean age of children across all asthma triggers in the <6-yearold group was approximately 4 years old. In the 6–17-year-old group, the mean age of children with different asthma triggers was approximately 9 years old. There were 2,145 patients with the asthma trigger of allergen sensitization, and among them, 2,090 patients reported the type of inhalant allergen sensitization (**Figure 2**).

# Asthma Trigger Distribution Across Subgroups

**Figure 3** and **Table 3** describe the distributions of asthma triggers by subgroup. Patients with exercise-triggered asthma showed sex differences. The total percentage of patients reporting exercise-triggered asthma was 21.6%. Boys had a higher rate of exercise-triggered asthma when compared with girls (boys vs. girls, 22.5 vs. 19.7%, p < 0.05). However, no sex differences were found when examining other asthma triggers.

The proportion of patients with asthma triggered by URI in the <6-year-old group was higher than that among patients in the 6- to 17-year-old group (80.9 vs. 74.9%, p < 0.001). For five asthma triggers, the percentage of patients reporting them was higher in the 6- to 17-year-old group than in the <6-year-old group: allergen sensitization (<6 vs. 6–17 years, 26.6 vs. 35.8%, p < 0.001), exercise (19.3 vs. 23.7%, p < 0.001), pungent odors (<6 vs. 6–17 years, 8.8 vs. 12.7%, p < 0.001), air pollution/smog (<6 vs. 6–17 years, 9.4% vs. 16.2%, p < 0.001), and tobacco smoke (<6 vs. 6–17 years, 3.5% vs. 5.3%, p < 0.001).

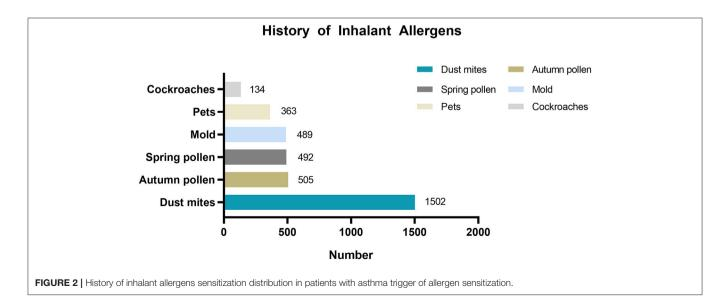
When examining geographical distribution, allergen sensitization was reported to be the most common asthma trigger in patients from the eastern region (eastern region vs. central region vs. western region, 35.0 vs. 24.6 vs. 28.0%, p < 0.001). Exercise as an asthma trigger was found to be the highest in patients from the central region (eastern region vs. central region vs. western region, 21.6 vs. 24.8 vs. 20.4%, p < 0.05). However, air pollution/smog as an asthma trigger was the lowest in the patients from the western region (eastern region vs. central region vs. western region, 14.1 vs. 14.1 vs. 10.8%, p < 0.05).

## DISCUSSION

This study analyzed the distribution of several asthma triggers according to age, sex, and geographical distribution and found sex differences only in patients with exercise-triggered asthma. The proportion of patients with asthma triggered by URI was higher among patients <6 years old than among those 6-17 years old. By contrast, five other asthma triggers were more prevalent in the 6-17-year-old group than in the <6-year-old group: asthma triggers of allergen sensitization, exercise, pungent odors, air pollution/smog, and tobacco smoke. Allergen sensitization was reported more often in patients from the eastern region than in the other two regions. Exercise as an asthma trigger was reported more often in patients from the central region. Air pollution/smog as an asthma trigger was found less often among patients from the western region than among those in the other two regions. Based on the characteristics of different asthma triggers in children with asthma, corresponding prevention strategies are needed.

#### URI

In the present study, URI was the most frequently reported asthma trigger among patients. This finding supports previous



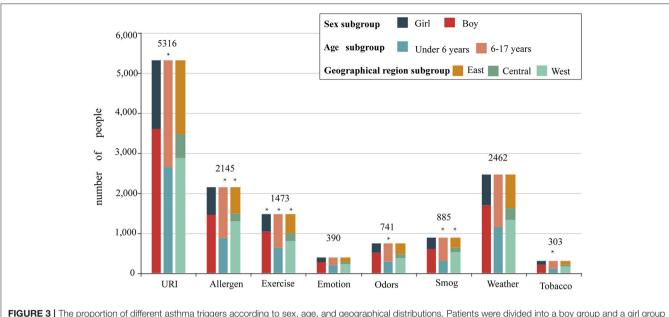


FIGURE 3 | The proportion of different asthma triggers according to sex, age, and geographical distributions. Patients were divided into a boy group and a girl group according to sex; patients were divided into a <6-year-old group and a 6- to 17-year-old group according to age; and patients were divided into an eastern region group, a central region group, and a western region group according to geographical distributions.

#### TABLE 3 | The distribution of asthma triggers among subgroups.

	Total number	URI	Allergen sensitization	Exercise	Emotional disturbances	Pungent odors	Air pollution/smog	Weather change	Tobacco smoke
Sex									
Воу	4,613	3,597 (78.0%)	1,456 (31.6%)	1,036 (22.5%)	272 (5.9%)	508 (11.0%)	596 (12.9%)	1,692 (36.7%)	207 (4.5%)
Girl	2,222	1,719 (77.4%)	689 (31.0%)	437 (19.7%)	118 (5.3%)	233 (10.5%)	289 (13.0%)	770(34.7%)	96 (4.3%)
χ <sup>2</sup>		0.326	0.214	6.911	0.957	0.430	0.010	2.670	0.099
<i>p</i> -value		0.568	0.643	0.009*	0.328	0.512	0.921	0.102	0.754
Age									
<6 years	3,277	2,651 (80.9%)	873 (26.6%)	631 (19.3%)	195 (6.0%)	289 (8.8%)	308 (9.4%)	1,147 (35.0%)	115 (3.5%)
6–17 years	3,558	2,665 (74.9%)	1,272 (35.8%)	842 (23.7%)	195 (5.5%)	452 (12.7%)	577 (16.2%)	1,315 (37.0%)	188 (5.3%)
χ <sup>2</sup>		35.476	65.747	19.619	0.700	26.633	70.355	2.836	12.680
<i>p</i> -value		< 0.001*	<0.001*	<0.001*	0.403	< 0.001*	<0.001*	0.092	< 0.001*
Geographical di	stribution								
Eastern region	3,696	2,874 (77.8%)	1,293 (35.0%)	798 (21.6%)	221 (6.0%)	374 (10.1%)	521 (14.1%)	1,326 (35.9%)	168 (4.5%)
Central region	789	597 (75.7%)	194 (24.6%)	196 (24.8%)	50 (6.3%)	99 (12.5%)	111 (14.1%)	290 (36.8%)	38 (4.8%)
Western region	2,350	1,845 (78.5%)	658 (28.0%)	479 (20.4%)	119 (5.1%)	268 (11.4%)	253 (10.8%)	846 (36.0%)	97 (4.1%)
χ <sup>2</sup>		2.768	51.660	6.953	2.899	5.141	15.129	0.219	0.901
<i>p</i> -value		0.251	< 0.001*	0.031*	0.235	0.076	0.001*	0.896	0.637

\*p < 0.05.

observations that asthma triggered by URI was prevalent in children with asthma (10). We also found that patients with URI as an asthma trigger were mainly localized in the <6-year-old group. Similar results were observed in the study of Jacobson et al. According to their report, respiratory infections were commonly found in preschool-age children and had negative impacts with asthma exacerbations (11). Viral infections are the leading cause of asthma exacerbation, especially in preschool-age children (12). A wide range of viruses can cause URI, with rhinovirus (RV) as the most commonly identified pathogen, particularly subtypes A and C (13). In addition, respiratory syncytial virus (RSV) and influenza virus are also common in daily medical practice. However, there is no safe and effective vaccine against RSV or RV at present. Currently, reducing asthma exacerbates, children with asthma can be recommended to receive influenza vaccines (14). In terms of drug treatment, palivizumab can be

used for RSV prophylaxis. Multiple studies have shown that palivizumab can reduce the frequency of wheezing and the risk of asthma development (15–17). An animal experimental study showed that prophylactic azithromycin effectively reduced the severity of RSV infection (18). More clinical studies are needed to confirm this. Immunomodulators have a potential role in URI prevention, such as lysate and probiotics. At present, clinical trials have confirmed that OM-85 is effective and sufficiently safe for the prevention of respiratory tract infections (19, 20). More studies are needed to prove the benefits of immunomodulators and clarify their appropriate usage and dosages.

## Allergen Sensitization

Our results showed that the proportion of patients who reported asthma triggered by allergen sensitization was higher in the 6-17-year-old group than in the <6-year-old group. It is consistent with a study in Italy, Dondi et al. (21) found asthma exacerbation triggered by allergen sensitization mainly concentrated in children aged 6 or more. Darrow et al. (22) reported that pollen had a strong correlation with the increase in asthma and wheeze-related emergency department visits, especially in children aged 5-17 years old. We found that the proportion of patients who had reported asthma trigger of allergen sensitization in the eastern region was higher than that in the other two regions. Allergen sensitization may be related to the different geographic environments. Charpin et al. (23) found that the prevalence of House dust mites (HDM) allergen sensitization was related to the geographic environment. One of the strategies to prevent asthma exacerbations of children is to minimize the allergen in the environment. In addition to avoiding contact with allergens as much as possible, some indoor interventions, such as the use of air purifiers and the installation of ventilation systems, can also play an influential role (24).

## Exercise

In our study, a higher percentage of boys reported asthma triggered by exercise than girls, and the percentage was also higher in the 6-17-year-old group than in the <6-year-old group. A study in Japan found that age was associated with exercise-induced wheezing. They found a higher prevalence of exercise-induced wheezing among junior and high school pupils than primary school pupils (25). The study of Nigerian children with asthma reported that children with severe exercise-induced bronchoconstriction (EIB) were slightly older and more obese than children with non-severe EIB (26). In addition, our results showed that the proportion of patients who reported exercise-triggered asthma was the highest in the central region when compared to the other regions. This may be related to the cold and dry climate in the central region. Compared with warm, dry air, hyperventilation with cold, dry air produces a smaller increase in airway blood flow (27). Previous studies have shown that a higher absolute humidity (AH) of air is associated with a lower incidence of EIB after outdoor exercise tests in children (28). There are two potential preventive measures. First, good baseline control will reduce the incidence rate of EBI. Second, warming up before exercise training and using a short-acting Beta2 agonist (SABA) before exercise training can effectively avoid the exacerbation of asthma (29).

## **Emotional Disturbances**

We found that the percentage of patients with asthma triggered by emotional disturbances did not differ by sex, age, or geographical distribution. The results of previous studies differ from ours. There was a significant difference in the onset age of asthma symptoms between crying-induced bronchospasm (CIB) and non-CIB groups. Among patients with asthma symptoms, CIB children under 1 year old accounted for a larger proportion (30). Liangas et al. (31) reported that age was a significant determinant of mirth-triggered asthma, with the older age group showing a higher percentage of mirthtriggered asthma than the younger age group. Our research did not further classify emotional disturbances as crying or mirth. This may be the reason why our results are different from those of other studies. Severe psychological problems could increase the likelihood of asthma exacerbations (32, 33). Emotional fluctuations may come from the stress and pressure of childhood. Stress can increase airway inflammation and reduce the patients' response to short-acting bronchodilators and corticosteroids, resulting in poor asthma control (34, 35). In addition, emotional disturbances can also lead to other diseases manifesting as coughing and wheezing, such as tic cough, somatic cough syndrome, and cardiovascular disease. It is important to properly identify an asthma attack, especially during the COVID-19 pandemic. When observing children's psychological problems, parents should communicate in time, strive for professional help, relieve their pressure, and help children improve their emotion regulation ability.

## **Pungent Odors**

In our study, the proportion of patients who had asthma triggered by pungent odors was higher in the 6-17-yearold group than in the <6-year-old group. Previous studies have shown that patients with asthma report symptoms from exposure to odors and pungent chemicals (36, 37). A pungent odor can stimulate the trigeminal nerve and promote the release of neuropeptide mediators, which may trigger the asthma exacerbation. In addition, the influence of pungent odors on asthma attacks may be caused by cognitive mechanisms. Jaén et al. (38) found that the same odor was perceived as more irritating, when it was described as "harmful" than described as "healthful". Children with asthma are generally afraid of inhaling pungent odors, which will adversely affect their health. In addition to avoiding exposure to pungent odors, patients also need to change their inherent perception.

## Weather Changes

Although the proportion of patients reporting weather changes as a trigger also did not differ by sex, age, or geographical location in our study, weather changes had effects on asthma attacks. Previous studies found that temperature changes and heavy precipitation were associated with asthma attacks (39, 40). A study in Shanghai found that regardless of the cold or warm season, high diurnal temperature differences, low relative humidity, and wind speed were all associated with a high risk of acute asthma exacerbation in children (41). Children with asthma and their parents should monitor the weather changes and avoid exposure to large temperature changes.

## **Air Pollution/Smog**

We found that the proportion of patients with air pollution/smog as an asthma trigger was higher in the 6-17-year-old group than in the <6-year-old group. Silverman et al. (42) found that PM2.5 and ozone were related to the increased risk of asthma hospitalizations. The estimated risks are age-dependent, with the strong associations appearing for the group age 6-18 years. In our study, the proportion of patients with air pollution/smog as an asthma trigger was the lowest in the western region when compared with the other two regions. Different areas have different levels of air pollution. Most cities in the western region are at high altitudes and are slightly polluted (43). In our study, we did not find the sex difference among patients with air pollution/smog as an asthma trigger. A multicity study in China has similar results, which reported that elevated concentrations of PM10 and NO2 were associated with increased hospital outpatient visits for asthma (44). Strickland et al. (45) found that air pollution was related to wheezing. In the daily management of asthma, environmental factors need to be considered, especially for children with severe or poorly controlled asthma. Clinicians should recommend patients to minimize outdoor activities during periods of poor air quality (46).

## **Tobacco Smoke**

In our study, the proportion of patients with tobacco smoketriggered asthma was higher in the 6-17-year-old group than in the <6-year-old group. Children 6-17 years of age are affected not only by family members' smoking at home but also by more opportunities to be exposed to secondhand smoke in public places. Some older children may even actively smoke. A previous study has reported similar results with ours. Children between 1 and 6 years old were less affected by passive smoking. It was clear that the longer the duration of passive smoking was, the greater the impact on lung function (47). In our study, we did not observe a difference by sex in the proportion of patients with asthma triggered by tobacco smoke. However, Dong et al. (48) found an association between asthma-related symptoms and environmental tobacco smoke (ETS) exposure in boys but not in girls. Boys may be more susceptible to ETS than girls. ETS was the prevalent respiratory irritant, including nicotine, carbon monoxide, benzene, formaldehyde, and acrolein. When exposed to ETS, the prevalence of wheezing has been reported to increase (49). Wang et al. (50) found that ETS exposure was also associated with severe asthma attacks. Even under low-level exposure to ETS, children with asthma continue to show poor asthma control (51). Children with asthma and their families need to be aware of the hazards of ETS and understand that there is no safe level of ETS exposure. A tobacco-free environment is beneficial for children with asthma and requires the joint efforts of families and society.

## Advantages and Disadvantages

This article is the first large-scale multicenter study of asthma triggers in children with asthma based on CCAAP application data. This study will be the foundation for the related followup clinical research. It is of great significance to fully understand asthma triggers to support better management of children with asthma. In order to better prevent asthma attacks in children, targeted measures of different ages, sex, and geographical distributions should be implemented for asthma triggers.

Asthma attack data from self-reports are not as accurate as those recorded at the emergency department. We analyzed data about asthma triggers reported by parents/participants when registering the CCAAP application. However, we did not analyze the specific asthma triggers for each time an asthma attack was recorded in the app. We will study this point in depth in the future. In addition, this study analyzed each asthma trigger independently but did not further analyze the interactions between them. Instead, we focused on differences by age, sex, and geographical distribution for each asthma trigger. Finally, we did not record the specific types of allergens associated with each asthma exacerbation for patients with asthma trigger of allergen sensitization. However, as a supplement, we analyzed the history of inhalation allergens. The following research will further analyze the relationship between symptoms and asthma triggers to supplement this study field.

# CONCLUSION

Children with asthma reported different asthma triggers, both allergenic and nonallergenic. Age, sex, and geographical distribution affected specific asthma triggers. Preventive measures can be taken to avoid asthma attacks based on the specific asthma trigger.

# DATA AVAILABILITY STATEMENT

The original contributions presented in the study are included in the article/supplementary material, further inquiries can be directed to the corresponding author.

# **ETHICS STATEMENT**

The studies involving human participants were reviewed and approved by Beijing Children's Hospital Ethics Committee. When the parents of the patients downloaded the app, they signed an informed consent form.

# **AUTHOR CONTRIBUTIONS**

CZ drafted the initial manuscript, collected data, and carried out initial analyses. YK designed the data

collection instruments and coordinated and supervised data collection. KS conceptualized and designed the study, and reviewed and revised the manuscript. All authors approved the final version of the manuscript as submitted.

## REFERENCES

- 1. Global Asthma Network. *The Global Asthma Report.* (2014). Available online at: http://globalasthmareport.org/2014/Global\_Asthma\_Report\_2014.pdf.
- 2. Bousquet J, Bousquet PJ, Godard P, Daures JP. The public health implications of asthma. *Bull World Health Organ.* (2005) 83:548–54. doi: 10.1590/S0042-96862005000700016
- Global Initiative for Asthma Executive Committee. Global Strategy for Asthma Management and Prevention. (2021). Available online at: https://ginasthma. org/wp-content/uploads/2021/05/GINA-Main-Report-2021-V2-WMS.pdf.
- Kansen HM, Le TM, Meijer Y, Uiterwaal CSPM, Knulst AC, van der Ent CK, et al. Perceived triggers of asthma impair quality of life in children with asthma. *Clin Exp Allergy*. (2019) 49:980–9. doi: 10.1111/cea.13407
- Gautier C, Charpin D. Environmental triggers and avoidance in the management of asthma. J Asthma Allergy. (2017) 10:47–56. doi: 10.2147/JAA.S121276
- Castillo JR, Peters SP, Busse WW. Asthma Exacerbations: Pathogenesis, prevention, and Treatment. J Allergy Clin Immunol Pract. (2017) 5:918– 27. doi: 10.1016/j.jaip.2017.05.001
- Ramsahai JM, Hansbro PM, Wark PAB. Mechanisms and management of asthma exacerbations. *Am J Respir Crit Care Med.* (2019) 199:423– 32. doi: 10.1164/rccm.201810-1931CI
- Qi ZY, Duan J, Zhang Q, Cao ZL, Dai M, Xiong JJ, et al. Epidemiological survey of childhood asthma in Kunming City, China. *Chin. J. Contemp. Pediatr.* (2014) 16:910–3. doi: 10.3969/j.issn.1003-4706.2016.08.009
- Zhu K, Xiang L, Shen K. Efficacy of Chinese Children's Asthma Action Plan in the management of children with asthma. *Allergy Asthma Proc.* (2020) 41:e3–e10. doi: 10.2500/aap.2020.41.190010
- Xu D, Wang Y, Chen Z, Li S, Cheng Y, Zhang L, et al. Prevalence and risk factors for asthma among children aged 0-14 years in Hangzhou: a crosssectional survey. *Respir Res.* (2016) 17:122. doi: 10.1186/s12931-016-0439-z
- Jacobson JS, Goldstein IF, Canfield SM, Ashby-Thompson M, Husain SA, Chew GL, et al. Early respiratory infections and asthma among New York City Head Start children. J Asthma. (2008) 45:301–8. doi: 10.1080/02770900801911186
- 12. Moser S, Peroni DG, Comberiati P, Piacentini GL. Asthma and viruses: is there a relationship? *Front Biosci (Elite Ed)*. (2014) 6:46–54. doi: 10.2741/e689
- Kennedy JL, Pham S, Borish L. Rhinovirus and asthma exacerbations. *Immunol Allergy Clin North Am.* (2019) 39:335– 44. doi: 10.1016/j.iac.2019.03.003
- Edwards MR, Walton RP, Jackson DJ, Feleszko W, Skevaki C, Jartti T, et al. EAACI anti-infectives in asthma and asthma exacerbations task force. The potential of anti-infectives and immunomodulators as therapies for asthma and asthma exacerbations. *Allergy*. (2018) 73:50–63. doi: 10.1111/all.13257
- Robinson RF, Nahata MC. Respiratory syncytial virus (RSV) immune globulin and palivizumab for prevention of RSV infection. *Am J Health Syst Pharm.* (2000) 57:259–64. doi: 10.1093/ajhp/57.3.259
- Wong SK, Li A, Lanctôt KL, Paes B. Adherence and outcomes: a systematic review of palivizumab utilization. *Expert Rev Respir Med.* (2018) 12:27– 42. doi: 10.1080/17476348.2018.1401926
- Igde M, Kabasakal H, Ozturk O, Karatekin G, Aygun C. Palivizumab prophylaxis, respiratory syncytial virus and subsequent development of asthma. *Minerva Pediatr.* (2018) 70:252–9. doi: 10.23736/S0026-4946.16.04368-1
- Mosquera RA, De Jesus-Rojas W, Stark JM, Yadav A, Jon CK, Atkins CL, et al. Role of prophylactic azithromycin to reduce airway inflammation and mortality in a RSV mouse infection model. *Pediatr Pulmonol.* (2018) 53:567– 74. doi: 10.1002/ppul.23956

# FUNDING

National Key R&D Program of China (2016YFC0901103) provides financial support during the literature searching and data collection.

- Cardinale F, Lombardi E, Rossi O, Bagnasco D, Bellocchi A, Menzella F. Epithelial dysfunction, respiratory infections and asthma: the importance of immunomodulation. A focus on OM-85. *Expert Rev Respir Med.* (2020) 14:1019–26. doi: 10.1080/17476348.2020.1793673
- Esposito S, Jones MH, Feleszko W, Martell JAO, Falup-Pecurariu O, Geppe N, et al. Prevention of new respiratory episodes in children with recurrent respiratory infections: an expert consensus statement. *Microorganisms*. (2020) 8:1810. doi: 10.3390/microorganisms8111810
- Dondi A, Calamelli E, Piccinno V, Ricci G, Corsini I, Biagi C, et al. Acute asthma in the pediatric emergency department: infections are the main triggers of exacerbations. *Biomed Res Int.* (2017) 2017:9687061. doi: 10.1155/2017/9687061
- Darrow LA, Hess J, Rogers CA, Tolbert PE, Klein M, Sarnat SE. Ambient pollen concentrations and emergency department visits for asthma and wheeze. J Allergy Clin Immunol. (2012) 130:630–8.e4. doi: 10.1016/j.jaci.2012.06.020
- 23. Charpin D, Ramadour M, Lavaud F, Raherison C, Caillaud D, de Blay F, et al. Climate and allergic sensitization to airborne allergens in the general population: data from the french six cities study. *Int Arch Allergy Immunol.* (2017) 172:236–41. doi: 10.1159/000471511
- Ahluwalia SK, Matsui EC. Indoor environmental interventions for furry pet allergens, pest allergens, and mold: looking to the future. *J Allergy Clin Immunol Pract.* (2018) 6:9–19. doi: 10.1016/j.jaip.2017. 10.009
- Murakami Y, Honjo S, Odajima H, Adachi Y, Yoshida K, Ohya Y, et al. Exercise-induced wheezing among Japanese pre-school children and pupils. *Allergol Int.* (2014) 63:251–9. doi: 10.2332/allergolint.13-OA-0644
- Kuti BP, Kuti DK, Teague WG. Determinants of severe exercise-induced bronchoconstriction in Nigerian children with asthma. *Pediatr Pulmonol.* (2020) 55(Suppl. 1):S51–S60. doi: 10.1002/ppul.24609
- Minic PB, Sovtic AD. Exercise intolerance and exercise-induced bronchoconstriction in children. *Front Biosci (Elite Ed).* (2017) 9:21–32. Published (2017). Jan 1. doi: 10.2741/e782
- Tikkakoski AP, Tikkakoski A, Kivistö JE, Huhtala H, Sipilä K, Karjalainen J, et al. Association of air humidity with incidence of exerciseinduced bronchoconstriction in children. *Pediatr Pulmonol.* (2019) 54:1830–36. doi: 10.1002/ppul.24471
- Lang JE. The impact of exercise on asthma. Curr Opin Allergy Clin Immunol. (2019) 19:118–25. doi: 10.1097/ACI.00000000000510
- Weinstein AG. Crying-induced bronchospasm in childhood asthma. J Asthma. (1984) 21:161–5. doi: 10.3109/02770908409077415
- Liangas G, Morton JR, Henry RL. Mirth-triggered asthma: is laughter really the best medicine? *Pediatr Pulmonol.* (2003) 36:107–12. doi: 10.1002/ppul.10313
- Sandberg S, Paton JY, Ahola S, McCann DC, McGuinness D, Hillary CR, et al. The role of acute and chronic stress in asthma attacks in children. *Lancet.* (2000) 356:982–7. doi: 10.1016/S0140-6736(00)02715-X
- Wood BL, Lim J, Miller BD, Cheah PA, Simmens S, Stern T, et al. Family emotional climate, depression, emotional triggering of asthma, and disease severity in pediatric asthma: examination of pathways of effect. J Pediatr Psychol. (2007) 32:542–51. doi: 10.1093/jpepsy/jsl044
- Landeo-Gutierrez J, Forno E, Miller GE, Celedón JC. Exposure to violence, psychosocial stress, and asthma. Am J Respir Crit Care Med. (2020) 201:917– 22. doi: 10.1164/rccm.201905-1073PP
- Miller GE, Chen E. Life stress and diminished expression of genes encoding glucocorticoid receptor and beta2-adrenergic receptor in children with asthma. *Proc Natl Acad Sci USA*. (2006) 103:5496–501. doi: 10.1073/pnas.0506312103

- Baldwin CM, Bell IR, O'Rourke MK. Odor sensitivity and respiratory complaint profiles in a community-based sample with asthma, hay fever, and chemical odor intolerance. *Toxicol Ind Health.* (1999) 15:403– 9. doi: 10.1177/074823379901500314
- Elberling J, Linneberg A, Dirksen A, Johansen JD, Frølund L, Madsen F, et al. Mucosal symptoms elicited by fragrance products in a population-based sample in relation to atopy and bronchial hyper-reactivity. *Clin Exp Allergy*. (2005) 35:75–81. doi: 10.1111/j.1365-2222.2005.02138.x
- Jaén C, Dalton P. Asthma and odors: the role of risk perception in asthma exacerbation. J Psychosom Res. (2014) 77:302– 8. doi: 10.1016/j.jpsychores.2014.07.002
- Mireku N, Wang Y, Ager J, Reddy RC, Baptist AP. Changes in weather and the effects on pediatric asthma exacerbations. *Ann Allergy Asthma Immunol.* (2009) 103:220–4. doi: 10.1016/S1081-1206(10)60185-8
- Schinasi LH, Kenyon CC, Moore K, Melly S, Zhao Y, Hubbard R, et al. Heavy precipitation and asthma exacerbation risk among children: a case-crossover study using electronic health records linked with geospatial data. *Environ Res.* (2020) 188:109714. doi: 10.1016/j.envres.2020.109714
- Hu Y, Cheng J, Jiang F, Liu S, Li S, Tan J, et al. Season-stratified effects of meteorological factors on childhood asthma in Shanghai, China. *Environ Res.* (2020) 191:110115. doi: 10.1016/j.envres.2020.110115
- Silverman RA, Ito K. Age-related association of fine particles and ozone with severe acute asthma in New York City. J Allergy Clin Immunol. (2010) 125:367–373.e5. doi: 10.1016/j.jaci.2009.10.061
- 43. Zhao S, Yu Y, Yin D, He J, Liu N, Qu J, et al. Annual and diurnal variations of gaseous and particulate pollutants in 31 provincial capital cities based on *in situ* air quality monitoring data from China national environmental monitoring center. *Environ Int.* (2016) 86:92– 106. doi: 10.1016/j.envint.2015.11.003
- Lu P, Zhang Y, Lin J, Xia G, Zhang W, Knibbs LD, et al. Multi-city study on air pollution and hospital outpatient visits for asthma in China. *Environ Pollut.* (2020) 257:113638. doi: 10.1016/j.envpol.2019.113638
- 45. Strickland MJ, Darrow LA, Klein M, Flanders WD, Sarnat JA, Waller LA, et al. Short-term associations between ambient air pollutants and pediatric asthma emergency department visits. *Am J Respir Crit Care Med.* (2010) 182:307–16. doi: 10.1164/rccm.200908-12010C
- Houdouin V, Dubus JC. What is the impact of outdoor pollution on children's asthma? Arch Pediatr. (2019) 26:487–91. doi: 10.1016/j.arcped.2019.10.007

- Murray AB, Morrison BJ. Passive smoking by asthmatics: its greater effect on boys than on girls and on older than on younger children. *Pediatrics*. (1989) 84:451–9. doi: 10.1203/00006450-198909000-00118
- Dong GH, Cao Y, Ding HL, Ma YN, Jin J, Zhao YD, et al. Effects of environmental tobacco smoke on respiratory health of boys and girls from kindergarten: results from 15 districts of northern China. *Indoor Air.* (2007) 17:475–83. doi: 10.1111/j.1600-0668.2007.00495.x
- 49. Gergen PJ, Fowler JA, Maurer KR, Davis WW, Overpeck MD. The burden of environmental tobacco smoke exposure on the respiratory health of children 2 months through 5 years of age in the United States: Third National Health and Nutrition Examination Survey, 1988 to (1994). *Pediatrics*. (1998) 101:E8. doi: 10.1542/peds.101.2.e8
- Wang Z, May SM, Charoenlap S, Pyle R, Ott NL, Mohammed K, et al. Effects of secondhand smoke exposure on asthma morbidity and health care utilization in children: a systematic review and meta-analysis. *Ann Allergy Asthma Immunol.* (2015) 115:396–401.e2. doi: 10.1016/j.anai.2015.08.005
- Neophytou AM, Oh SS, White MJ, Mak ACY, Hu D, Huntsman S, et al. Secondhand smoke exposure and asthma outcomes among African-American and Latino children with asthma. *Thorax.* (2018) 73:1041– 8. doi: 10.1136/thoraxjnl-2017-211383

**Conflict of Interest:** The authors declare that the research was conducted in the absence of any commercial or financial relationships that could be construed as a potential conflict of interest.

**Publisher's Note:** All claims expressed in this article are solely those of the authors and do not necessarily represent those of their affiliated organizations, or those of the publisher, the editors and the reviewers. Any product that may be evaluated in this article, or claim that may be made by its manufacturer, is not guaranteed or endorsed by the publisher.

Copyright © 2021 Zhang, Kong and Shen. This is an open-access article distributed under the terms of the Creative Commons Attribution License (CC BY). The use, distribution or reproduction in other forums is permitted, provided the original author(s) and the copyright owner(s) are credited and that the original publication in this journal is cited, in accordance with accepted academic practice. No use, distribution or reproduction is permitted which does not comply with these terms.