

## G OPEN ACCESS

**Citation:** Ritter C, Shriver A, McConnachie E, Robbins J, von Keyserlingk MAG, Weary DM (2019) Public attitudes toward genetic modification in dairy cattle. PLoS ONE 14(12): e0225372. https://doi.org/10.1371/journal.pone.0225372

Editor: Zhifeng Gao, University of Florida, UNITED STATES

Received: May 25, 2019

Accepted: November 4, 2019

Published: December 2, 2019

**Copyright:** © 2019 Ritter et al. This is an open access article distributed under the terms of the Creative Commons Attribution License, which permits unrestricted use, distribution, and reproduction in any medium, provided the original author and source are credited.

Data Availability Statement: All relevant data are within the manuscript and its Supporting Information files.

Funding: This research was funded by a grant # SOC007 from Genome BC (www.genomebc.ca) to DMW, MAGvK and AS. While writing this paper CR was supported by a Government of Canada Banting Post-Doctoral Fellowship (banting. fellowships-bourses.gc.ca/en/home-accueil.htm)l. AS work on this was project was supported, in part, by the Wellcome Trust (wellcome.ac.uk) grant # 203132/Z/16/Z. The funders had no role in study **RESEARCH ARTICLE** 

# Public attitudes toward genetic modification in dairy cattle

Caroline Ritter, Adam Shriver<sup>¤a</sup>, Emilie McConnachie, Jesse Robbins<sup>¤b</sup>, Marina A. G. von Keyserlingk, Daniel M. Weary<sup>®</sup>

Animal Welfare Program, Faculty of Land and Food Systems, University of British Columbia, Vancouver, British Columbia, Canada

¤a Current address: Wellcome Centre for Ethics and Humanities, Nuffield Department of Population Health, University of Oxford, Oxford, United Kingdom

¤b Current address: Veterinary Diagnostic & Production Animal Medicine, College of Veterinary Medicine, Iowa State University, 2412 Lloyd, Ames, Iowa, United States of America \* dan.weary@ubc.ca

### Abstract

Genetic modification has been used to create dairy cattle without horns and with increased resistance to disease; applications that could be beneficial for animal welfare, farm profits, and worker safety. Our aim was to assess how different stated purposes were associated with public attitudes toward these two applications using a mixed methods approach. Using an online survey, U.S. participants were randomly assigned to one of ten treatments in a 2 (application: hornless or disease-resistant) x 5 (purposes: improved animal welfare, reduced costs, increased worker safety, all three purposes, or no purpose) factorial design. Each participant was asked to read a short description of the assigned treatment (e.g. hornlessness to improve calf welfare) and then respond to a series of questions designed to assess attitude toward the treatment using 7-point Likert scales (1 = most negative; 7 = most positive). Responses of 957 participants were averaged to creative an attitude construct score. Participants were also asked to explain their response to the treatment. Qualitative analysis of these text responses was used to identify themes associated with the participants' reasoning. Participant attitudes were more favorable to disease resistance than to hornlessness (mean ± SE attitude score: 4.5 ± 0.15 vs. 3.7 ± 0.14). In the 'disease-resistance' group participants had more positive attitudes toward genetic modification when the described purpose was animal welfare versus reduction of costs (contrast = 1.00; 95% CI = 0.12-1.88). Attitudes were less favorable to the 'hornless' application if no purpose was provided versus when the stated purpose was either to improve animal welfare (contrast = 0.95; 95% CI = 0.26-1.64) or when all purposes were provided (contrast = 0.88; 95% CI = 0.19-1.58). Similarly, attitudes were less positive when the stated purpose was to reduce costs versus either improving animal welfare (contrast = 0.86; 95% CI = 0.09-1.64) or when all purposes were provided (contrast = 0.79; 95% CI = 0.02-1.56). Quantitative and qualitative analysis indicated that both the specific application and perceived purpose (particularly when related to animal welfare) can affect public attitudes toward genetic modification.

design, data collection and analysis, decision to publish, or preparation of the manuscript.

**Competing interests:** The authors have declared that no competing interests exist.

#### Introduction

Genetic modification (GM) technology has been applied to agricultural crops to improve disease and herbicide resistance, increase resilience to abiotic stress (e.g. heat and drought), lengthen shelf life, and increase yield (see [1]). GM technology also has the potential to improve production efficiency, nutritional value of food products, health, and welfare of agricultural animals [see 2]. However, there is currently only one GM animal approved for human consumption in the United States (AquAdvantage salmon [3]) and although various GM animals have been developed for use in laboratories (see [4]), the idea remains controversial [5].

Recently, scientists have genetically modified dairy cattle to be hornless and to be resistant to certain diseases [6–8]. The hornless phenotype occurs naturally in some cattle breeds and is controlled by a single dominant gene (*POLLED*). Using CRISPR technology, it is possible to integrate this gene into the genome of other cows [6] thus eliminating the need for surgically removing horns or horn buds. Dehorning (or disbudding) is a common surgical procedure, typically performed without pain mitigation on U.S. dairy farms [9–11]. Thus, producing genetically hornless cattle could reduce the suffering of animals. In a similar vein, inducing disease resistance through GM poses an opportunity to improve animal health and welfare. For example, GM cattle have been developed that are resistant to mastitis [7] and bovine tuberculosis [8]. Mastitis is a painful inflammation of the udder experienced by approximately 25% of U.S. dairy cows each year [12] and bovine tuberculosis is a contagious disease that poses a threat to humans and other species [13].

Besides the potential to improve animal welfare, GM hornless and disease resistant cattle may also provide financial benefits to farmers and others involved in livestock production. For example, farmers may benefit from hornless cattle by saving costs associated with dehorning and from disease resistant cattle by reducing medical expenses and production losses. Additionally, these GM cattle may benefit farm workers. For example, workers benefit from hornless cattle by not having to conduct dehorning surgery or work with horned cattle, and in the case of disease resistance may benefit from having less work, more pleasant working conditions, and being at lower risk of acquiring a zoonotic disease.

Despite these potential benefits, GM animals are often perceived negatively by the public, although US citizens are generally less critical than Europeans [14]. Furthermore, intention to purchase GM products derived from animals is generally lower than the intention to purchase products developed from GM plants [14]. This negative perception may help explain why few foods derived from GM animals have entered the food system, as public opinion influences policymakers, research funding, and markets [15]. Perceived risks, benefits, naturalness, and trust are among the factors that influence public attitudes toward genetically modified products [e.g. 16-24]. If tangible benefits are perceived for specific applications of GM, then people may be more willing to accept any perceived risks [25,26], suggesting that it is important to understand how such benefits are perceived. Modifications perceived to primarily provide an economic advantage for the developer, such as faster growth rates, have been met with more negative public perceptions [27] than those regarded to have more widespread societal advantages, including improved nutrition [28], reduced use of chemicals [29], and reduced need for animals to undergo painful procedures [30]. These results suggest that the perceived benefits associated with the application of GM affect public support.

However, little experimental work has explored how the purpose behind GM of livestock affects public acceptance. Our primary aim was to investigate whether public attitudes toward applications of GM in dairy cattle differed when the purpose behind the GM was to improve animal welfare, increase worker safety or improve economic outcomes. To provide some generality to our findings, and to ground our work in real-world examples, we assessed the effect

of the described purpose using two recently developed modifications in cattle: hornlessness and disease resistance.

#### Materials and methods

The University of British Columbia Behavioral Research Ethics Board approved this study (protocol H17-01354).

#### 2.1. Survey sample and design

One thousand and seventy-seven participants were recruited to take the survey using Amazon Mechanical Turk (www.mturk.com). Amazon Mechanical Turk provides researchers with a sample of individuals that are more diverse than groups generated from standard Internet samples while maintaining comparable reliability [31–33].

Participants first consented to the study. Participation was anonymous and voluntary, meaning participants could quit the survey at any time. Participants were introduced to our survey as follows:

"In the first part of this survey we want to know what you think about different applications of genetic modification for agriculture."

*"Genetic modification is the process of using biotechnology to alter the genetic information (DNA) of an organism to produce a certain trait."* 

"Please tell us what you think about the following statements"

Next, each participant was randomly assigned to one of 10 scenarios using a 2 x 5 study design. The first treatment (with 2 levels) varied the application of genetic modification: modifying cattle to be hornless (i.e. polled) or disease resistant. The second treatment (with 5 levels) varied the described purpose for the GM: improved animal welfare, reduced costs, increased worker safety, all three purposes, or no purpose. See Table 1 for an overview of the 10 scenarios. Using a 7-point Likert scale, participants responded to how good (1 = a very bad thing, 7 = a very good thing), appropriate (1 = totally appropriate, 7 = totally inappropriate) and acceptable (1 = completely unacceptable, 7 = completely acceptable) they considered the proposed modification (n.b. reversal of the second question was used as an attention check for careful reading of responses; responses were recoded for analysis). The wording of these three questions was intentionally complementary and designed to allow the development of a construct used to assess attitudes to the scenario. Next, participants were prompted to "Feel free to say more about why you feel the way you do about this application of genetic modification" in an open-ended response.

We then assessed how effective the GM was perceived to be at achieving different purposes. Participants assigned to one of the 'hornlessness' scenarios were asked each of the following three questions: "How likely is it that genetically modifying cattle to be hornless will improve their welfare / help farmers save costs on veterinary treatment / will help protect workers?" Participants assigned to one of the 'disease resistance' scenarios were asked: "How likely is it that genetically modifying cattle to be disease resistant will improve their welfare / help farmers save costs on veterinary treatment / will help farmers save costs on veterinary treatment will improve their welfare / help farmers save costs on veterinary treatment / will help protect workers?" All questions were asked using a 7-point Likert scale with 1 = very unlikely, 7 = very likely.

Participants then responded to five true or false questions designed to test knowledge of GM [34]. Each of these five questions was accompanied by a follow-up question asking how

Application	Purpose	Question wording for each scenario		
Hornlessness	Animal welfare	"Genetically modifying cattle to be hornless in order to improve their welfare b eliminating the need for dehorning surgery would be"		
	Cost	"Genetically modifying cattle to be hornless in order to save costs by eliminatin the need for dehorning surgery would be"		
	Worker safety	"Genetically modifying cattle to be hornless in order to protect farm workers wh work with livestock from the risk of injury would be"		
	None	"Genetically modifying cattle to be hornless would be"		
	All	"Genetically modifying cattle to be hornless in order to improve animal welfare save costs, and protect farm workers by eliminating the need for dehorning surgery would be"		
Disease resistance	Animal welfare	"Genetically modifying cattle to be disease resistant in order to improve their welfare would be"		
	Cost	"Genetically modifying cattle to be disease resistant in order to reduce the costs veterinary treatment would be"		
	Worker safety	"Genetically modifying cattle to be disease resistant in order to reduce the risk farm workers contracting a disease would be"		
	None	"Genetically modifying cattle to be disease resistant would be"		
	All	"Genetically modifying cattle to be disease resistant in order to improve anim welfare, eliminate the risk of workers contracting a disease, and reduce the co associated with sick cows would be"		

Table 1. Overview of the 10 scenarios, assessing two applications of genetic modification (GM) and five different purposes for doing so.

https://doi.org/10.1371/journal.pone.0225372.t001

certain they were about their response (1 = not at all certain, 5 = very certain). The order of these questions was randomized. Participants were then asked to rate their perceptions (1 = strongly agree, 5 = strongly disagree) of 10 different types of animal use (e.g. for laboratory testing, breeding for skin, hunting), as part of the Attitudes toward Animal Scale [35]. Participants were also asked the same questions but from the perspective of the "average" American ("Please tell us how much you think the average American agrees or disagrees with the following statements"). Lastly, participants were asked a series of generic demographic questions including age, sex, income, education, marital status, number of children in household, political and religious affiliations, and a few project-specific demographic questions such as dietary preferences and number of pets. Upon completion, participants were debriefed, thanked, and paid 0.57 USD.

#### 2.2. Sampling weights

Iterative proportional fitting was used to adjust the obtained sample to U.S. census data. Specifically, sex, age, and education microdata were obtained from the American Community Survey [36] and sample weights were generated accordingly using the *ipfweight* statement in Stata IC15.0 (StataCorp LP, College Station, TX). Weights were trimmed at a lower threshold of 0.2 and an upper threshold of 5 to avoid extreme influence of a particular data point [37]. All subsequent results are reported using these adjusted sample weights.

#### 2.3. Analysis of quantitative survey data

Stata IC15.0 (StataCorp LP, College Station, TX) was used for statistical analysis, with a P-value < 0.05 considered significant. After ensuring internal consistency (Cronbach's alpha = 0.90) an attitude score was created by averaging each participant's answers to the questions of how good, appropriate, and acceptable they considered the GM. Knowledge of GM was calculated by adding up correct answers to the 5 knowledge questions, and confidence in

knowledge was assessed by averaging the 5 confidence questions following the knowledge assessments (Cronbach's alpha = 0.72). Additionally, two constructs were created for the self-perceived Attitudes toward Animals Scale (Cronbach's alpha = 0.83) and perceived Attitudes toward Animals Scale for the average American (Cronbach's alpha = 0.76).

To validate the efficacy of our purpose treatment we assessed whether the perceived effectiveness of GM to improve welfare, worker safety, or reduce cost was influenced by the initially provided purpose. A new variable was coded as 'concordant' if the question assessing perceived effectiveness was consistent with the purpose described in the scenario. For example, participants assigned to the animal welfare purpose group were coded as 'concordant' when asked about the perceived effectiveness of improving animal welfare. The other two questions concerning perceived effectiveness were coded as 'discordant'. Participants in the group where no purpose was provided were always coded as 'discordant,' and participants where all three purposes were provided were always coded as concordant. We then assessed whether perceived effectiveness to achieve the purpose differed between concordant and discordant pairs using an univariable regression model.

The primary research aim was to assess attitudes toward GM depending on purpose (i.e. to improve animal welfare, reduce cost, and increase worker safety) separately for the diseaseresistance and the hornless scenario using multivariable regression models adjusted for covariates. Use of separate models was supported by the absence of interaction effects between purpose and scenario. Additionally, two separate regression models per scenario were used because participants' perceived effectiveness was influenced by the purpose provided as assessed previously. Therefore, to avoid perceived effectiveness biasing attitudes toward different purposes, we did not include this covariate in the model that was used to obtain regression coefficients for different purposes. Demographics, knowledge, confidence in knowledge, and scores of the Attitudes toward Animals Scale were included as covariates but these coefficients were not interpreted. Instead, a separate multivariable model was used to obtain regression coefficients for participants' perceived effectiveness and all previously mentioned covariates. Although this model also included purpose, regression coefficients for this variable were deemed biased by effectiveness and ignored. Comparison of distinct groups that were not included in the multivariable regression model (e.g. participants' attitudes between scenarios) were done using univariable analyses. To facilitate interpretation, belief in effectiveness was dichotomized based on the participant's belief that it was at least 'somewhat likely' (score 5-7) that the GM was effective at achieving the specific purpose. Similarly, confidence in knowledge was dichotomized based on the median of 4 for regression analysis.

For each of the multivariable regression models, interaction terms that were plausible and statistically significant (P < 0.05) were considered. Backward elimination was based on assessment of Wald tests (variables were excluded if P < 0.05) and assessment of remaining variables for confounding (a change of the coefficients >15% was interpreted as confounding through the eliminated variable; in this case the variable was inserted back into the model).

#### 2.4. Analysis of qualitative survey data

Representational thematic text analysis was applied to the open-ended responses [38]. Themes were identified through a combination of *a priori* [39] and emergent methods [40]; a coding dictionary from a companion study [30] was utilized and refined as responses from the current study were read. Two individuals trained in qualitative research each independently read a randomly selected sample of 80 open-ended responses, with 8 responses from each treatment group. These individuals independently identified themes that were present and then came together to discuss their findings. In this way, a document detailing the themes was established.

Next, two individuals (one of whom was involved in the initial identification of themes) read and coded all remaining open-ended responses. These researchers individually coded 50 responses and then discussed discrepancies and agreed upon a final outcome. This method was repeated until all open-ended responses were coded. There were no limitations to the number of themes that could be present in one response and many responses contained multiple themes. In the following sections, quotes from the open-ended responses written by survey participants will be provided alongside an identifying, but anonymous label consisting of a respondent ID (e.g. R10) and an abbreviation for the scenario they were provided with (e.g. D\_AW). Abbreviations are as follows: "D" symbolizes a 'disease resistance' application, "H" a 'hornlessness' application. "AW" means that the purpose provided in the treatment was animal welfare, "CO" was cost, "WS" was worker safety, "ALL" was all three, and "NONE" was no purpose given (see Table 1 for all scenarios).

To create a word cloud, words that were mentioned fewer than 4 times as well as words that did not provide meaningful content (e.g., also, therefore, animal) were deleted. This was done to filter for the most relevant words and enhance readability of the final word cloud. Then, responses were copied into an online software tool (wordclouds.com) to graphically display the words used more frequently in larger fonts.

We also assessed whether participants' mentioning of a specific theme was associated with their attitude score toward GM using linear regression analyses with the binary predictor variables (mentioning of theme) adjusted for the covariates age, education, sex, and treatment.

#### **Results and discussion**

We excluded respondents from the analysis who were < 19 years old (n = 3), did not finish the survey (n = 67), or did not vary in their answers to the questions related to the ethical use of animals (n = 50; these invariant responses were taken as evidence of insufficient care in answering). After these exclusions, the total sample for the quantitative analysis was 957 participants. On average, answers to the qualitative question about participants' attitudes were 23 words long with 81 participants not providing an answer. Responses (n = 167) that provided no useful content or were deemed to have unclear meanings were excluded, leaving 709 open-ended responses.

#### 3.1. Scenario and attitude toward GM

Overall, based on scales ranging from 1 to 7, the attitude score averaged 4.0 (SE  $\pm$  0.10); hence participants appeared to be ambivalent toward GM in dairy cattle. Participants assigned to the 'disease resistance' application were more supportive than participants in the 'hornlessness' application (4.5  $\pm$  0.15 vs. 3.7  $\pm$  0.14; P < 0.001). For the 'disease resistance' group, attitudes toward GM were lowest when the purpose was reducing costs, and were highest for animal welfare; this difference was statistically significant (contrast = 1.00; 95% CI = 0.12–1.88; P = 0.03; Fig 1). In the 'hornlessness' group attitudes were highest when the purpose was animal welfare or when all three purposes were provided (Fig 1). Specifically, attitudes were significantly higher when the purpose of animal welfare was contrasted against the purpose of cost reduction (contrast = 0.86; 95% CI = 0.09–1.64; P = 0.03) or compared to no purpose (contrast = 0.95; 95% CI = 0.26–1.64; P = 0.01). Additionally, when all purposes were provided, participants had higher attitudes scores compared to the purpose of cost reduction (contrast = 0.26–1.66; P = 0.04) and when no purpose was provided (contrast = 0.88; 95% CI = 0.19–1.58; P = 0.01). It appears that participants in the disease-resistance group were able to envisage the benefits of disease resistance even when no purpose was provided, but few

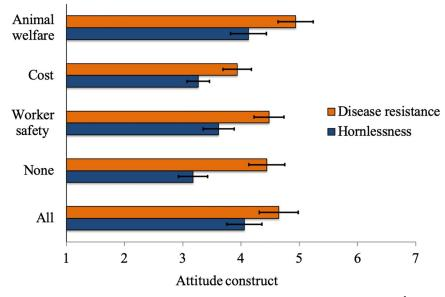


Fig 1. Attitude construct (1 = most negative attitude score; 7 = most positive attitude score)<sup>1</sup> of 957 survey participants toward genetic modification (GM) in dairy cattle. Responses were stratified by application of the GM (i.e. disease resistant or hornless cattle) and by purposes of the GM (i.e. improving animal welfare, reducing cost for the farmer, increasing worker safety, all purposes, or no purpose provided). Least-square means and standard errors are adjusted for covariates based on multivariable linear regression. <sup>1</sup>Three questions assessing participant attitudes toward GM on 7-point Likert scales were used to create an attitude construct.

https://doi.org/10.1371/journal.pone.0225372.g001

people were aware of the practice of dehorning or recognized the potential issues associated with it [41].

Qualitative responses (see Fig 2 and Table 2) often reflected discontent with GM, independent of the scenario provided. Responses coded as 'opposition to GM' often consisted of a short statement denouncing GM (e.g. "Genetic modification is wrong on all counts. It should never be done" R88, H\_CO and "I don't approve of genetic modification, period" R447, D\_WS). Consequently, participants who brought up opposition to GM in their qualitative answers had more negative attitudes toward GM compared to those that did not mention this theme (Table 2). Some respondents elaborated on the reasons for their opposition by referring to a specific purpose of GM. For example, many respondents expressed opposition to the practice of dehorning as well as to genetically modifying cows to be hornless (e.g. "I'm unsure why we need to dehorn them. It seems like a flimsy motivation for genetically altering cattle" R73, H\_AW). In the disease resistance scenarios, disapproval was expressed toward genetic modification being used as a Band-Aid solution (e.g. "If cattle are kept in healthy conditions, there would be no need for genetic modification for disease resistance. If they are carefully bred, raised, and taken care of, diseases would be infrequent." R625, D\_NONE).

Animal welfare was the most common theme in the qualitative analysis (37% of responses) and results from this survey are consistent with earlier work indicating that citizens generally care about dairy cattle welfare [42]. Many respondents expressed the hope that modifications would be helpful (e.g. "I would like the cows to be healthy and happy" R680, D\_ALL and "[genetic modification] saves the cow the surgery" R143, H\_WS) and bringing up the theme of animal welfare was positively associated with participant attitudes toward GM (Table 2). Nevertheless, others worried about negative effects of GM on well-being (e.g. "If genetic modification does not harm animals in any way, then I am probably okay with it" R470, D\_WS). In the hornless treatments, some respondents were worried that horns serve an important purpose to



**Fig 2. Word cloud of participant responses to the open-ended prompt: "Feel free to say more about why you feel the way you do about this application of genetic modification".** Participants were provided with one of two different applications of GM (i.e. disease resistant or hornless cattle) and one of five different purposes (i.e. improving animal welfare, reducing cost for the farmer, increasing worker safety, all purposes, or no purpose provided). Word cloud includes words that provided meaningful content and were mentioned at least 4 times. Larger words represent more frequent answers.

#### https://doi.org/10.1371/journal.pone.0225372.g002

cattle (e.g. "...modifying a cow's horns could be detrimental to the survival of the cow. It may need [horns] for protection." R179, H\_WS).

Compared to animal welfare, worker safety and economic considerations were less frequently mentioned in the responses to the open-ended questions (8.3% and 8.2%, respectively). However, participants suggested that proposed modifications could be beneficial for workers (e.g. "Horns can be dangerous to humans and other animals, so we need to pick the least painful way to remove them" R25, H\_AW, and "It helps reduce the risk to farm workers and also to the cattle themselves" R449, D\_WS). Consequently, mentioning of worker safety was positively related to attitudes toward GM (Table 2). The qualitative theme "economics" included responses discussing the impact on farmers, consumers, and other groups. In general, genetic modification was deemed to be economically beneficial for farmers and consumers and mentioning of this theme was positively associated with attitudes toward GM (e.g. "I see this as a win-win situation for farmers and the general population. Farmers would be able to raise better cattle for meat and have to spend less on medicine and veterinary bills." R528, D\_CO and "Anything to reduce costs is a good thing, and it'd make beef cheaper over time" R533, D\_CO). However, some expressed discontent with corporations and other organizations benefiting financially (e.g. "I don't support GMOs because I think most of the companies that sell them are evil and just want to push out profits. I do support GMOs by scientists if they are

# PLOS ONE

Theme	Key elements	Disease resistance (%)	Hornlessness (%)	Coefficient (95% Confidence Interval); p-value <sup>2</sup>
Animal welfare	Cattle well-being, pain, quality of life, health, or affect	27.8	45.0	0.65 (0.25–1.10) P = 0.002
Naturalness	Naturalness, natural processes, or nature and the environment	19.0	24.3	-0.99 (-1.62 -(-0.37)) P = 0.002
Morality	Perception of right and wrong, moral framework, personal beliefs, religion	20.8	20.6	-0.89 (-1.35 -(-0.42)) P<0.001
Uncertainty	Unintended side effects or consequences, desire for more testing, fear of unknown	25.1	14.6	-1.14 (-1.62 -(-0.66)) P<0.001
Oppose GM	An explicitly stated negative attitude toward GM	17.8	19.0	-2.18 (-2.57 -(-1.80)) P<0.001
Consumption	Food product quality, taste, yield, availability, appearance, nutritional value, or safety or consumer health, safety, or satisfaction	21.1	9.8	0.43 (-0.14–0.99) P = 0.14
Oppose treatment	A dissatisfaction with a specific purpose or outcome of GM	9.7	16.7	-1.35 (-2.19 –(-0.51)) P = 0.002
Worker welfare	Farm worker safety, health, happiness, and general well-being	8.8	7.9	1.37 (0.94–1.80) P<0.001
Economics	Financial considerations for farmers, consumers, scientists, or companies	11.2	5.6	0.73 (0.15–1.30) P = 0.01

Table 2. Themes identified from 709 responses to open-ended questions and their relationship to participant attitudes toward genetic modification (GM) in dairy	
cattle <sup>1</sup> .	

<sup>1</sup>Themes were not exclusive; participant reasons often included multiple themes, and different participants sometimes used the same themes to both support and oppose GM. Key elements included in the theme, and the % of responses in which the theme was referenced are reported for participants randomly assigned to read about GM in cattle to either improve disease resistance or produce hornlessness in cattle. Within each of these two applications, participants were assigned to different descriptions of the purported purpose of GM (i.e. improving animal welfare, reducing cost for the farmer, increasing worker safety, all purposes, or no purpose provided). <sup>2</sup>Linear regression analysis between whether or not participants mentioned the particular theme (binary predictor) and their attitude score with treatment, sex, age and education as covariates.

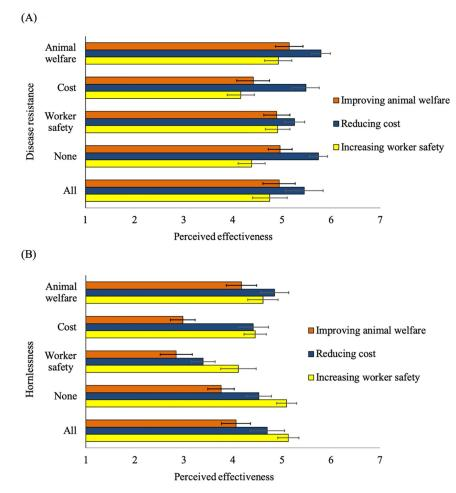
https://doi.org/10.1371/journal.pone.0225372.t002

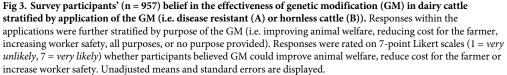
doing it safely and not with malicious intent" R403, D\_AW). This statement highlights the importance of trust between the public and GM developers. The distrust that many citizens have in corporations [43] may pose an important barrier to adoption.

#### 3.2. Other factors associated with participant attitudes toward GM

**3.2.1 Perceived effectiveness of GM.** Participants rated the effectiveness of the GM higher if they were assigned to a concordant (mean  $\pm$  SE: 4.7  $\pm$  0.10) versus discordant treatment (4.4  $\pm$  0.07; P < 0.01), illustrating that the provided purpose influenced perceived effectiveness.

Overall, participants in the 'disease resistance' group assigned a mean score of  $5.0 \pm 0.12$  to the effectiveness of GM to achieve any purpose, which was higher than that of the 'hornlessness' group ( $4.2 \pm 0.12$ ; P < 0.001). In the 'disease resistance' group, the perceived effectiveness in reducing cost had the highest value across purpose groups (Fig 3A), and in the 'hornlessness' group, belief in the effectiveness in improving animal welfare was, overall, lowest (Fig 3B). Perhaps many participants were not aware that dehorning is painful and is mostly done without pain medication, and thus failed to see a connection between eliminating the need for dehorning and improving animal welfare. Earlier studies that specified this connection more clearly reported negative reactions, with some participants describing dehorning without pain relief as cruel or inhumane [30,44].





https://doi.org/10.1371/journal.pone.0225372.g003

Perceived effectiveness is an important determinant of peoples' attitudes, for example, when considering participation in a rally [45] or a recycling program [46]. Similarly, attitudes toward GM were largely associated with their perception that the GM is successful in achieving a specific purpose. The perceived effectiveness in improving animal welfare had the highest association with attitudes in the 'disease resistance' group (Coefficient = 1.83; 95% CI = 1.34–2.32; P < 0.001) and the 'hornlessness' group (Coefficient = 1.25; 95% CI = 0.78–1.72; P < 0.001). Although the relationship between perceived effectiveness in increasing worker safety and attitude was also significant, coefficients were substantially lower ('disease resistance' group: Coefficient = 0.70; 95% CI = 0.20–1.19; P = 0.01, 'hornlessness' group: Coefficient = 1.00; 95% CI = 0.47–1.55; P < 0.001). Furthermore, perceived effectiveness in reducing costs had the lowest coefficient of all 'effectiveness' measures in the 'disease-resistance' group (Coefficient = 0.62; 95% CI = 0.13–1.11; P = 0.01) and in the 'hornlessness' group (Coefficient = 0.59; 95% CI = 0.08–1.09; P = 0.02). We conclude that attitudes toward GM are

positively influenced by belief in effectiveness, especially regarding public goods like animal welfare and worker safety.

**3.2.2. Demographics.** Use of sample weights adjusted the study sample demographics to be more similar to the US population. Like the US census data [36], the sample included 52% females. Mean age of respondents was 47 years (mean age US population >18 years is 50 years [36]. Education in the sample population was higher than in the U.S. census data (50% had a bachelor's degree or higher compared to 31% of the U.S. population >18 years), Similarly, with 44% of participants identifying themselves as liberal, this group was overrepresented in the study even after adjustment using sample weights [47]. However, lack of a significant association with attitudes toward GM suggests these deviations do not jeopardize external validity of the study results.

Males had more positive attitudes toward GM, and this difference was significant in the 'disease-resistance' group (Coefficient = 0.36; 95% CI = 0.01-0.72; P = 0.04). In the 'hornless-ness' group, vegetarians or vegan participants had more negative attitudes toward GM (Coefficient = -0.46; 95% CI = -0.80-(-0.11); P = 0.01). Previous studies (reviewed by [48]) have often described associations between attitudes toward GM and demographic factors such as gender (e.g. females tend to be more negative) and country of residence (e.g. European consumers tend to be more critical). In this study, factors such as the provided purpose or scenario, as well as perceived effectiveness in achieving the purpose, appeared to be more relevant than demographic factors. Because results are often divergent in terms of demographics, Costa Font et al. [48] suggested that individual values and their interaction with knowledge should be considered as key determinants underpinning attitudes.

**3.2.3. Knowledge and confidence in knowledge.** Of the 5 knowledge questions, participants answered a mean of 3.9 (SE  $\pm$  0.5) correctly. Confidence in this knowledge was, on average, 3.7 on a scale of 1–5 (SE  $\pm$  0.5). Approximately 21% of participants who rated their confidence as 5 out of 5 were extremely negative toward GM (ranking of 1 on a scale of 7), compared to 10–14% for participants with lower confidence levels. This result is consistent with findings of Fernbach et al. [49] showing that opponents of GM often consider themselves as knowledgeable.

Participant attitudes were positively related with knowledge in the 'disease-resistance' group (Coefficient = 0.22; 95% CI = 0.06–0.38; P = 0.01). Similarly, McConnachie et al. [30] reported that knowledge was positively associated with attitudes and willingness to consume products from GM animals. Perhaps a lack of knowledge about GM is associated with a more cautious outlook toward GM animals [50]. This feeling of uncertainty toward the outcomes or consequences of GM was expressed in approximately 20% of qualitative responses and participants who mentioned uncertainty had more negative attitudes toward GM (Table 2). For example, one participant stated "We're tinkering with things which may have dire unintended consequences and it's difficult to properly test the outcomes" (R19, H\_AW), and another reported "I am concerned about the long-term risks" (R464, D\_WS). This uncertainty was highlighted by some participants especially regarding consumption of food products (e.g. "we don't know how GMOs will affect beef or dairy." R62, H\_AW). A desire for food labelling was prevalent in the "consumption" theme as well (e.g. "I believe that as of today, GMO foods should be labelled but [I] am open to GMO foods that have been safely tested." R437, D\_AW).

**3.2.4. Attitudes toward animals.** The Attitudes toward Animal Scale has been used in a variety of studies (e.g. [51,52]) and has excellent concurrent and convergent validity [35]. The brief version of this scale used for this study consisted of 10 items but is highly correlated with the 20-item scale [35]. Self-perceived attitudes toward animals were more positive than those perceived for the average American ( $3.4 \pm 0.04$  vs.  $2.9 \pm 0.03$ ; P < 0.001). Self-perceived attitudes toward animals were more positive than those perceived animals were negatively associated with attitudes toward GM in multivariable

regression analyses in the 'hornlessness' group (Coefficient = -0.31; 95% CI = -0.62-(-0.004); P = 0.047). However, perceived attitudes toward animals for the average American showed no relationship with attitude toward GM. This divergence could either be explained by participants' biased responses when asked about their own perceptions (i.e. a social desirability bias [53]) or by a belief that their perceptions were truly different from those of the average American. The questions that comprised the Attitudes toward Animals Scale largely dealt with the ethical use of animals by humans, which was also one of the nine themes identified in the qualitative analysis (Table 2). Some respondents regarded it as moral responsibility to improve animal welfare in any possible way (e.g. "what improvements we can make though science should be made" R438, D\_AW), but others argued that "it's not our job to change [animals] to suit our needs" R185, H\_WS. Similarly, naturalness is important for many citizens, not only when discussing GM foods [54] but also when considering health products [55] and farm animal husbandry [56]. In this study, many respondents noted that GM was unnatural (e.g. "it feels completely unnatural" R72, H\_AW and "goes against nature" R552, D\_CO). Consequently, participants who mentioned the themes 'morality' or 'naturalness' in their qualitative responses were more negative in their attitudes toward GM (Table 2).

#### **Conclusions and implications**

This study contributes understanding of public attitudes toward GM in farm animals, especially as affected by different perceived purposes including improved animal welfare. The results illustrate that attitudes depend upon the specifics of the scenario; in this case attitudes were more positive when the modification induced disease resistance rather than hornlessness, perhaps because participants found it easier to imagine the impact of disease resistance whereas hornlessness was likely unfamiliar. Perceived effectiveness appeared to be a key factor influencing attitudes toward GM; acceptance of GM technology would likely benefit from evidence that it is successful at achieving intended purposes. These results suggest citizens are more likely to accept GM technologies when these provide demonstrated public goods, including for the affected animals.

#### Supporting information

**S1 File. Ritter et al survey.** Online survey instrument used to assess US citizens' attitudes toward genetic modification in dairy cattle. (PDF)

**S2 File. Ritter et al dataset.** Data describing US citizens attitudes toward genetic modification in dairy cattle. (XLSX)

#### **Author Contributions**

**Conceptualization:** Adam Shriver, Emilie McConnachie, Jesse Robbins, Marina A. G. von Keyserlingk, Daniel M. Weary.

Data curation: Emilie McConnachie, Jesse Robbins, Daniel M. Weary.

Formal analysis: Caroline Ritter, Daniel M. Weary.

Funding acquisition: Adam Shriver, Marina A. G. von Keyserlingk, Daniel M. Weary.

Investigation: Marina A. G. von Keyserlingk.

Methodology: Emilie McConnachie, Jesse Robbins, Daniel M. Weary.

**Resources:** Daniel M. Weary.

Supervision: Marina A. G. von Keyserlingk, Daniel M. Weary.

Visualization: Caroline Ritter.

Writing - original draft: Caroline Ritter, Emilie McConnachie.

Writing – review & editing: Caroline Ritter, Adam Shriver, Emilie McConnachie, Jesse Robbins, Marina A. G. von Keyserlingk, Daniel M. Weary.

#### References

- Jaganathan D, Ramasamy K, Sellamuthu G, Jayabalan S, Venkataraman G. CRISPR for crop improvement: An update review. Front Plant Sci. 2018; 9: 985. <u>https://doi.org/10.3389/fpls.2018.00985</u> PMID: 30065734
- Petersen B. Basics of genome editing technology and its application in livestock species. Reprod Domest Anim. 2017; 52(S3): 4–13.
- FDA. AquAdvantage Salmon Fact Sheet [Internet]. 2017. https://wayback.archive-it.org/7993/ 20180908125605/https://www.fda.gov/AnimalVeterinary/DevelopmentApprovalProcess/ GeneticEngineering/GeneticallyEngineeredAnimals/ucm473238.htm. Cited 19 September 2019.
- 4. Shrock E, Güell M. CRISPR in animals and animal models. Progr Mol Biol Transl. 2017; 152: 95.
- 5. Van Eenennaam AL. Genetic modification of food animals. Curr Opin Biotech. 2016;2017; 44: 27–34.
- Carlson DF, Lancto CA, Zang B, Kim ES, Walton M, Oldeschulte D, et al. Production of hornless dairy cattle from genome-edited cell lines. Nat Biotechnol. 2016; 34: 479–481. https://doi.org/10.1038/nbt. 3560 PMID: 27153274
- Wu H, Wang Y, Zhang Y, Yang M, Lv J, Liu J, et al. TALE nickase-mediated SP110 knockin endows cattle with increased resistance to tuberculosis. Proc Natl Acad Sci. 2015; 112: E1530–1539. https://doi. org/10.1073/pnas.1421587112 PMID: 25733846
- Liu X, Wang Y, Tian Y, Yu Y, Gao M, Hu G, et al. Generation of mastitis resistance in cows by targeting human lysozyme gene to β-casein locus using zinc-finger nucleases. Proc Biol Sci. 2014; 281: 20133368. https://doi.org/10.1098/rspb.2013.3368 PMID: 24552841
- AVMA. Literature review on the welfare implications of dehorning and disbudding of cattle [Internet]. 2012. https://www.avma.org/KB/Resources/LiteratureReviews/Documents/dehorning\_cattle\_bgnd.pdf. Cited 19 September 2019.
- Stafford KJ, Mellor DJ. Dehorning and disbudding distress and its alleviation in calves. Vet J. 2005; 169: 337–349. https://doi.org/10.1016/j.tvjl.2004.02.005 PMID: 15848777
- 11. USDA. Health and management practices on U.S. dairy operations, 2014 [Internet]. 2018. https://www. aphis.usda.gov/animal\_health/nahms/dairy/downloads/dairy14/Dairy14\_dr\_PartIII.pdf. Cited 19 September 2019.
- USDA. Milk quality, milking procedures, and mastitis on U.S. dairies, 2014 [Internet]. 2016. https://www. aphis.usda.gov/animal\_health/nahms/dairy/downloads/dairy14/Dairy14\_dr\_Mastitis.pdf. Cited 19 September 2019.
- Thoen C, LoBue P, de Kantor I. The importance of mycobacterium bovis as a zoonosis. Vet Microbiol. 2006; 112: 339–345. https://doi.org/10.1016/j.vetmic.2005.11.047 PMID: 16387455
- Frewer LJ, van der Lans IA, Fischer ARH, Reinders MJ, Menozzi D, Zhang X, et al. Public perceptions of agri-food applications of genetic modification—A systematic review and meta-analysis, Trends Food Sci Tech. 2013; 30:142–152.
- Malyska A, Bolla R, Twardowski T. The role of public opinion in shaping trajectories of agricultural biotechnology. Trends Biotechnol. 2016; 34: 530–534. <u>https://doi.org/10.1016/j.tibtech.2016.03.005</u> PMID: 27059762
- Frewer LJ, Coles D, Houdebine LM, A. Kleter G. Attitudes towards genetically modified animals in food production. Br Food J [Internet]. 2014; 116:1291–313.
- Qin W, Brown JL. Factors explaining male/female differences in attitudes and purchase intention toward genetically engineered salmon. J Consum Behav. 2008; 7:127–45.

- Frewer LJ, Howard C, Shepherd R. Public concerns in the United Kingdom about general and specific applications of genetic engineering: Risk, benefit, and ethics. Sci Technol Hum Values. 1997; 22:98– 124.
- Tenbült P, De Vries NK, Dreezens E, Martijn C. Perceived naturalness and acceptance of genetically modified food. In: Appetite. 2005. 45:47–50 https://doi.org/10.1016/j.appet.2005.03.004 PMID: 15896875
- Hossain F, Onyango B, Schilling B, Hallman W, Adelaja A. Product attributes, consumer benefits and public approval of genetically modified foods. Int J Consum Stud. 2003; 27:353–65.
- Onyango B. Consumer acceptance of genetically modified foods: the role of product benefits and perceived risks. J Food Distrib Res. 2004; 35:154–61.
- 22. Bruce Traill W, Yee WMS, Lusk JL, Jaeger SR, House LO, Morrow JL Jr, et al. Perceptions of the risks and benefits of genetically-modified foods and their influence on willingness to consume. Food Econ— Acta Agric Scand Sect C. 2006; 3:12–9.
- McComas KA, Besley JC, Steinhardt J. Factors influencing U.S. consumer support for genetic modification to prevent crop disease. Appetite. 2014; 78:8–14. https://doi.org/10.1016/j.appet.2014.02.006 PMID: 24630937
- 24. Savadori L, Savio S, Nicotra E, Rumiati R, Finucane M, Slovic P. Expert and public perception of risk from biotechnology. Risk Anal. Vol. 24, 2004. p. 1289–99.
- Knight A. Intervening effects of knowledge, morality, trust, and benefits on support for animal and plant biotechnology applications. Risk Anal. 2007; 27:1553–63. <u>https://doi.org/10.1111/j.1539-6924.2007</u>. 00988.x PMID: 18093052
- 26. Frewer LJ, Bergmann K, Brennan M, Lion R, Meertens R, Rowe G, et al. Consumer response to novel agri-food technologies: Implications for predicting consumer acceptance of emerging food technologies. Trends Food Sci Technol. Vol. 22, 2011. p. 442–56.
- Grunert KG, L\u00e4hteenm\u00e4ki L, Asger Nielsen N, Poulsen JB, Ueland O, \u00e5str\u00f6m A. Consumer perceptions
  of food products involving genetic modification—results from a qualitative study in four Nordic countries.
  Food Qual Prefer. 2001; 12(8):527–42.
- Lesch WC, Wachenheim CJ, Stillerud BS. Biotechnology: The healthy choice? Health Mark Q. 2005; 22:59–81. https://doi.org/10.1300/j026v22n03\_05 PMID: 16513601
- Cook AJ, Kerr GN, Moore K. Attitudes and intentions towards purchasing GM food. J Econ Psychol. 2002; 23:557–72.
- McConnachie E, Hötzel MJ, Robbins J, Shriver A, Weary DM, von Keyserlingk MAG. Public attitudes towards genetically modified polled cattle. PLOS One. 2019; <u>https://doi.org/10.1371/journal.pone.</u> 0216542.
- Buhrmester M, Kwang T, Gosling SD. Amazon's mechanical Turk: A new source of inexpensive, yet high-quality, data? Perspect Psychol Sci. 2011; 6: 3–5. https://doi.org/10.1177/1745691610393980 PMID: 26162106
- **32.** Casler K, Bickel L, Hackett E. Separate but equal? A comparison of participants and data gathered via Amazon's MTurk, social media, and face-to-face behavioral testing. Comput Human Behav. 2013; 29: 2156–2160.
- Mason W, Suri S. Conducting behavioral research on Amazon's Mechanical Turk. Behav Res Methods. 2012; 44: 1–23. https://doi.org/10.3758/s13428-011-0124-6 PMID: 21717266
- Hallman WK, Hebden WC, Cuite CL, Aquino HL, Lang JT. American and GM food: knowledge, opinion and interest in 2004 [Internet]. 2004. Available from: https://doi.org/10.7282/T3KW5JFP Cited 19 September 2019.
- **35.** Herzog H, Grayson S, McCord D. Brief measures of the Animal Attitude Scale. Anthrozoös. 2015; 28: 145–52.
- American Community Survey (ACS). 1-year PUMS data [Internet]. 2017. https://www.census.gov/ programs-surveys/acs/data/pums.html. Cited 19 September 2019.
- DeBell M, Krosnick JA, Lupia A, Roberts C. 2009. User's guide to the advance release of the 2008– 2009 ANES Panel Study [Internet]. http://www.websm.org/uploadi/editor/1400256378deBell\_2009\_ User\_Guide.pdf Cited 19 September 2019.
- Popping R. Analyzing open-ended questions by means of text analysis procedures. Bull Methodol Sociol. 2015; 128: 23–39.
- Crabtee BF, Miller WL. Using codes and code manuals: A template organizing style of interpretation. In: Crabtee BF, Miller WL, editors. 2nd ed. Doing Qualitative Research. Sage Publications; 1999. pp. 163–178.
- Boyatzis RE. Transforming qualitative information: Thematic analysis and code development. Sage Publications; 1998. p. 184.

- Cardoso CS, von Keyserlingk MAG, Hötzel MJ. Brazilian citizens: Expectations regarding dairy cattle welfare and awareness of contentious practices. Animals. 2017; 7: 89.
- Wolf CA, Tonsor GT, McKendree MGS, Thomson DU, Swanson JC. Public and farmer perceptions of dairy cattle welfare in the United States. J Dairy Sci. 2016; 99: 5892–5903. https://doi.org/10.3168/jds. 2015-10619 PMID: 27179876
- **43.** Adams JE, Highhouse S, Zickar MJ. Understanding general distrust of corporations. Corp Reput Rev. 2010; 13: 38–51.
- Robbins JA, Weary DM, Schuppli CA, von Keyserlingk MAG. Stakeholder views on treating pain due to dehorning dairy calves. Anim Welf. 2015; 24: 399–406.
- Hornsey MJ, Blackwood L, Louis W, Fielding K, Mavor K, Morton T, et al. Why do people engage in collective action? Revisiting the role of perceived effectiveness. J Appl Soc Psychol. 2006; 36: 1701–22.
- Wan C, Shen GQ, Yu A. The role of perceived effectiveness of policy measures in predicting recycling behaviour in Hong Kong. Resour Conserv Recycl. 2014; 83: 141–51.
- Gallup Poll. Americans' ideological views, by year 1992–2018 [Internet]. https://news.gallup.com/poll/ 245813/leans-conservative-liberals-keep-recent-gains.aspx. Cited 19 September 2019.
- Costa-Font M, Gil JM, Traill WB. Consumer acceptance, valuation of and attitudes towards genetically modified food: Review and implications for food policy. Food Policy. 2008; 33: 99–111.
- 49. Fernbach PM, Light N, Scott SE, Inbar Y and Rozin P. Extreme opponents of genetically modified foods know the least but think they know the most. Nat Hum Behav. 2019; 3: 251–256. <u>https://doi.org/10. 1038/s41562-018-0520-3 PMID: 30953007</u>
- 50. Ceccoli S, Hixon W. Explaining attitudes toward genetically modified foods in the European Union. IPSR. 2012; 33: 301–319
- Davey G. Chinese university students' attitudes toward the ethical treatment and welfare of animals. J Appl Anim Welf Sci. 2006; 9: 289–297. https://doi.org/10.1207/s15327604jaws0904\_4 PMID: 17209753
- 52. Ruby MB. Vegetarianism. A blossoming field of study. Appetite. 2012; 58: 141–150. https://doi.org/10. 1016/j.appet.2011.09.019 PMID: 22001025
- Lusk JL, Norwood FB. Direct versus indirect questioning: An application to the well-being of farm animals. Soc Indic Res. 2010; 96: 551–565.
- Scott SE, Inbar Y, Wirz CD, Brossard D, Rozin P. An overview of attitudes toward genetically engineered food. Annu Rev Nutr. 2018; 38: 459–479. <u>https://doi.org/10.1146/annurev-nutr-071715-051223</u> PMID: 29801421
- 55. Awad A, Al-Shaye D. Public awareness, patterns of use and attitudes toward natural health products in Kuwait: a cross-sectional survey. BMC Complement Altern Med. 2014; 14.
- Cardoso CS, Hotzel MJ, Weary DM, Robbins JA, von Keyserlingk MAG. Imagining the ideal dairy farm. J Dairy Sci. 2016; 99: 1663–1671. https://doi.org/10.3168/jds.2015-9925 PMID: 26709190