BMJ Open Statin adherence and risk of acute cardiovascular events among women: a cohort study accounting for timedependent confounding affected by previous adherence

Piia Lavikainen,^{1,2} Arja Helin-Salmivaara,^{1,3} Mervi Eerola,⁴ Gang Fang,⁵ Juha Hartikainen,^{6,7} Risto Huupponen,^{1,8} Maarit Jaana Korhonen^{1,5}

ABSTRACT al. Objectives:

al. Objectives: Previous studies on the effect of statin adherence on cardiovascular events in the primary prevention of cardiovascular disease have adjusted for time-dependent confounding, but potentially introduced bias into their estimates as adherence and confounders were measured simultaneously. We aimed to evaluate the effect when accounting for time-dependent confounding affected by previous adherence as well as time sequence between factors.
 Design: Retrospective cohort study.

Setting: Finnish healthcare registers.

Participants: Women aged 45–64 years initiating statin use for primary prevention of cardiovascular disease in 2001–2004 (n=42 807).

Outcomes: Acute cardiovascular event defined as a composite of acute coronary syndrome and acute ischaemic stroke was our primary outcome. Low-energy fractures were used as a negative control outcome to evaluate the healthy-adherer effect.

Results: During the 3-year follow-up, 474 women experienced the primary outcome event and 557 suffered a low-energy fracture. The causal HR estimated with marginal structural model for acute cardiovascular events for all the women who remained adherent (proportion of days covered \geq 80%) to statin therapy during the previous adherence assessment year was 0.78 (95% CI: 0.65 to 0.94) when compared with everybody remaining non-adherent (proportion of days covered <80%). The result was robust against alternative model specifications. Statin adherers had a potentially reduced risk of experiencing low-energy fractures compared with non-adherers (HR 0.90, 95% CI 0.76 to 1.07).

Conclusions: Our study, which took into account the time dependence of adherence and confounders, as well as temporal order between these factors, is support for the concept that adherence to statins in women in primary prevention decreases the risk of acute cardiovascular events by about one-fifth in comparison to non-adherence. However, part of the observed effect of statin adherence on acute cardiovascular events may be due to the healthy-adherer effect.

Strengths and limitations of this study

- Large population-based register study covering all female statin initiators in primary prevention of cardiovascular disease in 2001–2004.
- This study expanded on previous studies by allowing for time dependence of adherence and confounders as well as accounting for timedependent confounders which could have been affected by previous adherence.
- Sensitivity analyses to account for a potential selection bias as well as healthy-adherer effect were conducted.
- Data on some important confounders, such as cholesterol level and smoking, were not available to us.

INTRODUCTION

Several population-based studies have investigated associations between adherence to statin therapy, defined typically as proportion of days covered¹ (PDC) or medication possession ratio¹ (MPR) \geq 80%, and cardiovascular morbidity in primary prevention of cardiovascular disease (CVD).^{2–8} Uniformly, these studies have reported reductions in the risk of cardiovascular events in association with adherence when compared with nonadherence. Previous studies have also shown that patients' adherence to statin therapy varies over time,^{7 9} and transitions to lower adherence levels may be associated with an increased risk of cardiovascular events.⁷ Our recent study examined adherence with two different approaches: first as a fixed variable measured during the first year since initiation and second as a time-dependent variable measured at 1-year intervals since therapy initiation; comparable reductions in the risk of various cardiovascular events were observed with both approaches.⁸

To cite: Lavikainen P, Helin-Salmivaara A, Eerola M, *et al.* Statin adherence and risk of acute cardiovascular events among women: a cohort study accounting for timedependent confounding affected by previous adherence. *BMJ Open* 2016;**6**:e011306. doi:10.1136/bmjopen-2016-011306

Prepublication history and additional material is available. To view please visit the journal (http://dx.doi.org/ 10.1136/bmjopen-2016-011306).

Received 27 January 2016 Revised 19 April 2016 Accepted 22 April 2016



For numbered affiliations see end of article.

Correspondence to Piia Lavikainen; piia.lavikainen@utu.fi

Most prior studies have used cohort⁵⁻⁸ and nested case-control designs $^{2-4}$ to assess the effect of adherence on cardiovascular morbidity. Typically, adherence has been measured as a single, fixed average throughout the follow-up.²⁻⁶ As follow-up periods have varied from 3 to 12 years at maximum, very different adherence patterns may have led to the same values of PDC or MPR.²⁻⁶ Confounders have been assessed at baseline and some also time-dependently during the follow-up, that is, during the same period as adherence.^{2–6} Consequently, the values of these confounders (eg, switching to a more potent statin in this case) may have been affected by prior adherence. Conditioning on intermediate variables that lie on the causal pathway between adherence and outcome blocks some of the adherence effect, and may introduce a collider-stratification bias if there are unmeasured confounders that predict both the intermediate variable and the outcome.¹⁰ ¹¹ In addition, one in observational concern studies major is healthy-adherer bias emerging from differences in unmeasured health-seeking behaviours between the groups to be compared.^{12–14} Employment of negative control outcomes that reflect unhealthy behaviours unrelated to medication effect is one way to evaluate the role of such bias in the study results.¹⁵

Inverse probability of treatment weighted estimation of marginal structural models (MSMs) can be employed to overcome the problems caused by time-dependent confounding affected by prior exposure in observational studies.¹⁰ ¹⁶ ¹⁷ This study employed the MSM approach to extend previous studies by now accounting for timedependent confounding affected by prior adherence when estimating the effect of statin adherence on the incidence of acute cardiovascular events. We compared the results with those obtained with conventional models. We accounted for the time-varying nature of adherence by measuring it in yearly periods, and adjusted for several time-dependent confounders. In addition, we used low-energy fractures as the negative control outcome to examine the impact of unmeasured confounding on the effect estimates.

METHODS

The data originated from multiple administrative healthcare registers. The Finnish Prescription Register maintained by the Social Insurance Institution (SII) catalogues information on reimbursed medications, such as dispensing date, Anatomical Therapeutic Chemical (ATC) classification code,¹⁸ strength and the quantity dispensed, for all Finnish residents. The Special Reimbursement Register, also maintained by the SII, contains information on entitlements to higher medication reimbursement due to specific chronic diseases such as diabetes and coronary heart disease (CHD). Patients staying at public nursing homes or hospitalised for over 90 consecutive days are not eligible for reimbursement, and their purchases are not registered. These long-term institutionalised patients can be identified from a separate SII register. The Finnish Care Register maintained by the National Institute for Health and Welfare covers all Finnish hospitals and includes information on primary and secondary discharge diagnoses, surgical procedures and admission and discharge dates. The 10th revision of the International Classification of Diseases (ICD-10) was in use during the study period. Statistics Finland compiles information from many sources such as the Register of Completed Education and Degrees, the Population Information System of the Population Register Centre, and the Finnish Tax Administration. All register data were linked using personal identification numbers unique to every Finnish resident.

Ethics, consent and permissions

Permissions were obtained from the register holders (the SII, the National Institute for Health and Welfare, and the Statistics Finland). Ethical approval was not needed as we did not contact the patients and used de-identified data. No written consent was required nor sought.

Study population

A cohort of women initiating statins (ATC codes: C10AA01-C10AA07) in 2001–2004 and aged 45–64 years was created from the Prescription Register. A new user was defined as an individual who had not been dispensed with statins in the time period after 1994, when the register was established. The date of the first statin purchase was defined as the cohort entry date. Patients who were long-term institutionalised within 3 years prior to or at statin initiation were excluded as were those whose first purchase was cerivastatin (C10AA06), a medication withdrawn from the market in 2001.

Furthermore, in order to identify those women who initiated statin therapy for primary prevention of CVD, we excluded all patients for whom there was evidence of atherosclerotic CVD in the registers. More specifically, we excluded patients who were hospitalised due to CHD (ICD-10 codes: I20-I25 as a primary or secondary diagnosis), cerebrovascular diseases or transient ischaemic attack (I60-I66, I68-I69, G45-G46), atherosclerosis (I70), aneurysm (I71) or any medical procedure related to CHD (coronary artery bypass graft (CABG), or percutaneous transluminal coronary angioplasty (PTCA)), cerebrovascular diseases (carotid endarterectomy or thrombolytic therapy), or peripheral artery disease and/or purchased nitrates (ATC class: C01DA) during the 3 years prior to statin initiation; and/or who were entitled to higher medication reimbursement due to chronic CHD at statin initiation (see online supplementary table S1). We excluded also patients who had purchased lipid modifying medications other than statins within 3 years prior to statin initiation. Patients who died or were institutionalised or had an outcome event within the first year after statin initiation were excluded. The flow chart of the cohort composition is presented in figure 1.

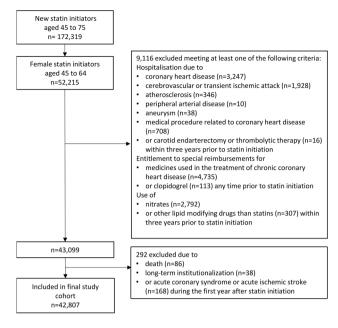


Figure 1 Flow chart of the cohort of women initiating statins for primary prevention of cardiovascular disease.

The outcome follow-up started 1 year after the statin initiation (figure 2) because computation of adherence for time periods shorter than 1 year may be unstable,¹⁹ and to exclude early outcomes that occurred before the therapeutic response to statin therapy could be established.^{20–24} The follow-up lasted up to 3 years (from 12 to 48 months after statin initiation). We followed patients until they experienced the outcome of interest, died, were long-term institutionalised (adherence cannot be defined during the long-term care) or 48 months was reached, whichever occurred first.

Adherence to statin therapy

Statin adherence was measured from the Finnish Prescription Register as PDC^{19 25} at 1-year intervals since statin initiation (figure 2). Using a validated dosage assumption of one tablet per day,²⁶ we calculated the number of days covered by dispensed statin tablets during each 1-year period and divided it by 365. When a refill overlapped with the previous dispensing, the new dispensing was assumed to start the day after the end of the prior dispensing. Switching between statins was considered as a continuation of therapy. Denominators were corrected for days in hospital because medications during hospitalisation are provided by the service provider. Finally, women were classified as adherent or non-adherent by applying the conventional cut-off value of PDC $\geq 80\%$.^{27 28}

Outcomes

The outcome was a composite of an acute cardiovascular event defined as a hospitalisation for an acute coronary syndrome (ACS) (ICD-10 codes: I20.0, I21-I22) or an acute ischaemic stroke (I63) as a primary diagnosis in the Finnish Care Register (see online supplementary table S2).

Confounders

In the construction of inverse probability of treatment weights (IPTWs), adherence models should include common causes of adherence and outcome (confounders), and pure risk factors.^{29 30} After reviewing the literature²³ and receiving expert opinions about associations with the outcome, we identified several potential confounders. Directed acyclic graphs were used to describe the relationships between adherence, outcome events and confounders (figure 3) when making decisions about the need for adjustments in the statistical analyses.

Baseline confounders measured prior to or at statin initiation included sociodemographic and socioeconomic factors, type and intensity of the initial statin therapy (modified from Stone *et al*³¹), year of statin initiation, cardiac comorbidity factors (such as diabetes, hypertensive diseases, heart failure/chronic cardiac insufficiency, cardiac arrhythmias, dysfunctions of lipid metabolism, number of cardiovascular medications in use and Charlson Comorbidity Index³²) and non-cardiac comorbidity factors (such as rheumatoid arthritis and depression). Detailed definitions and classifications of baseline confounders are presented in online supplementary table S3.

After statin initiation, we measured cardiac and noncardiac confounders as well as marital status, income, labour market status and any increase in the intensity of statin therapy on an annual basis. In addition, we treated chronic forms of atherosclerotic CVD, such as chronic CHD, CABG/PTCA, chronic cerebrovascular disease or transient ischaemic attack, atherosclerosis and use of nitrates, appearing after statin initiation as timedependent confounders. Detailed definitions and classifications of time-dependent confounders are presented in online supplementary table S4.

Statistical modelling

We compared the results from conventional discretetime hazards models with those estimated from MSMs. Both models were estimated with a pooled log-binomial regression model to produce a collapsible effect measure³³ for the comparison purpose (conditional vs marginal effect estimate). Outcome was assessed at monthly intervals so that each person-month was treated as an observation. First, we examined a discrete-time hazards model with time dependent dichotomous adherence to produce a crude HR (model 1) for the effect of statin adherence on acute cardiovascular events. Next, we adjusted the crude effect estimate for baseline confounders (model 2). Finally, we used MSMs to adjust for time-dependent confounding affected by prior adherence.¹⁷ In MSMs, the study population is weighted to produce a pseudo-population in which confounders are balanced between the adherence groups,

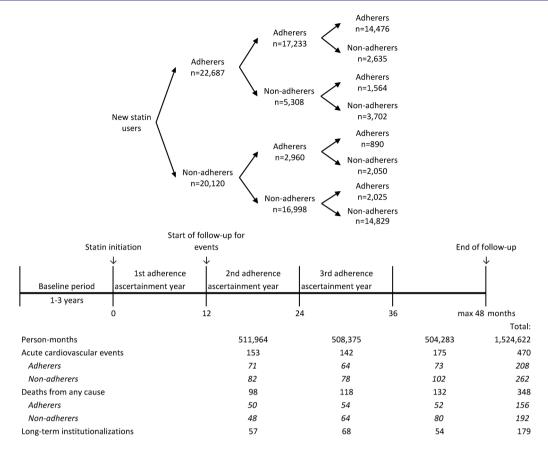


Figure 2 Schematic study design.

but the causal effect of the adherence on the outcome is preserved. $^{17}\,$

We derived year-specific IPTWs for MSMs by applying logistic regression models as adherence models to estimate each individual's probability of having the observed adherence at three time points; at 12, 24 and 36 months since statin initiation (figure 2). At 12 months after statin initiation, we calculated IPTW as an inverse probability of the observed first-year adherence conditional on baseline confounders. The IPTW was stabilised with the prevalence of observed first-year adherence to increase the precision of the MSM estimator (see online supplementary appendix 1). At 24 and 36 months after statin initiation, the inverse probability of adherence

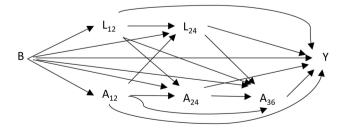


Figure 3 Directed acyclic graph for time-dependent adherence and confounding structure. B, baseline characteristics; A_{12} – A_{36} , time-dependent adherences measured at months 12, 24 and 36; L_{12} – L_{24} , time-dependent confounders measured at months 12 and 24; Y, outcome.

observed over the previous year was calculated conditional on adherence history, baseline confounders, and lagged time-dependent confounders that were measured prior to that adherence assessment period (figure 3) to ensure conditioning only on prior values of confounders.³⁴ At 24 and 36 months after statin initiation the probabilities of observed adherences conditional on adherence histories were used to stabilise the inverse probabilities. The stabilised IPTWs at 24 and 36 months after statin initiation were calculated cumulatively by multiplying the stabilised inverse probabilities from previous time points up to the specific time point. The balancing properties of the stabilised IPTWs were checked by using standardised difference (SD) to compare confounder distributions between the two adherence groups in each of the yearly periods. An SD value >0.1 was considered as an indication of a meaningful difference between the groups.³⁵

MSMs were estimated using pooled log-binomial regression models weighted with stabilised IPTWs for person-month data (see online supplementary appendix 1). We examined the average causal effect of adherence (PDC $\geq 80\%$) versus non-adherence (PDC < 80%) during the previous adherence ascertainment year on the hazard of acute cardiovascular events using MSM (model 3). To test the robustness of our results against extreme weights, we examined the effect of truncating³² the stabilised IPTWs at the 1st and 99th centiles (model 4).

We performed several sensitivity analyses. First, we used time-dependent confounders measured simultaneously with adherence in adherence models to demonstrate the impact of the miss-specified time sequence on the effect estimate (see online supplementary appendix 2 and figure S1 for more information on sensitivity analyses). Second, we added medical procedures (CABG/ PTCA) and death from any cause into the composite outcome to evaluate the effect of potential selection bias as these events may be viewed as competing risks.³⁶ Third, we compared patients who had at least once refilled their statin prescription (at least slight adherence) to those with no refills after the first dispensation (extreme non-adherence) (see online supplementary appendix 2 and figure S2). We assumed that patients with only the initial dispensation during the follow-up would mimic those with the same indication but no statin exposure, that is, a placebo group in randomised controlled trials.

Finally, we wanted to evaluate the healthy-adherer effect as an alternative explanation for our observations (models 5 and 6).¹⁵ For that, we used low-energy fractures as a negative control outcome that could reflect unhealthy behaviours, but is unrelated to statin effect.³⁷ Fractures were identified as the first hospital visit for a low-energy fracture of hip (ICD-10 codes S32.1-S32.4, S72.0-S72.8 as a primary or secondary diagnosis), wrist (S52.0, S62.4), ankle (S82.1-S82.7, S92.0, S92.3), or forearm (S42.2-S42.4) (see online supplementary table S2). We used the same adherence models as in models 3 and 4 to derive IPTWs for MSM.

The analyses were performed using SAS software V.9.4 (SAS Institute Inc, Cary, North Carolina, USA), see SAS syntax for the primary analysis in online supplementary appendix 1. Missing values in variables measured after statin initiation (120.03% patients missed data on both marital status and labour market status) were imputed with the last observation carried forward technique.

RESULTS

We identified 52 215 women aged 45-64 years who initiated statin therapy during 2001-2004. After exclusions, our final cohort consisted of 42 807 women (figure 1). The mean age was 56.2 years (SD: 4.9) and 53.0% were adherent to statin therapy (PDC $\geq 80\%$) during the first year after initiation (table 1). Baseline confounders were well balanced between the adherent and non-adherent women (table 1 and online supplementary table S5). The mean PDC was 94.0% among adherers, and 43.7% among non-adherers during the first assessment year. Of those who were adherent during the first year, 76.0% remained adherent in the second year, and 63.8% remained in this state for 3 years. Of the non-adherers during the first year, 84.5% remained non-adherent for 2 years and 73.7% for 3 years after statin initiation (figure 2). At baseline, agents acting on the renin-angiotensin system were being used by 26.4%

 Table 1
 Selected baseline characteristics according to adherence during the first adherence ascertainment year

adherence during the first adherence ascertainment year										
	Non-adherers (PDC <80%) (n=20 120)		Adhere (PDC ≥ (n=22 6							
	n	Per cent	n	Per cent	SD					
Age, years										
45–49	2423	12.0	2238	9.9	0.070					
50–54	5286	26.3	5409	23.8	0.056					
55–59	6621	32.9	7949	35.0	0.045					
60–64	5790	28.8	7091	31.3	0.054					
Statin at baseline										
Simvastatin	7801	38.8	8768	38.7	0.003					
Lovastatin	373	1.9	337	1.5	0.029					
Pravastatin	1421	7.1	1046	4.6	0.105					
Fluvastatin	1485	7.4	1818	8.0	0.024					
Atorvastatin	7147	35.5	8095	35.7	0.003					
Rosuvastatin	1893	9.4	2623	11.6	0.070					
-	Intensity of statin therapy									
Low*	5954	29.6	7114	31.4	0.038					
Moderate ⁺	14 057	69.9	15 512	68.4	0.032					
High‡	109	0.5	61	0.3	0.043					
Diabetes	2040	10.1	2732	12.0	0.061					
Insulin	605	3.0	765	3.4	0.021					
Hypertensive	5246	26.1	6485	28.6	0.056					
diseases										
Number of concu				477	0.005					
0	10 443	51.9	10 812	47.7	0.085					
1	5470	27.2	6682	29.5	0.050					
2 3–6	3078	15.3	3781	16.7	0.037					
	1129	5.6	1412	6.2	0.026					
Depression Respiratory	2624 3418	13.0 17.0	3089 3502	13.6 15.4	0.017 0.042					
diseases	3410	17.0	3302	15.4	0.042					
Hormone	7654	38.0	9398	41.4	0.069					
therapy	7034	50.0	9090	41.4	0.009					
Total number of c	oncurrent	medic	ations							
1–2	7085	35.2	7289	32.1	0.065					
3–5	7202	35.8	8037	35.4	0.001					
6–31	5833	29.0	7361	32.5	0.077					
Number of in-hos				02.0						
0	12 193	60.6	14 222	62.7	0.043					
1–2	3902	19.4	4099	18.1	0.034					
3–7	2656	13.2	2825	12.5	0.022					
8–321	1369	6.8	1541	6.8	0.000					
Charlson Comorbidity Index										
≥1	1307	6.5	1583	7.0	0.019					
*Fluvastatin 20–40 mg, lovastatin 20 mg, pravastatin 10–20 mg,										
simvastatin 5–10 mg.										
†Atorvastatin 10–20 mg, fluvastatin 80 mg, lovastatin 40 mg, pravastatin 40 mg, rosuvastatin 10 mg, simvastatin 20–40 mg.										
‡Atorvastatin 40 mg, rosuvastatin 10 mg, sinvastatin 20–40 mg.										
80 mg.										
CVD, cardiovascular disease; PDC, proportion of days covered;										
SD, standardised difference.										

of the women, β blocking agents by 25.8%, diuretics by 13.0%, calcium channel blockers by 11.2% and antithrombotic agents by 1.8%.

During the follow-up, 470 women experienced an acute cardiovascular event (ACS, n=256, or acute

				Adherents vs non-adherents	
Model	Type of model	Variables in adherence model	Variables in outcome model	HR	95% CI
1	Discrete-time hazards model	Not applicable	Time-dependent adherence	0.82	0.68 to 0.98
2	Discrete-time hazards model	Not applicable	Time-dependent adherence and baseline confounders*	0.76	0.63 to 0.91
3	MSM	Adherence history, baseline* and lagged time-dependent† confounders	Adherence during the previous assessment year	0.78	0.65 to 0.94
4	MSM, weights truncated at 1st and 99th centiles	Adherence history, baseline* and lagged time-dependent† confounders	Adherence during the previous assessment year	0.78	0.65 to 0.94

*Baseline confounders as presented in online supplementary table S5.

†Lagged time-dependent confounders: marital status, income, labour market status, increase in intensity of statin therapy, diabetes, use of insulin, hypertensive diseases, heart failure or chronic cardiac insufficiency, cardiac arrhythmia, dysfunctions of lipid metabolism, number of concurrent cardiovascular medications, Charlson Comorbidity Index, chronic CHD, chronic CHD hospitalisation, medical procedure related to CHD, chronic cerebrovascular diseases and transient ischaemic attack, atherosclerosis, use of nitrates, rheumatoid arthritis, cancer, mental disorders, depression, respiratory diseases, alcohol-related diseases, use of non-steroidal anti-inflammatory medications, number of hypnotics and sedatives, corticosteroids for systemic use, and hormone therapy, total number of concurrent medications, number of in-hospital days.

CHD, coronary heart disease; MSM, marginal structural model.

ischaemic stroke, n=214) (figure 2). The study population produced 753 796 adherent person-months and 770 826 non-adherent person-months with 208 and 262 acute cardiovascular events. Discrete-time hazards model with time-dependent adherence and time as predictors resulted in a crude HR of 0.82 (95% CI 0.68 to 0.98) for the effect of adherence on acute cardiovascular events (model 1, table 2). When the model was adjusted for baseline confounders, HR decreased to 0.76 (95% CI 0.63 to 0.91) (model 2, table 2).

The estimated HR of the MSM was 0.78 (95% CI 0.65 to 0.94); thus, an average of 22% reduction in the hazard of acute cardiovascular events had all the women remained adherent during the previous adherence ascertainment year when compared with if all of them had stayed non-adherent (model 3, table 2). According to SD values, the ability of the stabilised IPTWs to balance the baseline and time-dependent confounders between adherers and non-adherers was good (see online supplementary table S6). The means of the stabilised IPTWs were equal to 1 (table 3). In order to eliminate the effect of observations with extreme weights, we truncated the stabilised IPTWs at the 1st and 99th centiles (range of the truncated stabilised IPTWs: 0.66, 1.59); this did not alter the estimation results (model 4, table 2).

In the sensitivity analyses, replacing time-dependent confounders that were measured prior to the adherence assessment period with the values measured concurrently with adherence in the adherence models reduced the HR estimate to 0.74 (95% CI 0.61 to 0.89) (see online supplementary appendix 2 and table S7). Addition of CABG/PTCA and death from any cause to the composite outcome resulted in a HR 0.79 (95% CI 0.69 to 0.90) when estimated with the MSM (see online supplementary appendix 2 and table S7). Those women who were at least slightly adherent (refilled once or more) had a potentially reduced risk of acute cardiovascular events (HR: 0.85, 95% CI 0.62 to 1.16) when compared with extremely non-adherent patients (no refills) when estimated with MSMs (see online supplementary appendix 2 and table S8).

Lastly, the causal effect of adherence to statins on lowenergy fractures was explored. Among 42 301 women without low-energy fractures within 3 years prior to statin initiation as well as during the first adherence ascertainment year, 557 suffered a low-energy fracture during the 3-year follow-up. Statin adherers had a potentially reduced risk of experiencing fractures compared with non-adherers when estimated with the MSM (HR: 0.90, 95% CI 0.76 to 1.07).

Table 3 Year-specific distributions of stabilised inverse probability of treatment weights							
Time since statin initiation (months)	Mean	Median	Minimum	Maximum	1st centile	99th centile	
12	1.00	0.98	0.57	3.02	0.72	1.47	
24	1.00	0.97	0.17	10.47	0.68	1.57	
36	1.00	0.97	0.15	11.24	0.62	1.67	

DISCUSSION

When applying MSM methodology, we detected a 22% reduction in the hazard of acute cardiovascular events if every woman had been adherent to statins as compared to them being non-adherent. The result was robust against different specifications of statistical models applied. In our study, measured time-dependent confounding was obviously not strong because MSMs accounting for it produced effect estimates which were of the same magnitude as the estimates from conventional analyses after adjusting only for baseline confoun-Measured baseline confounding ders. was not particularly strong either as the crude HR was very close to the adjusted HRs.

Earlier studies on the relationship between statin adherence and CVD in primary prevention populations have attempted to account for time-dependent confounding by occurrence of other forms of CVD^{2-5} or changes in the intensity of statin therapy 4^{6} during the follow-up (table 4). They have measured adherence and time-dependent confounders at the same time point, and potentially induced bias in the causal analysis. Adjustment for intermediate variables along the causal pathway in addition to different definitions for adherence, outcomes and populations in primary prevention (table 4) may be reasons for the differences in the estimated reductions in the event incidence when compared to our results.¹⁰ In our study, addition of time-dependent confounders measured simultaneously with adherence (ie, intermediate variables) to the adherence models for MSM produced a slightly stronger association between adherence and acute cardiovascular events (HR: 0.74, 95% CI 0.61 to 0.89) than our original MSM (HR: 0.78, 95% CI 0.64 to 0.93). In the presence of unmeasured predictors that are causes both for an intermediate variable and the outcome, conditioning on the intermediate variable may open a non-causal path between adherence and the outcome and may, thereby, create an additional association.^{10 38} Thus, due to adjustment for intermediate variables, the apparent effect may be weaker or stronger than the true effect.

In the comparison between individuals who were slightly adherent with the extremely non-adherent, we observed a potential but non-significant effect (HR: 0.85, 95% CI 0.62 to 1.16) on the hazard of acute cardiovascular events. This observed effect for statins is reasonable in comparison with the results emerging from primary prevention trials (risk ratios 0.67 for non-fatal myocardial infarction, and 0.69 for non-fatal stroke over a maximum of 5.3 years of follow-up³⁹) as the average adherence level among those with at least one refill was most likely lower than adherence levels in these con-trolled trials.

Our study has several strengths. First, we expanded on the previous studies by accounting for time-dependent confounding affected by previous adherence in addition to the time dependence of adherence.⁴⁰ Specifically, we used lagged time-dependent confounders in the IPTW

construction to ensure that we had a proper time sequence. Adherence was measured as PDC in yearly periods and dichotomised using 80% as a cut-off value. Although the method improved measurement of adherence compared to the earlier studies, where adherence was typically measured as a fixed value throughout the follow-up,²⁻⁷ it produced rough estimates. Recently, Bijlsma *et al*⁴¹ extended the PDC method to quantify adherence in the time intervals between consecutive prescriptions, and the method was shown to produce more precise estimates compared with a fixed-time PDC measure. Second, as both medical procedures related to CHD and death from any cause can be regarded as a competing risk for acute cardiovascular events, we formed a new composite end point for the sensitivity analysis to account for the potential selection bias³⁵ and observed that these competing risks did not contribute appreciably to the bias. Finally, we used low-energy fractures as a negative control outcome, and observed a 10%, non-significant reduction in the hazard of fractures suggesting that part of the observed effect of statin adherence on acute cardiovascular events may be due to the healthy-adherer effect. It is noteworthy, however, that unmeasured confounding by body mass index may have changed the HRs for fractures and CVD events in opposite directions: being overweight and obesity seem to improve statin adherence,⁴² and are known to lower fracture risk.43 However, these may increase the risk of CHD.44 Other approaches to adjust effect estimates for unmeasured confounding include, for example, integration of validation data⁴⁵ and instrumental variable analysis.⁴⁶ In our recent study,⁸ healthy-adherer effect was examined using propensity score calibration with an external validation study to adjust for selected lifestyle factors (body mass index, smoking, alcohol use, physical activity) and self-reported health. However, no major effect on the effect estimate was found. Finally, conducting a randomised controlled trial would guarantee exchangeability between the groups at baseline, but the design is not feasible for examining the effects of medication adherence.47

Yet we may have introduced selection bias when conditioning on survival plus remaining non-institutionalised and free of outcomes during the first adherence ascertainment year.⁴⁸ There may be factors such as poor health status that lead to both early exclusion and are independent risk factors for acute cardiovascular events. Statin therapy and thus adherence to this therapy, however, is not likely to have appreciably affected the CVD event risk or survival during the first year of use.^{20–24} Furthermore, we did not attempt to adjust for potentially differential loss to follow-up due to long-term institutionalisation because the proportion of patients institutionalised was low (0.3%). Our adherence measure assumes that PDC corresponds to the proportion of days of medication use, but we could not confirm whether dispensed statins were actually consumed. Acute cardiovascular events were captured from

Table 4 Population-based studies on the effect of statin adherence on cardiovascular morbidity in primary prevention of cardiovascular disease that have adjusted for time-dependent confounding

Country, design, study population	Max follow-up (years)	Exposure definition	Exposure classification	Time-dependent confounders	Outcome	Crude effect estimate (95% CI)	Adjusted effect estimate (95% CI)
Canada ² (n=12 180), nested case–control, 50– 64 years, 65% ç	3.5	PDC from statin initiation to time of outcome	≥90% <90%	Cardiac comorbidities measured during the follow-up	Non-fatal CHD after 1st year of follow-up	RR 0.84 (not reported) 1.00	RR 0.81 (0.67 to 0.97) 1.00
Canada ³ (n=147 601), nested case– control, 45– 85 years, 63% φ	6.5	MPR from statin initiation to time of outcome	≥80% 60–79% 40–59% 20–39% <20%	Cardiac and non-cardiac comorbidities and medication use measured during the follow-up	Non-fatal CHD or all-cause death after 1st year of follow-up	RR 0.90 (0.85 to 0.96) 0.92 (0.85 to 1.00) 0.94 (0.86 to 1.02) 0.95 (0.87 to 1.04) 1.00	RR 0.82 (0.77 to 0.87) 0.85 (0.78 to 0.92) 0.87 (0.80 to 1.00) 0.91 (0.84 to 1.01) 1.00
Canada ⁴ (n=41 140), nested case–control, 45– 85 years, 63% ♀	6.5	MPR from statin initiation to time of outcome	≥80% 60–79% 40–59% 20–39% <20%	Cardiac and non-cardiac comorbidities measured during the follow-up	Non-fatal cerebrovascular disease after 1st year of follow-up	RR 0.83 (0.74 to 0.93) 0.93 (0.80 to 1,07) 0.90 (0.76 to 1.06) 1.01 (0.86 to 1.19) 1.00	RR 0.74 (0.65 to 0.84) 0.82 (0.71 to 0.96) 0.83 (0.70 to 0.98) 0.97 (0.83 to 1.15) 1.00
Italy ⁵ (n=90 832), cohort, ≥18 years (mean 62 years), 59% ♀	6	PDC from statin initiation to time of each outcome	>75% 51–75% 26–50% ≤25%	Concomitant cardiac medication use, and switching of statins measured during the follow-up	Non-fatal CHD after 1st year of follow-up	HR 0.97 (0.85 to 1.12) 0.90 (0.79 to 1.04) 0.86 (0.75 to 0.99) 1.00	HR 0.81 (0.71 to 0.94) 0.82 (0.71 to 0.95) 0.85 (0.72 to 0.98) 1.00
Israel ⁶ (n=171 535), cohort, 45– 75 years, 58% ♀		MPR from statin initiation to time of outcome	≥80% 60-79% 40-59% 20-39% <20%	Efficacy of statin therapy measured during the follow-up	Non-fatal CHD or stroke after 1st year of follow-up	Not reported	HR 0.64 (0.60 to 0.67) 0.63 (0.59 to 0.67) 0.71 (0.67 to 0.75) 0.90 (0.85 to 0.96) 1.00

CHD, coronary heart disease; MPR, medication possession ratio; PDC, proportion of days covered; RR, rate ratio.

primary discharge diagnoses in the Finnish Care Register. Validation studies of the register have reported a positive predictive value of 80% for ischaemic stroke among women aged 25 years and older during the years 1993-1998, and that of 69% for ACS among women aged 35-74 years during 1998-2002 when compared with the Finnish population-based stroke and myocardial infarction registers.^{49,50} The temporal distance between the observed adherence and outcomes of interest was between 1 and 365 days. It is possible that the risk of outcome has been affected by changes in the adherence during the outcome assessment level period. Furthermore, our study population consisted of women who initiated statin use in the early 2000s. Subsequently, there has been a shift towards more intensive statin therapy leading to potentially larger relative benefits associated with adherence.²⁸ Lastly, MSM assumes no unmeasured confounding, but we had no data on some important confounders, such as cholesterol level, blood pressure, smoking or family history of CVD. However, we were able to adjust for presence of the most severe forms of hypertension and dyslipidemia leading to hospitalisation or entitlement to special reimbursement, which may have partly controlled for confounding by cholesterol and blood pressure levels.

CONCLUSIONS

This paper supports the earlier results of the beneficial effect of sufficient adherence to statin therapy for patients in primary prevention of CVD. We also showed that accounting for the confounding factors on the causal pathway correctly did not appreciably change this result, presumably because time-dependent confounding was not strong.

Author affiliations

¹Department of Pharmacology, Drug Development and Therapeutics, University of Turku, Turku, Finland

²Drug Research Doctoral Programme, University of Turku, Turku, Finland ³Unit of Primary Health Care, Hospital District of Helsinki and Uusimaa, Helsinki, Finland

⁴The Center of Statistics, University of Turku, Turku, Finland ⁵Division of Pharmaceutical Outcomes and Policy, Eshelman School of Pharmacy, University of North Carolina, Chapel Hill, North Carolina, USA ⁶Heart Center, Kuopio University Hospital, Kuopio, Finland ⁷School of Medicine, University of Eastern Finland, Kuopio, Finland ⁸Department of Clinical Pharmacology, Tykslab, Turku University Hospital, Turku, Finland

Contributors PL participated in conception and design of the study, performed and was responsible for statistical analyses, participated in interpretation of data, and wrote the first version of the manuscript. AH-S participated in the conception and design of the study, and in interpretation of the data, drafted the article and revised it critically for important intellectual content. ME supervised the statistical analyses, participated in interpretation of data and revised the article critically for important intellectual content. GF participated in analyses and interpretation of data, reviewed the article and revised it critically for important intellectual content. GF participated in analyses and interpretation of data, reviewed the article and revised it critically for important intellectual content. JH participated in interpretation of data and revised the article critically for important intellectual content. RH participated in conception and design of the study, and revised the article critically for important intellectual content. MJK participated in conception and design of the study, and revised the article critically for important intellectual content. MJK participated in conception and design of the study, and revised the article critically for important intellectual content. MJK participated in conception and design of the study, and revised the article critically for important intellectual content.

of data and for statistical analyses, participated in interpretation of data, and drafted the article and revised it critically for important intellectual content. The final approval of the version to be published was approved by all the authors.

Funding The study was funded by the Academy of Finland (http://www.aka.fi, decision number 138255) and the Social Insurance Institution of Finland (decision number 10/26/2007). The Academy of Finland and the Social Insurance Institution had no role in the design, analyses, interpretation of data, writing of the report, or in the decision to submit the manuscript.

Competing interests AH-S, MJK and RH have been funded by grants from the Social Insurance Institution and the Academy of Finland. RH is a member of the Advisory Board for Social and Medical Affairs of the Social Insurance Institution of Finland. JH has received research grants from the Finnish Foundation for Cardiovascular Research and the European Union Seventh Framework Programme. He has given lectures for Cardiome, St Jude Medical and Biotronic, and has been a member of the advisory boards for Astra Zeneca, Amgen, and Bayer. GF receives research funding from the US National Institute of Aging, Patient Centered Outcomes Research Institute, and Agency for Healthcare Research and Quality.

Provenance and peer review Not commissioned; externally peer reviewed.

Data sharing statement No additional data are available.

Open Access This is an Open Access article distributed in accordance with the Creative Commons Attribution Non Commercial (CC BY-NC 4.0) license, which permits others to distribute, remix, adapt, build upon this work non-commercially, and license their derivative works on different terms, provided the original work is properly cited and the use is non-commercial. See: http:// creativecommons.org/licenses/by-nc/4.0/

REFERENCES

- Osterberg L, Blaschke T. Adherence to medication. N Engl J Med 2005;353:487–97.
- Bouchard MH, Dragomir A, Blais J, *et al.* Impact of adherence to statins on coronary artery disease in primary prevention. *Br J Clin Pharmacol* 2007;63:698–708.
- Perreault S, Dragomir A, Blais L, *et al.* Impact of better adherence to statin agents in the primary prevention of coronary artery disease. *Eur J Clin Pharmacol* 2009;65:1013–24.
- Perreault S, Ellia L, Dragomir A, et al. Effect of statin adherence on cerebrovascular disease in primary prevention. Am J Med 2009;122:647–55.
- Corrao G, Conti V, Merlino L, *et al.* Results of a retrospective database analysis of adherence to statin therapy and risk of nonfatal ischemic heart disease in daily clinical practice in Italy. *Clin Ther* 2010;32:300–10.
- Shalev V, Goldshtein I, Porath A, *et al.* Continuation of statin therapy and primary prevention of nonfatal cardiovascular events. *Am J Cardiol* 2012;110:1779–86.
- Slejko JF, Ho PM, Anderson HD, *et al.* Adherence to statins in primary prevention: yearly adherence changes and outcomes. *J Manag Care Pharm* 2014;20:51–7.
- Rannanheimo PK, Tiittanen P, Hartikainen J, *et al.* Impact of statin adherence on cardiovascular morbidity and all-cause mortality in the primary prevention of cardiovascular disease: a population-based cohort study in Finland. *Value Health* 2015;18:896–905.
- Korhonen MJ, Helin-Salmivaara A, Huupponen R. Dynamics of long-term statin therapy. *Eur J Clin Pharmacol* 2011;67:925–31.
- Robins JM, Hernán MÁ, Brumback B. Marginal structural models and causal inference in epidemiology. *Epidemiology* 2000;11:550–60.
- Daniel RM, Cousens SN, De Stavola BL, et al. Methods for dealing with time-dependent confounding. Statist Med 2013;32:1584–618.
- Brookhart MA, Patrick AR, Dormuth C, et al. Adherence to lipid-lowering therapy and the use of preventive health services: an investigation of the healthy user effect. Am J Epidemiol 2007;166:348–54.
- Dormuth CR, Patrick AR, Shrank WH, et al. Statin adherence and risk of accidents: a cautionary tale. *Circulation* 2009;119:2051–7.
- Patrick AR, Shrank WH, Glynn RJ, *et al.* The association between statin use and outcomes potentially attributable to an unhealthy lifestyle in older adults. *Value Health* 2011;14:513–20.
- Dusetzina SB, Brookhart MA, Maciejewski ML. Control outcomes and exposures for improving internal validity of nonrandomized studies. *Health Serv Res* 2015;50:1432–51.

Open Access

- Robins JM. Causal models for estimating the effects of weight gain on mortality. *Int J Obes (Lond)* 2008;32:S15–41.
- Hernán MÅ, Brumback B, Robins JM. Marginal structural models to estimate the causal effect of zidovudine on the survival of HIV-positive men. *Epidemiology* 2000;11:561–70.
- About the ATC/DDD system. WHO. http://www.whocc.no/atcddd/ (accessed Jan 2016).
- Andrade SE, Kahler KH, Frech F, et al. Methods for evaluation of medication adherence and persistence using automated databases. *Pharmacoepidemiol Drug Saf* 2006;15:565–74.
- Colhoun HM, Betteridge DJ, Durrington PN, *et al.* Primary prevention of cardiovascular disease with atorvastatin in type 2 diabetes in the Collaborative Atorvastatin Diabetes Study (CARDS): multicentre randomised placebo-controlled trial. *Lancet* 2004;364:685–96.
- Mizuno K, Nakaya N, Ohashi Y, *et al.* Usefulness of pravastatin in primary prevention of cardiovascular events in women. Analysis of the Management of Elevated Cholesterol in Primary Prevention Group of Adult Japanese (MEGA Study). *Circulation* 2008:117:494–502.
- Sever PS, Dahlöf B, Poulter NR, et al. Prevention of coronary and stroke events with atorvastatin in hypertensive patients who have average or lower-than-average cholesterol concentrations, in the Anglo-Scandinavian Cardiac Outcomes Trial–Lipid Lowering Arm (ASCOT-LLA): a multicenter randomized controlled trial. *Lancet* 2003;361:1149–58.
- Downs JR, Clearfield M, Weis S, *et al.* Primary prevention of acute coronary events with lovastatin in men and women with average cholesterol levels. Results of AFCAPS/TexCAPS. *JAMA* 1998;279:1615–22.
- Bukkapatnam RN, Gabler NB, Lewis WR. Statins for primary prevention of cardiovascular mortality in women: a systematic review and meta-analysis. *Prev Cardiol* 2010;13:84–90.
- Leslie SR, Gwadry-Sridhar F, Thiebaud P, et al. Calculating medication compliance, adherence and persistence in administrative pharmacy claims databases. *Pharm Program* 2008;1:13–19.
- Romppainen T, Rikala M, Aarnio E, et al. Measurement of statin exposure in the absence of information on prescribed doses. Eur J Clin Pharmacol 2014;70:1275–6.
- Karve S, Cleves MA, Helm M, et al. Good and poor adherence: optimal cut-point for adherence measures using administrative claims data. *Curr Med Res Opin* 2009;25:2303–10.
- Chowdhury R, Khan H, Heydon E, *et al.* Adherence to cardiovascular therapy: a meta-analysis of prevalence and clinical consequences. *Eur Heart J* 2013;34:2940–8.
- Lefebvre G, Delaney JAC, Platt RW. Impact of mis-specification of the treatment model on estimates from a marginal structural model. *Statist Med* 2008;27:3629–42.
- Brookhart MA, Schneeweiss S, Rothman KJ, et al. Variable selection for propensity score models. Am J Epidemiol 2006;163:1149–56.
- Stone NJ, Robinson J, Lichtenstein AH, et al. ACC/AHA guideline on the treatment of blood cholesterol to reduce atherosclerotic cardiovascular risk in adults: a report of the American College of Cardiology/American Heart Association Task Force on Practice Guidelines. *Circulation* 2013;129:S1–45.

- Quan H, Sundararajan V, Halfon P, *et al.* Coding algorithms for defining comorbidities in ICD-9-CM and ICD-10 administrative data. *Med Care* 2005;43:1130–9.
- Kaufman J. Marginalia: comparing adjusted effect measures. *Epidemiology* 2010;21:490–3.
- Cole SR, Hernán MA. Constructing inverse probability weights for marginal structural models. *Am J Epidemiol* 2008;168:656–64.
- Austin PC. Goodness-of-fit diagnostics for the propensity score model when estimating treatment effects using covariate adjustment with the propensity score. *Pharmacoepidemiol Drug Saf* 2008;17:1202–17.
- Hernán MA, Schisterman EF, Hernández-Díaz S. Invited commentary: composite outcomes as an attempt to escape from selection bias and related paradoxes. *Am J Epidemiol* 2014;179:368–70.
- 37. Peña JM, Aspberg S, MacFadyen J, *et al.* Statin therapy and risk of fracture. Results from the JUPITER randomized clinical trial. *JAMA Intern Med* 2015;175:171–7.
- Hernán MA, Hernández-Díaz S, Robins JM. A structural approach to selection bias. *Epidemiology* 2004;15:615–25.
- Taylor F, Huffman MD, Macedo AF, et al. Statins for the primary prevention of cardiovascular disease. *Cochrane Database Syst Rev* 2013;1:CD004816.
- 40. Parienti JJ. The art of modeling adherence: shades or shapes? *Pharmacoepidemiol Drug Saf* 2015;24:1114–16.
- Bijlsma MJ, Janssen F, Hak E. Estimating time-varying drug adherence using electronic records: extending the proportion of days covered (PDC) method. *Pharmacoepidemiol Drug Saf* 2016;25:325–32.
- 42. Halava H, Korhonen MJ, Huupponen R, *et al.* Lifestyle factors as predictors of nonadherence to statin therapy among patients with and without cardiovascular comorbidities. *CMAJ* 2014;186:E449–56.
- Johansson H, Kanis JA, Odén A, *et al.* A meta-analysis of the association of fracture risk and body mass index in women. *J Bone Miner Res* 2014;29:223–33.
- Canoy D, Cairns BJ, Balkwill A, *et al.* Body mass index and incident coronary heart disease in women: a population-based prospective study. *BMC Med* 2013;11:87–95.
- Stürmer T, Glynn RJ, Rothman KJ, et al. Adjustments for unmeasured confounders in pharmacoepidemiologic database studies using external information. Med Care 2007;45:S158–65.
- Greenland S. An introduction to instrumental variables for epidemiology. Int J Epidemiol 2000;29:722–9.
- Choudhry NK, Glynn RJ, Avorn J, *et al.* Untangling the relationship between medication adherence and post-myocardial infarction outcomes: medication adherence and clinical outcomes. *Am Heart J* 2014;167:51–8.
- Cole SR, Platt RW, Schisterman EF, et al. Illustrating bias due to conditioning on a collider. Int J Epidemiol 2010;39:417–20.
- Tolonen H, Salomaa V, Torppa J, et al. The validation of the Finnish Hospital Discharge Register and Causes of Death Register data on stroke diagnoses. Eur J Cardiovasc Prev Rehabil 2007;14:380–5.
- Pajunen P, Koukkunen H, Ketonen M, et al. The validity of the Finnish Hospital Discharge Register and Causes of Death Register data on coronary heart disease. Eur J Cardiovasc Prev Rehabil 2005;12:132–7.