

Review

Vegan Diet, Subnormal Vitamin B-12 Status and Cardiovascular Health

Kam S. Woo^{1,*}, Timothy C.Y. Kwok² and David S. Celermajer³

- ¹ Room 186, Science Centre South Block, Biochemistry Programme, School of Life Sciences, The Chinese University of Hong Kong, Shatin NT, Hong Kong
- ² Department of Medicine and Therapeutics, The Chinese University of Hong Kong, Hong Kong; E-Mail: tkwok@cuhk.edu.hk
- ³ Sydney Medical School, The University of Sydney, Sydney 2050, Australia; E-Mail: david.celermajer@email.cs.nsw.gov.au
- * Author to whom correspondence should be addressed; E-Mail: kamsangwoo@cuhk.edu.hk; Tel.: +852-2647-4766.

Received: 24 June 2014; in revised form: 6 August 2014 / Accepted: 8 August 2014 / Published: 19 August 2014

Abstract: Vegetarian diets have been associated with atherosclerosis protection, with healthier atherosclerosis risk profiles, as well as lower prevalence of, and mortality from, ischemic heart disease and stroke. However, there are few data concerning the possible cardiovascular effects of a vegan diet (with no meat, dairy or egg products). Vitamin B-12 deficiency is highly prevalent in vegetarians; this can be partially alleviated by taking dairy/egg products in lact-ovo-vegetarians. However, metabolic vitamin B-12 deficiency is highly prevalent in vegetarians in Australia, Germany, Italy and Austria, and in vegans (80%) in Hong Kong and India, where vegans rarely take vitamin B-12 fortified food or vitamin B-12 supplements. Similar deficiencies exist in northern Chinese rural communities consuming inadequate meat, egg or dairy products due to poverty or dietary habits. Vascular studies have demonstrated impaired arterial endothelial function and increased carotid intima-media thickness as atherosclerosis surrogates in such metabolic vitamin B-12 deficient populations, but not in lactovegetarians in China. Vitamin B-12 supplementation has a favourable impact on these vascular surrogates in Hong Kong vegans and in underprivileged communities in northern rural China. Regular monitoring of vitamin B-12 status is thus potentially beneficial for early detection and treatment of metabolic vitamin B-12 deficiency in vegans, and possibly for prevention of atherosclerosis-related diseases.

Keywords: vegan diet; vitamin B-12 deficiency; atherosclerosis surrogates; cardiovascular health

1. Introduction

Vegetarian diets have been recognized as potentially cardio-protective. Many people start vegetarian diets amounting to 5%–6% of population for perceived health benefits, emphasizing more fruits, vegetables, nuts and grains but less dairy or meat products [1–4]. There is sizeable literature to document a lower prevalence of diabetes mellitus, hypertension, hypercholesterolemia [5,6], lower prevalence and mortality from ischemic heart disease and stroke in vegetarians, as compared with non-vegetarian omnivores [5–8].

To (potentially) extend the health benefits, vegan diets (vegetarian diets without dairy or egg products) are increasingly popular, particular among young women (prevalence of 2%–4%). Preference of such nutritional choices centre around better care of earth resources and environment, ethical issues on animal care, use of growth stimulants and antibiotics for rearing of animals, concern about animal-borne diseases, potential allergies and lactose intolerance from dairy products. While evidence from epidemiology studies in the past two decades are suggesting that most balanced vegetarian diets are nutritionally adequate and associated with a lower risk of coronary artery disease and stroke [9–11], the advantage of strict vegan diet as compared with lactovegetarian diet remains unproven, and thus advocacy for vegan diets has been cautious [9,10].

The present paper aims to specifically address and review the existing evidence concerning the possible impact of vegan or related diets on cardiovascular health.

2. Methods

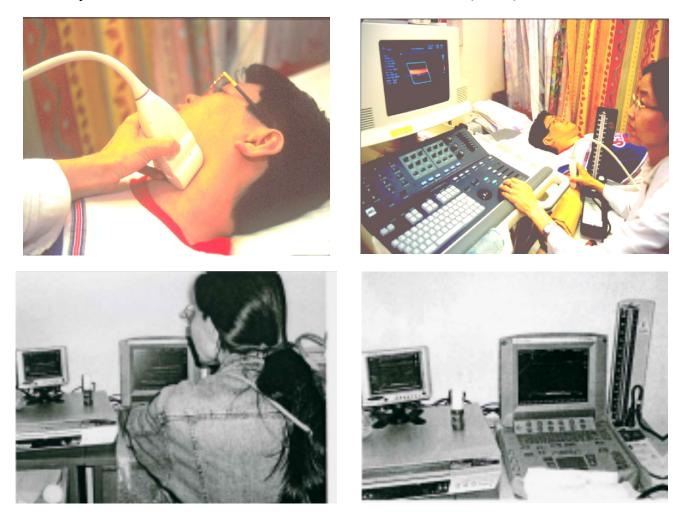
We performed an independent literature review via internet using PubMed/Medline, EMBASE Google and Yahoo database from 1997 to July 2014. The following search keywords were used: vegetarians/vegetarian diets, vegan, vegan diets, cardiometabolic risk, vitamin B-12 status, cardiovascular risk, cardiovascular disease or events, atherosclerosis surrogates. Inclusion criteria were: (a) prospective cohort studies or review of studies in either or both genders; (b) data comparing cardiovascular risk and outcome in vegetarians *vs.* non-vegetarians and/or vegans; (c) reports with well defined dietary patterns as exposures. Animal studies and studies not reporting relevant cardiovascular health or subclinical atherosclerosis outcomes were excluded. We adopted the definition of non-vegetarians as those consuming red meat, poultry, fish, dairy or egg products regularly, lacto-ovo-vegetarians as those consuming dairy and egg products regularly, but no red meat, poultry or fish for over two years. Our review specifically focused on their vitamin B-12 status and cardiovascular risk or outcome.

3. Atherosclerosis Surrogate and Vascular Epidemiology

Epidemological studies on the prevalence of atherosclerosis-related disease in vegans are scarce. Those few studies available show that vegan diet in 21 sedentary subjects is associated with lower cardio metabolic risk (lower fasting glucose, insulin and lipid profiles and body mass index) compared with 21 sedentary subjects on traditional western diets [11], but studies of Adventist and EPIC-Oxford cohorts showed no definite protection of strict vegan against non-vegetarian life styles (hazard ratio of ischemic heart disease mortality 0.90 (0.60-1.33); cardiovascular disease mortality 0.91 (0.71–1.16)) [12,13]. Atherosclerosis surrogates may thus be useful, in the absence of clinical endpoint studies. In this regard, flow-mediated endothelium-dependent dilation (vascular reactivity, FMD) and carotid intima-media thickness (inner lining, IMT) have emerged as atherosclerosis surrogates in the past two decades (Figure 1) [14–17]. Atherosclerosis begins early in life. Endothelial dysfunction contributes to atherogenesis and precedes the development of vascular morphological changes. Measurement of endothelial function has thus given insights into early atherosclerosis in particular. Many studies have suggested that non-invasive ultrasound-derived endothelial function assessment using stringent protocols be reproducible and informative for cardiovascular risk and assessment of overall atherosclerosis burden [18-23]. For instance, endothelial dysfunction is traditional atherosclerosis risk factors (active and associated with passive smoking. hypercholesterolemia, hypertension, obesity and diabetes mellitus), hyperhomocysteinemia and coronary artery disease [24-30], with improvement on correction of these risk factors, in certain circumstances [31,32]. Moreover, using FMD as a marker of endothelial dysfunction, Chinese adults were documented to be less susceptible than whites to age-related endothelial dysfunction [33]; young Chinese adults have less endothelial dysfunction than white adults with similar exposure to active or passive cigarette smoking [34]; westernized Chinese in Sydney and San Francisco are more susceptible than southern rural Chinese to dose-related vascular effects of smoking and to the deleterious impact of low high-density lipoprotein cholesterol levels [35].

Similarly, carotid IMT derived by high resolution ultrasound is highly reproducible, correlates well with severity and extent of coronary artery disease [36,37], and may be predictive of stroke and coronary events in asymptomatic healthy subjects [16,17,38]. Increased carotid IMT has been shown to be a marker of subclinical atherosclerosis in westernized Chinese and in rural India [35–39], and is associated with a more atherogenic dietary pattern. Similar high susceptibility to risk factors for carotid atherosclerosis in populations undergoing rapid economic changes has been demonstrated in southern Asians and in Chinese immigrants to Canada [40]. Significant improvements in carotid IMT have been reported in coronary populations after adjunctive traditional Chinese medicine treatment [41], and in renal failure patients after high dose folic acid supplementation [42].

Figure 1. Ultrasound scan of carotid artery for carotid intima-media thickness and brachial endothelium-dependent dilation (endothelial function), using an ultrasound console (**above**); or a portable ultrasound machine at field work in northern China (**below**).



4. Metabolic Vitamin B-12 Deficiency with Vegan or Related Diets

Vegetarians and in particular vegans consume high amounts of fruits and vegetables, grains and nuts but their intake of vitamin B-12 is usually inadequate [43,44]. Subnormal vitamin B-12 status is prevalent (50%–70%) in vegetarians or vegans in Austria Germany, Italy, Australia, India and China [45–52]. There has been some controversy about the definition of vitamin B-12 deficiency because of variability in clinical manifestation. Metabolic deficiency, as evidenced by raised plasma homocysteine or methylmalonic acid, may be a more practical means of assessing compromised vitamin B-12 status. Serum vitamin B-12 levels less than 300 pmol/L are associated with a significant risk of metabolic vitamin B-12 deficiency in epidemiological studies [53]. Such metabolic vitamin B-12 deficiency was present in vegetarians/vegans in Australia, Germany, Taiwan, Hong Kong, Italy, and India [45–52]. Madry *et al.* have reported a significant decrease of serum vitamin B-12 from 285 pg/mL to 230 pg/mL (p < 0.0001) in omnivores changing to strict vegan diet for five years, consuming exclusively natural product, but not in those vegans consuming vitamin B-12 fortified products [54]. Regular intake of milk improved vitamin B-12 status and lowered blood homocysteine level in young Indian vegetarians [55], but has been avoided in most Chinese vegetarians. In studying

the impact of poor intake of meat and dairy products on vitamin B-12 status in rural Chinese coalminers in Shanxi, Woo *et al.* have documented subnormal vitamin B-12 level ($196 \pm 104 \text{ pmol/L}$) in 207 coalminers, whereas vitamin B-12 levels were normal ($477 \pm 170 \text{ pmol/L}$) in southern Chinese omnivores consuming usual Chinese diets [56,57]. These data highlight the potentially detrimental impact of inadequate micronutrient intake on vitamin B-12 status.

5. Atherosclerosis Surrogates and Subnormal Vitamin B-12 Status

Toohey *et al.* reported that cardiovascular risk factors are more favourable in African-American vegans, compared with lacto-ovo-vegetarians, with significantly lower body mass index $(24.7 \pm 1.9 \text{ vs.} 26.4 \pm 0.45 \text{ kg/m}^2)$, lower total cholesterol $(3.75 \pm 0.12 \text{ vs.} 4.51 \pm 0.1 \text{ mmol/L})$, and lower low-density lipoprotein (LDL) cholesterol levels $(2.06 \pm 0.13 \text{ vs.} 2.65 \pm 0.09 \text{ mmol/L})$, p < 0.05 [58]. Specific vitamin B-12 and vascular surrogates data, however, were lacking. Su *et al.* have found significantly lower vitamin B-12 (273.4 \pm 184.8 vs. 359.7 \pm 138 pmol/L), higher homocysteine ($10.8 \pm 3.2 \text{ vs.} 9.2 \pm 2.2 \text{ umol/L}$) and sVCAM-1 ($724.7 \pm 418.3 \text{ vs.} 547.5 \pm 259.9 \text{ mg/mL}$), lower brachial artery resistance ($4122 \pm 1418 \text{ vs.} 4977 \pm 1936 \text{ mmHg/L/min}$), but similar carotid IMT, carotid beta stiffness, and brachial artery compliance in Chinese vegetarians (89% vegans) in Taiwan, compared with omnivores [59,60]. However apparently healthy lactovegetarian Chinese men aged 24–55 years were found to have lower cardiovascular risk factor levels (body mass index, systolic and diastolic blood pressure, lipid profile and insulin secretion index) than omnivores, associated with reduced carotid IMT [61].

In Chinese non-smoking vegetarians in Hong Kong, aged 45 ± 10 years, vascular dysfunction was demonstrated by Kwok *et al.* compared with age-matched non-smoking omnivores, with higher mean blood pressure (99.0 ± 13.2 vs. 93.7 ± 9.6 mmHg, p < 0.05) and plasma homocysteine (12.9 ± 7.8 vs. 9.2 ± 7.6 µmol/L, p < 0.005), lower vitamin B-12 (189 ± 16.5 vs. 337 ± 137.8 pmol/L, p < 0.005), higher blood folate (45 ± 22 vs. 36 ± 16 nmol/L, p < 0.05) and triglycerides (1.4 ± 1.4 vs. 0.9 ± 1.2 mmol/L, p < 0.05) [52]. Despite better total and LDL-cholesterol profiles, their mean carotid IMT was greater (0.69 ± 0.09 vs. 0.56 ± 0.11 mm, p < 0.0001) and brachial FMD was lower ($6.4\% \pm 1.8\%$ vs. $10.0\% \pm 2.6\%$, p < 0.0001) compared with omnivores. On multivariate regression analysis, age, male gender and vegetarian group were independently related to carotid IMT, whereas vegetarian group and triglyceride levels were independently correlated with lower FMD. Of note, to make the meal more tasteful, the consumption of salt and carbohydrates in Hong Kong Chinese vegetarians were relatively high, which could explain the higher mean blood pressure and triglycerides among the vegetarians [44]. In normotensive or hypertensive nonvegetarian adults, high sodium intake or urinary sodium excretion is associated with increased carotid intima-media thickness and alteration of carotid elastic modulus [62,63].

Abnormal vascular function and structure were also observed in 207 rural northern Chinese (38% smokers) with a mean-age of 48 ± 8 years. In association with metabolic vitamin B-12 deficiency, their carotid IMT (0.71 ± 2.15 mm), and brachial FMD (6.8% ± 7.4%) were significantly worse than age-matched southern Chinese (40% smokers) with normal vitamin B-12 status (0.56 + 0.11 mm and 10.0% ± 2.6% respectively) [56,57].

6. Impact of Vitamin B-12 Supplementation

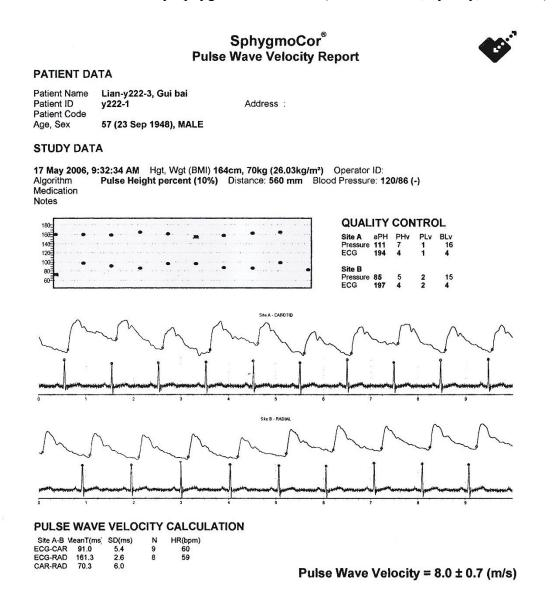
Inadequate intake of vitamin B-12, is associated with a certain degree of metabolic B-12 deficiency. Consumption of dairy or egg products (lacto-ovo-vegetarian) may partially alleviate this. The impact of vitamin B-12 supplementation on vascular surrogates was reported by Kwok *et al.* [64]. For this, 50 healthy vegetarians with vitamin B-12 <150 pmol/L in 70%, were randomized in double blind cross-over design to receive vitamin B-12 (500 µg/day) or identical placebo capsules for 12 weeks before cross-over. Vitamin B-12 supplementation significantly increased serum vitamin B-12 level (134.0 ± 125.6 to 379.6 ± 206.2 pmol/L, p < 0.0001) and lowered plasma homocysteine (16.7 ± 11.0 *vs.* 11.3 ± 6.0 µmol/L, p < 0.001), associated with significant improvement of brachial FMD (6.3% ± 1.8% to 6.9% ± 1.9%, p < 0.0001), and carotid IMT (0.69 + 0.9 to 0.67 ± 0.9 mm, p < 0.05). After subsequent open label vitamin B-12 treatment for additional 24 weeks, there were further improvement in brachial FMD (to 7.4% ± 1.7%, p < 0.0001) and carotid IMT (to 0.65 ± 0.09mm, p < 0.001). Changes in vitamin B-12 ($\beta = 0.25$, p = 0.02), but not homocysteine were related to changes in FMD (R = 0.32, F value = 3.19, p = 0.028).

Further confirmation of the potential cardiovascular benefit of vitamin B-12 supplement in metabolic vitamin B-12 deficiency was reported by Woo et al. in a cohort of Shanxi coalminers (northern China) [56]. For this, 207 asymptomatic coalminers, aged 48+8 years, were randomized to receive oral vitamin B-12 (500 μ g/day, n = 52), placebo (n = 53), folic acid (5mg/day, n = 51) and combination vitamin B-12 and folic acid supplementation (n = 51) for 6 months in a double blind trial. Serum vitamin B-12 significantly increased after vitamin B-12 (214 ± 10.9 to 305 ± 131 pmol/L, p < 0.001) or vitamin B-12 and folic acid combination treatment (188 ± 109 to 289 ± 170 pmol/L, p < 0.0001), but not after placebo, associated with a significant decrease in plasma homocysteine $(24.5 + 13.7 \text{ to } 18.8 + 10.5 \text{ } \mu\text{mol/L}, p < 0.001)$ after folic acid or vitamin B-12/folic acid combination treatment (20.9 \pm 10.9 to 15.1 \pm 10.1 μ mol/L, p < 0.001). Further improvement in brachial FMD $(6.5\% \pm 1.4\%$ to $8.2\% \pm 1.4\%$, p < 0.0001) and carotid IMT $(0.71 \pm 0.14$ to 0.69 ± 1.14 mm, p < 0.005) were observed after subsequent open label folic acid/vitamin B-12 combination treatment, independent of homocysteine (p = 0.5) and blood pressure-lowering (p = 0.1). In addition significant reduction in systolic blood pressure were seen after folic acid and vitamin B-12/folic acid combination treatment, as well as diastolic blood pressure after vitamin B-12, folic acid and combination treatments, associated with a significant improvement in augmentation index, a marker of arterial stiffness (135% \pm 22% to 122% \pm 21%, p < 0.001) (Figure 2) [65]. Vitamin B-12 supplementation either alone or in combination with folic acid, improved arterial stiffness, endothelial function and carotid IMT in northern rural Chinese, suggesting a potentially novel and affordable atherosclerosis prevention strategy in subjects with subnormal vitamin B-12 status.

Till *et al.* reported a significant decrease of carotid IMT in 26 nonvegetarian subjects at high risk of cerebral ischemia (baseline carotid IMT > 1.0 mm) after vitamin B supplementation for one year $(1.50 \pm 0.44 \text{ to } 1.42 \pm 0.48 \text{ mm}, p = 0.034)$, compared with an increase $(1.47 \pm 0.57 \text{ to } 1.54 \pm 0.71 \text{ mm}, p = 0.015)$ after placebo treatment, associated with a significant homocysteine reduction of $3.94 + 3.19 \text{ }\mu\text{mol/L}$ after vitamin B supplementation but not placebo treatment [66]. However, in the nonvegetarian coronary or post-stroke (VITATOPS) cohorts with presumably normal vitamin B-12 status, vitamin B homocysteine-lowering supplementation induced no significant long term changes in

rate of coronary restenosis, carotid IMT or brachial artery reactivity [67,68], which could explain the neutral results of a few large prospective vitamin B homocysteine-lowering supplementation studies on cardiovascular endpoints [69–72].

Figure 2. Measurement of pulse wave velocity (**A**) and aortic augmentation index (**B**) as marker of arterial stiffness by SphygmoCor machine (Atcor Medical, Sydney, Australia).



PWV Medical SCOR-2000 6.3 (00164) 110 DATA 17 May 2006

Figure 2. Cont.

SphygmoCor[®] Evaluation Report

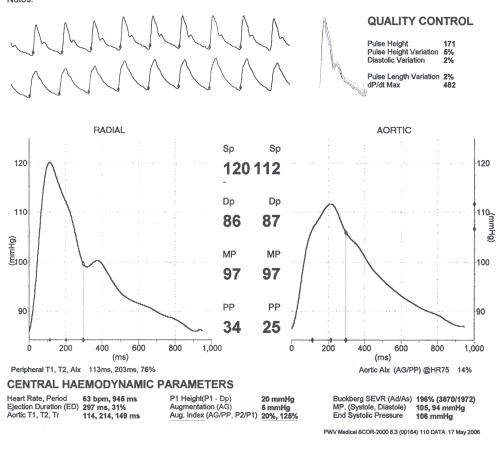
PATIENT DATA

Patient Name Lian-y222-3, Gui bai Patient ID y222-1 Patient Code Age, Sex 57 (23 Sep 1948), MALE

Address :

STUDY DATA

17 May 2006, 9:26:51 AM Height, Weight (BMI) 164cm, 70kg (26.03 kg/m²) Operator ID: Medication: Notes:





7. General Remarks

Vegetarians, in particular vegans in India and China, have a high prevalence of metabolic vitamin B-12 deficiency. Consumption of dairy or egg products together with high fruits, vegetables, grain and vitamin C intakes may partially alleviate the metabolic and vascular adverse effects, resulting in a more vascular-healthy environment with fewer coronary and stroke events. However, restriction or exclusion of all animal food, including dairy and egg products, in strict vegans may result in lower intake of vitamin B-12, and subsequently metabolic vitamin B-12 deficiency and adverse vascular surrogates (brachial FMD and carotid IMT). Vegetarian diets are protective for cardiovascular risk and events. Vegan diets are more protective compared with lacto-ovo-vegetarian diets for body mass index, and prevalence of diabetes mellitus, hypertension and hyperlipidemia. However, in cohorts with

normal or relatively high salt intake and subnormal vitamin B12 status, such as in Chinese vegans, there is an adverse impact of vegan diets on atherosclerosis surrogates (arterial endothelial function and carotid intima-media thickness), which is potentially ameliorable by vitamin B-12 supplementation. Whether this benefit could be extended to other vegans with lower salt intake and better blood pressure profiles will remain to be confirmed. What needs to be tested is whether such early vascular changes in function and structure will eventually lead to more cardiovascular events [56], and whether improvement in vascular surrogates by vitamin B-12 supplementation will translate into a reduction in such events. Further studies, incorporating larger sample size are needed to dissect the mechanisms of improvement *i.e.*, whether the benefit if any, is due to independent vitamin B-12 effects, homocysteine-lowering and/or via reduction in blood pressure. For many reports on atherosclerosis surrogates and cardiovascular events, data on certain confounding factors including smoking, alcohol, physical activity and folate status were not entirely present or checked. Ideally these should be more systematically monitored in comparative studies in the future.

Early symptoms of vitamin B-12 deficiency are nonspecific (unusual fatiguability and digestion problems), and presenting hematological and neurological signs may be quite subtle. Hence vegetarians in particular vegans need to be advised to carefully plan their diets, and to monitor their plasma vitamin B-12 on a more regular basis, to facilitate early detection of low vitamin B-12 status, and if necessary to take vitamin B-12 fortified food, B-12 supplementation, or milk products [55,73]. In order to reap the full benefits of cardiovascular disease prevention in plant-based eating styles of vegan diets, individuals should maintain adequate vitamin B-12 status.

8. Conclusions

Metabolic vitamin B-12 deficiency is prevalent in vegetarians and, in particular, in vegans. Those subjects with normal or relatively high salt intake may be associated with unhealthy early vascular changes in function and structure, which have not been well documented in the past. In individuals with subnormal vitamin B-12 status, vitamin B-12 supplementation may significantly improve such vascular changes. Regular monitoring of vitamin B-12 profile may thus be beneficial for early detection and treatment of metabolic vitamin B-12 deficiency, and possibly prevention of atherosclerosis-related diseases.

Acknowledgments

We wish to acknowledge the precious supports of Leung Kit Wah Project Fund of the Department of Medicine and Therapeutics, The Chinese University of Hong Kong and The Star Industrial Company Fund of the School of Life Sciences, The Chinese University of Hong Kong, to support the field works in mainland China and Hong Kong, as well as subsequent literature search and review works of this paper.

Author Contributions

K.S.W.: Literature search and review, and drafting of this paper, T.C.Y.K.: Literature search, review, suggestions of amendment of the draft and final version of the paper, D.S.C.: Literature search, review, and advice on revision of the draft and final version of the paper.

Conflicts of Interest

The authors declare no conflict of interest.

References

- Bazzano, L.A.; He, J.; Ogden, L.G.; Loria, C.M.; Vupputuri, S.; Myers, L.; Whelton, P.K. Fruit and vegetable intake and risk of cardiovascular disease in US adults: The first national health and nutrition examination survey epidemiologic follow-up study. *Am. J. Clin. Nutr.* 2002, 76, 93–99.
- 2. Larsson, C.L.; Johansson, G.K. Young Swedish vegans have different sources of nutrients than young omnivores. *J. Am. Diet. Assoc.* **2005**, *105*, 1438–1441.
- 3. Kelly, J.H., Jr.; Sabate, J. Nuts and coronary heart disease: An epidemiological perspective. *Br. J. Nutr.* **2006**, *96* (Suppl. 2), S61–S67.
- 4. Mellen, P.B.; Walsh, T.F.; Herrington, D.M. Whole grain intake and cardiovascular disease: A meta-analysis. *Nutr. Metab. Cardiovasc. Dis.* **2008**, *18*, 283–290.
- 5. Fraser, G.E. Associations between diet and cancer, ischemic heart disease, and all-cause mortality in non-Hispanic white California Seventh-day Adventists. *Am. J. Clin. Nutr.* **1999**, *70* (Suppl. 3), 532S–538S.
- 6. Craig, W.J. Health effects of vegan diets. Am. J. Clin. Nutr. 2009, 89 (Suppl. 5), 1627S–1633S.
- Huang, T.; Yang, B.; Zheng, J.; Li, G.; Wahlqvist, M.L. Cardiovascular disease mortality and cancer incidence in vegetarians: A meta-analysis and systematic review. *Ann. Nutr. Metab.* 2012, 60, 233–240.
- 8. Crowe, F.L.; Appleby, P.N.; Travis, R.C.; Key, T.J. Risk of hospitalization or death from ischemic heart disease among British vegetarians and nonvegetarians: Results from the EPIC-Oxford cohort study. *Am. J. Clin. Nutr.* **2013**, doi:10.3945/ajcn.112.044073.
- 9. Key, T.J.; Appleby, P.N.; Rosell, M.S. Health effects of vegetarian and vegan diets. *Proc. Nutr. Soc.* **2006**, *65*, 35–41.
- 10. Fraser, G.E. Vegetarian diets: What do we know of their effects on common chronic diseases? *Am. J. Clin. Nutr.* **2009**, *89*, 1607S–1612S.
- Fontana, L.; Meyer, T.E.; Klein, S.; Holloszy, J.O. Long-term low-calorie low-protein vegan diet and endurance exercise are associated with low cardiometabolic risk. *Rejuvenation Res.* 2007, 10, 225–234.
- Key, T.J.; Fraser, G.E.; Thorogood, M.; Appleby, P.N.; Beral, V.; Reeves, G.; Burr, M.L.; Chang-Claude, J.; Frentzel-Beyme, R.; Kuzma, J.W.; *et al.* Mortality in vegetarians and nonvegetarians: Detailed findings from a collaborative analysis of 5 prospective studies. *Am. J. Clin. Nutr.* 1999, 70, 516S–524S.

- 13. Le, L.T.; Sabaté, J. Beyond meatless, the health effects of vegan diets: Findings from the Adventist cohorts. *Nutrients* **2014**, *6*, 2131–2147.
- Flammer, A.N.; Anderson, T.; Celermajer, D.S.; Creager, M.A.; Deanfield, J.; Ganz, P.; Hamburg, N.M.; Lüscher, T.F.; Shechter, M.; Taddei, S.; *et al.* The assessment of endothelial function from research into clinical practice. *Circulation* 2012, *126*, 753–767.
- 15. Raitakari, O.T.; Celermajer, D.S. Flow-mediated dilatation. *Br. J. Clin. Pharmacol.* **2000**, *50*, 397–404.
- O'Leary, D.H.; Polak, J.F.; Kronmal, R.A.; Manolio, T.A.; Burke, G.L.; Wolfson. S.K. Carotid-artery intima and media thickness as a risk factor for myocardial infarction and stroke in older adults. *N. Engl. J. Med.* **1999**, *340*, 14–22.
- Lorenz, M.W.; Markus, H.S.; Bots, M.L.; Rosvall, M.; Sitzer, M. Prediction of clinical cardiovascular events with carotid intima-media thickness: A systematic review and meta-analysis. *Circulation* 2007, 115, 457–467.
- Herrington, D.M.; Fan, L.; Drum, M.; Riley, W.A.; Pusser, B.E.; Crouse, J.R.; Burke, G.L.; McBurnie, M.A.; Morgan, T.M.; Espeland, M.A. Brachial flow-mediated vasodilator responses in population-based research: Methods, reproducibility and effects of age, gender and baseline diameter. *J. Cardiovasc. Risk* 2001, *8*, 319–328.
- Corretti, M.C.; Anderson, T.J.; Benjamin, E.J.; Celermajer, D.; Charbonneau, F.; Creager, M.A.; Deanfield, J.; Drexler, H.; Gerhard-Herman, M.; Herrington, D.; *et al.* Guidelines for the ultrasound assessment of endothelial-dependent flow-mediated vasodiation of the brachial artery. *J. Am. Coll. Cardiol.* 2002, *39*, 257–265.
- Teragawa, H.; Ueda, K.; Matsuda, K.; Kimura, M.; Higashi, Y.; Oshima, T.; Yoshizumi, M.; Chayama, K. Relationship between endothelial function in the coronary and brachial arteries. *Clin. Cardiol.* 2005, 28, 460–466.
- Donald, A.E.; Charakida, M.; Cole, T.J.; Friberg, P.; Chowienczyk, P.J.; Millasseau, S.C.; Deanfield, J.E.; Halcox, J.P. Non-invasive assessment of endothelial function which technique? *J. Am. Coll. Cardiol.* 2006, 48, 1846–1850.
- Donald, A.E.; Halcox, J.P.; Charakida, M.; Storry, C.; Wallace Sharon, M.L.; Cole, T.J.; Friberg, P.; Deanfield, J.E. Methodological approaches to optimize reproducibility and power in clinical studies of flow-mediated dilation. *J. Am. Coll. Cardiol.* 2008, *51*, 1959–1964.
- Charakida, M.; de Groot, E.; Loukogeorgakis, S.T.; Khan, T.; Lüscher, T.; Kastelein, J.J.; Gasser, T.; Deanfield, J.E. Variability and reproducibility of flow-mediated dilatation in a multicentre clinical trial. *Eur. Heart J.* 2013, *34*, 3501–3507.
- Celermajer, D.S.; Sorensen, K.E.; Gooch, V.M.; Spiegelhalter, D.J.; Miller, O.I.; Sullivan, I.D.; Lloyd, J.K.; Deanfield, J.E. Non-invasive detection of endothelial dysfunction in childeren and adults at risk of atherosclerosis. *Lancet* 1992, 340, 1111–1115.
- Celermajer, D.S.; Sorensen, K.E.; Georgakopoulos, D.; Bull, C.; Thomas, O.; Robinson, J.; Deanfield, J.E. Cigarette smoking is associated with dose-related and potentially reversible impairment of endothelium-dependent dilation in healthy young adults. *Circulation* 1993, *88*, 2149–2155.

- Celermajer, D.S.; Adams, M.R.; Clarkson, P.; Robinson, J.; McCredie, R.; Donald, A.; Deanfield, J.E. Passive smoking and impaired endothelium-dependent arterial dilation in healthy young adults. *N. Engl. J. Med.* **1999**, *130*, 578–581.
- Clarkson, P.; Celermajer, D.S.; Donald, A.E.; Sampson, M.; Sorensen, K.E.; Adams, M.; Yue, D.K.; Betteridge, D.J.; Deanfield, J.E. Impaired vascular reactivity in insulin-dependent diabetes mellitus is related to disease duration and LDL-cholesterol levels. *J. Am. Coll. Cardiol.* 1996, 28, 573–579.
- Woo, K.S.; Chook, P.; Lolin, Y.I.; Cheung, A.S.; Chan, L.T.; Sun, Y.Y.; Sanderson, J.E.; Metreweli, C.; Celermajer, D.S. Hyperhomocysteinemia is a risk factor for arterial dysfunction in humans. *Circulation* 1997, *96*, 2642–2644.
- Woo, K.S.; Chook, P.; Yu, C.W.; Sung, R.Y.; Qiao, M.; Leung, S.S.; Lam, C.W.; Metreweli, C.; Celermajer, D.S. Overweight in children is associated with arterial endothelial dysfunction and intima-media thickening. *Int. J. Obes. Relat. Metab. Disord.* 2004, 28, 852–857.
- Neunteufl, T.; Katzenschlager, R.; Hassan, A.; Klaar, U.; Schwarzacher, S.; Glogar, D.; Bauer, P.; Weidinger, F. Systemic endothelial dysfunction is related to the extent and severity of coronary artery disease. *Atherosclerosis* 1997, *129*, 111–118.
- Woo, K.S.; Chook, P.; Lolin, W.I.; Sanderson, J.E.; Metreweli, C.; Celermajer, D.S. Folic acid improves arterial endothelial function in adults with hyperhomocysteinemia. *J. Am. Coll. Cardiol.* 1999, 34, 2002–2006.
- Woo, K.S.; Chook, P.; Yu, C.W.; Sung, R.Y.; Qiao, M.; Leung, S.S.; Lam, C.W.; Metreweli, C.; Celermajer, D.S. Effects of diet and exercise on obesity-related vascular dysfunction in children. *Circulation* 2004, 109, 1981–1986.
- Woo, K.S.; McCrohon, J.A.; Chook, P.; Adams, M.R.; Robinson, J.T.; McCredie, R.J.; Lam, C.W.; Feng, J.Z.; Celermajer, D.S. Chinese adults are less susceptible than whites to age-related endothelial dysfunction. *J. Am. Coll. Cardiol.* **1997**, *30*, 113–118.
- Woo, K.S.; Robinson, J.T.; Chook, P.; Adams, M.R.; Yip, G.; Mai, Z.J.; Lam, C.W.; Sorensen, K.E.; Deanfield, J.E.; Celermajer, D.S. Differences in the effect of cigarette smoking on endothelial function in Chinese and white adults. *Ann. Intern. Med.* 1997, 127, 372–375.
- Woo, K.S.; Chook, P.; Raitakari, O.T.; McQuillan, B.; Feng, J.Z.; Celermajer, D.S. Westernization of Chinese adults and increased subclinical atherosclerosis. *Arterioscler. Thromb. Vasc. Biol.* 1999, 19, 2487–2493.
- Polak, J.F.; Pencina, M.J.; Pencina, K.M.; O'Donnell, C.J.; Wolf, P.A.; D'Agostino, R.B. Carotid-wall intima-media thickness and cardiovascular events. *N. Engl. J. Med.* 2011, 365, 213–221.
- Bots, M.L.; Baldassarre, D.; Simon, A.; de Groot, E.; O'Leary, D.H.; Riley, W.; Kastelein, J.J.; Grobbee, D.E. Carotid intima-media thickness and coronary atherosclerosis: Weak or strong relations? *Eur. Heart J.* 2007, *28*, 398–406.
- 38. Bots, M.L.; Sutton-Tyrrell, K. Lessons from the past and promises for the future for carotid intima-media thickness. J. Am. Coll. Cardiol. 2012, 60, 1599–1604.
- Celermajer, D.S.; Chow, C.K.; Marijon, E.; Anstey, N.M.; Woo, K.S. Cardiovascular Disease in the development world. Prevalence, patterns, and the potential of early disease detection. *J. Am. Coll. Cardiol.* 2012, 60, 1207–1216.

- Anand, S.S.; Yusuf, S.; Vuksan, V.; Devanesen, S.; Teo, K.K.; Montague, P.A.; Kelemen, L.; Yi, C.; Lonn, E.; Gerstein, H.; *et al.* Differences in risk factors, atherosclerosis, and cardiovascular disease between ethnic groups in Canada: The Study of Health Assessment and Risk in Ethnic Groups (SHARE). *Lancet* 2000, *356*, 279–284.
- Tam, W.Y.; Chook, P.; Qiao, M.; Chan, L.T.; Chan, T.Y.K.; Poon, Y.K.; Fung, K.P.; Leung, P.C.; Woo, K.S. The efficacy and tolerability of adjunctive alternative herbal medicine (*Salvia miltiorrhia* and *Pueraria lobata*) on vascular function and structure in coronary patients. *J. Altern. Complement. Med.* 2009, 15, 415–421.
- Chook, P.; Qiao, M.; Kum, C.C.; Szeto, C.C.; Chan, L.L.T.; Ho, C.P.; Yu, A.W.Y.; Celermajer, D.S.; Woo, K.S. High-dose folic supplementation improves atherogenic process in predialysing chronic renal failure independent of homocysteine-lowering. *J. Am. Coll. Cardiol.* 2006, 47 (Suppl. A), 345A.
- 43. Larsson, C.L.; Johansson, G.K. Dietary intake and nutritional status of young vegans and omnivores in Sweden. *Am. J. Clin. Nutr.* **2002**, *76*, 100–106.
- 44. Woo, J.; Kwok, T.; Ho, S.C.; Sham, A.; Lau, E. Nutritional status of elderly Chinese vegetarians. *Age Ageing* **1998**, *27*, 455–461.
- 45. Majchrzak, D.; Singer, I.; Männer, M.; Rust, P.; Genser, D.; Wagner, K.H.; Elmadfa, I. B-vitamin status and concentrations of homocysteine in Austrian omnivores, vegetarians and vegans. *Ann. Nutr. Metab.* **2006**, *50*, 485–491.
- Bissoli, L.; di Francesco, V.; Ballarin, A.; Mandragona, R.; Trespidi, R.; Brocco, G.; Caruso, B.; Bosello, O.; Zamboni, M. Effect of vegetarian diet on homocysteine levels. *Ann. Nutr. Metab.* 2002, 46, 73–79.
- Koebnick, C.; Hoffmann, I.; Dagnelie, P.C.; Heins, U.A.; Wickramasinghe, S.N.; Ratnayaka, I.D.; Gruendel, S.; Lindemans, J.; Leitzmann, C. Long-term ovo-lactovegetarian diet impairs vitamin B-12 status in pregnant women. *J. Nutr.* 2004, *134*, 3319–3326.
- 48. Hokin, B.D.; Butler, T. Cyanocobalamin (vitamin B-12) status in the seventh-day advenstist ministers in Australia. *Am. J. Clin. Nutr.* **1999**, *70* (Suppl. 3), 576S–578S.
- Yajnik, C.S.; Deshpande, S.S.; Lubree, H.G.; Naik, S.S.; Bhat, D.S.; Uradey, B.S.; Deshpande, J.A.; Rege, S.S.; Refsum, H.; Yudkin, J.S. Vitamin B12 deficiency and hyperhomocysteinemia in rural nad urban Indians. *J. Assoc. Physicians India* 2006, *54*, 775–782.
- Refsum, H.; Yajnik, C.S.; Gadkari, M.; Schneede, J.; Vollset, S.E.; Orning, L.; Guttormsen, A.B.; Joglekar, A.; Sayyad, M.G.; Ulvik, A.; *et al.* Hyperhomocysteinemia and elevated methylmalonic acid indicate a high prevalence of cobalamin dificiecy in Asian Indians. *Am. J. Clin. Nutr.* 2001, 74, 233–241.
- 51. Huang, Y.C.; Chang, S.J.; Chiu, Y.T.; Chang, H.H.; Cheng, C.H. The status of plasma homocysteine and related B-vitamins in healthy young vegetarians and nonvegetarians. *Eur. J. Nutr.* **2003**, *42*, 84–90.
- Kwok, T.; Chook, P.; Tam, L.; Qiao, M.; Woo, J.L.F.; Celermajer, D.S.; Woo, K.S. Vascular dysfunction in Chinese vegetarians: An apparent paradox? *J. Am. Coll. Cardiol.* 2005, *46*, 1957–1958.
- 53. Smith, D.; Refsum, H. Do we need to reconsider the desirable blood level of vitamin B12? *J. Int. Med.* **2011**, *271*, 179–182.

- Madry, E.; Lisowska, A.; Grebowiec, P.; Walkowiak, J. The impact of vegan diet on B-12 status in healthy omnivores: Five-year prospective study. *Acta Sci. Pol. Technol. Aliment.* 2012, 11, 209–213.
- Naik, S.; Bhide, V.; Babhulkar, A.; Mahalle, N.; Parab, S.; Thakre, R.; Kulkarni, M. Daily milk intake improves vitamin B-12 status in young vegetarian Indians: An intervention trial. *Nutr. J.* 2013, *12*, 136–144.
- 56. Woo, K.S.; Chook, P.; Yip, T.W.C.; Kwong, S.K.; Hu, Y.J.; Huang, X.S.; Wang, G.G.; Wu, M.J.; Liu, Y.M.; Lam, C.W.K.; *et al.* Folic acid and vitamin B-12 supplementation improves arterial function and structure in subjects with subnormal intake. *Heart Lung Circ.* 2008, *17*, S201–202.
- 57. Woo, K.S.; Chook, P.; Chiu, M.L.; Feng, X.H.; Evora, M.L.; Koon, K.V.; Zhang, X.M.; Chu, C.L.; Leong, H.C.; Yip, T.W.C.; *et al.* Vitamins B12 and C supplementation improves arterial reactivity and structure in passive smokers. *Heart Lung Circ.* **2012**, *21*, 524.
- 58. Toohey, M.L.; Harris, M.A.; DeWitt, W.; Foster, G.; Schmidt, W.D.; Melby, C.L. Cardiovascular disease risk factors are lower in African-American vegans compared to lacto-ovo-vegetarians. *J. Am. Coll. Nutr.* **1998**, *17*, 425–434.
- 59. Su, T.C.; Jeng, J.S.; Wang, J.D.; Torng, P.L.; Chang, S.J.; Chen, C.F.; Liau, C.S. Homocysteine, circulating vascular cell adhesion molecule and carotid atherosclerosis in postmenopausal vegetarian women and omnivores. *Atherosclerosis* **2006**, *184*, 356–362.
- 60. Su, T.C.; Torng, P.L.; Jeng, J.S.; Chen, M.F.; Liau, C.S. Arterial function of carotid and brachial arteries in postmenopausal vegetarians. *Vasc. Health Risk Manag.* **2011**, *7*, 517–523.
- Yang, S.Y.; Li, X.J.; Zhang, W.; Liu, C.Q.; Zhang, H.J.; Lin, J.R.; Yan, B.; Yu, Y.X.; Shi, X.L.; Li, C.D.; *et al.* Chinese lacto-vegetarian diet exerts favorable effects on metabolic parameters, intima-media thickness, and cardiovascular risks in healthy men. *Nutr. Clin. Pract.* 2012, 27, 392–398.
- Ferreira-Sae, M.C.S.; Cipolli, J.A.; Cornelio, M.E.; Matos-Souza, J.R.; Fernandes, M.N.; Schreiber, R.; Costa, F.O.; Franchini, K.G.; Rodrigues, R.C.; Gallani, M.C.; *et al.* Sodium intake is associated with carotid artery structure alterations and plasma matrix metalloproteinase-9 upregulation in hypertensive adults. *J. Nutr.* 2011, doi:10.3945/jn.110.135921.
- Njoroge, J.N.; EI Khoudary, S.R.; Fried, L.F.; Barinas-Mitchell, E.; Sutton-Tyrrell, K. High urinary sodium is associated with increased carotid intima-media thickness in normotensive overweight and obese adults. *Am. J. Hypertens.* 2011, 24, 70–76.
- Kwok, T.; Chook, P.; Qiao, M.; Tam, L.; Poon, Y.K.P.; Ahuja, A.T.; Woo, J.; Celermajer, D.S.; Woo, K.S. Vitamin B-12 supplementation improves arterial function in vegetarians with subnormal vitamin B-12 status. *J. Nutr. Health Aging* 2012, *16*, 569–573.
- 65. Woo, K.S.; Chook, P.; Chan, L.L.T.; Celermajer, D.S. The impact of folic acid and vitamin B12 supplementation on blood pressure and arterial stiffness in subjects with subnormal micronutrient intake. *Heart Lung Circ.* **2008**, *17*, S84.
- Till, U.; Röhl, P.; Jentsch, A.; Till, H.; Müller, A.; Bellstedt, K.; Plonné, D.; Fink, H.S.; Vollandt, R.; Sliwka, U.; *et al.* Decrease of carotid intima-media thickness in patients at risk to cerebral ischemia after supplemenation with folic acid, vitamins B6 and B12. *Atherosclerosis* 2005, *181*, 131–135.

- 67. Bleys, J.; Miller, E.R., III.; Pastor-Barriuso, R.; Appel, L.J.; Guallar, E. Vitamin-mineral supplementation and the progression of atherosclerosis: A meta-analysis of randomized controlled trials. *Am. J. Clin. Nutr.* **2006**, *84*, 880–887.
- Potter, K.; Hankey, G.J.; Green, D.J.; Eikelboom, J.; Jamrozik, K.; Arnolda, L.F. The effect of long-term homocysteine-lowering on carotid intima-media thickness and flow-mediated vasodilation in stroke patients: A randomized controlled trial and meta-analysis. *BMC Cardiovasc. Disord.* 2008, 8, 24.
- Toole, J.F.; Malinow, M.R.; Chambless, L.E.; Spence, J.D.; Pettigrew, L.C.; Howard, V.J.; Sides, E.G.; Wang, C.H.; Stampfer, M. Lowering homocysteine in patients with ischemic stroke to prevent recurrent stroke, myocardial infarction, and death: the Vitamin Intervention for Stroke Prevention (VISP) randomized controlled trial. *JAMA* 2004, 291, 565–575.
- Bonaa, K.H.; Njolstad, I.; Ueland, P.M.; Schirmer, H.; Tverdal, A.; Steigen, T.; Wang, H.; Nordrehaug, J.E.; Arnesen, E.; Rasmussen, K.; *et al.* Homocysteine lowering and cardiovascular events after acute myocardial infarction. *N. Engl. J. Med.* 2006, *354*, 1578–1588.
- Clarke, R.; Lewington, S.; Sherliker, P.; Armitage, J. Effects of B-vitamins on plasma homocysteine concentrations and on risk of cardiovascular disease and dementia. *Curr. Opin. Clin. Nutr. Metab. Care* 2007, 10, 32–39.
- Albert, C.M.; Cook, N.R.; Gaziano, J.M.; Zaharris, E.; MacFadyen, J.; Danielson, E.; Buring, J.E.; Manson, J.E. Effect of folic acid and B vitamins on risk of cardiovascular events and total mortality among women at high risk for cardiovascular disease: A randomized trial. *JAMA* 2008, 299, 2027–2036.
- Mearns, G.J.; Kozio-McLain, J.; Obolonkin, V.; Rush, E.C. Preventing vitamin B12 deficiency in South Asian women of childbearing age: A randomized controlled trial comparing an oral vitamin B12 supplement with B12 dietary advice. *Eur. J. Clin. Nutr.* 2014, *68*, 870–875.

© 2014 by the authors; licensee MDPI, Basel, Switzerland. This article is an open access article distributed under the terms and conditions of the Creative Commons Attribution license (http://creativecommons.org/licenses/by/3.0/).