WOMEN'S SEXUAL HEALTH

Endometriosis and Sexual Quality of Life



Mikal van Poll, MD,¹ Esther van Barneveld, MD,¹ Luca Aerts, BSc,¹ Jacques W. M. Maas, MD, PhD,² Arianne C. Lim, MD, PhD,¹ Bianca T. A. de Greef, MD, PhD,³ Marlies Y. Bongers, MD, PhD,^{1,2} and Nehalennia van Hanegem, MD, PhD¹

ABSTRACT

Introduction: Endometriosis is a benign gynecological disease with a high disease burden and significant, multifaceted impact on health-related quality of life (HRQoL) and sexual quality of life (SQoL).

Aim: To explore which patient- and disease-specific characteristics were independently associated with SQoL.

Methods: A literature search was carried out to identify characteristics with an evidence-based or hypothesized effect on SQoL. Subsequently, data on HRQoL in women with endometriosis (n = 224), collected between 2013 and 2018 in a prospective longitudinal Dutch cohort study performed in 7 referral centers, were used to perform a cross-sectional cohort study. Data were collected using an online self-administered survey including the validated Endometriosis Health Profile-30. Inclusion criteria were recently diagnosed endometriosis patients or newly referred patients with a clinical diagnosis of endometriosis. Patients were excluded in case of incomplete answers on the SQoL questions. Univariate analyses and multiple linear regression analyses were performed.

Outcomes: SQoL, measured by the 5-item "sexual intercourse" dimension score of the modular Endometriosis Health Profile-30 questionnaire, was the primary outcome with scores ranging from 0 to 100 (0 indicating the best and 100 indicating the worst health status).

Results: Based on a literature search, 29 characteristics potentially associated with SQoL were selected from the survey and included in the analyses. In total, 192 women (mean age 36 years) met the inclusion criteria. The majority of women (86.5%) had had intercourse in the period before completing the survey and the study population showed a mean SQoL score of 47.5 ± 29.6 , indicating moderate SQoL. Worse SQoL was independently associated with dyspareunia (P < .001), worse HRQoL (P = .001), severity of dysmenorrhea (P = .017), and unemployed work status (P = .022).

Conclusion: In a cohort of women with endometriosis, worse SQoL was significantly and independently associated with the presence of dyspareunia, more severe dysmenorrhea, worse HRQoL, and unemployed work status. van Poll M, van Barneveld E, Aerts L, et al. Endometriosis and Sexual Quality of Life. Sex Med 2020;8:532—544.

Copyright © 2020, The Authors. Published by Elsevier Inc. on behalf of the International Society for Sexual Medicine. This is an open access article under the CC BY-NC-ND license (http://creativecommons.org/licenses/by-nc-nd/4.0/).

Key Words: Endometriosis; Sexual Quality of Life; Sexuality; Health-Related Quality of Life; Endometriosis Health Profile-30

INTRODUCTION

Endometriosis is a chronic benign gynecological disease. It is defined as the presence of endometrium-like tissue outside the uterine cavity, accompanied by chronic inflammation induced by these ectopic implants. ¹⁻³ Global prevalence of endometriosis is

estimated to vary between 2% and 10% in women of reproductive age and up to 50% in women with chronic pelvic pain or fertility problems.² Endometriosis has a high disease burden^{4,5} presenting a wide variety of symptoms, including dysmenorrhea, chronic pelvic pain, dyspareunia, dyschezia, dysuria, and subfertility.⁶

Received May 10, 2020. Accepted June 11, 2020.

Copyright © 2020, The Authors. Published by Elsevier Inc. on behalf of the International Society for Sexual Medicine. This is an open access article under the CC BY-NC-ND license (http://creativecommons.org/licenses/by-nc-nd/4.0/).

https://doi.org/10.1016/j.esxm.2020.06.004

¹Department of Obstetrics and Gynaecology, Endometriosis Team, Maastricht University Medical Centre, Maastricht, the Netherlands;

²Department of Obstetrics and Gynaecology, Máxima Medical Centre, Veldhoven, the Netherlands;

³Department of Clinical Epidemiology and Medical Technology Assessment, Maastricht University Medical Centre, Maastricht, the Netherlands

As a result, endometriosis has a significant social and psychological impact, decreasing the patient's quality of life (QoL).^{7–9} Affected aspects of life include self-image, private and professional relationships, and sexuality.^{1,7,10–13}

Several studies have been carried out to evaluate sexual functioning in patients with endometriosis, amongst which the direct impact of dyspareunia has been researched extensively. 14–19 Women with endometriosis and deep dyspareunia have been found to have lower sexual QoL (SQoL), which can present as impaired sexual functioning and decreased satisfaction, which in turn can negatively affect personal relationships. 3,10,11,20

Besides dyspareunia, multiple other factors have been identified to contribute to poorer SQoL in women with endometriosis, including depressive symptoms, anxiety, bladder pain syndrome, and heterosexual orientation. ^{15,16,21}

A representative measure for the evaluation of SQoL in women with endometriosis is the modular dimension "sexual intercourse" of the Endometriosis Health Profile-30 (EHP-30).^{22,23} The EHP-30 is a validated questionnaire to measure health-related QoL (HRQoL) in women with endometriosis and it addresses diverse aspects of life, including sexuality.²⁴

The aim of this study is to explore which patient- and disease-specific characteristics are independently associated with SQoL, as measured by one of the dimensions of the EHP-30, in a population of Dutch women with endometriosis. Identifying relevant characteristics that have an influence on SQoL in this population can aid in improving endometriosis consultation addressing sexuality and SQoL.

MATERIAL AND METHODS

Study Design

This study is a secondary analysis of a multicenter longitudinal observational study assessing HRQoL in Dutch women with a clinical diagnosis of endometriosis. It aims to explore which patient- and disease-specific characteristics are associated with sexual quality of life (SQoL), which is one of the dimensions of HRQoL. A literature search was conducted to make an inventory of known and potential characteristics of the influence on SQoL. Based on the findings of this literature search, a database search was conducted to explore the influence of specific characteristics associated with SQoL in a Dutch population of women with endometriosis.

Literature Search

A broad search was performed using PubMed in the MEDLINE database with the following free terms: "Endometriosis," "Sexual quality of life," "Quality of sex life," "Sexuality," "SQoL," "Sexual life," "Sex life." The Medical Subject Headings terms "Endometriosis," "Quality of life," "Sex," and "Sexuality" were added to this search. Titles and abstracts of the resulting 242 hits were screened for eligibility. After screening, 40 relevant articles remained.

Additionally, a search in the Cochrane Library was carried out using the Medical Subject Headings descriptors "Endometriosis"

and "Quality of Life." This search yielded 3 reviews of which only one was relevant to the subject of this study.

Furthermore, of the included articles, reference lists were screened and relevant articles were also included. Full text and English language articles that applied to the subject of this study were read and potential characteristics of the influence on SQoL were identified.

Setting and Participants

The original HRQoL study was carried out in 7 Dutch hospitals, of which 2 are academic hospitals. Ethical approval for this study was obtained from the Ethical Committee of Maastricht University Medical Center+ (azM/UM METC 13-4-034). Eligible women were informed verbally and by information letter about the study. Participants were required to sign an informed consent form before participation in the study.

Women were eligible for the main cohort if they presented at 1 of the gynecological outpatient clinics as a "new endometriosis patient." This encompassed women with a clinical diagnosis of endometriosis, women with a prior diagnosis of endometriosis who had not undergone new treatment or check-ups for their endometriosis in the preceding year, and women with a second opinion referral status. Clinical diagnosis was made by gynecologists with expertise in the field of endometriosis, based on history, physical examination, and imaging techniques.

For the SQoL analysis, women who underwent subsequent endometriosis surgery during the study period and in whom the diagnosis of endometriosis was rejected were excluded. Furthermore, women were excluded if they did not complete the "sexual intercourse" dimension of the EHP-30 questionnaire or if they scored this dimension to be "not relevant" to them. This was done on the grounds that in these cases a score for the primary outcome, SQoL, could not be calculated.

This SQoL study is the first publication of data from the original HRQoL study, which is still ongoing.

Self-Administered Survey

In the main cohort of the HRQoL study, participants received surveys at fixed time intervals; directly after clinical diagnosis (T0), 6 months after clinical diagnosis (T6), and thereafter annually (T12, T24, T36, T48) in order to assess patient- and disease-specific characteristics and HRQoL during the course of their treatment. For the SQoL analysis, only the survey data from T0 were included.

The self-administered survey comprised 2 parts. The first part pertained to general patient- and disease-specific characteristics to determine the current sociodemographic profile, including questions concerning marital status, education, work, onset of endometriosis complaints and diagnostic pathway, current endometriosis-associated complaints and symptoms, general health and medical history, medication, and fertility. Endometriosis-associated symptoms were measured on a

Table 1. Characteristics of participants (n = 192)

Characteristic	Mean ± SD or count (%)
Sociodemographic	
Age (years)	35.7 ± 7.3
Current marital status (n = 191)	2
Single	21 (11.0)
Married or registered partnership	110 (57.6)
Committed relationship (cohabiting/LAT)	57 (29.8)
Divorced	3 (1.6)
Highest level of education ($n = 192$)	را.ن) ر
Primary education	1 (0.5)
Secondary education	32 (16.7)
Secondary vocational education	74 (38.5)
·	
Higher education	85 (44.3)
Currently working (n = 191)	1/5 (75 0)
Yes	145 (75.9)
No	46 (24.1)
Not employed	7 (15.2)
Unable to work due to health complaints	28 (60.9)
Stay at home spouse or partner	11 (23.9)
Diagnostic	
Age at first symptoms (years) ($n = 191$)	24.3 ± 9.0
Age at diagnosis (years) ($n = 191$)	30.9 ± 7.5
Delay in diagnosis (years) ($n = 192$)	6.7 ± 7.6
Period since diagnosis (years) ($n = 192$)	4.8 ± 5.2
Center of recruitment $(n = 192)$	
Hospital A (academic)	68 (35.4)
Hospital B	45 (23.4)
Hospital C	37 (19.3)
Hospital D (academic)	6 (3.1)
Hospital E	5 (2.6)
Hospital F	31 (16.1)
•	_
·	
	12.8 + 1.4
_ ·	12.0 ± 11.1
·	156 (81 3)
(days) (n = 148)	U.4 <u>+</u> J.2
	111 (57.0)
	81 (42.2)
	101 (52.6)
History of fertility treatment ($n = 192$)	
Yes	75 (39.1)
No	117 (60.9)
Pregnancy wish (n $=$ 191)	
Yes	109 (57.1)
No	82 (42.9)
Hospital G Gynecological and obstetric Age at menarche (years) (n = 191) Menstrual cycle (n = 192) Yes No Duration of menses in women with cycle (days) (n = 148) History of pregnancy (n = 192) Yes No Parity (n = 192) Parous Nulliparous History of fertility treatment (n = 192) Yes No Pregnancy wish (n = 191)	0 12.8 ± 1.4 156 (81.3) 36 (18.8) 6.4 ± 3.2 111 (57.8) 81 (42.2) 91 (47.4) 101 (52.6) 75 (39.1) 117 (60.9) 109 (57.1)

(continued)

Table 1. Continued

Characteristic	Mean ± SD or count (%)
Intercourse in last 3 months ($n = 192$)	
Yes	166 (86.5)
No	26 (13.5)
Endometriosis-associated symptoms	
Dysmenorrhea (women with menstrual cycle, n	= 156)
Yes	154 (98.7)
No	2 (1.3)
Severity	7.5 ± 2.0
Frequency (days/cycle)	5.6 + 4.9
Abdominal pain between menstrual periods (n	
Yes	— 138) 138 (88.5)
No	18 (11.5)
Severity	4.7 ± 2.3
· ·	
Frequency (days/cycle)	10.0 ± 8.7
Abdominal pain (women without menstrual cyc	
Yes	31 (86.1)
No	5 (13.9)
Severity	5.0 ± 2.8
Frequency (days/month)	14.4 ± 10.8
Dyspareunia (intercourse in last 3 months, n =	
Yes	119 (71.7)
No	47 (28.3)
Severity	5.3 ± 1.9
Frequency (n $=$ 119)	
Rarely	3 (2.5)
Sometimes	27 (22.7)
Regularly	47 (39.5)
Often	20 (16.8)
Always	22 (18.5)
Dyschezia (n = 192)	
Yes	156 (81.3)
No	36 (18.8)
Severity	5.2 ± 2.3
Frequency (n $=$ 156)	
Rarely	5 (3.2)
Sometimes	34 (21.8)
Regularly	46 (29.5)
Often	24 (15.4)
Always	21 (13.5)
Cyclical	26 (16.7)
Dysuria (in total population, $n = 192$)	, ,
Yes	76 (39.6)
No	116 (60.4)
Severity	4.6 ± 2.4
Frequency ($n = 76$)	2.7
Rarely	9 (11.8)
Sometimes	26 (34.2)
Regularly	28 (36.8)
Often	11 (14.5)
Always	2 (2.6)

(continued)

Table 1. Continued

	Mean ± SD
Characteristic	or count (%)
Treatment	
First ever received treatment ($n = 192$)	
No treatment received yet	11 (5.7)
Hormonal therapy	78 (40.6)
Surgical therapy	88 (45.8)
Hormonal and surgical therapy	15 (7.8)
Currently using hormonal therapy (n = 191)	
Yes	129 (67.5)
Progestogens only or in combination with estrogens	84 (65.1)
GnRH analogues	45 (34.9)
No	62 (32.5)
Endometriosis surgery in medical history (n =	= 192)
Yes	127 (66.1)
No	65 (33.9)
Other surgery in medical history ($n = 191$)	
Yes	131 (68.6)
No	60 (31.4)
Pain medication use $(n = 191)$	
Yes	155 (81.2)
PCM	120 (77.4)
NSAID	107 (69.9)
Opiod	21 (13.7)
No	36 (18.8)
EHP-30	
$HRQoL\ score^*\ (n=185)$	41.8 ± 22.8
	45.6 [37.1]
SQoL score* $(n = 192)$	47.5 ± 29.6
	50.0 [48.8]

EHP-30 = Endometriosis Health Profile-30; GnRH = gonadotropin releasing hormone; HRQoL = health-related quality of life; LAT = living apart together; NSAID = non-steroidal anti-inflammatory drugs; PCM = paracetamol; SQoL = sexual quality of life.

*Characteristics are depicted as count with percentage (%) or mean with SD.

numerical rating scale. Pain intensity was scored on a range from 1 to 10, with 1 representing "no pain at all" and 10 representing "insufferable pain." The second part of the T0 survey was composed of the Dutch version of the EHP-30; a validated tool to measure the HRQoL in women with endometriosis. ²² Validity and reliability of the Dutch version of the EHP-30 have been demonstrated. ^{25,26} Both the core questionnaire of the Dutch EHP-30 as well as the modular questionnaire were presented to the participants. ²³

Surveys were provided on paper or digitalized. SurveyMonkey (SurveyMonkey Inc, www.surveymonkey.com, San Mateo, CA) was used as a platform to construct the online version of the survey, which was distributed amongst the participants via email. Data from the online survey and on paper responses were exported to create an offline database. In the database, individual study numbers were assigned to every patient, ensuring patient anonymity. All data will be stored for 15 years according to Dutch law.

SQoL and HRQoL

SQoL was measured by the "sexual intercourse" dimension scores (SQoL score) of the EHP-30 modular questionnaire. This dimension encompasses 5 items and assesses the pain experience during or after intercourse, worries about having intercourse because of the pain, avoidance of intercourse because of the pain, feelings of guilt about not wanting to have intercourse, and feelings of frustration due to lack of enjoyment in intercourse. The items concern the effect endometriosis has had on sexual relationships of the participant during the 4 weeks prior to filling in these items. Items are scored on a 5-point Likert scale (0 = "never," 1 = "rarely," 2 = "sometimes," 3 = "often," 4 = "always"). For the "sexual intercourse" dimension participants have an additional option to qualify an item as "not relevant." The dimension was calculated on a scale from 0 (indicating the best health status) to 100 (indicating the worst health status). This was done by summing up the scores for each item in the dimension and subsequently dividing this score by the maximum score possible $(\sum /20 \times 100)$. In case 1 or more of the items were qualified as "not relevant," the scale was calculated by omitting those items. No scale could be calculated for the participants who scored all items in the dimension "sexual intercourse" as "not relevant."23

HRQoL was measured by the score of all EHP-30 core questionnaire dimensions (pain, control and powerlessness, social support, emotional well-being, self-image). Calculations for the HRQoL score were similar to the calculations for the SQoL score.

Statistical Analysis

As assumptions for parametric tests were violated, non-parametric tests were used to assess differences between groups in nominal and categorical characteristics and associations for continuous characteristics, with the SQoL score as a dependent variable.

Differences between 2 independent groups of dichotomous characteristics were tested with the Mann-Whitney U Test. For categorical characteristics with 3 or more independent groups, differences between groups were assessed using the Kruskal-Wallis Test. In case post-hoc analyses were carried out, they were performed using the Mann-Whitney U Test for categorical characteristics with a significant difference between groups. Bonferroni's correction was applied in post-hoc analyses. Relationships between continuous characteristics and the outcome measure were assessed using the Spearman Rank Order Correlation.

Multiple linear regression analysis was used to test if the characteristics with a P value < .250 significantly predicted SQoL scores. For characteristics that were described dichotomously as well as continuously (ie, dyspareunia [yes/no] and dyspareunia severity [numerical rating scale 1-10]), the dichotomous variant was used in the models. Categorical characteristics were not taken into account in this analysis. Multiple

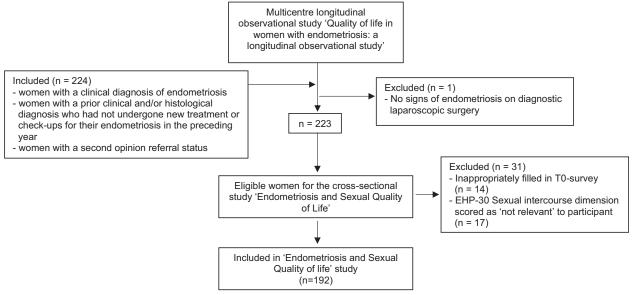


Figure 1. Selection of study population. EHP-30 = Endometriosis Health Profile-30.

linear regression analyses that were carried out were forced entry, stepwise forward, and stepwise backward methods.

Significance level was set at $\alpha=0.05$ for all characteristics. Statistical analysis of the data was performed using IBM SPSS Statistics software version 23.0 (IBM Corporation Armonk, NY). Missing values were excluded from all data analyses.

RESULTS

Literature Search: Characteristics (Potentially) Associated with SQoL

The literature search yielded numerous characteristics that might have an influence on SQoL in women with endometriosis (see Appendix, Table A1). Based on this literature search and with the consensus of researchers based on clinical expertise, characteristics potentially associated with SQoL were selected from the T0 survey. These were classified into sociodemographic characteristics, diagnostic characteristics, gynecological and obstetrical characteristics, endometriosis-associated symptoms, treatment characteristics, and overall HRQoL. Altogether, 29 characteristics were selected from the T0 survey (Table 1).

Population Selection

Between July 2013 and July 2018, 224 patients provided written informed consent and 223 women were included in the "Quality of life in women with endometriosis: a longitudinal observational study." Of these 223 eligible women, 14 were excluded for the current study. These women were excluded on the grounds that the primary outcome in the questionnaire was not completed appropriately. Furthermore, 17 women were excluded as they scored the total EHP-30 "sexual intercourse" dimension as "not relevant." The remaining 192 women were

included in the SQoL study. Selection of the study population is illustrated in Figure 1.

Participants

Characteristics of the participants are presented in Table 1. The mean age of the participants in this study was 36 years (with a range of 19–55 years). Approximately 75% of the participants were employed at the time of filling in the survey. The majority of the participants (86.5%) reported having had intercourse in the 3 months prior to filling in the survey. Of the endometriosis-associated symptoms, dysmenorrhea, dyspareunia, and dyschezia were reported by the majority of participants (98.7%, 71.7%, and 81.3%, respectively), while dysuria was reported by only 39.6%. Abdominal pain experienced between menstrual periods and abdominal pain in general in participants without a menstrual cycle were also reported frequently. The mean HRQoL score was 41.8 (with a range of 0–86.7). The mean SQoL score for the total study population (n = 192) was 47.5 (with a range of 0–100).

Comparison of Groups

Results of the univariate analyses for dichotomous and categorical characteristics are displayed in Table 2. Participants suffering from dyspareunia, dysuria, or dyschezia had significantly (P < .05) higher SQoL scores than participants without these endometriosis-associated symptoms.

A trend can be seen when plotting SQoL scores for the frequency in which dyspareunia, dyschezia, and dysuria were reported as shown in Figure 2. Here, it seems that higher frequencies in which symptoms are experienced correlate with higher SQoL scores. Although analyses of the frequency in which dyschezia and dysuria were experienced did not show a significant difference in SQoL scores, there was a significant

Table 2. Differences in SQoL score[†] between groups for dichotomous and categorical characteristics

		SQoL score	<i>P</i> value	
Characteristic	Count	Median [IQR]		
Sociodemographic				
Current marital status				
Single	21	50.0 [60.0]	.409	
Married or registered partnership	110	45.0 [50.0]		
Committed relationship (cohabiting/LAT)	57	60.0 [47.5]		
Divorced	3	50.0 [N/A]		
Highest level of education				
Primary education	1	[N/A]	.142	
Secondary education	32	55.6 [42.5]		
Secondary vocational education	74	50.0 [40.0]		
Higher education	85	45.0 [60.0]		
Currently working		[2.2.12]		
Yes	145	45.0 [50.0]	.004*	
No	46	61.3 [36.1]		
Not employed	7	60.0 [53.3]	.421	
Unable to work due to health complaints	28	63.8 [34.6]		
Stay at home spouse or partner	11	60.0 [70.0]		
Gynecological and obstetric	"	00.0 [70.0]		
Menstrual cycle				
Yes	156	50.0 [50.0]	.589	
No	36	47.5 [53.8]		
History of pregnancy	٥٦	נס.ככן כ.47		
Yes	111	50.0 [55.0]	.893	
No	81	50.0 [55.0]	دوه.	
	01	נט.ככן ט.טכ		
Parity	91	EO O [/E O]	.424	
Parous	101	50.0 [45.0]	.424	
Nulliparous	IUI	50.0 [55.0]		
History of fertility treatment	75	/.1 7 [EZ Z]	.152	
Yes No	117	41.7 [53.3]	.132	
	117	55.0 [47.5]		
Pregnancy wish	109	FO O [FC 7]	.346	
Yes		50.0 [56.7]	.540	
No	82	50.0 [41.3]		
Intercourse in last 3 months	100	EO O [EO O]	1/0	
Yes	166	50.0 [50.0]	.149	
No	26	59.4 [56.8]		
Endometriosis-associated symptoms				
Dysmenorrhea				
Yes	154	50.0 [50.0]	.819	
No	2	52.5 [N/A]		
Abdominal pain between menstrual periods				
Yes	138	50.0 [45.0]	.102	
No	18	27.5 [66.6]		
Abdominal pain in last 3 months				
Yes	31	45.0 [56.3]	.801	
No	5	60.0 [47.5]		
Dyspareunia				
Yes	119	60.0 [35.0]	<.001*	
No	47	10.0 [30.0]		

(continued)

Table 2. Continued

		SQoL score	
Characteristic	Count	Median [IQR]	P value
Dyschezia			
Yes	156	50.0 [45.0]	.022*
No	36	27.5 [52.5]	
Dysuria			
Yes	76	55.6 [41.3]	.036*
No	116	45.0 [50.0]	
Treatment			
First ever received treatment			
No treatment received yet	11	45.0 [60.0]	.849
Hormonal therapy	78	50.0 [50.0]	
Surgical therapy	88	50.0 [52.5]	
Hormonal and surgical therapy	15	45.0 [20.0]	
Currently using hormonal therapy			
Yes	129	50.0 [50.0]	.467
No	62	52.5 [56.3]	
Hormonal therapy use specified			
Progestogens with or without estrogens	84	50.0 [50.0]	.538
GnRH analogue	45	50.0 [47.5]	
Endometriosis surgery in medical history			
Yes	127	50.0 [50.0]	.375
No	65	55.0 [50.0]	
Other surgery in medical history			
Yes	131	50.0 [55.0]	.506
No	60	52.5 [43.8]	
Pain medication use			
Yes	155	50.0 [50.0]	.012*
No	36	32.5 [56.6]	

GnRH = gonadotropin releasing hormone; IQR = interquartile range; LAT = living apart together; N/A = not applicable; SQoL = sexual quality of life. P values were calculated using the Mann-Whitney U Test and the Kruskal-Wallis Test ($\alpha < 0.05$). *Significant P values.

difference in the frequency in which dyspareunia was experienced. Post-hoc analyses showed a significant difference in scores between women who "rarely" experienced dyspareunia and women who "regularly," "often," or "always" experienced dyspareunia.

Furthermore, participants who were using pain medication had significantly higher SQoL scores.

Participants who were unemployed had significantly higher SQoL scores compared to employed participants. Post-hoc analysis of the three subgroups showed that unemployed participants and stay at home spouses or partners had higher SQoL scores compared to employed participants, though these results were not statistically significant (P=.05 and P=.893, respectively). However, participants who were unable to work due to health complaints had significantly higher SQoL scores (P=.004) compared to employed participants, indicating worse SQoL.

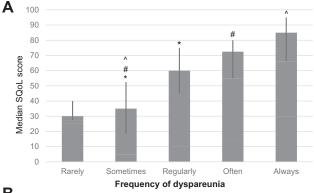
Comparing participants with children and participants with unwanted childlessness did not result in significant differences in SQoL scores (P = .061; respective median SQoL score [IQR] of 50.0 [56.25] and 25.0 [40.0]).

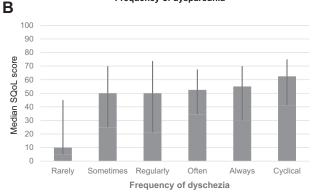
Results of univariate analyses for continuous characteristics potentially associated with SQoL are shown in Table 3. The duration of menses in women with a menstrual cycle, abdominal pain severity, severity of dysmenorrhea, and the number of days on which abdominal pain between menstrual periods was reported showed a significant and positive association with SQoL score, with an increase in SQoL score as the duration, severity, or frequency increased. A positive correlation with SQoL scores was also found for the severity and frequency of abdominal pain in participants without a menstrual cycle. Furthermore, a positive association for dyschezia and HRQoL score with SQoL score was seen for women with and without a menstrual cycle. Severity of dyspareunia showed the largest association with SQoL scores, with an increase in SQoL score as severity of dyspareunia increased.

Multiple Linear Regression Analysis

All characteristics in the univariate analysis associated with the SQoL score with a P value below .250 were considered for the multiple linear regression analysis (n = 122). As shown in

[†]SQoL score = Endometriosis Health Profile-30: sexual intercourse dimension score. SQoL scores are depicted as median with IQR.





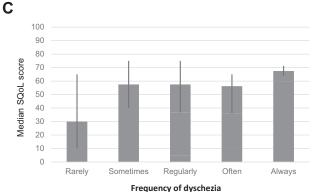


Figure 2. Sexual quality of life (SQoL) scores, depicted as median with interquartile range, plotted for the experienced frequency of dyspareunia (A), dyschezia (B), and dysuria (C). Significant differences between groups are denoted with (*), (#), and (^).

Table 4, 3 different methods, namely forced entry, stepwise forward, and stepwise backward were performed.

All methods indicated that dyspareunia, a worse HRQoL score, increasing dysmenorrhea severity, and unemployed work status were significantly associated with higher SQoL scores, indicating a worse SQoL. The models accounted for 55.8%, 55.4%, and 57.0% of the variance in SQoL scores, respectively. Dyspareunia made the strongest unique contribution to explain the SQoL score in all the regression models ($\beta = 0.660$, $\beta = 0.596$, and $\beta = 0.641$, respectively).

Only the stepwise backward model identified dysuria (B = -8.660, P = .033) as a significantly associated characteristic with SQoL score. In this model, the presence of dysuria was associated with lower SQoL scores.

DISCUSSION

The aim of the current study was to explore which patientand disease-specific characteristics are independently associated with SQoL, as measured by the EHP-30 "sexual intercourse" dimension score, in a population of Dutch women with endometriosis.

Mean HRQoL and SQoL scores of our study population indicated an overall moderate health status among these Dutch women with endometriosis.

Univariate analysis showed that participants who were not employed, suffering from dyspareunia, dyschezia, dysuria, or were using pain medication had significantly higher SQoL scores than participants without the above-mentioned characteristics. Concomitantly, prolonged duration of menses, more severe dysmenorrhea, more severe abdominal pain between menstrual periods, more severe abdominal pain for participants without a cycle, more severe dyspareunia and dyschezia, and worse overall HRQoL are associated with higher SQoL scores. In conclusion, these characteristics are associated with significant worse SQoL.

Based on the characteristics with significant associations in univariate analyses, multiple linear regression analyses were performed. These analyses showed that the presence of dyspareunia, unemployed work status, more severe dysmenorrhea, and worse overall HRQoL were significantly and independently associated with worse SQoL after controlling for other relevant factors. The presence of dyspareunia seemed to be the best and strongest predictor of worse SQoL in our analyses.

It is noteworthy that the characteristic of having had intercourse in the 3 months prior to filling in the survey was considered as well but was eliminated in the analyses due to the fact that it was constant to the characteristic of experiencing dyspareunia. Translating this into clinical practice, it is a logical finding as dyspareunia will not be experienced by patients that are not sexually active. Nevertheless, dyspareunia does remain an important reason for patients to refrain from having intercourse, so this finding should be taken into consideration in clinical practice. ²⁷

Strengths and Limitations

An important strength of this study is the use of a validated method to measure SQoL in women with endometriosis specifically. To our knowledge, this is one of the few studies to use the "sexual intercourse" dimension of the EHP-30 modular questionnaire as a measure for SQoL in this specific population. Furthermore, the size of the cohort in this study minimizes the statistical margin of error. An additional strength is that data analyzed in this study have been collected prospectively, which limits recall bias to some extent. Thereby, all participants were included on the common ground of being new endometriosis patients in the referral centers where they presented themselves.

A limitation of this study is its cross-sectional nature which does not allow causal relations to be distinguished. Furthermore, a limitation that is imposed by the fact that an existing database

Table 3. Correlation between continuous characteristics and SQoL scores[†]

Characteristic	Count	Spearman $ ho$	<i>P</i> value
Sociodemographic			
Age (years)	191	-0.016	.828
Diagnostic			
Age at first symptoms (years)	191	0.016	.825
Age at diagnosis (years)	191	-0.019	.795
Delay in diagnosis (years)	192	0.022	.767
Period since diagnosis (years)	192	-0.94	.194
Gynecological and obstetric			
Age at menarche (years)	191	0.079	.298
Duration of menses in women with cycle (days)	148	0.190	.020*
Endometriosis-associated symptoms			
Dysmenorrhea severity (1—10)	157	0.255	.001*
Abdominal pain severity between menstrual periods (1—10)	157	0.289	<.001*
Abdominal pain frequency between menstrual periods (days)	156	0.269	.001*
Abdominal pain severity in participants without a cycle (1—10)	36	0.370	.026*
Abdominal pain frequency in participants without a cycle (days)	34	0.403	.018*
Dyspareunia severity (1—10)	118	0.571	<.001*
Dyschezia severity (1—10)	156	0.195	.015*
Dysuria severity (1—10)	71	0.122	.309
EHP-30			
HRQoL score	185	0.428	<.001*

EHP-30 = Endometriosis Health Profile-30; HRQoL = health-related quality of life; SQoL = sexual quality of life.

was used is the restricted array of potential patient- and disease-specific characteristics influencing SQoL, as the original study aimed to look at HRQoL generally and not SQoL specifically. Prior research suggests that patient-specific characteristics such as depression and depressive symptoms, ^{3,15,28} anxiety, ²⁸ and heterosexual orientation ²¹ are significantly associated with worse SQoL or sexual functioning. Thereby, disease-specific characteristics such as stage of endometriosis and referral status were explored to see if they were potential characteristics of influence in previous studies. ^{3,21} These characteristics could not be addressed in the current study, as these items were not part of the T0 survey.

Interpretation

This study confirms previous findings that dyspareunia is independently associated with worse SQoL and contributes to a greater understanding of the importance of this clinical finding in women with endometriosis. ²¹ Furthermore, more severe dysmenorrhea, unemployment, and worse overall HRQoL were associated with worse SQoL in women with endometriosis.

Several studies investigated the impact of dysmenorrhea in women with endometriosis on overall QoL and evidence of these studies suggests that dysmenorrhea mainly has an impact on physical QoL. 1,29,30 Nevertheless, the significant association between more severe dysmenorrhea and worse SQoL as indicated

by our findings has not been described before. As Soliman et al³¹ demonstrated previously, EHP-30 scores on all core questionnaire domains were significantly higher for self-reported moderate and severe disease vs mild disease in women with endometriosis. Furthermore, their cross-sectional study indicated that with an increase of symptom severity the impact on HRQoL increases. In combination with our results indicating a positive association between SQoL and HRQoL, a hypothetical explanation might be that more severe dysmenorrhea is more invalidating on all aspects of life, including SQoL.

Our study found an association between unemployment and worse SQoL. This finding requires further research as we are unsure of what the underlying theoretical framework is and what the clinical implications could be. Menstruation-related symptoms in general and endometriosis in particular have a high impact on work-related domains such as absenteeism, presenteeism, and loss in efficiency and productivity of work. 32,33 We can theorize that women with endometriosis who are unable to work due to health complaints encounter more severe impairment from their disease than women who are still able to work. This impairment might extend to their intimate relationships and thus be associated with worse SQoL, as our analysis pointed out.

Also, we found that worse HRQoL was associated with worse SQoL. This supports evidence from previous research that indicated that there seems to be a correlation between QoL and sexual functioning in women with endometriosis. 15,34

^{*}Significant P values.

 $^{^{\}dagger}$ SQoL scores = Endometriosis Health Profile-30: sexual intercourse dimension scores. *P* values were calculated using the Spearman Rank Order Correlation ($\alpha < 0.05$).

Table 4. Multiple linear regression using forced entry, stepwise forward, and stepwise backward method (n = 122)

	Forced entry		Stepwise forward		Stepwise backward				
	В	Se B	P value	В	Se B	P value	В	Se B	P value
Constant	5.885	10.815		-3.171	8.022		-1.929	8.171	
Period since diagnosis [†]	-0.258	0.426	.545						
Duration of menses [‡]	-0.489	0.567	.390						
Dysmenorrhea severity ⁵	2.877	0.966	.004*	2.254	0.932	.017*	2.893	0.952	.003*
Dyspareunia	43.111	4.385	<.001*	38.937	4.006	<.001*	41.895	4.109	<.001*
History of fertility treatment	0.375	4.094	.927						
Currently working	-11.014	4.555	.017*	-9.916	4.261	.022*	-10.343	4.202	.015*
Dyschezia	-3.548	5.005	.480						
Dysuria	-8.081	4.272	.061				-8.660	4.023	.033*
Pain medication use	-9.887	5.463	.073				-8.808	5.248	.096
Abdominal pain outside menstruation	-0.882	5.698	.877						
HRQoL score [¶]	0.384	0.100	<.001*	0.302	0.088	.001*	0.376	0.092	<.001*
	Adjusted $R^2 = 0.558$ ($P < .001*$)		Adjusted R ² = 0.554 (P < .001*)		Adjusted $R^2 = 0.570$ ($P < .001*$)				

B = unstandardized beta; EHP-30 = Endometriosis Health Profile-30; HRQoL = health-related quality of life; NRS = numerical rating scale; Se B = standard error for the unstandardized beta.

Lastly, we determined whether there were differences in SQoL in women with children vs women with unwanted childlessness, as prior research indicated that childlessness and infertility might have a major impact on sexuality, general psychological well-being, and life satisfaction. Our analysis did not render a significant difference between the 2 groups; however, the sample size of women with unwanted childlessness was small (n = 7) as we did not have specific data on infertility itself.

Clinical Applicability and Implications

Our results indicate that in a cohort of Dutch women with endometriosis, dyspareunia, unemployed work status, worse HRQoL, and severity of dysmenorrhea are significantly and independently associated with SQoL, as measured with the "sexual intercourse" dimension of the EHP-30 modular questionnaire. Our evidence suggests that reducing or even eliminating dyspareunia in these women might have a major positive effect on the experienced SQoL; however, based on our cross-sectional data we cannot draw any conclusions on the effect of medical or surgical treatment on SQoL. Surgical, and to a lesser extent pharmacological, treatment of endometriosis with a focus on dyspareunia have been described in the literature. 17,38-44 Conclusions in these studies suggest that surgical treatment of deep infiltrating endometriosis in particular is effective in reducing and even eliminating dyspareunia. Symptomfocused treatment to reduce endometriosis-associated symptoms was previously suggested by De Graaff et al. 15 Given that dyspareunia is a strong independent predictor for SQoL in our study, this symptom should be addressed primarily when focusing on SQoL. This is also supported by earlier research from Yong et al⁴⁵ that describes dyspareunia as particularly harmful because it is usually experienced with every attempt of sexual intercourse, whereas dysmenorrhea typically only is present during a few days of the menstrual cycle. Thereby, research indicates a link between decreased pain intensity and increased QoL.^{46,47}

However, a medical symptom-focused therapy to reduce pain symptoms might not be sufficient to ameliorate SQoL in women with endometriosis. Barbara et al³⁹ reviewed the existing literature on the effect of surgical and pharmacological treatment on female sexual dysfunction and found that even though improvement can be achieved, this treatment might not be a definitive solution. More importantly, in women with endometriosis and a current desire to have children, pharmacological (ie, hormonal) treatment for dyspareunia is not an option. Barbara et al³⁹ proposed that improving global sexual functioning "... should be considered as a major clinical goal of endometriosis treatment," and not merely reduction of pain. Buggio et al⁴⁸ highlighted the importance of an integration of psychological-sexological interventions in clinical treatment of endometriosis.

In clinical care, anamnestic information about dyspareunia, employment status, HRQoL, and dysmenorrhea severity might provide hints to the clinician about an association with deteriorated SQoL in these women and in this way aid in addressing the subject of sexuality and SQoL. Vice versa, the 5-item "sexual intercourse" dimension allows for a quick evaluation of SQoL in women with endometriosis and therefore can be implemented

^{*}Significant P values.

[†]Continuous characteristic, in years.

[‡]Continuous characteristic, in days.

SContinuous characteristic, NRS (1-10).

Dichotomous characteristic, yes or no.

Continuous characteristic, EHP-30 (0—100).

easily in clinical care as an aid to address this topic during consultation. Additionally, De Graaff et al demonstrated that depressive symptoms, as measured with the Hospital Anxiety and Depression Scale, were also associated with impaired sexual functioning in women with endometriosis. 15 Melis et al 49 substantiated this evidence and found that having fewer depressive symptoms was associated with an improvement in sexual functioning and vice versa. Thereby, Yong et al⁵⁰ indicated the importance of an interdisciplinary approach to dyspareunia in women with endometriosis given the multifactorial origins, including comorbidities such as depression and anxiety. Implementation of a self-administered questionnaire in clinical care containing the "sexual intercourse" domain of the EHP-30 and the Hospital Anxiety and Depression Scale might therefore be a valuable construct to evaluate and address SQoL in women with endometriosis specifically. A suggestion would be to implement this using the Experience Sampling Method.⁵¹ The Maastricht University Medical Center+ developed a momentary assessment tool to provide real-time information on, amongst others, HRQoL and SQoL in women with endometriosis in the context of daily life.

Suggestions for Future Research

A suggestion for future research is to conduct a prospective longitudinal cohort study to analyze potential influential patient- and disease-specific characteristics in women with endometriosis on SQoL for causal interpretations to be made.

Other characteristics we would propose to take into consideration in future research are sexual development factors (eg, attitudes toward sexuality during childhood and adulthood, [early life] negative sexual experiences and sexual abuse in childhood and adulthood), communication about sex(uality), and sexual orientation and effect of and on partners, as these characteristics might influence SQoL. ^{12,15,21,52,53} Moreover, the aforementioned characteristics such as depressive symptoms, anxiety, stage of endometriosis, and referral status should be considered.

We would also like to suggest conducting additional research on SQoL in women with endometriosis with the use of the "sexual intercourse" domain of the EHP-30 specifically, as only few studies are known to use this as a measure for SQoL. A promising line of research would be to validate the use of the EHP-30 in women with endometriosis compared to healthy controls with the aim of developing a clinical cut-off score. To the best of our knowledge, a clinical cut-off score to distinguish "normal cases" from "clinical range cases" has not been described for the EHP-30. Establishing a clinical cut-off score for SQoL facilitates the use of self-administered questionnaires as a tool to determine patients in whom sexuality definitely should be addressed. Establishing the clinical range is thereby a necessary construct to perform future research regarding the effects of psychosexological interventions in these women.

Furthermore, future research ascertaining prospective longitudinal designs could focus on the development of a prediction

model to predict SQoL scores in women with endometriosis. In clinical care, this might aid in making an estimation for which individual woman sexuality and SQoL should be a topic of priority during consultation.

CONCLUSION

This study provides evidence that the presence of dyspareunia, unemployed work status, worse HRQoL, and more severe dysmenorrhea are significantly and independently associated with worse SQoL in women with endometriosis. Our recommendation for clinicians is to be aware of these characteristics in endometriosis patients in relation to possible decreased SQoL. Knowledge of the characteristics associated with worse SQoL can aid in addressing this subject more easily during consultation. Vice versa, an additional recommendation would be to implement the use of the 5-item "sexual intercourse" domain of the EHP-30 in common clinical practice to decide in which patients the topic of sexuality should definitely be discussed. A multidisciplinary approach of endometriosis treatment involving psychosexological intervention might be especially helpful in women with dyspareunia and impaired SQoL, although the effectiveness of this treatment requires further research.

Corresponding Author: Mikal van Poll, MD, Department of Gynaecology and Obstetrics, Maastricht University Medical Centre, P. Debyelaan 25, Maastricht 6229 HX, the Netherlands. Tel: 043-3874764; Fax: 043-3875730; E-mail: mikalvanpoll@gmail.com

Conflict of Interest: The authors report no conflicts of interest.

Funding: None.

STATEMENT OF AUTHORSHIP

Mikal van Poll: Conceptualization, Methodology, Formal analysis, Data curation, Writing — original draft. Esther van Barneveld: Writing — review & editing, Supervision. Luca Aerts: Investigation, Data curation. Jacques W.M. Maas: Investigation, Writing — review & editing. Arianne C. Lim: Investigation, Writing — review & editing. Bianca T.A. de Greef: Methodology, Formal analysis, Writing — review & editing. Marlies Y. Bongers: Investigation, Writing — review & editing. Nehalennia van Hanegem: Investigation, Writing — review & editing, Supervision.

REFERENCES

- De Graaff AA, D'Hooghe TM, Dunselman GA, et al. The significant effect of endometriosis on physical, mental and social wellbeing: results from an international cross-sectional survey. Hum Reprod 2013;28:2677-2685.
- Dunselman GA, Vermeulen N, Becker C, et al. ESHRE guideline: management of women with endometriosis. Hum Reprod 2014;29:400-412.

- 3. Barbara G, Facchin F, Buggio L, et al. What is known and unknown about the association between endometriosis and sexual functioning: a systematic review of the literature. Reprod Sci 2017:24:1566-1576.
- Klein S, D'Hooghe TM, Meuleman C, et al. What is the societal burden of endometriosis-associated symptoms? A prospective Belgian study. Reprod Biomed Online 2014;28:116-124.
- Simoens S, Dunselman GA, Dirksen C, et al. The burden of endometriosis: costs and quality of life of women with endometriosis and treated in referral centres. Hum Reprod 2012; 27:1292-1299.
- Vercellini P, Viganò P, Somigliana E, et al. Endometriosis: pathogenesis and treatment. Nat Rev Endocrinol 2014; 10:261-275.
- Culley L, Law C, Hudsen N, et al. The social and psychological impact of endometriosis on women's lives: a critical narrative review. Hum Reprod Update 2013;19:625-639.
- Marinho MCP, Magalhaes TF, Fernandes LFC, et al. Quality of life in women with endometriosis: an integrative review. J Womens Health (Larchmt) 2018;27:399-408.
- Gallagher JS, DiVasta AD, Vitonis AF, et al. The impact of endometriosis on quality of life in adolescents. J Adolesc Health 2018;63:766-772.
- Fritzer N, Haas D, Oppelt P, et al. More than just bad sex: sexual dysfunction and distress in patients with endometriosis. Eur J Obstet Gynecol Reprod Biol 2013;169:392-396.
- 11. Di Donato N, Montanari G, Benfenati A, et al. Do women with endometriosis have to worry about sex? Eur J Obstet Gynecol Reprod Biol 2014;179:69-74.
- 12. Pluchino N, Wenger JM, Petignat P, et al. Sexual function in endometriosis patients and their partners: effect of the disease and consequences of treatment. Hum Reprod Update 2016;22:762-774.
- Yela DA, Quagliato IP, Benetti-Pinto CL. Quality of life in women with deep endometriosis: a cross-sectional study. Rev Bras Ginecol Obstet 2020;42:90-95.
- 14. Vercellini P, Meana M, Hummelshoj L, et al. Priorities for endometriosis research: a proposed focus on deep dyspareunia. Reprod Sci 2011;18:114-118.
- 15. De Graaff AA, Van Lankveld J, Smits LJ, et al. Dyspareunia and depressive symptoms are associated with impaired sexual functioning in women with endometriosis, whereas sexual functioning in their male partners is not affected. Hum Reprod 2016;31:2577-2586.
- Ferrero S, Esposito F, Abbamonte LH, et al. Quality of sex life in women with endometriosis and deep dyspareunia. Fertil Steril 2005;83:573-579.
- Lukic A, Di Properzio M, De Carlo S, et al. Quality of sex life in endometriosis patients with deep dyspareunia before and after laparoscopic treatment. Arch Gynecol Obstet 2016;293:583-590.
- Bernays V, Schwartz AK, Geraedts K, et al. Qualitative and quantitative aspects of sex life in the context of endometriosis: a multicentre case control study. Reprod Biomed Online 2020;40:296-304.

- Cozzolino M, Magro-Malosso ER, Tofani L, et al. Evaluation of sexual function in women with deep infiltrating endometriosis.
 Sex Reprod Healthc 2018;16:6-9.
- 20. Moradi M, Parker M, Sneddon A, et al. Impact of endometriosis on women's lives: a qualitative study. BMC Womens Health 2014;14:123.
- 21. Shum LK, Bedaiwy MA, Allaire C, et al. Deep dyspareunia and sexual quality of life in women with endometriosis. Sex Med 2018;6:224-233.
- 22. Jones G, Jenkinson C, Taylor N, et al. Measuring quality of life in women with endometriosis: tests of data quality, score reliability, response rate and scaling assumptions of the endometriosis health profile questionnaire. Hum Reprod 2006;21:2686-2693.
- 23. Jones G, Jenkinson C, Kennedy S. The endometriosis health profile user manual—user manual for the EHP-30 and the EHP-5,© 2001 Nuffield Department of Obstetrics & Gynaecology & Health Services Research Unit. Oxford, UK: University of Oxford; 2001.
- 24. Khong SY, Lam A, Luscombe G. Is the 30-item endometriosis health profile (EHP-30) suitable as a self-report health status instrument for clinical trials? Fertil Steril 2010;94:1928-1932.
- 25. van de Burgt TJ, Hendriks JC, Kluivers KB. Quality of life in endometriosis: evaluation of the Dutch-version endometriosis health profile-30 (EHP-30). Fertil Steril 2011;95:1863-1865.
- 26. van de Burgt TJ, Kluivers KB, Hendriks JC. Responsiveness of the Dutch endometriosis health profile-30 (EHP-30) questionnaire. Eur J Obstet Gynecol Reprod Biol 2013;168:92-94.
- 27. Denny E, Mann CH. Endometriosis-associated dyspareunia: the impact on women's lives. J Fam Plann Reprod Health Care 2007;33:189-193.
- 28. Friedl F, Riedl D, Fessler S, et al. Impact of endometriosis on quality of life, anxiety, and depression: an Austrian perspective. Arch Gynecol Obstet 2015;292:1393-1399.
- 29. Oehmke F, Weyand J, Hackethal A, et al. Impact of endometriosis on quality of life: a pilot study. **Gynecol Endocrinol** 2009;25:722-725.
- Facchin F, Barbara G, Saita E, et al. Impact of endometriosis on quality of life and mental health: pelvic pain makes the difference. J Psychosom Obstet Gynaecol 2015;36:135-141.
- 31. Soliman AM, Coyne KS, Zaiser E, et al. The burden of endometriosis symptoms on health-related quality of life in women in the United States: a cross-sectional study. J Psychosom Obstet Gynaecol 2017;38:238-248.
- 32. Fourquet J, Báez L, Figueroa M, et al. Quantification of the impact of endometriosis symptoms on health-related quality of life and work productivity. Fertil Steril 2011;96:107-112.
- 33. Schoep ME, Adang EMM, Maas JWM, et al. Productivity loss due to menstruation-related symptoms: a nationwide cross-sectional survey among 32 748 women. BMJ Open 2019; 9:e026186.
- 34. Montanari G, Di Donato N, Benfenati A, et al. Women with deep infiltrating endometriosis: sexual satisfaction, desire, orgasm, and pelvic problem interference with sex. J Sex Med 2013;10:1559-1566.

35. Tanaka K, Johnson NE. Childlessness and mental well-being in a global context. J Fam Issues 2016;37:1027-1045.

- La Rosa VL, Barra F, Chiofalo B, et al. An overview on the relationship between endometriosis and infertility: the impact on sexuality and psychological well-being. J Psychosom Obstet Gynaecol 2020;41:93-97.
- 37. Matasariu RD, Mihaila A, lacob M, et al. Psycho-social aspects of quality of life in women with endometriosis. Acta Endocrinol (Buchar) 2017;13:334-339.
- Fritzer N, Tammaa A, Salzer H, et al. Dyspareunia and quality of sex life after surgical excision of endometriosis: a systematic review. Eur J Obstet Gynecol Reprod Biol 2014;173:1-6.
- Barbara G, Facchin F, Meschia M, et al. When love hurts. A systematic review on the effects of surgical and pharmacological treatments for endometriosis on female sexual functioning. Acta Obstet Gynecol Scand 2016;96:668-687.
- Fritzer N, Hudelist G. Love is a pain? Quality of sex life after surgical resection of endometriosis: a review. Eur J Obstet Gynecol Reprod Biol 2017;209:72-76.
- Franck C, Poulsen MH, Karampas G, et al. Questionnairebased evaluation of sexual life after laparoscopic surgery for endometriosis: a systematic review of prospective studies. Acta Obstet Gynecol Scand 2018;97:1091-1104.
- 42. Ferrero S, Abbamonte LH, Giordano M, et al. Deep dyspareunia and sex life after laparoscopic excision of endometriosis. Hum Reprod 2007;22:1142-1148.
- **43.** De la Hera-Lazaro CM, Munoz-Gonzalez JL, Perez RO, et al. Radical surgery for endometriosis: analysis of quality of life and surgical procedure. Clin Med Insights Womens Health 2016;9:7-11.
- 44. Lermann J, Topal N, Renner SP, et al. Comparison of preoperative and postoperative sexual function in patients with deeply infiltrating endometriosis with and without bowel resection. Eur J Obstet Gynecol Reprod Biol 2019;239:21-29.
- 45. Yong PJ, Sadownik L, Brotto LA. Concurrent deep-superficial dyspareunia: prevalence, associations, and outcomes in a

- multidisciplinary vulvodynia program. J Sex Med 2015; 12:219-227.
- Comptour A, Chauvet P, Canis M, et al. Patient quality of life and symptoms after surgical treatment for endometriosis.
 J Minim Invasive Gynecol 2019;26:717-726.
- Arcoverde FVL, Andres MP, Borrelli GM, et al. Surgery for endometriosis improves major domains of quality of life: a systematic review and meta-analysis. J Minim Invasive Gynecol 2019;26:266-278.
- Buggio L, Barbara G, Facchin F, et al. Self-management and psychological-sexological interventions in patients with endometriosis: strategies, outcomes, and integration into clinical care. Int J Womens Health 2017;9:281-293.
- Melis I, Litta P, Nappi L, et al. Sexual function in women with deep endometriosis: correlation with quality of life, intensity of pain, depression, anxiety, and body image. Int J Sex Health 2015;27:175-185.
- Yong PJ, Williams C, Bodmer-Roy S, et al. Prospective cohort of deep dyspareunia in an interdisciplinary setting. J Sex Med 2018;15:1765-1775.
- Kramer I, Simons CJ, Hartmann JA, et al. A therapeutic application of the experience sampling method in the treatment of depression: a randomized controlled trial. World Psychiatry 2014;13:68-77.
- 52. An overview of healthy childhood sexual development. Available at: https://www.nsvrc.org/publications/an-overview-on-healthy-childhood-sexual-development. Accessed October 10, 2018
- 53. Richtlijn Seksuele ontwikkeling. Determinanten van seksuele gezondheid. Available at https://www.ncj.nl/richtlijnen/allerichtlijnen/richtlijn/?richtlijn=2&rlpag=478. Accessed October 10, 2018.

SUPPLEMENTARY DATA

Supplementary data related to this article can be found at https://doi.org/10.1016/j.esxm.2020.06.004.