# Harvester Ant Colony Variation in Foraging Activity and Response to Humidity

# Deborah M. Gordon\*, Katherine N. Dektar<sup>¤a</sup>, Noa Pinter-Wollman<sup>¤b</sup>

Department of Biology, Stanford University, Stanford, California, United States of America

# Abstract

Collective behavior is produced by interactions among individuals. Differences among groups in individual response to interactions can lead to ecologically important variation among groups in collective behavior. Here we examine variation among colonies in the foraging behavior of the harvester ant, *Pogonomyrmex barbatus*. Previous work shows how colonies regulate foraging in response to food availability and desiccation costs: the rate at which outgoing foragers leave the nest depends on the rate at which foragers return with food. To examine how colonies vary in response to humidity and in foraging rate, we performed field experiments that manipulated forager return rate in 94 trials with 17 colonies over 3 years. We found that the effect of returning foragers on the rate of outgoing foragers increases with humidity. There are consistent differences among colonies in foraging activity that persist from year to year.

Citation: Gordon DM, Dektar KN, Pinter-Wollman N (2013) Harvester Ant Colony Variation in Foraging Activity and Response to Humidity. PLoS ONE 8(5): e63363. doi:10.1371/journal.pone.0063363

Editor: Corrie S. Moreau, Field Museum of Natural History, United States of America

Received January 25, 2013; Accepted March 29, 2013; Published May 23, 2013

**Copyright:** © 2013 Gordon et al. This is an open-access article distributed under the terms of the Creative Commons Attribution License, which permits unrestricted use, distribution, and reproduction in any medium, provided the original author and source are credited.

Funding: The work was funded by NSF grant IOS-0718631 to DMG, and by a grant from the CleanSlate program at Stanford University. The funders had no role in study design, data collection and analysis, decision to publish, or preparation of the manuscript.

**Competing Interests:** One of the authors, Katherine N. Dektar, is currently employed at Google. She did the work reported in this manuscript while she was an undergraduate at Stanford and the work is not related in any way to her work at Google. This does not alter the authors' adherence to all the PLOS ONE policies on sharing data and materials. Deborah M. Gordon is a member of the PLOS ONE editorial board. This does not alter the authors' adherence to all the PLOS ONE policies on sharing data and materials.

\* E-mail: dmgordon@stanford.edu

¤a Current address: Google, Mountain View, California, United States of America

¤b Current address: University of California San Diego, BioCircuits Institute, La Jolla, California, United States of America

#### Introduction

Collective behavior arises from the local interactions of individuals. Bird flocks and fish schools turn, termites build nests, and wildebeest cross the plains, because individuals respond to what others are doing nearby. The first question about collective behavior is how the actions of individuals add up to the dynamic behavior we observe. The recent explosion of work on collective behavior in many different animal groups (e.g. [1–5]) seeks to describe how local interactions among individuals produce a certain collective outcome.

Evolutionary questions about behavior require us to think about variation, and there is growing interest in individual variation in behavior [6]. Consistent differences among individuals in behavior [7], recently called personality [8–9], temperament [10] or behavioral syndromes [11], may be heritable reaction norms like those created by phenotypic plasticity in any other trait [12].

Recent work shows variation among social insect colonies in behavior. Honeybee colonies differ in pollen and nectar collection [13] and in foraging behavior [14]. Ant colonies differ in foraging activity [15–18], and in the aggression levels of colonies [19] and individuals [20–21]. Colonies function as reproductive individuals; the colony produces reproductives, who mate with the reproductives of other colonies and then form offspring colonies. When the collective behavior of a colony is heritable and ecologically important, selection may act on variation among colonies in collective behavior. Here we examine differences among colonies of the red harvester ant, *Pogonomyrmex barbatus*, in the collective behavior that regulates foraging in response to food availability. An inactive forager is stimulated to leave the nest on its next trip by the return of foragers with food [17,22–24]. Interactions between returning and outgoing foragers consist of brief antennal contacts inside the nest entrance as the ants come in and out. During an antennal contact a forager detects the task-specific cuticular hydrocarbon profile of the other [25] and whether it is carrying food [26]. Forager return rate reflects food availability because the duration of a foraging trip depends on search time [27]. The more food is available, the less time is needed to search and the more quickly a forager returns with food. Thus the overall rate of return of successful foragers reflects the availability of food on that day.

Harvester ants foraging in hot, dry conditions lose water, but obtain water from metabolizing fats in the seeds that they eat [28– 29]. Positive feedback on foraging activity, from returning foragers with food, allows the colony to regulate its foraging activity according to the current costs of desiccation and the benefits based on current food availability.

In many harvester ant species, foraging behavior is influenced by the weather [30-31]. For example, in the ant *Messor andrei*, recruitment to food bait is higher in more humid conditions [18]. Both humidity and food availability are affected by day to day changes in weather conditions. Food is distributed by wind and flooding and rain uncovers seeds in the top layer of the soil [32– 33]. In *P. barbatus*, daily changes in conditions such as humidity and food availability produce strong daily trends in the foraging activity of all colonies [24,34].

Colonies may vary in the relation between humidity and foraging activity. Previous work shows that colonies differ consistently from year to year in how often they forage at all [16]. Most colonies forage on days with high humidity and high food availability, such as those just after a rain when flooding has exposed a layer of seeds in the soil. Few colonies forage on very dry days. Previous work also showed that colonies differ in how likely they are to adjust the rate of outgoing foragers to the rate of forager return [17]. While all colonies tend to adjust outgoing foraging rate closely when conditions are good, only some colonies do so in poor conditions.

Here we asked whether the response of outgoing foragers to returning foragers depends on humidity, and whether the magnitude of response predicts the level of foraging activity. We then considered whether colonies differ in foraging activity, and whether colony differences in foraging behavior persist from year to year.

# Methods

We examined foraging behavior repeatedly in the same colonies over several years and over a range of naturally occurring conditions, so as to encompass the diverse factors that influence colony foraging decisions. To examine how the rate of outgoing foragers depends on the rate of returning foragers, we conducted experiments that manipulated forager return rate. Experiments were performed in August 2009, August-September 2010, and August-September 2011, at the site of a long-term study since 1985 of a population of P. barbatus near Rodeo, New Mexico, USA. No permits were required for the field work; permission was granted by Stanford University. Over the course of 3 years we conducted a total of 94 trials with 17 colonies. Three of the 17 colonies were measured in all 3 years, and an additional 2 colonies were measured in 2 of the 3 years. In 2009 there were 32 trials in 8 colonies on 10 days; in 2010 there were 29 trials in 8 colonies on 5 days; in 2011 there were 33 trials in 10 colonies on 12 days (Table S1). All colonies were mature, more than 5 years old (ages determined by yearly census; methods in Gordon and Kulig 1996), except for one colony, 112, which was measured in all 3 years and was 4 years old in 2009.

Returning foragers were prevented from returning to the nest in minutes 4–7 of a 20-min observation period in 2009 and 2010, and a 14-min observation period in 2011. The observation period was reduced because the results from 2009 and 2010 showed that foraging rates did not change much after about 3 minutes following the removal of returning foragers. After the 3 minutes of removals, from minute 8 to the end of the trial, other returning foragers went back to the nest undisturbed, while the ants that had been collected were not released until after the trial. Methods were the same as in [24] and [17]. Rates of returning and outgoing foragers crossing an imaginary line along the trail were measured from video film using an image analysis system developed by Martin Stumpe (http://www.antracks.org). Methods for obtaining the data from image analysis results are described in Prabhakar et al. [35].

As a measure of foraging rate, we used the mean rate of returning foragers per sec. We used the rate of forager return because it reflects both the rate at which foragers went out and food availability. Foraging rate was measured when colonies were undisturbed, before any removals were made. For each trial, the foraging rate was the mean rate of returning foragers per sec from 1 to 240 sec.

To characterize differences among colonies in response to the rate of returning foragers, we used a stochastic version of a threshold model (e.g. [13]). In the model, the probability that foragers leave the nest depends on the rate of forager return. We estimated the colony-specific value of the parameter c in a modified version of an algorithm [35] that predicts the flow of outgoing foragers  $(\alpha_n)$ :

$$\alpha_n = max(\alpha_{n-1} - qD_{n-1} + cA_n, \alpha_0 = 0.01 \tag{1}$$

$$D_n \sim Poisson(\alpha_n)D$$
 (2)

 $A_n$  is the observed number of returning food-bearing foragers at time *n*. To find the value of *c* that best fit the data for each trial, we kept all other parameters fixed at the values that, in previous work, provided a good fit to data from forager removal experiments, predicting the number of outgoing foragers at time  $n, D_n$ , from the observed rate of returning foragers. The baseline value at which outgoing foragers leave the nest if no foragers return was  $\alpha_0 = 0.01$ , based on previous data from 5 trials of a similar experiment with each of 14 colonies in field experiments in 2008 [17]. If at a given time step very few ants were returning and  $(\alpha_{n-1} - qD_{n-1} +$  $cA_n < \alpha_0$ , the value of  $\alpha_n$  was set to  $\alpha_0$ . The parameter q, which represents the reduction in availability of outgoing foragers due to the departure of foragers, was set at 0.05, based on observations inside the nest in field colonies (Pinter-Wollman et al. in review). To estimate c for each trial, we used observed rates of returning foragers throughout the trial  $(A_n)$ , from 0 to 1200 seconds for the 20-min trials from 2009 and 2010, and 0 to 840 sec for the 14-min trials in 2011, and the algorithm from equations 1) and 2) above [35] to simulate the rate of outgoing foragers. For each trial we found c by testing a range of values from 0.01 to 0.25, using the same model-fitting procedures as in [35]: to set a value of c for each trial, we compared simulated and observed rates of outgoing foragers in 200 simulations of each value, and chose the value of cthat gave the lowest root mean square error (RMSE) [36] of the difference between the simulated and observed rates.

We examined whether *c*, the effect of returning foragers on the rate of outgoing foragers, is associated with current humidity. As a measure of humidity we used dew point, the temperature at which water vapor condenses. The higher the humidity, the higher the temperature at which water vapor condenses, and thus dew point is an absolute measure of humidity. Measures of dew point for a given day were obtained from http://www.wunderground.com/ showing weather data for San Simon, which tends to have similar conditions as the study area because it is in the same floodplain and at a similar elevation, about 50 km from the study area. We used linear mixed-effects models to test whether foraging rate depends on dew point, and whether the effect of returning foragers on the rate of outgoing foragers (c) depends on dew point. Foraging rate and c were the dependent variables in two separate models. In each model, dew point was the main fixed effect and, to account for variation among colonies, we included colony as a random effect. To examine the relation of c and foraging rate, we performed a linear regression of *c* on foraging rate, using the mean values of *c* and foraging rate for each colony within each year.

To examine whether colony differences in foraging activity persist from year to year, we first considered the data for 5 colonies for which removal experiments were performed in both 2010 and 2011 (Table S1). We compared the values for 2010 and 2011 for each colony with 2 repeated-measures ANOVAs, either with foraging rate or c as dependent variables. Three of these 5 colonies were also tested in 2009. For these 3 colonies we then used 2 different repeated measures ANOVAs with year within colony (2009, 2010, 2011) as main effect and either foraging rate or c as dependent variables.

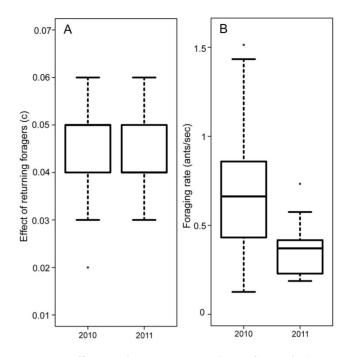
We then examined variation among colonies in c and foraging rate. To test for colony differences, we performed 2 nested ANOVAs with colony, year, and day within year as main effects, and either foraging rate or c as dependent variables.

All statistical tests were conducted using the software R (version 2.12.1).

#### Results

The effect of returning foragers on the rate of outgoing foragers, c, depends on humidity. The higher the humidity, the higher the value of c, or the more each returning forager stimulates other workers to go out and forage. There was a positive association between the effect of returning foragers and dew point (data for all 94 trials of 17 colonies in 3 years; linear mixed-effects model: p<0.0001, Fig. 1A). The increased response to returning foragers when humidity is high is not always sufficient to raise foraging rates. There was no significant relation of foraging rate and dew point (linear mixed-effects model, dew point: p = 0.49, Fig. 1B), and no relation of the effect of returning foragers on outgoing foragers and foraging rate (Fig. 1C) (linear regression: r2 = 0.02, p = 0.48).

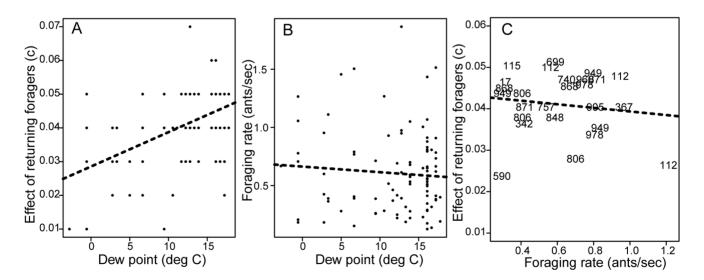
The effect of each returning forager on the rate of outgoing foragers, *c*, appears to shift somewhat from year to year, presumably reflecting changes in conditions. For all 5 colonies tested both in 2010 and 2011, there was no significant difference from 2010 to 2011 in the effect of returning foragers (Repeated measures ANOVA: F = 0.07; df = 1; p = 0.8, Fig. 2A), but over 3 years, for the three colonies that were tested in 2009, 2010, and 2011, there were significant differences among years in the effect of returning foragers (Repeated measures ANOVA: F = 12.4, df = 2, p = 0.02). Foraging rate varied from year to year for the 5 colonies tested in 2010 and 2011 (Repeated measures ANOVA: F = 15.3; df = 1; p = 0.02), and for the three colonies that were



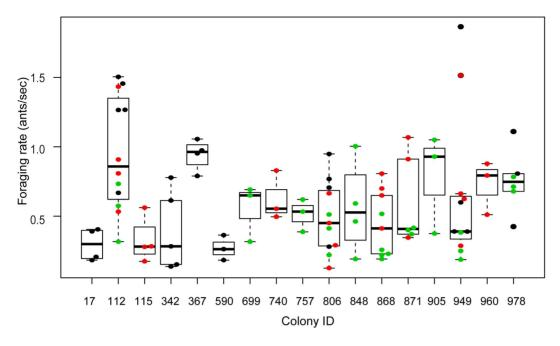
**Figure 2. Differences between 2010 and 2011 for 5 colonies.** A. The effect of returning foragers on the rate of outgoing foragers (*c*). B. Foraging rate. Boxes indicate the lower and upper quartiles; horizontal lines within boxes indicate the median, whiskers extend to 1.5 interquartile range from the box, and points indicate outliers. doi:10.1371/journal.pone.0063363.g002

tested in 2009, 2010, and 2011 (Repeated measures ANOVA: F = 9.1; df = 2; p = 0.03).

Colonies differed consistently in foraging rate, the rate of returning foragers per second (Fig. 3). There was a significant effect of colony on foraging rate (Table 1), despite significant differences among years (e.g. Fig. 2B) and from day to day. Colonies did not differ in the effect of returning foragers on the rate of outgoing foragers (c) (Table 1).



**Figure 1. Relation of foraging activity and dew point, a measure of humidity.** A. Relation of the effect of returning foragers on the rate of outgoing foragers (*c*) and dew point. B. Relation of foraging rate and dew point. The dotted lines show the least squares fit. C. Relation of effect of returning foragers and forager rate. doi:10.1371/journal.pone.0063363.q001



**Figure 3. Variation among colonies in foraging rate.** Numbers on the x-axis are the colony IDs. Boxes indicate the lower and upper quartiles; horizontal lines within boxes indicate the median, whiskers extend to 1.5 interquartile range from the box. Points represent the values of foraging rate for each trial. Black dots are for trials conducted in 2009, red dots for 2010, and green dots for 2011. Overlapping points are slightly offset along the x axis.

doi:10.1371/journal.pone.0063363.g003

# Discussion

Colonies differ consistently in foraging activity (Fig. 3), and such differences persist from year to year. It is important to note that colony differences in foraging rate do not arise simply from differences in the numbers of ants available to forage. Colony behavior depends on colony size in many ant species (e.g. [37–40]). However, differences among colonies are also due to differences in how colonies regulate the activity of their available foragers. For example, some colonies with a low average foraging rate clearly have enough foragers to go out at high rates on some days (e.g. colonies 342 and 949, Fig. 3). Colony variation in foraging rate was also observed in previous work done in a single year [18], and was correlated with variation among colonies in their response to patrollers early in the morning.

Further work is needed to determine why colonies differ in foraging activity. In harvester ants, olfactory cues are used in interactions [25,41], and there may be variation among colonies in the action of olfactory receptors [42–43]. In *Camponotus* ants, workers react to an olfactory stimulus from 5 minutes earlier [44]; such olfactory responses change in the course of an ant's development [45] and this process may vary among colonies.

Finally, differences among colonies in nest structure (e.g. [18,46]) may influence the strength of chemical cues that ants exchange [47].

Humidity influences the response of outgoing foragers to returning foragers. It is possible that humidity affects the behavior of returning foragers in some way that increases the extent to which returning foragers stimulate those waiting inside the nest entrance. It is also possible that humidity influences the perception of chemical cues in interactions between returning and outgoing forager. Further work is needed to investigate these possibilities. However, humidity does not in itself predict foraging activity. The lack of relation between dew point and foraging rate suggests that within the range of humidity conditions on the days we observed foraging, food availability, as well as any other factors that diminish forager return rate, had a stronger influence on foraging activity than humidity. Though in general, returning foragers tend to stimulate the rate of outgoing foragers more when humidity is higher (Fig. 1A), this does not lead to a significant effect of dew point on foraging rate (Fig. 1C). This suggests that the negative effect of low food availability can override the positive effect of dew point: if food availability is low enough on a humid day, then the rate of forager return will be very low. Even if the effect of each

Table 1. Results of ANOVAs on effect of returning foragers and foraging rate.

	Overall model			Main effects								
	Adjusted r <sup>2</sup>	F	Р	Colony			Year			Day (nested in year)		
				DF	F	Р	DF	F	Р	DF	F	Р
Effect of returning foragers (c)	0.39	2.4	0.001	16	1.14	0.35	2	13.63	<0.0001	24	1.86	0.03
Foraging rate (ants/sec)	0.47	2.98	<0.0001	16	4.78	<0.0001	2	11.98	<0.0001	24	1.81	0.04

doi:10.1371/journal.pone.0063363.t001

returning forager is high, if the foragers return very infrequently, the rate at which outgoing foragers leave the nest will remain low, which perpetuates a low rate of forager return. Experiments that manipulate food supply in different humidity conditions would help to determine how colony response to food availability and humidity each contribute to foraging rates.

Many factors affect foraging rate at any time, such as temperature [31] and the vegetation ants have to travel through to reach the food [48], while other processes such as predation [49] and amount of stored food [50], probably influence whether a colony forages at all on a given day. Colonies compete with neighbors for foraging area, and colony decisions about interactions with the foragers of neighboring colonies depend on the ages of the colonies involved [32,51–52], so foraging activity also depends on a colony's age and the age distribution of neighboring colonies. Combining all of these factors, colonies show consistent differences in foraging activity. The question remains open whether colony differences in foraging activity are associated with variation in colony fitness [53].

# References

- Couzin ID, Krause J, James R, Ruxton GD, Franks NR (2002) Collective memory and spatial sorting in animal groups. Journal of Theoretical Biology 218: 1–11.
- Torney C, Neufeld Z, Couzin ID (2009) Context-dependent interaction leads to emergent search behavior in social aggregates. Proceedings of the National Academy of Sciences of the United States of America 106: 22055–22060.
- Buhl J, Deneubourg JL, Grimal A, Theraulaz G (2005) Self-organized digging activity in ant colonies. Behavioral Ecology and Sociobiology 58: 9–17.
- Pratt SC, Sumpter DJT (2006) A tunable algorithm for collective decisionmaking. Proceedings of the National Academy of Sciences of the United States of America 103: 15906–15910.
- Sumpter DJT (2010) Collective Animal Behavior. Princeton NJ: Princeton University Press.
- Gordon DM (2011) The fusion of behavioral ecology and ecology. Behavioral Ecology 22: 225–230.
- Lott DF (1991) Intraspecific variation in the social systems of wild vertebrates: Cambridge University Press.
- Wilson DS, Clark AB, Coleman K, Dearstyne T (1994) Shyness and boldness in humans and other animals. Trends in Ecology & Evolution 9: 442–446.
- Gosling SD (2001) From mice to men: What can we learn about personality from animal research? Psychological Bulletin 127: 45–86.
- Reale D, Reader SM, Sol D, McDougall PT, Dingemanse NJ (2007) Integrating animal temperament within ecology and evolution. Biological Reviews 82: 291– 318.
- Sih A, Bell A, Johnson JC (2004) Behavioral syndromes: an ecological and evolutionary overview. Trends in Ecology & Evolution 19: 372–378.
- Dingemanse NJ, Kazem AJN, Reale D, Wright J (2010) Behavioural reaction norms: animal personality meets individual plasticity. Trends in Ecology & Evolution 25: 81–89.
- Page RE, Erber J, Fondrk MK (1998) The effect of genotype on response thresholds to sucrose and foraging behavior of honey bees (Apis mellifera L.). Journal of Comparative Physiology a-Neuroethology Sensory Neural and Behavioral Physiology 182: 489–500.
- Wray MK, Mattila HR, Seeley TD (2011) Collective personalities in honeybee colonies are linked to colony fitness. Animal Behaviour 81: 559–568.
- Cole BJ, Smith AA, Huber ZJ, Wiernasz DC (2010) The structure of foraging activity in colonies of the harvester ant, *Pogonomyrmex occidentalis*. Behavioral Ecology 21: 337–342.
- Gordon DM (1991) Behavioral flexibility and the foraging ecology of seed-eating ants. American Naturalist 138: 379–411.
- Gordon DM, Guetz A, Greene MJ, Holmes S (2011) Colony variation in the collective regulation of foraging by harvester ants. Behavioral Ecology 22: 429– 435.
- Pinter-Wollman N, Gordon DM, Holmes S (2012) Nest site and weather affect the personality of harvester ant colonies. Behavioral Ecology 23: 1022–1029.
- Crosland MWJ (1990) Variation in ant aggression and kin discrimination ability within and between colonies. Journal of Insect Behavior 3: 359–379.
- Modlmeier AP, Foitzik S (2011) Productivity increases with variation in aggression among group members in *Temnothorax* ants. Behavioral Ecology 22: 1026–1032.

#### **Supporting Information**

**Table S1 Forager removal experiments by colony and year.** Bold indicates colonies for which trials were performed in all 3 years; italics indicates colonies for which trials were performed in 2 years.

(DOCX)

#### Acknowledgements

We thank Ximena Ampuero, Sam Crow, Jordan Haarmsa, James Hickman, Mattias Lanas, Doo Young Lee, LeAnn Howard, Andrew Merrell, Evie Pless, Tom Yue, Uyhun Ung, and Claire Zabel for assistance with field work. We thank Martin Stumpe for developing the image analysis software used to measure foraging rates. Discussion with Balaji Prahabkar contributed greatly to the work. We thank William Flesch, Edith Katsnelson, Andrew Merrell, Lis Nelis, and Zhiyuan Song for comments on the manuscript.

#### **Author Contributions**

Conceived and designed the experiments: DMG. Performed the experiments: DMG KND NPW. Analyzed the data: DMG KND NPW. Contributed reagents/materials/analysis tools: DMG. Wrote the paper: DMG.

- Foitzik S, Backus VL, Trindl A, Herbers JM (2004) Ecology of *Leptothorax* ants: impact of food, nest sites, and social parasites. Behavioral Ecology and Sociobiology 55: 484–493.
- Gordon DM (2002) The regulation of foraging activity in red harvester ant colonies. American Naturalist 159: 509–518.
- Schafer RJ, Holmes S, Gordon DM (2006) Forager activation and food availability in harvester ants. Animal Behaviour 71: 815–822.
- Gordon DM, Holmes S, Nacu S (2008) The short-term regulation of foraging in harvester ants. Behavioral Ecology 19: 217–222.
- Greene MJ, Gordon DM (2003) Cuticular hydrocarbons inform task decisions. Nature 423: 32–32.
- Greene MJ, Pinter-Wollman N, Gordon DM (2013) Interactions with combined chemical cues inform harvester ant foragers' decisions to leave the nest in search of food. PLoS One 8: e52219.
- Beverly BD, McLendon H, Nacu S, Holmes S, Gordon DM (2009) How site fidelity leads to individual differences in the foraging activity of harvester ants. Behavioral Ecology 20: 633–638.
- Lighton JRB, Bartholomew GA (1988) Standard energy-metabolism of a desert harvester ant, *Pogonomymex rugosus* - effects of temperature, body-mass, groupsize, and humidity. Proceedings of the National Academy of Sciences of the United States of America 85: 4765–4769.
- Lighton JRB, Feener DH (1989) Water-loss rate and cuticular permeability in foragers of the desert ant Pogonomyrmex-rugosus. Physiological Zoology 62: 1232–1256.
- Brown MJF, Gordon DM (2000) How resources and encounters affect the distribution of foraging activity in a seed-harvesting ant. Behavioral Ecology and Sociobiology 47: 195–203.
- Azcarate FM, Kovacs E, Peco B (2007) Microclimatic conditions regulate surface activity in harvester ants *Messor barbarus*. Journal of Insect Behavior 20: 315–329.
- Gordon DM, Kulig AW (1996) Founding, foraging and fighting: colony size and the spatial distribution of harvester ant nests. Ecology 77: 2393–2409.
- Gordon DM (1993) The spatial scale of seed collection by harvester ants. Oecologia 95: 479–487.
- Gordon DM (1991) Behavioral flexibility and the foraging ecology of seed-eating ants. American Naturalist 138: 379–411.
- Prabhakar B, Dektar KN, Gordon DM (2012) A Poisson model of the regulation of ant colony foraging activity without spatial information. PLoS Computational Biology 8(8): e1002670.
- Papoulis A (1965) Probability, Random Variables, and Stochastic Processes. New York.: McGraw-Hill.
- Tschinkel WR (1993) Sociometry and sociogenesis of colonies of the fire ant Solenopsis invicta during one annual cycle. Ecological Monographs 63: 425–457.
- Bourke AFG (1999) Colony size, social complexity and reproductive conflict in social insects. Journal of Evolutionary Biology 12: 245–257.
- Thomas ML, Elgar MA (2003) Colony size affects division of labour in the ponerine ant *Rhytidoponera metallica*. Naturwissenschaften 90: 88–92.
- Gordon D (2010) Ant encounters : interaction networks and colony behavior. Princeton, N.J.: Princeton University Press. viii, 167 p. p.
- Greene MJ, Gordon DM (2007) Interaction rate informs harvester ant task decisions. Behavioral Ecology 18: 451–455.

- Yamagata N, Nishino H, Mizunami M (2006) Pheromone-sensitive glomeruli in the primary olfactory centre of ants. Proceedings of the Royal Society B-Biological Sciences 273: 2219–2225.
- Muscedere ML, Johnson N, Gillis BC, Kamhi JF, Traniello JFA (2012) Serotonin modulates worker responsiveness to trail pheromone in the ant Pheidole dentata. Journal of Comparative Physiology a-Neuroethology Sensory Neural and Behavioral Physiology 198: 219–227.
- Dupuy F, Sandoz JC, Giuría M, Josens R (2006) Individual olfactory learning in Camponotus ants. Animal Behaviour 72: 1081–1091.
- 45. Muscedere ML, Traniello JFA (2012) Division of labor in the hyperdiverse ant genus Pheidole is associated with distinct subcaste- and age-related patterns of worker brain organization. PLoS ONE 7: e31618.
- Mailleux AC, Buffin A, Detrain C, Deneubourg JL (2011) Recruitment in starved nests: the role of direct and indirect interactions between scouts and nestmates in the ant Lasius niger. Insectes Sociaux 58: 559–567.
- Burd M, Shiwakoti N, Sarvi M, Rose G (2010) Nest architecture and traffic flow: large potential effects from small structural features. Ecological Entomology 35: 464–468.

- Crist TO, Wiens JA (1994) Scale effects of vegetation on forager movement and seed harvesting by ants. Oikos 69: 37–46.
- Munger JC (1984) Long-term yield from harvester ant colonies implications for horned lizard foraging strategy. Ecology 65: 1077–1086.
- Cassill DL, Tschinkel WR (1995) Allocation of liquid food to larvae via trophallaxis in colonies of the fire ant, *Solenopsis invicta*. Animal Behaviour 50: 801–813.
- Gordon DM (1992) How colony growth affects forager intrusion between neighboring harvester ant colonies. Behavioral Ecology and Sociobiology 31: 417–427.
- Adler FR, Gordon DM (2003) Optimization, conflict, and nonoverlapping foraging ranges in ants. American Naturalist 162: 529–543.
- Ingram KK, Pilko A, Heer J, Gordon DM (2013) Colony life history and lifetime reproductive success of red harvester ant colonies. Journal of Animal Ecology, in press.