# INTERFACE FOCUS

#### royalsocietypublishing.org/journal/rsfs

Research



**Cite this article:** Phillips T, Zhang Y, Petherick A. 2021 A year of living distantly: global trends in the use of stay-at-home orders over the first 12 months of the COVID-19 pandemic. *Interface Focus* **11**: 20210041. https://doi.org/10.1098/rsfs.2021.0041

Accepted: 17 August 2021

One contribution of 19 to a theme issue 'COVID-19: science, history, culture and imagination'.

Subject Areas:

biogeography

#### **Keywords:**

COVID-19, pandemic, policy, lockdown, government, subnational

#### Author for correspondence:

Toby Phillips e-mail: toby.phillips@bsg.ox.ac.uk

# A year of living distantly: global trends in the use of stay-at-home orders over the first 12 months of the COVID-19 pandemic

### Toby Phillips, Yuxi Zhang and Anna Petherick

Blavatnik School of Government, University of Oxford, Oxford, UK

🔟 TP, 0000-0003-2125-1901

During the first year of the COVID-19 pandemic, non-pharmaceutical interventions (NPIs) were the main pillar of defence to protect human society against the virus. While a variety of modelling studies try to quantify the effects of NPIs, this paper investigates when and how national and subnational governments have taken actions. We observe longitudinal changes in the global pattern of policymaking to combat the COVID-19 pandemic, with a particular focus on stay-at-home orders. Drawing on data from the Oxford COVID-19 Government Response Tracker, we show several important trends. First, while national governments exhibited a strong alignment in policy settings initially in March and April 2020, their cross-country policy heterogeneity has grown since May 2020, although countries within global regions continue to display similarities in their approaches. Second, most governments that have implemented multiple stay-at-home orders over the course of the pandemic have become less sensitive to case levels (insofar as they implement subsequent restrictions at progressively higher case levels), apart from a small number of contrast cases which have mostly eliminated domestic community transmission. Third, pandemic policies are increasingly specific to subnational levels, and there is often significant heterogeneity with regard to policy approaches even within the same country.

## 1. Introduction

Global transmission of the SARS-CoV-2 virus was first detected in January 2020, when cases outside of China were reported in France, Japan, Thailand, the USA and several other countries. Since then, over the course of the pandemic, almost every country in the world has experienced one or more waves of epidemic community transmission [1–3]. High levels of COVID-19 cases have threatened to overwhelm healthcare systems in many countries, and in some cases have collapsed them, compounding the infection fatality rate of the virus and causing high excessive mortality [4,5].

In this context, especially in the period prior to national COVID-19 vaccination programmes, governments have relied heavily on non-pharmaceutical interventions (NPIs) to counter virus spread. While the effectiveness of NPIs has been a topic of considerable research effort [6–11], the patterns of their adoption have received somewhat less attention.

Here, we review the global trends in NPI policies to March 2021, the first year of the pandemic. Moving through those first 12 months, we draw out three macro patterns in the enactment of government policies against COVID-19. Focusing first on the period January–April 2020 and the months immediately after, we describe the sudden and widespread initial implementation of NPIs, within which stay-at-home orders—which epitomize the toughest trade-offs that policymakers have had to make between public health and human rights—were usually among the last closure and containment policies to be enacted by governments, even though the overall ramp up of stringency was rapid. We then describe the period of loosening of NPIs

 $\odot$  2021 The Authors. Published by the Royal Society under the terms of the Creative Commons Attribution License http://creativecommons.org/licenses/by/4.0/, which permits unrestricted use, provided the original author and source are credited.

THE ROYAL SOCIETY PUBLISHING

and subsequent reimposition of stringent policies, when substantial global divergence emerged. This divergence was far from random with respect to stay-at-home orders. Indeed, the second macro pattern that we call attention to is that the point when countries reimpose stay-at-home orders correlates with their prior experience of SARS-CoV-2 community transmission. Third, expanding our description of divergence, we show that over time, it has extended within countries as well as between them, as different subnational jurisdictions within a country have, over time, tended to approach the pandemic differently. We also observe that this subnational divergence is not consistent with the logic of the most stringent approach within a country being applied where transmission rates are worst.

### 2. Non-pharmaceutical interventions

At their most severe, the use of NPIs has taken the form of stringent 'lockdown' policies that dramatically restrict the levels of interaction between people in the community, and thus, the opportunities for transmission of the virus. We mostly focus on the varied use of stay-at-home orders as the most extreme form of NPI—literally confining the population to their own homes, usually with limited exceptions for essential excursions outside. We use data from the Oxford COVID-19 Government Response Tracker (OxCGRT) [12], which records daily policy settings for almost every country in the world across 20 NPIs, including stay-at-home orders.

Before exploring the use of stay-at-home orders, it is worth noting that the World Health Organization (WHO) has regularly and frequently cautioned against the long-term use of these measures. From the early days of global transmission, before even the official pandemic declaration on 11 March 2020, the WHO stressed the importance of what has become known as the 'test, trace, isolate' strategy of proactive disease surveillance, contact tracing and effective quarantine of potentially infected people [13,14]. By April 2020, the WHO's COVID-19 strategy declared 'For countries that have introduced widespread physical distancing measures and population-level movement restrictions, there is an urgent need to plan for a phased transition away from such restrictions' [15]. When the WHO published this guidance, almost 70% of countries had compulsory stay-at-home orders or curfews in place.

Thus, in the WHO's eyes, the toughest NPIs are a stop-gap measure in the absence of effective pharmaceutical interventions. Many countries did transition away from such restrictions—at least temporarily—but stay-at-home orders have remained a core feature of the global response. At any point in time between March 2020 and March 2021, over onequarter of countries in the OxCGRT dataset, which covers around 190 countries, have had compulsory stay-at-home orders. And more recently from January to March 2021, this has been around half of all countries at any point, despite the approval of several effective vaccines in most countries.

The rapid development and approval of COVID-19 vaccines have given countries the hope to avoid highly stringent NPIs in the future. However, in all but a few countries, the roll-out of vaccination campaigns in 2021 has been slow. Early vaccine success stories like Israel and the UK have proven hard, at least initially, to replicate in large, developed countries, such as Canada or Australia [16]. For low- and middle-income countries, they also face additional challenges to vaccine roll-out, given their typically weaker public health system infrastructures and a significant shortfall in vaccines allocated through the COVID-19 Vaccine Global Access project (COVAX) [17]. Even in some countries with relatively good vaccine supply, misinformation and low levels of vaccine acceptance may make it difficult to achieve herd immunity [18]. Meanwhile, uncertainty remains as to the effectiveness of approved vaccines against the spread of new variants. NPIs, even including stay-at-home orders, are therefore likely to continue as a core policy options of defence against COVID-19 for the remainder of 2021 and into 2022 [19–21].

# 3. From initial convergence to gradual divergence

#### 3.1. January to April 2020: the early ramp up

During the initial months of the COVID-19 pandemic, countries demonstrated a remarkably similar pattern of policy selection. This similarity is observed in terms of the timing of action, the speed of escalation, the level of strictness they eventually arrived at and the sequencing of policy decisions.

The OxCGRT systematically records government policies across 20 different dimensions, such as school closures, contact tracing, stay-at-home orders and income support. Combinations of policy indicators are also aggregated into several indices between 0 and 100, such as the stringency index, which reflects the overall strength of closure and containment measures [12]. These data show a global inflection point in policy response around the third and fourth weeks of March 2020, just after the WHO pandemic declaration. At the beginning of March 2020, 90% of countries had a stringency index value in the range 0-25. By the end of March, 90% of countries were in the range 45-95. This alignment in enactment of relatively stringent policies occurred regardless of local conditions and transmission rates within countriesmost countries had not recorded a single COVID-related death at this point.

Going beyond the broad convergence in overall policy strength in March and April 2020, we also observe striking similarity in the *sequencing* of individual policies: a country is more likely than not to have started with a public information campaign and some level of international travel controls in their first weeks of responding to COVID-19. Next steps often include establishing testing regimes, and closures of schools and public events. Broad stay-at-home orders, economic support and mask-wearing mandates most often come last in a country's response, some weeks or months after the first policies were implemented [12].

Retrospective studies of this period have generally found that both the overall stringency of NPIs and the speed of implementation contribute to reducing cases and deaths [1,12,22–23]. At the very least, the initial global response managed to steady what was, at that time, a rapidly accelerating pandemic. For the five weeks from 26 February to 1 April 2020, the rate of global transmission increased from 5700 new cases per week, to 479 000 (an exponential growth rate of ×2.4 per week). For the five weeks after 1 April 2020, the world was at a steady plateau of around 500 000–600 000 new cases per week (although these early numbers come with significant uncertainty due to wide

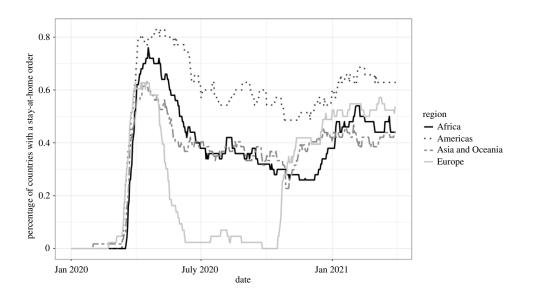


Figure 1. The proportion of countries implementing stay-at-home orders varied significantly between regions over the middle months of 2020. Note: countries are grouped together based on the UN Statistics Division regional groupings.

variation in testing capacity across countries). This steady plateau, however, did not last.

# 3.2. May 2020 onwards: policy roll-back and divergence of national-level responses

After the rapid and globally synchronized increase in policy stringency, many countries started to ease their policy response after April 2020. This coincided with a brief plateau in global pandemic transmission, described above. Indeed, across the three months April, May and June 2020, almost every country—151 of the 186 assessed—had periods of less than 50 reported cases per day. For some countries such as Switzerland, Malaysia and Israel—this was because an initial outbreak was brought under control. But for 72 of these countries—such as Georgia, Uganda and Jordan they still had not recorded a domestic outbreak above 50 cases per day by June 2020, and chose to ease their precautionary policies implemented during the global convergence in March and April.

Unlike the mid-March alignment in stringent policy settings, countries loosened their policies at different times. We observe a general divergence in the OxCGRT data as each country determined its own approach. At the beginning of April 2020, the distribution of countries' stringency index levels had an interquartile range of 17 points (on the index's 100-point scale). By mid-June, the interquartile spread between countries had widened to 30 points, which persisted for many months. This divergence in countrylevel NPI responses coincided with the end of the shortlived plateau in COVID-19 case numbers. Into mid-June 2020, there were 1 million new cases per week, and this had risen to 4 million per week by November 2020.

As countries started diverging in their responses and (generally) loosening their policies from April 2020 onwards, we continue to observe similarity in how policies are sequenced. Social restrictions and closures are the first to be removed, whereas public health policies (such as contact tracing or mask-wearing) and economic support measures are much stickier: they persisted for long periods without removal [12].

### 3.3. Regional patterns emerge

In addition to these similarities in the sequencing of individual policies, we observe regional patterns in countries' tendency to have the harshest closure and containment policies in place. Looking further into the use of stay-at-home orders helps illustrate the ways in which different approaches were dominant in different regions.

The OxCGRT dataset records stay-at-home orders on a four-level ordinal scale from 0 to 3 indicating the strictness of the policy, from which we use levels 2 and 3 (indicating a *required* as opposed to a *recommended* policy). Additionally, the dataset includes a second binary variable to reflect whether stay-at-home orders apply country-wide or only in a targeted geographical region. For the purposes of the analysis in this section, we look simply at whether there is a compulsory stay-at-home order or curfew (with or without exemptions) in place anywhere in the country. This allows useful analysis, but we acknowledge the limitations of such an expansive definition: when we discuss 'stay-at-home' orders, this broad category includes the reported militarized lockdown and arbitrary arrests in Rwanda, to a night-time curfew (18.00–6.00) in Zimbabwe [24,25].

By the end of April 2020, a majority of countries in all regions had implemented stay-at-home orders, as seen in figure 1. As the year progressed, moving into the Northern Hemisphere summer, many countries began to remove their stay-at-home orders. News reporting from this period suggests that this easing was partly due to epidemiological success [26], but for many temperate Northern Hemisphere countries, also due to expectations about the seasonal nature of the virus, and a hypothesis that it would be less infectious in warmer climates [27]. If the initial March and April response was one of the countries looking globally and jumping on the bandwagon, the later use of stay-at-home exhibits more regional tendencies.

As figure 1 shows, the initial release of nationwide stayat-home orders was most pronounced in European countries, where the proportion of countries with a stay-at-home order in place fell from over 60% (N = 43) in April to 5% (2 countries) in mid-June–July, and briefly hit 0 in early October. This occurred alongside a broader 're-open EU' initiative the

European Commission launched at the beginning of June 2020 [28,29]. For comparison, stay-at-home orders remained in place in over 30% of countries in Asia and Africa in the period July–October and in around 60% of countries across the Americas. The European summertime avoidance of stay-at-home orders did not last, however: during the last 15 days of October 2020, a dozen countries across Europe implemented stay-at-home orders as case rates within the region began to rise in the lead-up to their winter, bringing the use of restrictions across the region more in line with the rest of the world (figure 1) [30].

In some Latin American countries, we observed a different trend. Here, the stay-at-home orders took on a unique flavour: cyclical exemptions. During their most stringent lockdowns, Panama, Colombia and Peru introduced a gender-based rotation system whereby only women were allowed out on certain days of the week and only men on the other days. In Bolivia and Honduras, exemptions to leave the house were granted on different days of the week based on identity card numbers, whereas in Ecuador, Costa Rica and Paraguay, it was based on vehicle licence plate numbers [31-33]. These types of policies are not entirely new: cities such as Ulaanbaatar, Paris, Beijing and many Latin American cities have addressed air pollution by only allowing certain licence plate numbers to drive on certain days [34,35]. However, the widespread application to manage COVID-19 stay-at-home orders is a regional phenomenon largely unique to Latin America.

# 4. Countries' threshold for imposing harsh lockdown policies changes over time

Taking forward our exploration of stay-at-home orders, we identify a global pattern in decision-makers' apparent sensitivity to case numbers over time across multiple outbreaks or waves of transmission. In this analysis, we treat confirmed, daily, new COVID-19 cases as a salient signal to policymakers about current epidemiological risk. We look at the subset of countries that implemented more than one stay-at-home orders over the period January 2020–March 2021. For most countries, we find that subsequent lockdowns after their first stay-at-home order were enacted at much higher case levels than the first stay-at-home order.

Researchers and modellers have proposed theoretical reasons why it might be advantageous to delay the imposition of stringent lockdown measures and allow a virus to spread: either to learn more about a novel virus [36] or to split an inevitable large peak of hospitalizations into two smaller peaks [37]. But we have not observed decisionmakers deliberately pursuing either of these theoretical strategies. Policymakers themselves have proposed delaying or minimizing strict lockdowns because of concerns about behavioural fatigue, low compliance, economic impacts or human rights [38-40]. For example, in mid-September 2020, Prime Minister Boris Johnson warned the second lockdown in the UK would be 'disastrous' for the economy and had committed to doing 'everything in our power' to prevent it [41,42]. Health system capacity and elasticity have also been cited by policymakers when justifying the timing of subsequent stay-at-home policies [43,44].

Our analysis of the OxCGRT data is consistent with a 'desensitization' to case numbers, or perhaps increasing

concern for the economic impacts of lockdown relative to epidemiological concerns: as the pandemic continues to progress it takes a higher level of COVID-19 cases to elicit a similar response from national policymakers (in most contexts). For example, the first stay-at-home order in the Philippines was implemented on 15 March 2020 when the country recorded 19 cases per day. The second was in June at around 560 confirmed cases per day. The third was in October at around 2500 known cases per day. Similar patterns exist in most countries, from the UK to Lebanon.

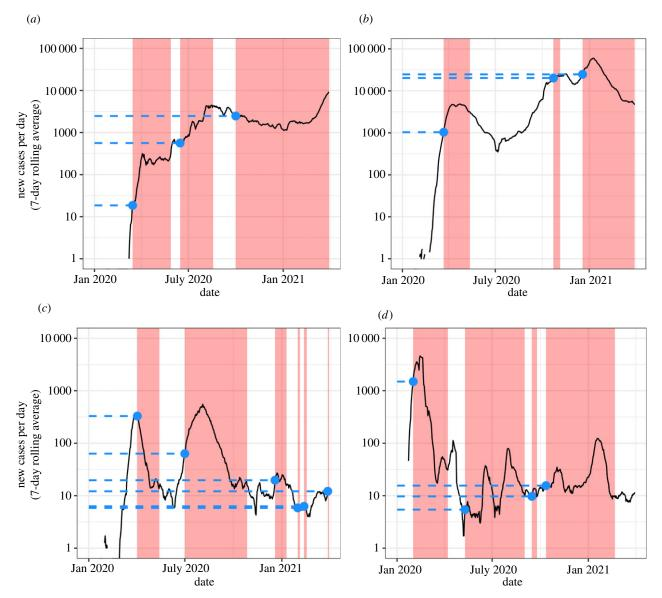
A small number of countries exhibit the reverse tendency: implementing stay-at-home policies at progressively earlier points in subsequent waves of transmission. For instance, Australia implemented its first stay-at-home order when it had around 330 confirmed cases per day. After dramatically reducing transmission, Australia subsequently reimposed stay-at-home orders when transmission reached 60, 19 and 5 recorded cases per day. Figure 2 shows these patterns for four countries, where figure 2a,b demonstrates the dominant tendency of most countries, while figure 2c,d provides two examples of the reverse tendency.

In figure 3, we generalize this analysis across all countries, showing how many confirmed cases there were at the point of implementation of a new stay-at-home order. This is normalized relative to the number of daily cases when each country implemented their very first stay-at-home order. In other words, the first dot for each country is always at a 'relative cases' value of 1, and subsequent dots represent the enactment of subsequent stay-at-home orders. Thus, a country with a trajectory rising above 1 has implemented stay-at-home orders at progressively higher daily case levels (or it has become 'less sensitive' to case numbers over time), and one with a trajectory dropping below 1 has become more sensitive.

Figure 3*a* includes countries with moderate or high daily transmission (averaging more than 100 confirmed cases per day from April 2020 to March 2021). In this panel, we see the general pattern where subsequent stay-at-home orders were imposed at higher case numbers than the first stay-at-home order. Notably, the countries that have exhibited the reverse tendency are almost exclusively nations that have very little transmission since April 2020—identified in figure 3*b* as countries that have averaged 100 confirmed cases or fewer per day since April 2020.

The countries exhibiting this apparent high sensitivity (implementing stay-at-home orders at progressively lower case levels) include countries that seem to have had the most success implementing the WHO's recommended 'test, trace, isolate' approach. For example, in the first months of 2021, Australia had several stay-at-home orders that lasted a short period of time (less than a week), for the purpose of contact tracing and isolating a new cluster [45]. These stayat-home orders were imposed after a very small number of cases, usually less than 10. Once all contacts of the cluster were quarantined, the stay-at-home orders were lifted.

In general, these countries and regions that exhibit hypersensitivity have very high levels of testing and surveillance for COVID-19 outbreaks. Australia, Vietnam and New Zealand detect one positive COVID-19 case for every 500–1000 tests they perform, some of the lowest positivity rates in the world. This compares to about 1 in every 5–10 tests for Colombia, Mozambique and Indonesia, and 1 in every 10–50 for the USA, Nigeria, India and the UK. Of course, it takes many more tests and resources to achieve a low positivity rate in a country



**Figure 2.** Reported case levels at the point of implementing stay-at-home orders in four countries. Note: the shaded red area represents a period during which there was a stay-at-home order or curfew in effect at some place in the country. The dots mark the number of new cases per day at the point when each successive stay-at-home order was implemented. (*a*) Philippines, (*b*) UK, (*c*) Australia and (*d*) China.

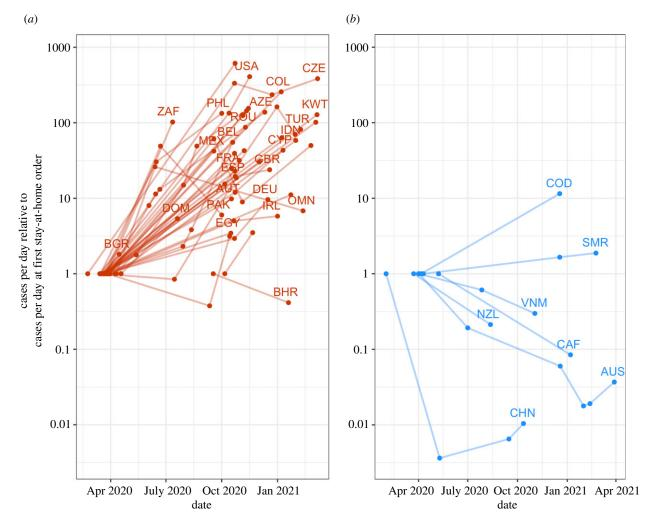
with ongoing community transmission, as the numerator (the number of confirmed, positive cases) is higher.

# 5. Policymaking moves to more granular subnational levels

The global divergence in national-level policies has been accompanied by a parallel trend of within-country variation. In some cases—such as Switzerland—the decisions behind this subnational divergence are taking place in many different independent government units, as per the federal nature of the Swiss constitution, which vests significant authority in the subnational cantons [46]. In other cases—such as Vietnam—subnational divergence has been attributed to geographically targeted policymaking from a central government [47]. In April and May 2020, almost two-thirds of all countries had a stay-at-home order in place, and around 80% of those applied the policy across the entire country. By July, fewer countries had stay-at-home orders (around onethird of all countries) and these policies were more likely to have been localized: only 40% were applied country-wide, and in stay-at-home orders in the remaining 60% of countries were targeted to specific geographical locations.

The extent of geographical targeting has, at times, been quite striking. We explore this using data from several countries for which the OxCGRT publishes subnational data: the USA, Brazil and Canada. In April 2020, 41 US states had a stay-athome order in place—an almost completely nationwide response. By July, this had fallen to four US states, and thereafter, the country has never recorded more than one-quarter of states implementing stay-at-home orders simultaneously. Brazil's stay-at-home orders initially peaked in May 2020, when half its states (13 out of 27) had stay-at-home measures in place. For the rest of 2020, Brazil only had 5–8 states with simultaneous stay-at-home orders, but in March 2021, this rose to over 21 states. There are similar patterns in these countries for other policies like business closures.

On the surface, high levels of subnational variation might be expected. If subnational governments used consistent risk frameworks and decision rules—imposing stringent policies only in the areas most at risk—then perhaps only a few jurisdictions



**Figure 3.** Countries implement stay-at-home orders at different levels of daily confirmed COVID-19 cases as the pandemic progresses. Note: each country is represented by a line connecting multiple dots, where each dot is the beginning of a new stay-at-home order. The position on the *y*-axis is the number of confirmed cases per day relative to the number of cases per day when that country implemented their first stay-at-home order. (*a*) Countries that have averaged more than 100 new cases reported per day since April 2020; (*b*) countries that have averaged 100 cases or fewer per day. Countries are only included if they implemented more than one stay-at-home order and had local community transmission (greater than 10 new cases per day) when they first implemented a stay-at-home order.

at any given time would have an outbreak that warrants a stayat-home order or business closures. Results from pandemic models suggest that an agreed approach between subnational jurisdictions with sufficient policy coordination can be as effective as a nationally coordinated policy [48].

However, closer examination of the data supports widespread media reports from the aforementioned countries, suggesting that subnational policymaking has not always been driven by consistent decision frameworks [49-52]. While there appears to be a loose relationship between disease transmission and policy stringency, it is-concerningly-quite uncommon for the strictest policy in a country to be in the place with the worst outbreak. At the time of writing, there are over 450 days of policy data reported in the OxCGRT dataset (from January 2020 to March 2021). Yet, there have only been 6 recorded days where the US state with the highest rates of COVID-19 transmission also had the most stringent policies in the country (as measured by the OxCGRT stringency index), and only 13 days where the Brazilian state with the most severe outbreak had the most stringent policies. Subnational decision-making is clearly influenced by factors other than local epidemiological conditions in each state, and other researchers have begun considering factors such as political and ideological alignment of governments [53], electoral timings [54], the level of misinformation in the media [55], perceived seriousness of the pandemic and the level of institutional trust [56], and local state capacities [57].

### 6. Conclusion

COVID-19 is an era-defining, global event, for which governments have responded by enacting extraordinary policies. We have identified three broad trends in their use of NPIs during the first year of this pandemic. First, following an initial, rapid convergence in bringing in closure and containment policies for the first time, we observe gradual global divergency in stringency, with regional similarities in the maintenance of stay-at-home orders. Second, focusing on stay-at-home orders, perhaps the toughest of all NPIs for individuals to observe over time, we identify a distinction in the apparent sensitivity of countries to reintroduce these measures, with one group of countries (that had previously beaten community transmission) readily reintroducing stavat-home orders at low case levels, while most other countries (with higher historical case rates) tended to hold back. Third, we note the growth of within-country policy divergence over time, and the infrequent association between subnational policy strength and the relative size of local outbreaks.

Our analyses allow us to describe patterns in policies enacted, but not to causally explain the rationale of decisionmaking. To be sure, one can imagine that during the first months of the pandemic, without clear scientific advice, a precautionary approach would have led to the high levels of stringency that we observe almost universally. The regional trends in stay-at-home orders, during a period of broader, global policy divergence, may have their origins in betweencountry policy learning, seasonal climatic factors, cultural views around public equity (or societal acceptance in the trading off of certain human rights against others) [58] or indeed in differing regional levels of resources for providing economic support. Similarly, although it is tempting to read path dependency into the readiness of countries to reimpose stay-at-home policies, as fits the observed pattern, we are unable to pin down a causal explanation.

This exposes a rich research agenda to elucidate the decision-making processes and logics behind the scenes, and to further explore the role of path dependency in COVID-19 pandemic policymaking. There is a litany of questions within such a research agenda. For example, to the extent that pandemic management (and crisis management in general) exhibits path dependency based on early decisions, can we identify where the critical juncture, or junctures, occurred?

Moreover, how might countries (or subnational jurisdictions) change paths afterwards?

Looking ahead from the time of writing—a little beyond the 1-year mark of the pandemic—another variable has entered the scene. The rates and efficacy of massive vaccination campaigns will no doubt play an important factor in the use of NPIs going forward. Seeking to make sense of tendencies in NPI adoption while vaccination programmes spread gradually, unequally and inconsistently around the world could greatly assist policymakers in making better decisions to overcome this pandemic, and in managing of other global crises in the future.

Data accessibility. The data used are from the publicly available Oxford COVID-19 Government Response Tracker which can be accessed at https://github.com/OxCGRT/covid-policy-tracker. An R script to produce the charts in this paper can be found here: https://github.com/OxCGRT/covid-policy-publications/blob/main/stay-at-home% 20orders/PHILLIPS%20covid%20stay-at-home.R.

The data are provided in electronic supplementary material [59]. Authors' contributions. T.P. led the conceptualization, data curation, formal analysis, visualization, and writing. Y.Z. contributed to original writing and critical reviewing, as well as investigation. A.P. contributed to the conceptualization and provided critical comments and revisions to the manuscript.

Competing interests. We declare we have no competing interests. Funding. We received no funding for this study.

## References

- Hale T *et al.* 2021 Government responses and COVID-19 deaths: global evidence across multiple pandemic waves. *PLoS ONE* **16**, e0253116. (doi:10. 1371/journal.pone.0253116)
- Ge Y *et al.* 2021 Effects of worldwide interventions and vaccination on COVID-19 between waves and countries. *MedRxiv.* (doi:10.1101/2021.03.31. 21254702)
- Ioannidis JPA, Axfors C, Contopoulos-Ioannidis DG. 2021 Second versus first wave of COVID-19 deaths: shifts in age distribution and in nursing home fatalities. *Environ. Res.* **195**, 110856. (doi:10.1016/j. envres.2021.110856)
- Kontis V et al. 2020 Magnitude, demographics and dynamics of the effect of the first wave of the COVID-19 pandemic on all-cause mortality in 21 industrialized countries. *Nat. Med.* 26, 1919–1928. (doi:10.1038/s41591-020-1112-0)
- Mendoza EG, Rojas EI, Tesar LL, Zhang J. 2020 A macroeconomic model of healthcare saturation, inequality and the output-pandemia tradeoff. NBER Working Papers. 28247. (doi:10. 3386/w28247)
- Flaxman S *et al.* 2020 Estimating the effects of nonpharmaceutical interventions on COVID-19 in Europe. *Nature* 584, 257–261. (doi:10.1038/s41586-020-2405-7)
- Haug N *et al.* 2020 Ranking the effectiveness of worldwide COVID-19 government interventions. *Nat. Hum. Behav.* 4, 1303–1312. (doi:10.1038/s41562-020-01009-0)
- Askitas N, Tatsiramos K, Verheyden B. 2021 Estimating worldwide effects of non-pharmaceutical interventions on COVID-19 incidence and population

mobility patterns using a multiple-event study. *Sci. Rep.* **11**, 1972. (doi:10.1038/s41598-021-81442-x)

- Tian L et al. 2021 Harnessing peak transmission around symptom onset for non-pharmaceutical intervention and containment of the COVID-19 pandemic. Nat. Commun. 12, 1147. (doi:10.1038/ s41467-021-21385-z)
- Oruc BE, Baxter A, Keskinocak P, Asplund J, Serban N. 2021 Homebound by COVID19: the benefits and consequences of non-pharmaceutical intervention strategies. *BMC Public Health* **21**, 655. (doi:10.1186/ s12889-021-10725-9)
- Bo Y et al. 2021 Effectiveness of non-pharmaceutical interventions on COVID-19 transmission in 190 countries from 23 January to 13 April 2020. *Int. J. Infect. Dis.* **102**, 247–253. (doi:10.1016/j.ijid. 2020.10.066)
- Hale T *et al.* 2021 A global panel database of pandemic policies (Oxford COVID-19 Government Response Tracker). *Nat. Hum. Behav.* 5, 529–538. (doi:10.1038/s41562-021-01079-8)
- World Health Organization. 2020 Preparing for large-scale community transmission of COVID-19. *WHO Website*. See https://www.who.int/ publications/i/item/preparing-for-large-scalecommunity-transmission-of-covid-19 (accessed 10 May 2021).
- World Health Organization. 2020 Responding to community spread of COVID-19. WHO Website. See https://www.who.int/publications/i/item/ responding-to-community-spread-of-covid-19 (accessed 12 May 2021).

- World Health Organization. 2020 COVID-19 strategy update. WHO Website. See https://www.who.int/ publications/m/item/covid-19-strategy-update (accessed 10 May 2021).
- Marchildon GP. 2021 The rollout of the COVID-19 vaccination: what can Canada learn from Israel? *Isr. J. Health Policy Res.* **10**, 12. (doi:10.1186/ s13584-021-00449-x)
- Wouters OJ, Shadlen KC, Salcher-Konrad M, Pollard AJ, Larson HJ, Teerawattananon Y, Jit M. 2021 Challenges in ensuring global access to COVID-19 vaccines: production, affordability, allocation, and deployment. *Lancet* **397**, 1023–1034. (doi:10.1016/ S0140-6736(21)00306-8)
- Loomba S, de Figueiredo A, Piatek SJ, de Graaf K, Larson HJ. 2021 Measuring the impact of COVID-19 vaccine misinformation on vaccination intent in the UK and USA. *Nat. Hum. Behav.* 5, 337–348. (doi:10. 1038/s41562-021-01056-1)
- Gozzi N, Bajardi P, Perra N. 2021 The importance of non-pharmaceutical interventions during the COVID-19 vaccine rollout. *medRxiv*. (doi:10.1101/ 2021.01.09.21249480)
- Moore S, Hill EM, Tildesley MJ, Dyson L, Keeling MJ. 2021 Vaccination and non-pharmaceutical interventions for COVID-19: a mathematical modelling study. *Lancet Infect. Dis.* 21, 793–802. (doi:10.1016/S1473-3099(21)00143-2)
- Gumel AB, Iboi EA, Ngonghala CN, Ngwa GA. 2021 Towards achieving a vaccine-derived herd immunity threshold for COVID-19 in the US. *medRxiv*. (doi:10. 1101/2020.12.11.20247916)
- 22. Caselli F, Grigoli F, Lian W, Sandri D. 2020 Protecting lives and livelihoods with early and tight

lockdowns. *IMF Working Papers*. Published online 8 November 2020. See https://www.imf.org/en/ Publications/WP/Issues/2020/11/08/Protecting-Lives-and-Livelihoods-with-Early-and-Tight-Lockdowns-49866.

- Hosny A. 2021 The sooner (and the smarter), the better: COVID-19 containment measures and fiscal responses. *Covid Economics*. Published online 23 March 2021. See https://rule.asia/5d41145d4818 0046121b0109160105160f000719184a48081f0c1 25d3603134705360a0e1c1a010c4d12445a4f0211 0a.pdf#page=142.
- Human Rights Watch. 2020 Rwanda: lockdown arrests, abuses surge—end media crackdown, Mass Arbitrary Arrests. *Human Rights Watch Website*. 24 April 2020. See https://www.hrw.org/news/2020/ 04/24/rwanda-lockdown-arrests-abuses-surge25 (accessed 15 July 2021).
- 25. Al Jazeera News Agencies. 2020 Zimbabwe imposes curfew after spike in coronavirus infections starting Wednesday, non-working people to stay home and 12-hour curfew to come into effect following rise in cases. *Al Jazeera Website*. 22 July 2020. See https://www.aljazeera.com/news/2020/7/ 22/zimbabwe-imposes-curfew-after-spike-incoronavirus-infections (accessed 12 July 2021).
- 26. Beaubien D. 2020 Some countries have brought new cases down to nearly zero. How did they do it? *National Public Radio website.* 27 May 2020. See https://www.npr.org/sections/goatsandsoda/2020/ 05/23/861577367/messaging-from-leaders-whohave-tamed-their-countrys-coronavirus-outbreaks (accessed 10 July 2021).
- Carlson CJ, Gomez ACR, Bansal S, Ryan SJ.
  2020 Misconceptions about weather and seasonality must not misguide COVID-19 response. *Nat. Commun.* **11**, 4312. (doi:10.1038/s41467-020-18150-z)
- Council of the European Union. 2020 Council recommendation on the temporary restriction on non-essential travel into the EU and the possible lifting of such restriction. *European Commission Website*. Published online 30 June, 2020. See https://data.consilium.europa.eu/doc/document/ST-9208-2020-INIT/en/pdf.
- Council of the European Union. 2020 Joint European Roadmap towards lifting COVID-19 containment measures. *European Commission Website*. Published online 16 June 2020. See https://ec.europa.eu/info/ sites/info/files/communication\_-\_a\_european\_ roadmap\_to\_lifting\_coronavirus\_containment\_ measures\_0.pdf.
- Warren GW, Lofstedt R, Wardman JK. 2021 COVID-19: the winter lockdown strategy in five European nations. *J. Risk Res.* 24, 267–293. (doi:10.1080/ 13669877.2021.1891802)
- Pescarini JM, Silveira IH, Souza-Filho JA, Aquino R, Barreto ML, Aquino EM. 2020 Covid-19 in Latin America countries: course of the pandemic and the different responses towards control. *Research Square*. (doi:10.21203/rs.3.rs-56504/v1)
- 32. Woskie L, Wenham C. 2021 Do men and women 'lockdown' differently? Examining Panama's

Covid-19 sex-segregated social distancing policy. *Fem. Econ.* **27**, 327–344. (doi:10.1080/13545701. 2020.1867761)

- Clarke P, Roope L, Barnett A, Adler A. 2020 An exit strategy for relaxing physical distancing measures to prevent the spread of SARS-CoV-2. *BMJ*. Published online 5 May 2020. See https://blogs.bmj.com/bmj/ 2020/05/05/an-exit-strategy-for-relaxing-physicaldistancing-measures-to-prevent-the-spread-of-sarscov-2/.
- 34. Mathiesen K. 2014 Why licence plate bans don't cut smog—car bans such as the one earlier this week in Paris can even make air pollution worse in the long term, analysis shows. *The Guardian*, 20 March 2014. See https://www. theguardian.com/cities/2014/mar/20/licence-platedriving-bans-paris-ineffective-air-pollution (accessed 10 July 2021).
- Odontuya A. 2016 Common traffic rules of UB. Go Go Mongolia website. 20 April 2016. See https:// mongolia.gogo.mn/r/152456 (accessed 12 July 2021).
- Bandyopadhyay S, Chatterjee K, Das K, Roy J. 2021 Learning versus habit formation: optimal timing of lockdown for disease containment. *J. Math. Econ.* **93**, 102452. (doi:10.1016/j.jmateco. 2020.11.008)
- Oraby T, Tyshenko MG, Maldonado JC. 2021 Modeling the effect of lockdown timing as a COVID-19 control measure in countries with differing social contacts. *Sci. Rep.* **11**, 3354. (doi:10.1038/s41598-021-82873-2)
- Mahase E. 2020 Covid-19: was the decision to delay the UK's lockdown over fears of 'behavioural fatigue' based on evidence? *BMJ* 370, m3166. (doi:10.1136/bmj.m3166)
- Wood V. 2020 Government delayed lockdown over fears of 'behavioural fatigue'—but their own scientists don't agree it exists. *Independent*, 30 July 2020. See https://www.independent.co.uk/news/uk/ home-news/coronavirus-behavioural-fatigue-uklockdown-delay-science-chris-witty-robert-westa9644971.html (accessed 10 July 2021).
- 40. UK House of Commons House of Lords Joint Committee on Human Rights. 2021 The Government response to covid-19: freedom of assembly and the right to protest—Thirteenth Report of Session 2019–21. HC 1328; HL Paper 252. Published 19 March 2021. See https://committees.parliament.uk/ publications/5153/documents/50935/default/ (accessed 15 July 2021).
- Yorke H. 2020 Second lockdown would be 'disastrous' for economy, Boris Johnson warns— Prime Minister says reimposing nationwide restrictions would be 'completely wrong for this country'. *The Telegraph*, 16 September 2020. See https://www.telegraph.co.uk/politics/2020/09/16/ second-lockdown-would-disastrous-economy-borisjohnson-warns/ (accessed 10 July 2021).
- BBC News. 2020 Coronavirus: second national lockdown would be 'disastrous', PM says.
   September 2020. See https://www.bbc.co.uk/ news/uk-54182368 (accessed 10 July 2021).

- BBC News. 2020 Covid-19: PM announces four-week England lockdown. 31 October 2020. See https:// www.bbc.co.uk/news/uk-54763956 (accessed 10 July 2021).
- DW News. 2020 Coronavirus: Angela Merkel defends lockdown, warns of 'difficult winter' in Germany.
   October 2020. See https://www.dw.com/en/ coronavirus-angela-merkel-defends-lockdownwarns-of-difficult-winter-in-germany/a-55430787 (accessed 10 July 2021).
- Jose R. 2021 Australia's third-largest city to enter three-day COVID-19 lockdown. *Reuters*. 29 March 2021. See https://www.reuters.com/article/ushealth-coronavirus-australia-lockdownidUSKBN2BL00N (accessed 10 April 2021).
- Buthe T, Barceló J, Cheng C, Ganga P, Messerschmidt L, Hartnett AS, Kubinec R. 2020 Patterns of policy responses to the COVID-19 pandemic in federal vs. unitary European democracies. SSRN. (doi:10.2139/ssrn.3692035)
- Nguyen QV, Cao DA, Nghiem SH. 2021 The spread of COVID-19 and policy responses in Vietnam: an overview. *Int. J. Infect. Dis.* **103**, 157–161. (doi:10. 1016/j.ijid.2020.11.154)
- Iverson T, Barbier E. 2021 National and subnational social distancing responses to COVID-19. *CESifo Working Paper*. 8452. See https://www. econstor.eu/bitstream/10419/223524/1/cesifo1\_ wp8452.pdf.
- 49. Tylor L. 2021 After coronavirus chaos, Manaus was thought to be the first city to reach herd immunity. Then a second wave hit. *ABC News Australia*. Updated 2 March 2021. See https://www.abc.net. au/news/2021-03-01/inside-manaus-brazilcoronavirus-crisis-second-wave/13183706. (accessed 12 July 2021).
- Malta M, Vettore MV, da Silva CMFP, Silva AB, Strathdee SA. 2021 Political neglect of COVID-19 and the public health consequences in Brazil: the high costs of science denial. *EClinicalMedicine* **35**, 100878. (doi:10.1016/j.eclinm. 2021.100878)
- Post LA *et al.* 2020 Dynamic metrics for public health surveillance are imperative to gain control of the COVID-19 pandemic in America: longitudinal trend analysis. *J. Med. Internet Res.* 22, e24286. (doi:10.2196/24286)
- Gordon SH, Huberfeld N, Jones DK. 2020 What federalism means for the US response to coronavirus disease 2019. *JAMA* 1, e200510. (doi:10. 1001/jamahealthforum.2020.0510)
- Brandtner C, Bettencourt LM, Berman MG, Stier AJ. 2021 Creatures of the state? Metropolitan counties compensated for state inaction in initial US response to COVID-19 pandemic. *PLoS ONE* 16, e0246249. (doi:10.1371/ journal.pone.0246249)
- Karch A. 2021 Filling a vacuum: subnational governance amid national government inaction. *State Local Govern. Rev.* 52, 232–240. (doi:10.1177/ 0160323X21999585)
- 55. Chen E, Chang H, Rao A, Lerman K, Cowan G, Ferrara E. 2021 COVID-19 misinformation and the

2020 US presidential election. *The Harvard Kennedy School Misinformation Review*. See https:// misinforeview.hks.harvard.edu/article/covid-19misinformation-and-the-2020-u-s-presidentialelection/.

56. Adeel AB *et al.* 2020 COVID-19 policy response and the rise of the sub-national governments. *Can.* 

*Public Policy.* **46**, 565–584. (doi:10.3138/cpp. 2020-101)

- Bello-Gomez RA, Sanabria-Pulido P. 2021 The costs and benefits of duality: Colombia's decentralization and the response to the COVID-19 pandemic. *Rev. de Adm. Pública* 55, 165–179. (doi:10.1590/0034-761220200567)
- Smet S. 2013 Conflicts between absolute rights: a reply to Steven Greer. *Hum. Rights Law Rev.* 13, 469–498. (doi:10.1093/hrlr/ngt020)
- Phillips T, Zhang Y, Petherick A. 2021 A year of living distantly: global trends in the use of stay-athome orders over the first 12 months of the COVID-19 pandemic. Figshare.