# Epidemiology and Psychiatric Sciences

cambridge.org/eps

# **Original Article**

**Cite this article:** Wettstein A *et al* (2022). The effect of the COVID-19 lockdown on mental health care use in South Africa: an interrupted time-series analysis. *Epidemiology and Psychiatric Sciences* **31**, e43, 1–9. https://doi.org/10.1017/S2045796022000270

Received: 1 November 2021 Revised: 22 April 2022 Accepted: 17 May 2022

### Key words:

Alcohol abuse; health service research; psychiatric hospital; psychiatric services

Author for correspondence: Andreas D. Haas, E-mail: andreas.haas@ispm.unibe.ch

© The Author(s), 2022. Published by Cambridge University Press. This is an Open Access article, distributed under the terms of the Creative Commons Attribution-NonCommercial-ShareAlike licence (http:// creativecommons.org/licenses/by-nc-sa/4.0), which permits non-commercial re-use, distribution, and reproduction in any medium, provided the same Creative Commons licence is used to distribute the re-used or adapted article and the original article is properly cited. The written permission of Cambridge University Press must be obtained prior to any commercial use.



# The effect of the COVID-19 lockdown on mental health care use in South Africa: an interrupted time-series analysis

Anja Wettstein<sup>1,2</sup>, Mpho Tlali<sup>3</sup>, John A. Joska<sup>4</sup>, Morna Cornell<sup>3</sup>, Veronika W. Skrivankova<sup>1</sup>, Soraya Seedat<sup>5</sup>, Johannes P. Mouton<sup>3,6</sup>, Leigh L. van den Heuvel<sup>5</sup>, Nicola Maxwell<sup>3</sup>, Mary-Ann Davies<sup>3</sup>, Gary Maartens<sup>6</sup>, Matthias Egger<sup>1,3,7</sup> and Andreas D. Haas<sup>1</sup>

<sup>1</sup>Institute of Social and Preventive Medicine, University of Bern, Bern, Switzerland; <sup>2</sup>Graduate School for Health Sciences, University of Bern, Bern, Switzerland; <sup>3</sup>Centre for Infectious Disease Epidemiology and Research, School of Public Health & Family Medicine, University of Cape Town, Cape Town, South Africa; <sup>4</sup>HIV Mental Health Research Unit, Department of Psychiatry and Mental Health, Neuroscience Institute, University of Cape Town, Cape Town, South Africa; <sup>5</sup>South African Medical Research Council / Stellenbosch University Genomics of Brain Disorders Research Unit, Faculty of Medicine & Health Sciences, Stellenbosch University, Cape Town, South Africa; <sup>6</sup>Division of Clinical Pharmacology, Department of Medicine, University of Cape Town, Cape Town, Cape Town, South Africa and <sup>7</sup>Population Health Sciences, Bristol Medical School, University of Bristol, UK

# Abstract

**Aims.** The coronavirus disease 2019 (COVID-19) pandemic and ensuing restrictions have negatively affected the mental health and well-being of the general population, and there is increasing evidence suggesting that lockdowns have led to a disruption of health services. In March 2020, South Africa introduced a lockdown in response to the COVID-19 pandemic, entailing the suspension of all non-essential activities and a complete ban of tobacco and alcohol sales. We studied the effect of the lockdown on mental health care utilisation rates in private-sector care in South Africa.

**Methods.** We conducted an interrupted time-series analysis using insurance claims from 1 January 2017 to 1 June 2020 of beneficiaries 18 years or older from a large private sector medical insurance scheme. We calculated weekly outpatient consultation and hospital admission rates for organic mental disorders, substance use disorders, serious mental disorders, depression, anxiety, other mental disorders, any mental disorder and alcohol withdrawal syndrome. We calculated adjusted odds ratios (OR) for the effect of the lockdown on weekly outpatient consultation and hospital admission rates and the weekly change in rates during the lockdown until 1 June 2020.

**Results.** 710 367 persons were followed up for a median of 153 weeks. Hospital admission rates (OR 0.38; 95% confidence interval (CI) 0.33–0.44) and outpatient consultation rates (OR 0.74; 95% CI 0.63–0.87) for any mental disorder decreased substantially after the introduction of the lockdown and did not recover to pre-lockdown levels by 1 June 2020. Health care utilisation rates for alcohol withdrawal syndrome doubled after the introduction of the lockdown, but the statistical uncertainty around the estimates was large (OR 2.24; 95% CI 0.69–7.24).

**Conclusions.** Mental health care utilisation rates for inpatient and outpatient services decreased substantially after the introduction of the lockdown. Hospital admissions and outpatient consultations for alcohol withdrawal syndrome increased after the introduction of the lockdown, but statistical uncertainty precludes strong conclusions about a potential unintended effect of the alcohol sales ban. Governments should integrate strategies for ensuring access and continuity of essential mental health services during lockdowns in pandemic preparedness planning.

# Introduction

On 5 March 2020, South Africa reported its first coronavirus disease 2019 (COVID-19) case, which was followed by the detection of clusters of cases and high rates of community transmission (Moonasar *et al.*, 2021). In response to the pandemic, South Africa introduced a stringent set of restrictions, called (level 5) 'lockdown' on 27 March 2020, entailing the suspension of all non-essential activities and a complete ban of tobacco and alcohol sales. On 1 May 2020, restrictions were eased to level 4, allowing people to buy more than essential goods, have food delivered, and exercise outside for a brief period. With the move to level 3 on 1 June 2020, limited alcohol sales were allowed, and more businesses could open, but the beauty and tourism sectors remained closed (Greyling *et al.*, 2021).

The COVID-19 pandemic and lockdowns negatively impact the mental health and well-being of the general population (Brooks *et al.*, 2020; Winkler *et al.*, 2020; Xiong *et al.*, 2020; Liao *et al.*, 2021). A systematic review reported high rates of symptoms of anxiety, depression, post-traumatic stress disorder and psychological distress during the COVID-19 pandemic (Xiong *et al.*, 2020). Fear and uncertainty associated with the COVID-19 pandemic, and the drastic implications of the response to the pandemic on people's life and the economy, including social isolation, loneliness, confinement, physical inactivity, frustration, boredom, limited access to basic supplies and services, loss of jobs and financial worries, exacerbate the risk of incident of mental health disorders and the severity of existing mental health conditions (Moreno *et al.*, 2020).

There is increasing evidence suggesting that the response to the COVID-19 pandemic led to a disruption of health services. Several studies, mainly from Europe, North America and Asia, reported a substantial decrease in the rates of emergency department visits (Jeffery et al., 2020; Wongtanasarasin et al., 2021) and hospital admissions for acute medical conditions including cardiovascular diseases (Esenwa et al., 2020; Pelletier et al., 2021) and mental health problems (Boldrini et al., 2021; Gómez-Ramiro et al., 2021; McDowell et al., 2021; Wyatt et al., 2021) following the introduction of COVID-19 lockdowns. The effect of COVID-19 related lockdowns on outpatient care is less well researched. Studies from high-income countries report reduced outpatient care contacts for physical and mental health conditions during the COVID-19 pandemic (Williams et al., 2020; Mansfield et al., 2021; Seo et al., 2021). Less is known from the low- and middle-income country context (Knipe et al., 2021; Kola et al., 2021). A study from South Africa found a sharp decline in HIV testing and antiretroviral therapy initiation rates but no decline in antiretroviral therapy collection visits in primary care HIV clinics after the introduction of the lockdown (Dorward et al., 2021). The effect of the lockdown on inpatient and outpatient mental health care utilisation in African countries is unclear.

We aimed to quantify the impact of the introduction of the lockdown (levels 5 and 4) on mental health care utilisation in private sector care in South Africa. We assessed the effect of lockdown measures on weekly hospital admission and outpatient consultation rates for selected mental disorders. In addition, we tested the hypothesis that the ban on alcohol sales led to an increased rate of hospital admissions and outpatient consultations for alcohol withdrawal syndrome.

# Methods

# Study design

We conducted an interrupted time-series analysis on the effects of the level 5 and 4 COVID-19 lockdowns on mental health care use in South Africa's private health sector using outpatient and hospital claim data with corresponding ICD10 diagnoses from a large private sector medical scheme. We analysed data from 1 January 2017 to 28 June 2020. We adopted the study design from a previous study evaluating the effect of COVID-19 measures on health care use in the UK (Mansfield *et al.*, 2021). The Human Research Ethics Committee of the University of Cape Town and the Cantonal Ethics Committee of the Canton of Bern granted permission to analyse the data.

# Study population

We followed beneficiaries of one of South Africa's largest open medical schemes that insured over 700 000 individuals as of 2019 (Council for Medical Schemes, 2020). It has a young membership base with an average age of about 33 (Council for Medical Schemes, 2020). We included beneficiaries aged 18 years or older who had an active health care plan between 1 January 2017, and 28 June 2020. Individuals with missing information on sex or age were excluded. Follow-up ended at the termination of the insurance contract, the date of death, or the end date of the study period.

# Exposures, outcomes and stratifying variables

The exposure of interest was the introduction of the national lockdown in South Africa on 27 March 2020. We defined the start of the lockdown as the beginning of week 14 (30 March 2020).

Outcomes were the proportion of beneficiaries (1) admitted to a hospital, (2) consulting outpatient care, or (3) receiving any mental health care (either being admitted to a hospital or consulting outpatient care) for selected mental disorders. The South African Health Profession Council embraced telemedicine to overcome shortages in health care delivery and to protect health care staff on 26 March 2020. With the amendments of 3 April 2020, telemedicine could also be used for first-time consultations and allowed for reimbursement for telemedical services through the insurance system (Kwinda, 2020). Our definition of outpatient care consultations, therefore, included both, in-person and telemedical consultations.

We identified mental disorders based on ICD10 diagnoses from outpatient and hospital claims: organic mental disorders (ICD10 codes F00-09), substance use disorders (F10-F19), serious mental disorders such as Schizophrenia spectrum disorders, psychotic, delusional, or bipolar disorders (F20-F29 and F31), depressive disorders (F32, F34.1 and F54) anxiety and related disorders (F40-F48), other mental disorders like a single manic episode, persistent mood affective disorders, eating disorders, sleep disorders, or unspecified mental disorders (F30, F34.0, F34.8, F34.9, F50-F99), and alcohol withdrawal syndrome (F10.3 and F10.4). Finally, we defined any mental disorder as being diagnosed with any ICD10 F00-F99 diagnosis and self-harm as being diagnosed with any ICD10 X60-X84 diagnosis.

# Statistical analysis

We described the sociodemographic characteristics of the study population under follow-up on 1 January of each year using summary statistics. We calculated and plotted weekly mental health care utilisation rates defined as the percentage of beneficiaries receiving care for a defined condition in each week between 1 January 2017, and 28 June 2020.

We conducted interrupted time-series analyses to assess changes in weekly mental health care utilisation rates during the level 5 and 4 COVID-19 lockdowns. In these analyses, we did not use data from the last four weeks before database closure (1 June 2020–28 June 2020) to account for delays in reporting. In addition, we did not use data from weeks 12 to week 13 (15 March–29 March 2020) to account for the anticipatory behaviour of beneficiaries following the announcement of the National State of Disaster in South Africa on 15 March 2020. The interrupted time-series analysis assumes that under the counterfactual scenario, the pre-lockdown time series continues during the lockdown and compares the extrapolated pre-lockdown time series to the observed post-lockdown time series. We modelled weekly health care utilisation rates using binomial generalised linear regression

Table 1. Characteristics of the study population at the beginning of each year, 2017-2020

	2017	2018	2019	2020
	( <i>n</i> = 499 854)	( <i>n</i> = 484 609)	( <i>n</i> = 475 998)	( <i>n</i> = 473 985)
Age, No. (%), y				
18-39	208 707 (41.8)	195 149 (40.3)	188 489 (39.6)	183 993 (38.8)
40–59	198 585 (39.7)	194 081 (40.0)	190 261 (40.0)	190 280 (40.1)
60+	92 562 (18.5)	95 379 (19.7)	97 248 (20.4)	99 712 (21.0)
Age, median (IQR), y	43 (32–56)	44 (33–57)	44 (33–57)	45 (34–57)
Sex, No. (%)				
Male	234 280 (46.9)	225 761 (46.6)	219 204 (46.1)	217 198 (45.8)
Female	265 574 (53.1)	258 848 (53.4)	256 794 (53.9)	256 787 (54.2)
Population group, No. (%)				
Indian	22 100 (4.4)	22 712 (4.7)	23 237 (4.9)	24 267 (5.1)
Black	232 134 (46.4)	228 815 (47.2)	229 385 (48.2)	230 491 (48.6)
Mixed	28 741 (5.7)	28 342 (5.8)	28 934 (6.1)	29 305 (6.2)
White	91 220 (18.2)	90 200 (18.6)	90 021 (18.9)	92 551 (19.5)
Unknown	125 659 (25.1)	114 540 (23.6)	104 421 (21.9)	97 371 (20.5)

IQR, Interquartile range.

models with logit link and robust standard errors (Papke and Wooldridge, 1996). Models included a linear effect of time and an indicator variable for calendar months to account for longterm trends and seasonal variation in mental health care use. In addition, models included a binary indicator for the lockdown to measure the immediate change in health care use following the introduction of the lockdown and an interaction term between time and the binary indicator to measure the slope change in health care use during the lockdown (Mansfield et al., 2021). Results are presented as odds ratios (ORs) for the immediate effect of the lockdown on mental health care use and for the weekly change in the utilisation during the lockdown period (Mansfield et al., 2021). We stratified interrupted time-series analysis of the change in mental health care use for any mental disorders by sex. In sensitivity analysis, we implemented the model used by Mansfield and colleagues and compared the results to our primary analysis (Mansfield et al., 2021). The Mansfield model uses conventional standard errors and adjusts for autocorrelation by including first-order lagged residuals (Mansfield et al., 2021). Finally, to validate our model, we performed the same interrupted time-series analysis (week 14-22) of mental health care utilisation for 2019, expecting no changes in this period. We implemented the Mansfield model in R version 4.1.1 (R Core Team, 2021). All other analyses were done in Stata version 16 (StataCorp, College Station, TX, USA). Statistical code is available under https://github.com/AndreasDHaas/ECMHC.

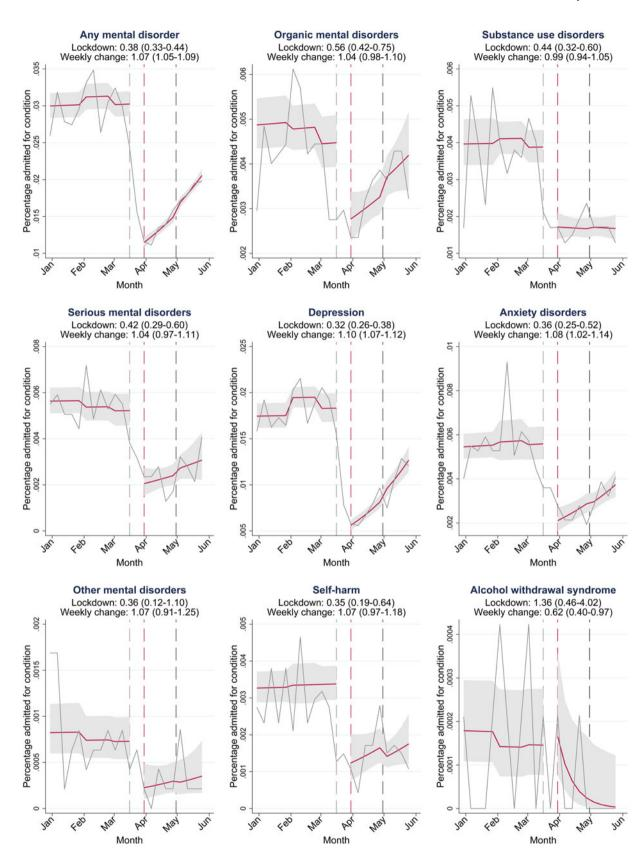
# Results

Of 1 013 033 beneficiaries who had an active health care plan with the medical insurance scheme during the study period, 710 367 were eligible for analysis. We excluded 296 155 children and adolescents aged 17 years or younger at the end of their follow-up and 6511 beneficiaries with incomplete data on sex and age. The median follow-up time was 153 weeks [interquartile range (IQR) 57–178]. At the beginning of 2017, 53% of the study population were women, and the median age was 43 years (IQR 32–56) (Table 1). The number of beneficiaries, and their age, sex, and population group distributions, remained relatively stable throughout the study period.

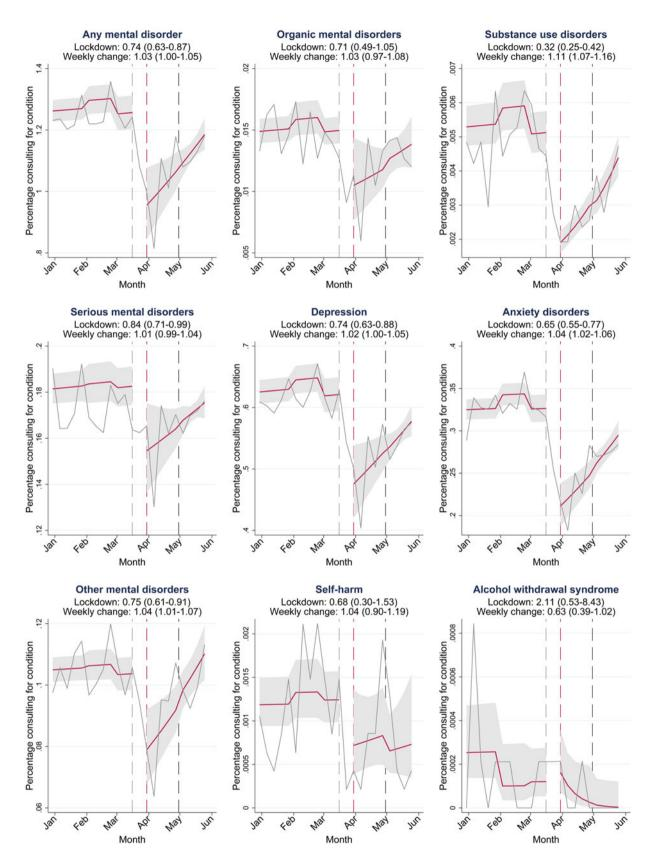
Results from the interrupted time-series analysis on the effect of the COVID-19 lockdown on psychiatric hospital admission are shown in Fig. 1. Overall, hospital admission rates for any mental disorder (ICD10 codes F00-F99) decreased substantially after the introduction of the lockdown (OR 0.38; 95% confidence interval (CI) 0.33–0.44) and did not recover to pre-lockdown levels until 1 June 2020 (Fig. 1). Admission rates for all groups of mental disorders (i.e. organic mental disorders, substance use disorders, serious mental disorders, depression and anxiety disorders) and self-harm decreased substantially after the introduction of the lockdown. Admission rates for alcohol withdrawal syndrome increased after the introduction of the lockdown (OR 1.36; 95% CI 0.46–4.02).

Results from the interrupted time-series analysis on the effect of the COVID-19 lockdown on outpatient consultation rates are shown in Fig. 2. Overall, outpatient consultation rates for any mental disorder (ICD10 F00-F99) decreased after the introduction of the lockdown (OR 0.74; 95% CI 0.63–0.87) and did not fully recover to pre-pandemic levels during the study period (Fig. 2). There was no strong evidence of an effect of the lockdown on outpatient consultation rates for self-harm. Rates of outpatient consultations for alcohol withdrawal syndrome doubled after the introduction of the lockdown, but the statistical uncertainty around the estimates was large (OR 2.11; 95% CI 0.53–8.43). Outpatient consultation rates for all groups of mental disorders increased after the initial drop, but rates for alcohol withdrawal syndrome declined during the lockdown.

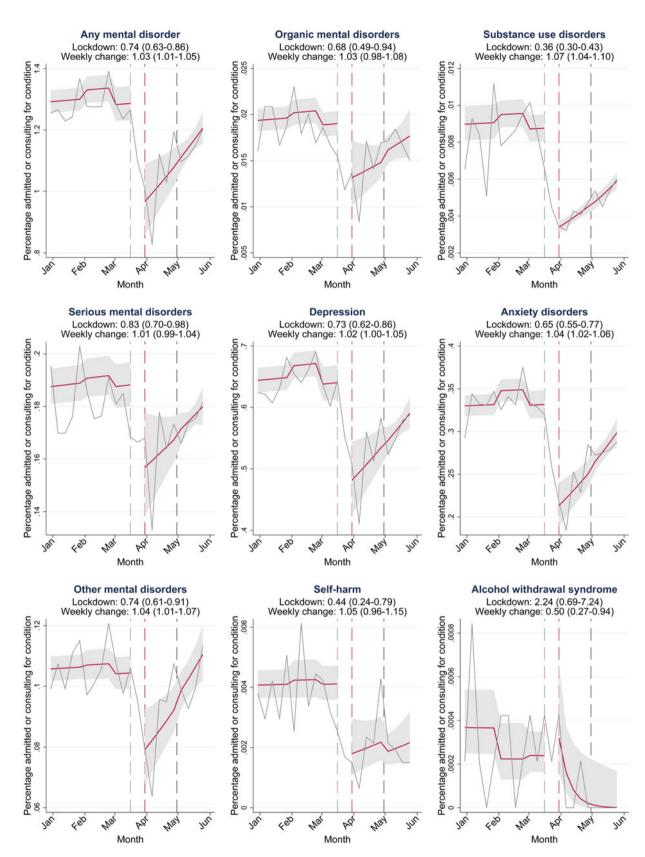
Results from the interrupted time-series analysis on the effect of the lockdown on the overall mental health care utilisation rates including hospital admission and outpatient consultation rates are shown in Fig. 3. Similar to outpatient consolation rates, overall mental health care utilisation rates for any mental disorders



**Fig. 1.** Interrupted time-series analysis for changes in hospital admissions during the lockdown. Solid grey lines represent percentages of the study population admitted for the condition in each week between 1 January 2020, and 1 June 2020. Solid red lines depict the estimated average percentage admitted per week with 95% confidence intervals (grey shaded areas). Area between the dashed grey and dashed red line: data not used to account for anticipatory behaviour. Dashed red line: first Monday during lockdown level 5 (30 March 2020). Dashed black line: beginning of lockdown level 4 (30 April 2020). Lockdown: odds ratios (OR) for the immediate effect of the lockdown on admission rates. Weekly change: OR for the weekly change in the odds of hospital admission during the lockdown (week 14–22 in 2020). 95% confidence intervals for ORs in parentheses.



**Fig. 2.** Interrupted time-series analysis for changes in outpatient consultations during the lockdown. Solid grey lines represent percentages of the study population consulting outpatient care for the condition in each week between 1 January 2020, and 1 June 2020. Red lines depict the estimated average percentage consulting outpatient care per week with 95% CIs (grey shaded areas). Area between the dashed grey and dashed red line: data not used to account for anticipatory behaviour. Dashed red line: first Monday during lockdown (30 March 2020). Dashed black line: beginning of lockdown level 4 (30 April 2020). Lockdown: odds ratios (OR) for the immediate effect of the lockdown on outpatient consultation rates. Weekly change: OR for the weekly change in the odds of outpatient consultation rates during the lockdown (week 14–22 in 2020). 95% confidence intervals for ORs in parentheses.



**Fig. 3.** Interrupted time-series analysis for changes in mental health care use during the lockdown. Solid grey lines represent percentages of the study population admitted to a hospital or consulting outpatient care for condition in each week between 1 January 2020, and 1 June 2020. Red lines depict the estimated average percentage admitted or consulting outpatient care for the condition in a week with 95% CIs (grey shaded areas). Area between the dashed grey and dashed red line: data not used to account for anticipatory behaviour. Dashed red line: first Monday during lockdown (30 March 2020). Dashed black line: beginning of lockdown level 4 (30 April 2020). Lockdown: odds ratios (OR) for the immediate effect of the lockdown on hospital admission and outpatient consultation rates. Weekly change in the odds of hospital admission and outpatient consultation rates during the lockdown (week 14–22 in 2020). 95% confidence intervals for ORs in parentheses.

(ICD10 codes F00-F99) decreased after the introduction of the lockdown (OR 0.74; 95% CI 0.63–0.86) and did not fully recover to pre-pandemic levels during the study period. The combined rates of hospital admissions and outpatient care consultations for alcohol withdrawal syndrome doubled after the introduction of the lockdown, but the statistical uncertainty around the estimates of the combined rates remained large (OR 2.24; 95% CI 0.69–7.24).

Decreases in mental health care use for any mental disorder were slightly greater in men (OR 0.39; 95% CI 0.30–0.53) than in women (OR 0.44; 95% CI 0.37–0.52) (online Supplementary Fig. S1). The effect of the lockdown on outpatient consultations was also slightly more pronounced in men (OR 0.77; 95% CI 0.65–0.91) than in women (OR 0.79; 95% 0.68–0.92).

The results from the sensitivity analysis in which we implemented the statistical model developed by Mansfield and colleagues were comparable to the results of our primary analysis (online Supplementary Table S1). In further sensitivity analysis, we showed that, as expected, there was no evidence for changes in mental health care utilisation in the same period in 2019 (weeks 14–22) as the lockdown was introduced in 2020 (online Supplementary Table S2).

Observed weekly hospital admissions rates, outpatient consultation rates and overall mental health care utilisation rates for each of the conditions in each week between 1 January 2017, and 28 June 2020 are shown in the online Appendix (Supplementary Figs S2–S4).

# Discussion

To the best of our knowledge, this is the first study examining the effects of the COVID-19 lockdown on mental health care utilisation in an African country. Hospital admission, outpatient consultation rates and overall mental health care utilisation rates for mental disorders decreased after the introduction of the COVID-19 lockdown measures in South Africa in March 2020. The drop in rates was larger for hospital admissions than for outpatient consultations. We demonstrated that hospital admissions and outpatient care consultations for mental disorders dropped simultaneously, thereby excluding the possibility that either absorbed drops in the other. For most conditions, mental health care utilisation rates did not recover to pre-pandemic levels by 1 June 2020. Hospital admissions and outpatient consultations for alcohol withdrawal syndrome increased following the ban on alcohol sales in South Africa, but the statistical uncertainty around these estimates was too large to draw definite conclusions.

Our estimates of the magnitude of reductions in mental health care contacts during the lockdown are similar to estimates reported in other settings. A study from South Korea reported reductions in outpatient care visits for depression, anxiety disorders and serious mental disorders close to our estimates of 15% to 30% reduction (Seo *et al.*, 2021). A study from the UK reported a slightly higher reduction in psychiatric outpatient care visits from 20 to 46% (Mansfield *et al.*, 2021). Our estimate of the decline in psychiatric hospital admissions of 58% corresponds to a Canadian study that reported a 56–60% decline in psychiatric emergency presentations in children and adolescents (Finkelstein *et al.*, 2021). A study from Germany reported a lower reduction in psychiatric hospitalisations of 25% following the introduction of COVID-19 measures (Zielasek *et al.*, 2021).

Substantial reductions in health care utilisation rates likely represent a large unmet need for mental health care. It is unlikely that lower rates of health care utilisation reflect a decrease in underlying disease prevalence, given the evidence that COVID-19 pandemic and lockdowns negatively impact mental health, with several countries reporting increased rates of mental illness and psychological distress during the pandemic (Brooks *et al.*, 2020; Xiong *et al.*, 2020; Santomauro *et al.*, 2021). The unmet need for mental health care may have long-term consequences for people with mental illness and their families. Untreated serious mental disorders, including psychotic disorders and bipolar disorder, can lead to legal, social, emotional and financial problems or suicide (Altamura *et al.*, 2010; Penttilä *et al.*, 2014). Timely treatment of mental disorders with a high

2016; Craske and Stein, 2016). The less pronounced decreases in the rate of outpatient consultations compared to hospital admissions might be explained by the shift from in-person consultations to telemedicine. Before the lockdown, health insurances would only reimburse in-person consultations, but this regulation was revised during the lockdown (Kinoshita et al., 2020). According to a recently published study, in South Africa, 60% of patients used telepsychiatry, and 70% of psychiatrists practised telepsychiatry as of May 2020 (Kinoshita et al., 2020). Nevertheless, the 25% reduction in outpatient consultations observed in this study still leaves a substantial void for many patients. On the upside, comparatively modest reductions in outpatient care compared to inpatient care could also signify that telepsychiatry services have the potential to ensure access to mental health care during lockdowns. Telepsychiatry outpatient care can also ensure access to prescription medicines, as doctors were also allowed to prescribe medication via telepsychiatry services (Kinoshita et al., 2020).

prevalence, including anxiety disorders and depression, is also

important. Patients with depression receiving timely treatment

have better clinical outcomes and a faster recovery, higher stability

in life and better social functioning (Ghio et al., 2015). Untreated

anxiety disorders tend to recur over time and increase in symp-

tom severity (Craske and Stein, 2016). Long-term consequences of untreated anxiety disorders may include social isolation, suicid-

ality, substance abuse and physical comorbidity (Benatti et al.,

Our estimate of the unintended effect of the ban on alcohol sales on health care contacts for alcohol withdrawal syndrome is broadly consistent with a study from India showing a doubling in hospital presentations for the management of alcohol withdrawal syndrome following the ban on alcohol sales. Although the statistical uncertainty of our estimate is too large to draw definite conclusions, it is remarkable that health care utilisation rates for alcohol withdrawal syndrome potentially doubled while rates for all mental disorders dropped. Further research is needed to evaluate the potential unintended effects of the alcohol sales ban on health outcomes.

Strengths of our study include the large sample size, longitudinal data with extended pre-pandemic follow-up, and the quasi-experimental study design. The use of a large national private-sector care database enabled us to study the effect of the lockdowns on health care utilisation for uncommon serious mental disorders. The long pre-pandemic follow-up allowed us to compare trends of the previous three years to 2020. Although we worked with observational data, the use of interrupted time series models allowed for a quasi-experimental design, taking full advantage of the longitudinal nature of the data, and allowing for adjustment for long-term temporal trends and seasonality in health care utilisation. Finally, our findings were robust in several sensitivity analyses.

Our results have to be considered in light of the following limitations. First, we could not study the recovery of service utilisation as restrictions were eased to lockdown level 3 in July 2020 because our study period ended in end-June 2020. Second, our study only included data from a private-sector medical insurance scheme, and thus our findings are not necessarily applicable to the public sector. Third, we could not distinguish between in-person and virtual outpatient care consultations and therefore could not evaluate to what degree telemedicine compensated for drops in in-person outpatient care consultations. Fourth, since we used routine insurance claim data, we cannot exclude the possibility that changes to administrative procedures or reimbursement practices that may have occurred during the COVID-19 pandemic have influenced our results. Fifth, we had no information on the geographic location of health care providers or the residence of beneficiaries and could not examine regional differences in health care utilisation.

Further studies are needed to examine the underlying mechanisms that limited access to mental health care during the lockdown. Such mechanisms may include changes in the care-seeking behaviour of patients, transport-related and financial barriers, decreased psychiatric bed capacity to reduce the risk of in-hospital COVID-19 transmission, and other changes in service delivery possibly due to the reallocation of health care staff to care for COVID-19 patients. In addition, qualitative work is needed to understand how people living with mental illness and their primary care-takers coped without access to mental health care whether they self-managed or sought support from social networks, traditional healers, or religious communities (Kola et al., 2021). Future studies should also evaluate the long-term consequences of delayed mental health treatment due to COVID-19 lockdowns on clinical outcomes. Finally, strategies for delivering essential mental health services during pandemics are a critical area for future research.

# Conclusions

Mental health care utilisation rates for inpatient and outpatient services decreased substantially after the introduction of the lockdown. Hospital admissions and outpatient consultations for alcohol withdrawal syndrome increased after the introduction of the lockdown, but statistical uncertainty precludes strong conclusions about this potential unintended effect of the alcohol sales ban. Governments should integrate strategies for ensuring access and continuity of essential mental health services during lockdowns in pandemic preparedness planning.

**Supplementary material.** The supplementary material for this article can be found at https://doi.org/10.1017/S2045796022000270.

**Data.** All data were obtained from the IeDEA-SA. Data cannot be made available online because of legal and ethical restrictions. To request data, readers may contact IeDEA-SA for consideration by filling out the online form available at https://www.iedea-sa.org/contact-us/. Statistical code and simulated data are available under https://github.com/AndreasDHaas/ECMHC.

**Acknowledgements.** We thank Mansfield and colleagues (Mansfield *et al.*, 2021) for making their statistical code publicly available.

Author contributions. A. H. and A. W. wrote the first draft of the study protocol. All authors contributed to the final version of the protocol. N. M. prepared the database. A. H. and A. W. performed the statistical analysis. A. W. and A. H. wrote the first draft of the manuscript, which was revised by all authors. All authors approved the final version of the paper for submission.

**Financial support.** This study is supported by the US National Institutes of Health (the National Institute of Allergy and Infectious Diseases, the Eunice Kennedy Shriver National Institute of Child Health and Human Development, the National Cancer Institute, the National Institute of Mental Health, the National Institute on Drug Abuse, the National Heart, Lung, and Blood Institute, the National Institute on Alcohol Abuse and Alcoholism, the National Institute of Diabetes and Digestive and Kidney Diseases, and the Fogarty International Center) under award number U01AI069924 (Drs Egger and Davies). Dr Haas was supported by an Ambizione Fellowship (award number 193381) and Dr Egger by special project funding (award number 189498) from the Swiss National Science Foundation.

#### Conflict of interest. None.

**Ethical standards.** The authors assert that all procedures contributing to this work comply with the ethical standards of the relevant national and institutional committees on human experimentation and with the Helsinki Declaration of 1975, as revised in 2000.

### References

- Altamura AC, Dell'Osso B, Berlin HA, Buoli M, Bassetti R and Mundo E (2010) Duration of untreated illness and suicide in bipolar disorder: a naturalistic study. European Archives of Psychiatry and Clinical Neuroscience 260, 385–391.
- Benatti B, Camuri G, Dell'Osso B, Cremaschi L, Sembira E, Palazzo C, Oldani L, Dobrea C, Arici C, Primavera D, Carpiniello B, Castellano F, Carrà G, Clerici M, Baldwin DS and Altamura AC (2016) Which factors influence onset and latency to treatment in generalized anxiety disorder, panic disorder, and obsessive-compulsive disorder? *International Clinical Psychopharmacology* **31**, 347–352.
- Boldrini T, Girardi P, Clerici M, Conca A, Creati C, Di Cicilia G, Ducci G, Durbano F, Maci C, Maone A, Nicolò G, Oasi O, Percudani M, Polselli GM, Pompili M, Rossi A, Salcuni S, Tarallo F, Vita A and Lingiardi V (2021) Consequences of the COVID-19 pandemic on admissions to general hospital psychiatric wards in Italy: reduced psychiatric hospitalizations and increased suicidality. Progress in Neuro-Psychopharmacology and Biological Psychiatry 110, 110304.
- Brooks SK, Webster RK, Smith LE, Woodland L, Wessely S, Greenberg N and Rubin GJ (2020) The psychological impact of quarantine and how to reduce it: rapid review of the evidence. *The Lancet* **395**, 912–920.
- **Council for Medical Schemes** (2020) Annual Report Council for Medical Schemes. Hatfield: Council for Medical Schemes.
- Craske MG and Stein MB (2016) Anxiety. The Lancet 388, 3048-3059.
- Dorward J, Khubone T, Gate K, Ngobese H, Sookrajh Y, Mkhize S, Jeewa A, Bottomley C, Lewis L, Baisley K, Butler CC, Gxagxisa N and Garrett N (2021) The impact of the COVID-19 lockdown on HIV care in 65 South African primary care clinics: an interrupted time-series analysis. *The Lancet HIV* 8, e158–e165.
- Esenwa C, Parides MK and Labovitz DL (2020) The effect of COVID-19 on stroke hospitalizations in New York City. *Journal of Stroke and Cerebrovascular Diseases* 29, 105114.
- Finkelstein Y, Maguire B, Zemek R, Osmanlliu E, Kam AJ, Dixon A, Desai N, Sawyer S, Emsley J, Lynch T, Mater A, Schuh S, Rumantir M and Freedman SB (2021) Effect of the COVID-19 pandemic on patient volumes, acuity, and outcomes in pediatric emergency departments. *Pediatric Emergency Care* 37, 427–434.
- Ghio L, Gotelli S, Cervetti A, Respino M, Natta W, Marcenaro M, Serafini G, Vaggi M, Amore M and Belvederi Murri M (2015) Duration of untreated depression influences clinical outcomes and disability. *Journal of Affective Disorders* 175, 224–228.
- Gómez-Ramiro M, Fico G, Anmella G, Vázquez M, Sagué-Vilavella M, Hidalgo-Mazzei D, Pacchiarotti I, Garriga M, Murru A, Parellada E and Vieta E (2021) Changing trends in psychiatric emergency service admissions during the COVID-19 outbreak: report from a worldwide epicentre. *Journal of Affective Disorders* 282, 26–32.
- Greyling T, Rossouw S and Adhikari T (2021) The good, the bad and the ugly of lockdowns during COVID-19. *PLoS One* 16, 1–18.
- Jeffery MM, D'Onofrio G, Paek H, Platts-Mills TF, Soares WE, Hoppe JA, Genes N, Nath B and Melnick ER (2020) Trends in emergency department visits and

hospital admissions in health care systems in 5 states in the first months of the COVID-19 pandemic in the US. *JAMA Internal Medicine* **180**, 1328.

- Kinoshita S, Cortright K, Crawford A, Mizuno Y, Yoshida K, Hilty D, Guinart D, Torous J, Correll CU, Castle DJ, Rocha D, Yang Y, Xiang Y, Kølbæk P, Dines D, ElShami M, Jain P, Kallivayalil R, Solmi M, Favaro A, Veronese N, Seedat S, Shin S, Salazar de Pablo G, Chang C-H, Su K-P, Karas H, Kane JM, Yellowlees P and Kishimoto T (2020) Changes in telepsychiatry regulations during the COVID-19 pandemic: 17 countries and regions' approaches to an evolving healthcare landscape. *Psychological Medicine*, 1–8. doi:10.1017/S0033291720004584.
- Knipe D, Silva T, Aroos A, Senarathna L, Hettiarachchi NM, Galappaththi SR, Spittal MJ, Gunnell D, Metcalfe C and Rajapakse T (2021) Hospital presentations for self-poisoning during COVID-19 in Sri Lanka: an interrupted time-series analysis. *The Lancet Psychiatry* 8, 892–900.
- Kola L, Kohrt BA, Hanlon C, Naslund JA, Sikander S, Balaji M, Benjet C, Cheung EYL, Eaton J, Gonsalves P, Hailemariam M, Luitel NP, Machado DB, Misganaw E, Omigbodun O, Roberts T, Salisbury TT, Shidhaye R, Sunkel C, Ugo V, van Rensburg AJ, Gureje O, Pathare S, Saxena S, Thornicroft G and Patel V (2021) COVID-19 mental health impact and responses in low-income and middle-income countries: reimagining global mental health. *The Lancet Psychiatry* 8, 535–550.
- Kwinda M (2020) Notice to amend Telemedicine Guidelines during COVID-19 – dated 3 April 2020. Available at: https://www.hpcsa-blogs.co.za/notice-toamend-telemedicine-guidelines-during-covid-19/ (Accessed: 1 October 2021).
- Liao YH, Fan BF, Zhang HM, Guo L, Lee Y, Wang WX, Li WY, Gong MQ, Lui LMW, Li LJ, Lu CY and McIntyre RS (2021) The impact of COVID-19 on subthreshold depressive symptoms: a longitudinal study. *Epidemiology* and Psychiatric Sciences 30, e20.
- Mansfield KE, Mathur R, Tazare J, Henderson AD, Mulick AR, Carreira H, Matthews AA, Bidulka P, Gayle A, Forbes H, Cook S, Wong AYS, Strongman H, Wing K, Warren-Gash C, Cadogan SL, Smeeth L, Hayes JF, Quint JK, McKee M and Langan SM (2021) Indirect acute effects of the COVID-19 pandemic on physical and mental health in the UK: a population-based study. *The Lancet Digital Health* 3, e217–e230.
- McDowell MJ, Fry CE, Nisavic M, Grossman M, Masaki C, Sorg E, Bird S, Smith F and Beach SR (2021) Evaluating the association between COVID-19 and psychiatric presentations, suicidal ideation in an emergency department. *PLoS One* **16**, 1–14.
- Moonasar D, Pillay A, Leonard E, Naidoo R, Mngemane S, Ramkrishna W, Jamaloodien K, Lebese L, Chetty K, Bamford L, Tanna G, Ntuli N, Mlisana K, Madikizela L, Modisenyane M, Engelbrecht C, Maja P, Bongweni F, Furumele T, Mayet N, Goga A, Talisuna A, Ramadan OPC and Pillay Y (2021) COVID-19: lessons and experiences from South Africa's first surge. *BMJ Global Health* 6, 1–5.
- Moreno C, Wykes T, Galderisi S, Nordentoft M, Crossley N, Jones N, Cannon M, Correll CU, Byrne L, Carr S, Chen EYH, Gorwood P, Johnson S, Kärkkäinen H, Krystal JH, Lee J, Lieberman J, López-Jaramillo C, Männikkö M, Phillips MR, Uchida H, Vieta E, Vita A and Arango C (2020) How mental health care should change as a consequence of the COVID-19 pandemic. *The Lancet Psychiatry* 7, 813–824.
- Papke LE and Wooldridge JM (1996) Econometric methods for fractional response variables with an application to 401 (K) plan participation rates. *Journal of Applied Econometrics* 11, 619–632.

- Pelletier JH, Rakkar J, Au AK, Fuhrman D, Clark RSB and Horvat CM (2021) Trends in US pediatric hospital admissions in 2020 compared with the decade before the COVID-19 pandemic. *JAMA Network Open* 4, 1–13.
- Penttilä M, Jaäskelainen E, Hirvonen N, Isohanni M and Miettunen J (2014) Duration of untreated psychosis as predictor of long-term outcome in schizophrenia: systematic review and meta-analysis. *British Journal of Psychiatry* 205, 88–94.
- **R** Core Team (2021) *R: A Language and Environment for Statistical Computing*, Vienna, Austria: R Foundation for Statistical Computing.
- Santomauro DF, Mantilla Herrera AM, Shadid J, Zheng P, Ashbaugh C, Pigott DM, Abbafati C, Adolph C, Amlag JO, Aravkin AY, Bang-Jensen BL, Bertolacci GJ, Bloom SS, Castellano R, Castro E, Chakrabarti S, Chattopadhyay J, Cogen RM, Collins JK, Dai X, Dangel WJ, Dapper C, Deen A, Erickson M, Ewald SB, Flaxman AD, Frostad JJ, Fullman N, Giles JR, Giref AZ, Guo G, He J, Helak M, Hulland EN, Idrisov B, Lindstrom A, Linebarger E, Lotufo PA, Lozano R, Magistro B, Malta DC, Månsson JC, Marinho F, Mokdad AH, Monasta L, Naik P, Nomura S, O'Halloran JK, Ostroff SM, Pasovic M, Penberthy L, Reiner Jr RC, Reinke G, Ribeiro ALP, Sholokhov A, Sorensen RJD, Varavikova E, Vo AT, Walcott R, Watson S, Wiysonge CS, Zigler B, Hay SI, Vos T, Murray CJL, Whiteford HA and Ferrari AJ (2021) Global prevalence and burden of depressive and anxiety disorders in 204 countries and territories in 2020 due to the COVID-19 pandemic. *The Lancet* 398, 1700–1712.
- Seo JH, Kim SJ, Lee M and Kang JI (2021) Impact of the COVID-19 pandemic on mental health service use among psychiatric outpatients in a tertiary hospital. *Journal of Affective Disorders* 290, 279–283.
- Williams R, Jenkins DA, Ashcroft DM, Brown B, Campbell S, Carr MJ, Cheraghi-sohi S, Kapur N, Thomas O, Webb RT and Peek N (2020) Diagnosis of physical and mental health conditions in primary care during the COVID-19 pandemic: a retrospective cohort study. *The Lancet Public Health* 5, e543–e550.
- Winkler P, Formanek T, Mlada K, Kagstrom A, Mohrova Z, Mohr P and Csemy L (2020) Increase in prevalence of current mental disorders in the context of COVID-19: analysis of repeated nationwide cross-sectional surveys. *Epidemiology and Psychiatric Sciences* 29, e173.
- Wongtanasarasin W, Srisawang T, Yothiya W and Phinyo P (2021) Impact of national lockdown towards emergency department visits and admission rates during the COVID-19 pandemic in Thailand: a hospital-based study. *Emergency Medicine Australasia* **33**, 316–323.
- Wyatt S, Mohammed MA, Fisher E, McConkey R and Spilsbury P (2021) Impact of the SARS-CoV-2 pandemic and associated lockdown measures on attendances at emergency departments in English hospitals: a retrospective database study. *The Lancet Regional Health Europe* 2, 100034.
- Xiong J, Lipsitz O, Nasri F, Lui LMW, Gill H, Phan L, Chen-Li D, Iacobucci M, Ho R, Majeed A and McIntyre RS (2020) Impact of COVID-19 pandemic on mental health in the general population: a systematic review. *Journal of Affective Disorders* 277, 55–64.
- Zielasek J, Vrinssen J and Gouzoulis-Mayfrank E (2021) Utilization of inpatient mental health care in the Rhineland during the COVID-19 pandemic. *Frontiers in Public Health* **9**, 1–7.