DOI: 10.1111/gwao.12661

ORIGINAL ARTICLE FEMINIST FRONTIERS

WILEY

Couples' changing work patterns in the United Kingdom and the United States during the COVID-19 pandemic

Yue Qian¹ | Yang Hu²

Correspondence

Yang Hu, Department of Sociology, Lancaster University, Lancaster LA1 4YN, UK. Email: yang.hu@lancaster.ac.uk

Funding information

Canadian Institue of Health Research

Abstract

Going beyond a focus on individual-level employment outcomes, we investigate couples' changing work patterns in the United Kingdom (UK) and the United States (US) during the COVID-19 pandemic. Analyzing longitudinal panels of 2186 couples from the Understanding Society COVID-19 Survey (UK) and 2718 couples from the Current Population Survey (US), we assess whether the pandemic has elevated the importance of human capital vis-à-vis traditional gender specialization in shaping couples' work patterns. The UK witnessed a notable increase in sole-worker families with the better-educated partner working, irrespective of gender. The impact of the pandemic was similar but weaker in the US. In both countries, couples at the bottom 25% of the prepandemic family income distribution experienced the greatest increase in neither partner working but the least growth in soleworker arrangements. Through a couple-level analysis of changing employment patterns, this study highlights the importance of human capital in shaping couples' paid-work organization during the pandemic, and it reveals the socioeconomic gradient in such organization.

Yue Qian and Yang Hu contributed equally to this study.

This is an open access article under the terms of the Creative Commons Attribution License, which permits use, distribution and reproduction in any medium, provided the original work is properly cited.

© 2021 The Authors. Gender, Work & Organization published by John Wiley & Sons Ltd.

¹Department of Sociology, University of British Columbia, Vancouver, British Columbia, Canada

²Department of Sociology, Lancaster University, Lancaster, UK

KEVWOPDS

couple, COVID-19, cross-national, gender, human capital, pandemic, work

1 | INTRODUCTION

Over the past several decades, there has been a long progress toward gender equality in the public sphere across many countries (England et al., 2020; Van Bavel et al., 2018). These progresses are manifested in the improvement and growing recognition of women's human capital, propelled by a gender-gap reversal in education and a rise in female labor force participation (DiPrete & Buchmann, 2013; England et al., 2020). However, the COVID-19 pandemic has fundamentally reshuffled the gendered organization of work in many countries. Emerging evidence shows that the pandemic has disproportionately hindered women's and particularly mothers' participation in paid work (e.g., Churchill, 2020; Collins et al., 2021; Dias et al., 2020; Qian & Fuller, 2020). The exacerbation of gender inequality in employment in the wake of COVID-19 thus instills a looming fear that the pandemic may undo decades of progress for women's equality.

Gendered work arrangements and responses to the pandemic are often devised at a family level, which involve negotiation, strategic coordination, and sometimes compromise without choice between partners (P. E. Becker & Moen, 1999; Killewald & García-Manglano, 2016). This is particularly the case during the pandemic when many countries have taken the family as a basic unit of crisis governance (Public Health England, 2020). Coresident family members weather the storm and face the consequences of the pandemic together, especially during lockdowns (Biroli et al., 2020; Prime et al., 2020). Existing research on individual-level outcomes has provided important evidence on pandemic-related gender inequalities in employment (e.g., Churchill, 2020; Collins et al., 2021; Dias et al., 2020; Qian & Fuller, 2020). However, we still know little about how couples' paid-work patterns have changed during the pandemic—an important gap we aim to fill in this article.

A couple-level approach to assessing the impact of the COVID-19 pandemic on partners' paid-work organization promises to yield new, important insights into the question of whether and when human capital trumps traditional gender specialization (G. S. Becker, 1991). The relationship between gender specialization and human capital features a central place in scholarship and public debates on gender and work (Bittman et al., 2003; Killewald & Gough, 2013). Against the backdrop of a growing female advantage in educational attainment (DiPrete & Buchmann, 2013), the puzzle remains as to why families still often stick to traditional gender scripts and prioritize men's employment. As the pandemic poses a severe challenge to the economic subsistence of many families, it provides a unique opportunity to examine couples' organization of work: in the face of an unprecedented economic strain, do couples' work patterns change in ways that center on maximizing the economic returns to human capital or reinforcing traditional gendered divisions of paid labor?

This study contributes to a nascent body of cross-national research that jointly considers gender, work, and social class, by extending it to a pandemic setting (Hook, 2015; Musick et al., 2020). Specifically, our empirical analysis draws on comparative data from two liberal welfare regimes, as defined by Esping-Andersen (1990): the United Kingdom (the Understanding Society COVID-19 Survey) and the United States (the Current Population Survey). Exploiting the panel design of these surveys, we use couple-level fixed-effects models to chart changes and continuity in couples' work patterns between January-February 2020 (before the COVID-19 pandemic) and April-May 2020 (during the pandemic). To investigate the interplay between human capital and gender specialization, we examine whether the impact of the pandemic on couples' work patterns differs by the educational pairing of partners. As the ability of and necessity for couples to maximize economic returns to human capital during the pandemic vary with families' socioeconomic positions, we also explore the ways in which changes in couples' work patterns differ by their earning power as reflected in their family income level before the pandemic.

2 | GENDER, HUMAN CAPITAL, AND HOUSEHOLD SPECIALIZATION IN THE PANDEMIC

In A Treatise on the Family, G. S. Becker (1991) conceptualized the family as an economic institution. In this institution, partners are cooperative social actors who pursue a joint goal of maximizing the economic utility of the couple unit (G. S. Becker, 1991). To do so, they strategically coordinate and divide paid and unpaid work to specialize in the type of labor one is "best at" (Killewald & Gough, 2013). According to the economic model of household specialization, the partner with greater earning power usually spends more time on paid work so as to maximize the economic return to their human capital (G. S. Becker, 1991). Human capital is typically defined as individuals' skills and knowledge—a resource that can be used to generate economic returns in the labor market (G. S. Becker, 1993). According to P. E. Becker and Moen (1999), education is a key proxy for human capital and income is a key measure of returns to human capital (see also G. S. Becker, 1993), which we follow in this research.

However, decades of gender research have shown that economic rationality does not always prevail. Rather, the normative conception of gender roles shapes couples' work arrangements in ways that prioritize men's employment over that of women, irrespective of partners' human capital (Bittman et al., 2003; Cha, 2010). Predicated on the stereotypical links between femininity and homemaking/caregiving and between masculinity and breadwinning (Fitzsimons, 2017), the notion of gender specialization posits that persisting patriarchal order, rather than economic rationalization, plays a prominent role in determining couple-level paid-work arrangements (Killewald & Gough, 2013).

The two contesting theoretical perspectives—namely human capital versus gender specialization—have attracted sustained scholarly attention (Bittman et al., 2003; Killewald & García-Manglano, 2016). Particularly, given the rise of women in education and employment over the past decades (DiPrete & Buchmann, 2013; England et al., 2020), existing evidence presents a puzzle: despite an increase in women's human capital, the gendered organization of work still often prioritizes men's paid work over that of women (Fitzsimons, 2017). Some scholars attribute this paradox to a persisting gender wage gap, which means the conversion rate of returns to human capital is lower for women (Lips, 2013). Others suggest that despite the prevalence of dual-earner families, the male breadwinner norm continues to anchor women in homemaking and caregiving roles and marginalizes the female-breadwinning model as culturally "deviant" (Blom & Hewitt, 2019).

The COVID-19 outbreak and subsequent lockdown measures present a unique and potentially fruitful context for re-examining whether human capital trumps gender specialization in couples' paid-work arrangements. On the one hand, as the global economy plunges into an abrupt, unprecedented decline, the resultant mass unemployment jeopardizes the economic wellbeing of many families (Cocco et al., 2020; Hu, 2020). Therefore, prioritizing human capital over traditional gender roles may be less of a choice but rather a necessity as couples work to maintain their economic subsistence (Carr & Springer, 2010). On the other hand, however, events such as school closure as well as the lengthened time people spend at home during pandemic lockdowns may increase domestic and care demands, often in a gendered way (Hjálmsdóttir & Bjarnadóttir, 2020). In turn, greater domestic and care demands may reinforce traditional gender specialization and hold women back from paid-work participation (Collins et al., 2021; Dias et al., 2020).

Early evidence depicts a clear pattern of human capital stratification in paid-work participation and unemployment during the pandemic. Specifically, low-skilled service and manual jobs that require lower levels of human capital have been hit hardest by the pandemic (Kochharn, 2020; Qian & Fuller, 2020). In contrast, workers with a greater command of human capital are less likely to cut back on or lose their work, as many of them have jobs that can be performed remotely (Kramer & Kramer, 2020). As a result, plummeting employment rates during the pandemic are largely driven by mass layoffs as opposed to workers quitting their jobs (Dias et al., 2020). This means that prioritizing human capital over gender specialization in couples' paid-work arrangements may not only be a matter of choice; it may also represent a selection mechanism imposed by the pandemic that favors human capital and eliminates low-skilled workers from the labor force.

The interplay between human capital and couples' work patterns during the pandemic may vary with families' socioeconomic position. As individual earning power tends to be low in low-income families (Checchi, 2006), adult members of these families, irrespective of gender, often need all hands on the deck to make ends meet. By contrast, members of affluent families tend to have greater earning power, which means that one partner's income alone may suffice for the family to maintain a decent standard of living (Parpart & Stichter, 2016). In this case, it is financially viable for relatively well-off families to scale back from a dual-worker model to a sole-worker model during the pandemic, in order to strike a balance between maintaining their livelihood, minimizing potential health risks, and responding to increasing domestic and care demands.

We also explore potential cross-national differences between the UK and the US. The two countries make a worthy pair of comparison due to similarities in their welfare regimes but different national responses to the pandemic. As both the UK and the US are liberal-regime countries (Esping-Andersen, 1990), the comparison provides an opportunity to assess whether the pandemic's impact on couples' work patterns are to some extent generalizable across countries of the same welfare regime type. The similar welfare regimes also enable us to explore potential differences resulting from distinct responses to the pandemic between the two countries. While the UK government implemented a strict national lockdown starting from March 23rd, the stay-at-home order was implemented in a less comprehensive, less strict, and state-by-state manner in the US (Our World in Data, 2020). In the UK, the national lockdown involved a near-complete closure of service and hospitality industries (e.g., bars, restaurants, and hotels), whereas no similar blanket policy of business closure was implemented in the US. Given the UK's tighter enforcement of lockdown policies, low-skilled workers in the UK who were grounded in their homes may be more likely to be excluded from the labor force than their US counterparts who were, to a lesser extent, obliged by law to stay home.

Although we do not develop formal hypotheses, the above theoretical considerations direct inquiry into several pertinent questions.

- 1. How have couples' work patterns changed during the pandemic, compared with before the pandemic?
- 2. Has the pandemic elevated the importance of human capital vis-à-vis gender specialization in shaping couples' work patterns?
- 3. How do changes in couples' work patterns vary with family socioeconomic position?

3 | DATA AND METHODS

3.1 Data

Our UK data are from the Understanding Society (USOC) COVID-19 Survey and the preceding Wave 9 of USOC. Initiated in 2009, USOC is a nationally representative, longitudinal household survey (McFall, 2012). During the UK's national lockdown, the USOC COVID-19 Survey collected data from 17,452 respondents in April and 14,811 respondents in May. The survey also asked about respondents' work and family situations in January and February 2020, which we use to establish a prepandemic baseline. Our US data come from the 2019–2020 Current Population Survey (CPS), obtained from the Integrated Public Use Microdata Series (https://cps.ipums.org/cps/). The CPS is a monthly household survey on the US labor force, with a rotating design: household members are surveyed in four consecutive months, left out of the sample for the following 8 months, and then reinterviewed in the following 4 months. While monthly CPS data do not contain income information, we obtain information on prepandemic family income from the CPS Annual Social and Economic Supplement (ASEC) fielded in March 2019. The panel design of the USOC and the CPS allows us to link data on both members of a couple across time to examine couples' work patterns before and during the pandemic (Flood & Pacas, 2017).

539

3.2 | Analytical sample

We first limit our sample to married and cohabiting couples in which both partners' information was available immediately before the pandemic (January and/or February 2020), during the pandemic (April and/or May 2020), and in the earlier wave of the surveys (i.e., USOC Wave 9 and 2019 CPS ASEC). After we construct couple-level longitudinal data, we restrict our sample to working-age different-sex couples in which both partners were aged 25–59 years in 2020. After eliminating a small number of UK cases with missing values (<10% of the original sample), our UK sample includes 5835 couple-months (2186 couples) and our US sample includes 6711 couplemonths (2718 couples). Note that USOC Wave 9 and the 2019 CPS ASEC do not contribute to our couplemonth observations but are used to obtain data on prepandemic family income. Couples' work patterns may be affected by the presence of young children at home. In online supplemental tables, we replicated all analyses by limiting our sample to parents of children aged 0–15, which yielded substantively similar results. We thus present our results from the more inclusive sample, the characteristics of which can be found in Appendix A.

3.3 | Variables

Our dependent variable is a time-varying measure of couples' work patterns. To create this variable, we first classify respondents into four employment categories based on their weekly work hours (Killewald & Zhuo, 2019):³ (1) no work; (2) 1–19 h (marginally employed); (3) 20–34 h (part-time); and (4) 35 h or more (full-time). Next, we compare the male and female partners' employment categories to measure couples' work patterns: neither partner worked (both [1]; denoted as "both no work" in tables and figures), dual worker (both partners in the same non-zero hour category), male sole worker ([1] for the female partner, [2], [3], or [4] for the male partner), male main worker (both nonzero work hours, but the male partner worked more hours than the female partner), and female main/sole worker (the female partner worked more hours than the male partner; hereafter referred to as "female main worker"). We combined "female main worker" and "female sole worker" because of their small sample sizes. We created a dummy variable for each of the five categories.

Our key predictor is a time indicator distinguishing the periods immediately before the pandemic (February)⁴ and during the pandemic (April–May). Moreover, we consider two time-invariant moderators. The first moderator measures partners' educational pairing as a proxy for their relative (and absolute) human capital: neither partner is highly educated, highly educated male partner only, highly educated female partner only, and two highly educated partners. Our definition of "highly educated" is context-specific. It refers to people with at least a bachelor's degree in the US and those with any tertiary degree in the UK. In the US, college graduates are more likely than those with less education to have the option to telework and less likely to become unemployed during the pandemic (Kochharn, 2020). In the UK, a tertiary degree is salient in shaping people's labor market opportunities and outcomes (Belfield et al., 2018). Consistent with prior research showing the gender-gap reversal in education in the UK and the US (DiPrete & Buchmann, 2013; Van Bavel et al., 2018), we find that in both countries, if only one partner is highly educated, it is more likely to be the female, as opposed to the male, partner (Appendix A). Our second moderator—prepandemic family income level—is derived from the quartiles of family income in each country, based on which we group couples into three categories: bottom 25%, middle 50%, and top 25%.

3.4 | Analytical strategy

Our couple-level analysis is characterized by three key features: (1) our unit of analysis is the couple (as opposed to individuals); (2) our variables are measured at the couple level, which account for both partners' attributes; and (3) we run couple-level fixed effects linear probability regression models predicting each category of couples' work

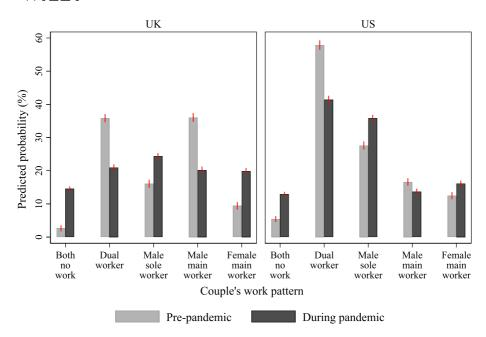


FIGURE 1 Couples' work patterns before and during the COVID-19 pandemic (February and April–May), by country. *Note*: Predicted probabilities based on couple fixed-effects models. Error bars indicate 95% confidence intervals. See Appendix B for full model results

arrangements (for a similar approach, see Musick et al., 2020). A couple-level fixed effects regression model effectively captures within-couple change in work patterns by controlling for couples' time-invariant attributes (both observed and unobserved) that may shape partners' paid-work participation (Winship & Morgan, 1999).

We fit all models separately by country. Our first set of models include only the time-varying pandemic indicator. The coefficient for the pandemic indicator shows how couples' work patterns changed between February (prior to the pandemic) and April–May (during the pandemic). Our second set of models include the main effect of the pandemic indicator and its interactions with partners' educational pairings, omitting time-invariant main effects of educational pairings from the model. Our third set of models include the main effect of the pandemic indicator and its interactions with pre-pandemic family income levels. To aid the interpretation of our findings, we graph the predicted probabilities of couples' work patterns.

4 RESULTS

Figure 1 presents couples' work patterns before and during the COVID-19 pandemic, and full model results are presented in Appendix B. Although the magnitude of changes differed between the UK and the US, similar patterns are observed. For example, both countries witnessed an increase in the arrangement where neither partner worked. While both countries witnessed an increase in the sole-worker model, the prevalence of dual-worker and male-main-worker models declined. Figure 1 also suggests that changes in couples' work patterns tended to be greater in the UK than in the US. For example, the prevalence of couples in which neither partner worked increased fivefold from 3% to 15% in the UK but increased just over twofold from 5% to 11% in the US. The likelihood of the female-main-worker model doubled from 9% to 20% in the UK, but it only changed slightly in the US from 10% to 13%. These cross-national differences might have resulted from the stricter lockdown measures enforced in the UK than the US.

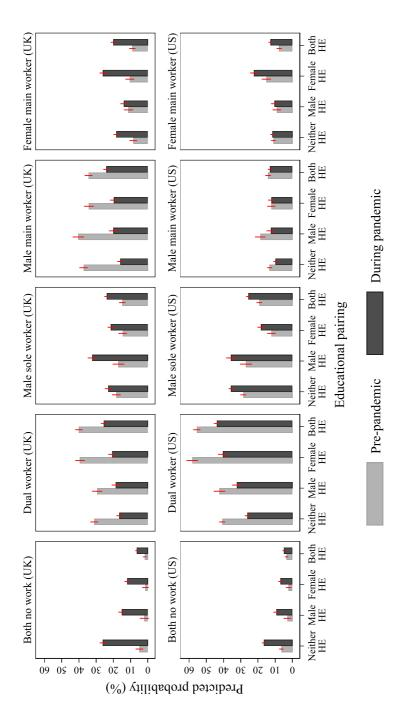


FIGURE 2 Couples' work patterns before and during the COVID-19 pandemic (February and April-May), by educational pairing and country. Note: Predicted probabilities based on couple fixed-effects models. Error bars indicate 95% confidence intervals. HE, highly educated. See Appendix C for full model results

How do changes in couples' work patterns vary with partners' educational pairing? Figure 2 presents couples' work patterns by educational pairing and country before and during the pandemic (see Appendix C for full model results). An increase in the prevalence of couples in which neither partner worked was seen across the board, regardless of country and educational pairing, suggesting the widespread negative impact of the pandemic on employment. However, an educational gradient was evident in both countries. The increase in the prevalence of couples in which neither partner worked was most pronounced among couples with two less-educated partners (from 5% to 26% in the UK and from 6% to 17% in the US), but least prominent among couples with two highly educated partners (from 2% to 6% in the UK and from 3% to 5% in the US).

An increase in the sole-worker model was evident in both countries, but the increase was uneven across distinct educational pairings. Our findings seem to support the contention that human capital trumped gender, especially in the UK. Specifically, the probability of the male-sole-worker model increased the most among couples with a highly educated male partner but a less-educated female partner, from 17% to 32% (by 15-percentage-points) in the UK and from 27% to 36% (by 9-percentage-points) in the US. By contrast, among other educational pairings, the probability of the male-sole-worker model increased by less than 10-percentage-points in the UK and about 6-percentage-points in the US. Meanwhile, the probability of the female-main-worker model increased the most among couples with a highly educated female partner but a less-educated male partner, from 10% to 26% (by 16-percentage-points) in the UK and from 15% to 22% (by 7-percentage-points) in the US, but increased the least among couples with a highly educated male partner only (from 11% to 14% in the UK and from 9% to 10% in the US).

In sum, our results suggest that in both the UK and the US, human capital played a more prominent role than gender specialization in shaping changes in couples' work patterns during the pandemic. The increase in the proportion of couples in which neither partner worked concentrated in the lower end of the human capital spectrum, namely among couples with two less-educated partners. Meanwhile, the increase in the male-sole-worker model was greatest among couples with a better-educated male partner, whereas the increase in families with women as the sole or primary worker was greatest among couples with a better-educated female partner. In other words, if two partners differed in educational attainment, human capital seems to have trumped traditional gender roles to shape couples' work patterns during the pandemic.

Figure 3 depicts the ways in which the impact of the pandemic on couples' work patterns vary with prepandemic family income level (see Appendix D for full model results). In line with the results for educational pairing, the increase in the prevalence of couples in which neither partner worked was most pronounced among low-income families. For families in the bottom income quartile, the probability of neither partner working increased from 7% to 28% in the UK and from 9% to 21% in the US. For the middle 50% of families, the probability increased to a smaller degree, from 1% to 12% in the UK and from 4% to 9% in the US. For the top 25% of families, the increase was the smallest, only from 1% to 6% in the UK and from 2% to 4% in the US. These results suggest that the pandemic may have exacerbated pre-existing socioeconomic inequalities.

Despite an overall increase in the male-sole-worker model during the pandemic, the increase was hardly seen in the bottom income quartile and was mainly seen in the 75% of better-off couples. In the UK, the probability of the male-sole-worker model increased only from 27% to 30% in the bottom income quartile, but nearly doubled among the middle 50% of couples (from 13% to 23%) and also in the top income quartile (from 12% to 22%). Similarly, in the US, the probability hardly changed in the bottom quartile (from 40% to 39%), but it increased from 18% to 28% in the middle two quartiles and from 16% to 24% in the top quartile.

The increase in the female-main-worker model was also more limited among low-income families than better-off families. In the UK, an 8-percentage-point increase in the female-main-worker model was noted in the bottom income quartile, compared to an increase by 12- and 11-percentage points in the middle and top quartiles, respectively. In the US, the prevalence of the female-main-worker model hardly changed among couples at the bottom of the family income distribution, compared to a 4-percentage-point increase in the middle two quartiles and a 3-percentage-point increase in the top quartile. These results suggest that couples' work patterns during the pandemic was shaped by their socioeconomic position.

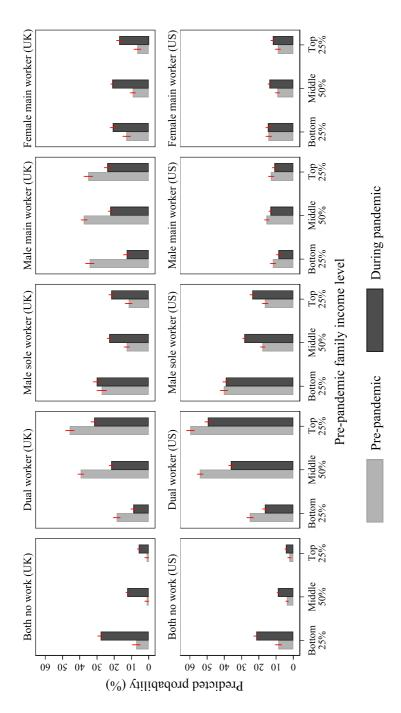


FIGURE 3 Couples' work patterns before and during the COVID-19 pandemic (February and April-May), by prepandemic family income level and country. Note: Predicted probabilities based on couple fixed-effects models. Error bars indicate 95% confidence intervals. See Appendix D for full model results

5 | CONCLUSIONS AND DISCUSSION

Recent research focusing on individual-level outcomes has revealed widening gender inequalities in work hours and employment during the COVID-19 pandemic (e.g., Churchill, 2020; Collins et al., 2021; Dias et al., 2020; Qian & Fuller, 2020). Extending existing research, this study is the first to offer cross-national evidence on changes and continuity in couples' work patterns during the pandemic. In so doing, our findings make several important contributions to understanding the impact of the COVID-19 pandemic on the gendered organization of work and employment.

Adding to the literature on household and feminist economics (G. S. Becker, 1991; Molina, 2011), our findings suggest that human capital rather than gender specialization has come to play a more prominent role in shaping couples' paid-work patterns in the wake of the pandemic. During the pandemic, we have seen a substantial increase in the proportion of sole-worker families in which the better-educated partner, irrespective of gender, participated in paid work. This is especially true in the UK where the lockdown measures were more comprehensively and stringently enforced than in the US. The rise of labor specialization predicated on human capital as opposed to traditional gender roles may be a combined result of couples' proactive attempt to maximize economic returns to their human capital and the protective role of human capital in keeping skilled professionals in tele-communicable work. While emerging evidence on the gendered impact of COVID-19 on individuals' employment instills a sense of fear that the pandemic may undo decades of progress toward gender equality (Collins et al., 2021; Qian & Fuller, 2020), our findings ignite a glimmer of hope that the pandemic may have created a condition in which human capital trumps traditional gender roles and thus a catalyst for achieving greater gender equality.

The impact of the pandemic on couples' work patterns varies across the socioeconomic strata. We find that compared to their more affluent and better-educated counterparts, couples at the bottom of the (prepandemic) family income distribution and couples in which neither partner was highly educated experienced a more dramatic increase in the situation where neither partner worked. This is especially true in the UK, perhaps due to the country's more stringent lockdown and business closure policies than the US. This result suggests that the pandemic has exacerbated pre-existing socioeconomic inequalities. It remains to be seen whether couples in the bottom socioeconomic stratum were only temporarily out of work by tracing their long-term trajectory of economic recovery. To aid equitable postpandemic recovery, it would be crucial for governments and employers to attend to the employment needs of low-income and less-educated couples. We also found that the increase of sole-earner couples during the pandemic was much greater among affluent than low-income families. In fact, there was hardly any increase in the prevalence of sole-worker families in the bottom income quartile. As a result, low-income couples were less likely to have moved toward greater gender specialization in paid work during the pandemic. This could be because low-income couples tended to command lower levels of individual human capital and earning power, which meant that both partners needed to participate in paid work, whenever they could, in order to make ends meet.

Given the quantitative nature of our study, we were unable to identify the specific mechanisms underpinning couples' changing work patterns. The observed changes may be a combined result of couples' negotiation or strategic coordination to maximize family well-being and couples' compromise without choice in light of mass layoffs amid business shutdowns and organizational downsizing. Further qualitative research is needed to more fully unpack the nuanced explanations for couples' changing work patterns during COVID-19. Meanwhile, given our focus on couples' paid-work patterns, the question remains as to whether and how changing work arrangements have evolved in tandem with couples' divisions of household and care work. Future data collection and analysis could usefully examine the work–family interface. Such a focus will help ascertain whether the rising importance of human capital in couples' employment arrangements during the pandemic has led to greater gender equality in the division of unpaid labor or an intensified work–family double-bind for educated professional women who remained in work. Moreover, with a focus on the immediate impact of the pandemic, we are not able to determine whether the observed changes may persist or cascade into further changes in the long run.

We have made a first attempt to conduct a comparative study of the pandemic's impact on couples' work patterns, although we are unable to systematically explain differences and similarities between the UK and the US. First, we find that the patterns of change in couples' work patterns were similar between the two countries, suggesting the diffuse impact of the COVID-19 pandemic beyond the confine of specific nation-states. As both the UK and the US are liberal-regime states, our observed similarities between the two countries suggest that the pandemic's impact on couples' paid-work patterns may apply to a broader range of countries adopting a liberal welfare regime (Esping-Andersen, 1990). Future research could usefully expand our scope to examine the interplay between human capital and gender specialization in reshaping couples' work patterns in other types of welfare regimes (e.g., conservative regimes, social democratic regimes). Second, the magnitude of change in couples' work patterns appeared to be greater in the UK than in the US, suggesting that governmental responses to COVID-19 may have shaped couple-level adaptions, coping strategies, and consequences. As social scientists are collecting comparable data across a wide range of countries adopting diverse pandemic mitigation measures, it would be fruitful to more systemically explain cross-national similarities and differences in the pandemic's impacts on couples' work patterns, when such data become available.

While most research so far has focused exclusively on the labor market implications of the COVID-19 pandemic for individual workers (e.g., Churchill, 2020; Collins et al., 2021; Dias et al., 2020; Qian & Fuller, 2020), we have taken a couple-level approach to advance our understanding of the social and economic impacts of the pandemic. Focusing on couples' work patterns, this study acknowledges that gendered patterns of paid work are constructed jointly between partners (Killewald & García-Manglano, 2016; Musick et al., 2020). Our couple-level analysis underlines the fact that people often weather and coordinate their responses to the pandemic as a family. Therefore, it is crucial to understand the impact of the pandemic on family collectives rather than individuals.

ACKNOWLEDGMENTS

Yue Qian acknowledges funding support from the Canadian Institutes of Health Research through the Operating Grant: Canadian 2019 Novel Coronavirus (COVID-19) Rapid Research Funding Opportunity (Funding #: OV7-170372). The United Kingdom Household Longitudinal Survey (Understanding Society) is an initiative funded by the ESRC and various Government Departments and the Understanding Society COVID-19 Survey is funded by the UKRI, with scientific leadership by the ISER, University of Essex, and survey delivery by NatCen Social Research and Kantar Public.

DATA AVAILABILITY STATEMENT

The UK data were made available through the UK Data Archive. The US data were made available through the Integrated Public Use Microdata Series (https://cps.ipums.org/cps/). The Current Population Survey is conducted jointly by the US Census Bureau and the US Bureau of Labor Statistics.

ORCID

Yue Qian https://orcid.org/0000-0003-2120-5403 Yang Hu https://orcid.org/0000-0003-2027-8491

ENDNOTES

- ¹ The average age for our analytical sample is 44 years for women and 46 years for men in the UK, and the respective figures are 42 and 44 in the US.
- ² Little's missing completely at random (MCAR) test showed that the missing values were MCAR (Li, 2013).
- ³ In USOC, respondents were asked to report their average weekly work hours in January–February, April, and May 2020, respectively. The CPS asked respondents to report their work hours during the previous week.
- ⁴ Hereafter, we use "February" to refer to January-February for the UK sample.

⁵ Due to small cell size, we were not able to examine the three-way interactions between time, educational pairing, and family income level.

REFERENCES

- Becker, G. S. (1991). A Treatise on the family. Harvard University Press.
- Becker, G. S. (1993). Human capital: A theoretical and empirical analysis, with special reference to education. University of Chicago Press.
- Becker, P. E., & Moen, P. (1999). Scaling back: Dual-earner couples' work-family strategies. *Journal of Marriage and Family*, 61(4), 995–1007.
- Belfield, C., Britton, J., Buscha, F., Dickson, M., Vignoles, A., Walker, I., & Zhu, Y. (2018). The relative labour market returns to different degrees. Institute for Fiscal Studies. https://assets.publishing.service.gov.uk/government/uploads/system/uploads/attachment_data/file/714517/The_relative_labour_market-returns_to_different_degrees.pdf
- Biroli, P., Bosworth, S., Della Giusta, M., Di Girolamo, A., Jaworska, S., & Vollen, J. (2020). Family life in lockdown. Social Science Research Network. https://papers.ssrn.com/abstract=3636627
- Bittman, M., England, P., Sayer, L., Folbre, N., & Matheson, G. (2003). When does gender trump money? Bargaining and time in household work. *American Journal of Sociology*, 109(1), 186–214.
- Blom, N., & Hewitt, B. (2019). Becoming a female-breadwinner household in Australia: Changes in relationship satisfaction. *Journal of Marriage and Family*, 82(4), 1340–1357.
- Carr, D., & Springer, K. W. (2010). Advances in families and health research in the 21st century. *Journal of Marriage and Family*, 72(3), 743–761.
- Cha, Y. (2010). Reinforcing separate spheres. American Sociological Review, 75(2), 303-329.
- Checchi, D. (2006). The economics of education: Human capital, family background and inequality. Cambridge University Press. Churchill, B. (2020). COVID-19 and the immediate impact on young people and employment in Australia: A gendered analysis. Gender, Work & Organization. 1–12. https://doi.org/10.1111/gwao.12563
- Cocco, F., Strauss, D., & Bruce-Lockhart, C. (2020). Coronavirus plunges eurozone economy into historic recession. Financial Times. https://www.ft.com/content/c45cf867-2821-4d3a-ab48-0bc809f8cf26
- Collins, C., Landivar, L. C., Ruppanner, L., & Scarborough, W. J. (2021). COVID-19 and the gender gap in work hours, *Gender, Work & Organization*. 28(S1), 101–112. https://doi.org/10.1111/gwao.12506
- Dias, F. A., Chance, J., & Buchanan, A. (2020). The motherhood penalty and the fatherhood premium in employment during COVID-19: Evidence from the United States. *Research in Social Stratification and Mobility*, 69, 100542. https://doi.org/10.1016/j.rssm.2020.100542
- DiPrete, T. A., & Buchmann, C. (2013). The rise of women: The growing gender gap in education and what it means for American schools. Russell Sage Foundation.
- England, P., Levine, A., & Mishel, E. (2020). Progress toward gender equality in the United States has slowed or stalled. Proceedings of the National Academy of Sciences of the United States of America, 117(13), 6990–6997.
- Esping-Andersen, G. (1990). The three worlds of welfare capitalism. Princeton University Press.
- Fitzsimons, A. (2017). Gender as a verb: Gender segregation at work. Routledge.
- Flood, S. M., & Pacas, J. D. (2017). Using the annual social and economic supplement as part of a current population survey panel. *Journal of Economic and Social Measurement*, 42(3-4), 225-248.
- Hjálmsdóttir, A., & Bjarnadóttir, V. S. (2020). "I have turned into a foreman here at home." Families and work-life balance in times of Covid-19 in a gender equality paradise. *Gender*, *Work & Organization*, 28, 268–283. https://doi.org/10.1111/gwao.12552
- Hook, J. L. (2015). Incorporating 'class' into work-family arrangements: Insights from and for Three Worlds. *Journal of European Social Policy*, 25(1), 14–31.
- Hu, Y. (2020). Intersecting ethnic and native–migrant inequalities in the economic impact of the COVID-19 pandemic in the UK. Research in Social Stratification and Mobility, 68, 1–6.
- Killewald, A., & García-Manglano, J. (2016). Tethered lives: A couple-based perspective on the consequences of parenthood for time use, occupation, and wages. Social Science Research, 60, 266–282.
- Killewald, A., & Gough, M. (2013). Does specialization explain marriage penalties and premiums? *American Sociological Review*, 78(3), 477–502.
- Killewald, A., & Zhuo, X. (2019). U.S. Mothers' long-term employment patterns. Demography, 56(1), 285-320.
- Kochharn, R. (2020). Telework may save U.S. jobs in COVID-19 downturn, especially among college graduates. Pew Research Center. https://www.pewresearch.org/fact-tank/2020/05/06/telework-may-save-u-s-jobs-in-covid-19-downturn-especially-among-college-graduates/
- Kramer, A., & Kramer, K. Z. (2020). The potential impact of the Covid-19 pandemic on occupational status, work from home, and occupational mobility. *Journal of Vocational Behavior*, 119, 103442. https://doi.org/10.1016/j.jvb.2020. 103442

- Li, C. (2013). Little's test of missing completely at random. The Stata Journal, 13(4), 795-809.
- Lips, H. M. (2013). The gender pay gap: Challenging the rationalizations. Perceived equity, discrimination, and the limits of human capital models. Sex Roles, 68(3-4), 169-185.
- McFall, S. L. (2012). Understanding society—UK household longitudinal study: Wave 1–2, 2009–2011, user manual. University of Essex.
- Molina, J. A. (2011). Household economic behaviors. Springer.
- Musick, K., Bea, M. D., & Gonalons-Pons, P. (2020). His and her earnings following parenthood in the United States, Germany, and the United Kingdom. *American Sociological Review*, 85(4), 639–674.
- Our World in Data. (2020). *Policy responses to the coronavirus pandemic*. https://ourworldindata.org/policy-responses-covid Parpart, J., & Stichter, S. (2016). *Women, employment and the family in the international division of labour*. Palgrave.
- Prime, H., Wade, M., & Browne, D. T. (2020). Risk and resilience in family well-being during the COVID-19 pandemic. American Psychologist, 75(5), 631-643.
- Public Health England. (2020). Guidance for parents and carers on supporting children and young people's mental health and wellbeing during the coronavirus (COVID-19) pandemic. https://www.gov.uk/government/publications/covid-19-guidance-on-supporting-children-and-young-peoples-mental-health-and-wellbeing
- Qian, Y., & Fuller, S. (2020). COVID-19 and the gender employment gap among parents of young children. *Canadian Public Policy*. 46(S2), S89–S101. https://doi.org/10.3138/cpp.2020-077
- Van Bavel, J., Schwartz, C. R., & Esteve, A. (2018). The reversal of the gender gap in education and its consequences for family life. *Annual Review of Sociology*, 44(1), 341–360.
- Winship, C., & Morgan, S. L. (1999). The estimation of causal effects from observational data. *Annual Review of Sociology*, 25(1), 659–706.

AUTHOR BIOGRAPHIES

Yue Qian is an Assistant Professor in sociology at the University of British Columbia. Her research interests focus on social demography, family, and gender. Specifically, she has been studying how gender intersects with family and population processes, such as assortative mating, divisions of labor, and migration, to shape individual wellbeing and social inequality. She has conducted research on both East Asia and North America. Her research has appeared in the American Sociological Review, Journal of Marriage and Family, and Social Science & Medicine.

Yang Hu is a Senior Lecturer in the Department of Sociology, Lancaster University. His research focuses on changing family, gender, and sexual relations, and their intersection with population mobility in a global context. He is an editorial board member of the Journal of Marriage and Family, Sociology, and Sociology Compass. He is author of the book Chinese-British Intermarriage—Disentangling Gender and Ethnicity. His recent publications have appeared in the Journal of Marriage and Family, European Sociological Review, Social & Cultural Geography, and Population, Space and Place.

SUPPORTING INFORMATION

Additional supporting information may be found online in the Supporting Information section at the end of this article.

How to cite this article: Qian, Y., & Hu, Y. (2021). Couples' changing work patterns in the United Kingdom and the United States during the COVID-19 pandemic. *Gender, Work & Organization*, 28(S2), 535–553. https://doi.org/10.1111/gwao.12661



APPENDIX A Sample characteristics

Variable	UK (%)	US (%)
Couple-month level		
April-May (during the pandemic)	62.5	59.5
Couple's work patterns before the pandem	iic	
Both no work	2.7	4.7
Dual worker	35.4	48.1
Male sole worker	16.3	23.0
Male main worker	35.8	13.9
Female main worker	9.8	10.4
Couples' work patterns during the pandem	ic	
Both no work	14.5	10.6
Dual worker	21.2	34.6
Male sole worker	24.2	29.9
Male main worker	20.4	11.4
Female main worker	19.7	13.5
Couple level		
Educational pairing		
Neither partner highly educated	28.2	44.4
Male highly educated only	14.7	9.0
Female highly educated only	21.8	14.8
Both partners highly educated	35.3	31.8
Pre-pandemic family income level		
Bottom 25%	25.0	24.9
Middle 50%	50.0	50.1
Top 50%	25.0	25.0
N (couple-month)	5,835	6,711
N (couple)	2,186	2,718

Note: Column percentages may not add up to 100% due to rounding. Unweighted statistics.

APPENDIX B Couple fixed-effects models predicting couples' work patterns, by country

Predictors	UK	US	UK-US difference (p)
Both no work			
April-May (ref. = February)	0.12***	0.06***	<0.001
	(0.01)	(0.00)	
Constant	0.03***	0.05***	
	(0.00)	(0.00)	
Adjusted R ²	0.66	0.70	
Dual worker			
April-May (ref. = February)	-0.15***	-0.14***	ns
	(0.01)	(0.01)	
Constant	0.36***	0.48***	
	(0.01)	(0.01)	
Adjusted R ²	0.73	0.76	
Male sole worker			
April-May (ref. = February)	0.08***	0.07***	ns
	(0.01)	(0.01)	
Constant	0.16***	0.23***	
	(0.01)	(0.01)	
Adjusted R ²	0.69	0.78	
Male main worker			
April-May (ref. = February)	-0.16***	-0.02***	<0.001
	(0.01)	(0.01)	
Constant	0.36***	0.14***	
	(0.01)	(0.00)	
Adjusted R ²	0.68	0.67	
Female main worker			
April-May (ref. = February)	0.10***	0.03***	<0.001
	(0.01)	(0.01)	
Constant	0.09***	0.10***	
	(0.01)	(0.00)	
Adjusted R ²	0.67	0.70	
N (couple-month)	5,835	6,711	
N (couple)	2,186	2,718	

Note: ns is not statistically significant at the 10% level. Standard errors in parentheses. Linear probability models. Underlying models for Figure 1.

Abbreviation: ref., reference category.

^{***}p < 0.001 (two-tailed tests).

Couple fixed-effects models predicting couples' work patterns, by educational pairing and country APPENDIX C

	Neither HE	111	UK-US	Male HE		UK-US	Female HE		UK-US	Both HE		UK-US
Predictors	¥	SN	diff. (p)	n. N	SN	diff. (p)	NK	ns	diff. (p)	UK	ns	diff. (p)
Both no work												
April-May (ref. = February)	0.21***	0.10***	<0.001	0.13***	0.06***	<0.01	0.11***	0.05***	<0.001	0.05	0.01*	<0.001
	(0.01)	(0.01)		(0.02)	(0.01)		(0.01)	(0.01)		(0.01)	(0.01)	
Constant	0.05***	0.06***		0.02	0.03**		0.01	0.02**		0.02**	0.03***	
	(0.01)	(0.01)		(0.01)	(0.01)		(0.01)	(0.01)		(0.01)	(0.01)	
Adjusted R ²	0.68	0.71		0.61	0.72		0.62	0.68		69.0	69.0	
Dual worker												
April-May (ref. = February)	-0.15***	-0.15***	ns	-0.11***	-0.10***	ns	-0.19***	-0.18***	ns	-0.14***	-0.12***	ns
	(0.01)	(0.01)		(0.02)	(0.02)		(0.02)	(0.02)		(0.01)	(0.01)	
Constant	0.31***	0.41***		0.29***	0.42***		0.39***	0.58***		0.40	0.56***	
	(0.01)	(0.01)		(0.02)	(0.02)		(0.01)	(0.02)		(0.01)	(0.01)	
Adjusted R ²	0.71	0.73		0.74	0.82		0.72	0.72		0.74	0.77	
Male sole worker												
April-May (ref. = February)	0.05**	0.07***	ns	0.15***	0.09***	<0.05	0.07***	0.06***	ns	0.09***	0.06***	<0.10
	(0.02)	(0.01)		(0.02)	(0.02)		(0.02)	(0.02)		(0.01)	(0.01)	
Constant	0.18***	0.29***		0.17***	0.27***		0.15***	0.12***		0.15***	0.19***	
	(0.01)	(0.01)		(0.02)	(0.02)		(0.01)	(0.01)		(0.01)	(0.01)	
Adjusted R ²	0.62	0.76		0.70	0.79		0.70	0.72		0.74	0.82	

APPENDIX C (Continued)

	Neither HE	Ш	UK-US	Male HE		UK-US	Female HE		UK-US	Both HE		UK-US
Predictors	N K	sn	diff. (p)	UK	SN	diff. (p)	¥	ns	diff. (p)	UK	ns	diff. (p)
Male main worker												
April-May (ref. = February)	-0.21***	-0.03***	<0.001	-0.20***	-0.06**	<0.001	-0.14***	-0.00	<0.001	-0.10***	-0.01	<0.001
	(0.02)	(0.01)		(0.02)	(0.02)		(0.02)	(0.02)		(0.01)	(0.01)	
Constant	0.37***	0.13***		0.40***	0.19***		0.34***	0.12***		0.34**	0.14***	
	(0.01)	(0.01)		(0.02)	(0.02)		(0.01)	(0.01)		(0.01)	(0.01)	
Adjusted R ²	89.0	0.63		0.72	0.73		89.0	0.68		89.0	69:0	
Female main worker												
April-May (ref. = February)	0.10***	0.01	<0.001	0.03	0.01	ns	0.16***	0.07***	<0.001	0.11***	0.05***	<0.001
	(0.01)	(0.01)		(0.02)	(0.02)		(0.02)	(0.02)		(0.01)	(0.01)	
Constant	0.08***	0.11***		0.11***	0.09***		0.10***	0.15***		0.09	0.08***	
	(0.01)	(0.01)		(0.01)	(0.01)		(0.01)	(0.01)		(0.01)	(0.01)	
Adjusted R ²	0.62	0.68		0.68	0.72		69.0	0.75		69:0	69.0	
N (couple-month)	1652	2972		698	599		1253	686		2061	2151	
N (couple)	616	1208		321	244		477	402		772	864	
N	- 44 44 444-25	0 1-1:-1	the section of	44	1 1 2 2 2 2		C : 7 2 1	alahan ani da				

Note: ns is not statistically significant at the 10% level. Standard errors in parentheses. Linear probability models. Underlying models for Figure 2. Abbreviations: diff,, difference; HE, highly educated; ref., reference category.

 $^*p < 0.05, \ ^*p < 0.01, \ ^{**}p < 0.001$ (two-tailed tests).

Couple fixed-effects models predicting couples' work patterns, by prepandemic family income level and country APPENDIX D

	Bottom 25%	%	UK-US	Middle 50%		UK-US	Top 25%		UK-US
Predictors	ž	ns	difference (p)	ž	ns	difference (p)	ž	ns	difference (p)
Both no work									
April-May (ref. = February)	0.21***	0.13***	<0.001	0.11***	0.05***	<0.001	0.05***	0.02*	<0.01
	(0.02)	(0.01)		(0.01)	(0.01)		(0.01)	(0.01)	
Constant	0.07***	0.09***		0.01	0.04**		0.01	0.02***	
	(0.01)	(0.01)		(0.01)	(0.00)		(0.01)	(0.01)	
Adjusted R ²	69.0	0.71		0.61	0.71		0.65	0.61	
Dual worker									
April-May (ref. = February)	-0.10***	-0.09***	ns	-0.18***	-0.18***	ns	-0.14***	-0.10***	<0.10
	(0.01)	(0.01)		(0.01)	(0.01)		(0.02)	(0.02)	
Constant	0.19***	0.25***		0.39***	0.54***		0.46***	0.60***	
	(0.01)	(0.01)		(0.01)	(0.01)		(0.01)	(0.01)	
Adjusted R ²	0.64	0.72		0.72	0.73		0.75	0.77	
Male sole worker									
April-May (ref. = February)	0.03	-0.01	<0.10	0.10***	0.11***	ns	0.10***	0.07***	ns
	(0.02)	(0.01)		(0.01)	(0.01)		(0.01)	(0.01)	
Constant	0.27***	0.40		0.13***	0.18***		0.12***	0.16***	
	(0.01)	(0.01)		(0.01)	(0.01)		(0.01)	(0.01)	
Adjusted R ²	99.0	0.78		69:0	0.76		0.73	0.81	

_
℧
Œυ
tinued)
_
-=
S
.0
O
_
Ω
×
_
Δ
=
Z
ш
Д
Д
ΑР

	Bottom 25%	%9	UK-US	Middle 50%	\ 0	UK-US	Top 25%		UK-US
Predictors	¥	ns	difference (p)	¥	ns	(d) eo	¥	NS	difference (p)
Male main worker									
April-May (ref. = February)	-0.21***	-0.03**	<0.001	-0.15***	-0.02*	<0.001	-0.11***	-0.02	<0.001
	(0.02)	(0.01)		(0.01)	(0.01)		(0.02)	(0.01)	
Constant	0.34***	0.12***		0.37***	0.15***		0.35***	0.13***	
	(0.01)	(0.01)		(0.01)	(0.01)		(0.01)	(0.01)	
Adjusted R ²	0.65	99:0		0.69	0.65		0.64	0.70	
Female main worker									
April-May (ref. = February)	0.08***	0.00	<0.001	0.12***	0.04**	<0.001	0.11***	0.03**	<0.001
	(0.02)	(0.01)		(0.01)	(0.01)		(0.01)	(0.01)	
Constant	0.13***	0.14		0.09***	0.09***		0.07***	0.09***	
	(0.01)	(0.01)		(0.01)	(0.01)		(0.01)	(0.01)	
Adjusted R ²	0.67	0.73		0.67	99.0		0.64	0.71	
N (couple-month)	1443	1675		2933	3355		1459	1681	
N (couple)	547	229		1093	1361		546	089	

Note: Standard errors in parentheses, ns is not statistically significant at the 10% level. Linear probability models. Underlying models for Figure 3. Abbreviation: ref., reference category.

 $^*p < 0.05, ^{**}p < 0.01, ^{***}p < 0.001$ (two-tailed tests).