BIOLOGY LETTERS

rsbl.royalsocietypublishing.org

Research





Cite this article: Herrera M, Nanninga GB, Planes S, Jones GP, Thorrold SR, Saenz-Agudelo P, Almany GR, Berumen ML. 2016 Seascape and life-history traits do not predict self-recruitment in a coral reef fish. *Biol. Lett.* **12**: 20160309.

http://dx.doi.org/10.1098/rsbl.2016.0309

Received: 13 April 2016 Accepted: 20 July 2016

Subject Areas:

ecology

Keywords:

larval dispersal, connectivity, parentage, sibship, Kimbe Bay, metapopulation

Author for correspondence:

Marcela Herrera

e-mail: marcela.herrerasarrias@kaust.edu.sa

[†]These authors contributed equally to this study.

Electronic supplementary material is available at http://dx.doi.org/10.1098/rsbl.2016.0309 or via http://rsbl.royalsocietypublishing.org.

THE ROYAL SOCIETY

Marine biology

Seascape and life-history traits do not predict self-recruitment in a coral reef fish

Marcela Herrera^{1,†}, Gerrit B. Nanninga^{1,2,†}, Serge Planes², Geoffrey P. Jones³, Simon R. Thorrold⁴, Pablo Saenz-Agudelo^{1,5}, Glenn R. Almany² and Michael L. Berumen¹

¹Red Sea Research Center, Division of Biological and Environmental Science and Engineering, King Abdullah University of Science and Technology, Thuwal, 23955-6900, Saudi Arabia ²USR 3278 CNRS EPHE, Centre de Recherches Insulaires et Observatoire de l'Environnement (CRIOBE), BP1013 Papetoai, Moorea, French Polynesia

(D) MH, 0000-0001-6021-3989

The persistence and resilience of many coral reef species are dependent on rates of connectivity among sub-populations. However, despite increasing research efforts, the spatial scale of larval dispersal remains unpredictable for most marine metapopulations. Here, we assess patterns of larval dispersal in the angelfish *Centropyge bicolor* in Kimbe Bay, Papua New Guinea, using parentage and sibling reconstruction analyses based on 23 microsatellite DNA loci. We found that, contrary to previous findings in this system, self-recruitment (SR) was virtually absent at both the reef (0.4–0.5% at 0.15 km²) and the lagoon scale (0.6–0.8% at approx. 700 km²). While approximately 25% of the collected juveniles were identified as potential siblings, the majority of sibling pairs were sampled from separate reefs. Integrating our findings with earlier research from the same system suggests that geographical setting and life-history traits alone are not suitable predictors of SR and that high levels of localized recruitment are not universal in coral reef fishes.

1. Introduction

Connectivity in marine metapopulations is predominantly driven by the exchange of pelagic larvae among relatively sedentary adult populations. Recently, the relative importance of dispersal versus local retention of larvae has received considerable attention (e.g. [1,2]), owing to the importance of these processes for gene flow, local demographics and the spatial management of fisheries [3].

To date, numerous studies have produced estimates of self-recruitment (SR; the proportion of all sampled recruits at a given location that had been locally produced) from different systems in a variety of coral reef fishes (figure 1). These studies have shown that levels of SR can be highly variable temporally both within a species [4,5] and among closely related species with similar life-history traits. Within anemonefishes of the genus *Amphiprion* alone, estimates of SR range from 0% [6] to 65% [7]. On the other hand, SR rates may also be remarkably consistent over time within species [8,9] and even among species with very different life-history characteristics [10].

The reef systems around Kimbe Island in Kimbe Bay, Papua New Guinea, have thus far produced remarkably consistent estimates of high SR for coral reef fishes. In this system, two species, albeit with different dispersal potential (*Amphiprion percula*: benthic brooder, pelagic larval duration (PLD) \approx 12 days,

© 2016 The Authors. Published by the Royal Society under the terms of the Creative Commons Attribution License http://creativecommons.org/licenses/by/4.0/, which permits unrestricted use, provided the original author and source are credited.

³ARC Centre of Excellence for Coral Reef Studies, James Cook University, 4811 Townsville, Queensland, Australia ⁴Biology Department, Woods Hole Oceanographic Institution, Woods Hole, MA 02543, USA

⁵Instituto de Ciencias Ambientales y Evolutivas, Universidad Austral de Chile, 5090000 Valdivia, Chile

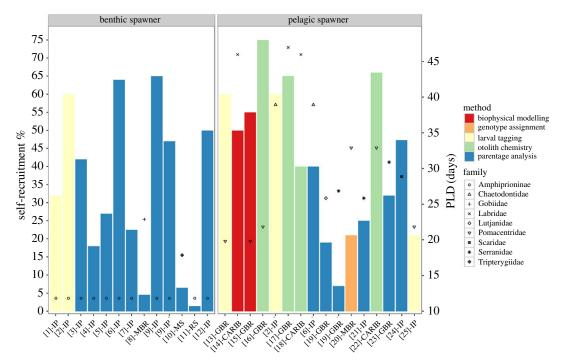


Figure 1. Self-recruitment (SR) estimates in coral reef fishes with different spawning modes (shown are the highest SR values (%) reported in each publication). Bar colours indicate the method used; symbols show the average pelagic larval duration (PLD) for each corresponding family. Labels on the *x*-axis correspond to the source (according to the reference list in the electronic supplementary material) and study regions: IP, Indo-Pacific; MBR, Mesoamerican Barrier Reef; MS, Mediterranean Sea; RS, Red Sea; GBR, Great Barrier Reef and CARIB, Caribbean.

high-site fidelity; butterflyfish *Chaetodon vagabundus*: pelagic spawner, PLD \approx 38 days, large home range), were shown to exhibit high, consistent and remarkably similar SR levels over time [8,10,11], warranting the question whether Kimbe Island might be a hotspot for localized recruitment.

Here, we investigated patterns of local dispersal in Kimbe Bay in a third species of coral reef fish, the bicolor angelfish *Centropyge bicolor* (Pomacentridae), with similar life-history characteristics as *C. vagabundus* (pelagic spawner, PLD = 29–34 days [12]). We thus aimed to investigate the relative importance of seascape (defined here as the geographical setting of the habitat matrix) and specific life-history traits as determinants of SR in coral reef fishes.

2. Material and methods

Tissue samples of adult and recently settled C. bicolor were collected in April 2013 from nine different reef sites in Kimbe Bay (electronic supplementary material, figure S1 and table S1). In total, 255 potential parents and 426 juveniles were sampled. All 681 individuals were genotyped at 23 variable microsatellite loci (following [13]). We performed two types of kinship analyses: parentage and sibship. A maximum-likelihood approach was used to determine parent-offspring assignments as implemented in the software platform FAMoz [14]. Sibling groups within the juvenile sample pool were identified using COLONY [15]. Full sibship was accepted upon a posterior probability exceeding 0.75. If localized recruitment was common in our study system, we would expect to find high numbers of siblings within short distances of each other (recruiting together) and the opposite if dispersal rates were high [16]. A χ^2 test was implemented to assess differences in the proportions of sibling pairs and the entire juvenile sample at different distance classes.

Spatial autocorrelation performed in Genalex [17] was used to test the hypothesis of a random spatial distribution of the sampled juveniles by assessing the pairwise genetic similarity of individuals at different geographical distance classes. Samples were binned into 5 km distance class sizes, roughly resembling

the real distances between islands. We ran $10\,000$ permutations to determine the 95% confidence intervals (CIs) around the null hypothesis of no spatial autocorrelation and 1000 bootstraps to estimate the 95% CIs of the autocorrelation index r for each distance class. Detailed descriptions of the methods are provided in the electronic supplementary material.

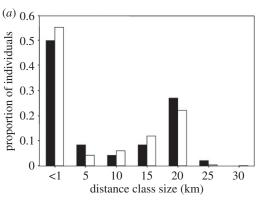
3. Results

Both Colony and FaMoz analyses yielded only two parent-offspring assignments (both single parents). One juvenile collected at Tuare Island was assigned to a parent sampled from the same location. At the reef scale of Tuare Island ($ca~0.15~\rm km^2$), this is equivalent to approximately 0.4-0.5% SR (considering that we had sampled 60-80% of the adult population). The other assigned juvenile travelled approximately $10~\rm km$ northwest from a parent on South Bay Reef to also settle at Tuare Island. At the lagoon scale of all our sampling sites (approx. $700~\rm km^2$), this equates to 0.5-0.8% SR (or 0.06% total if we consider SR at each reef individually).

Sibship analysis performed in Colony confidently identified three pairs as full siblings; a further 42 pairs and one triplet had similar likelihoods of being full or half siblings. Of these potential sibling pairs, 53% recruited to separate reefs. The proportions of sibling pairs across distance classes closely matched that of all sampled juveniles (p = 0.99; figure 2a). Autocorrelation coefficients for all distance classes were close to zero and non-significant (figure 2b), suggesting that the genotype distribution of juveniles was spatially random across the study system.

4. Discussion

In contrast to virtually all previous studies on larval dispersal in Kimbe Bay, reporting consistently high levels of SR in different



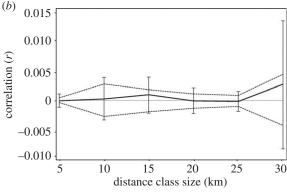


Figure 2. (a) Proportion of sibling pairs (black bars) and the entire juvenile sample (white) at 5 km distance classes. (b) Correlogram of the autocorrelation index r (black line) as a function of geographical distance for 426 juveniles in Kimbe Bay. The dashed lines represent the 95% CIs of the null hypothesis of a random distribution. Error bars represent the 95% CI determined by bootstrapping.

species of coral reef fishes [8,10,11], we found a near lack of SR and no apparent spatial structure in recruitment. Our results indicate that SR and local scale genetic connectivity patterns in coral reef fishes cannot readily be predicted from the local seascape or dispersal potential, commonly estimated from lifehistory traits such as reproductive mode and PLD. Instead, our findings suggest that other biological characteristics may deserve more attention, including larval and adult behaviour and mating and settlement strategies [18]. Local currents may be highly variable around coral reefs, leading to large temporal variability in settlement patterns of reef fishes [4,5,19]. While sampling did take place during the same season (spring) as in previous studies conducted in the region, we cannot rule out that annual variability in local oceanography may have led to differential settlement patterns in this study. A direct comparison of genetic data collected simultaneously on an anemonefish, A. percula, in the same reef system will give interesting insights in this regard (data not available yet). Either way, our findings highlight the unpredictable nature of connectivity and the need for further temporally replicated inter-species comparisons.

Recent research has focused mostly on seascape as a predictor of SR in coral reef fishes [9,20,21]. In theory, more isolated habitats would receive relatively higher levels of SR because of a lack of recruits from external sources [22]. This study, however, adds to the emerging notion that high levels of SR are not a universal phenomenon and that, regardless of the spatial setting of the habitat matrix, it cannot be assumed that populations will be able to be sustained by local production alone [7,16,20]. Consistent with the lack of local recruitment, C. bicolor seems to exhibit high levels of gene flow across the study area with no significant genetic structure among sites (electronic supplementary material, figure S2) and a seemingly random spatial distribution of recruitment (figure 2b).

The proportion of sibling pairs found in the juvenile sample was unusually high (approx. 25%). While we cannot make direct inferences about the origin of these individuals, the high proportion suggests that relatively few parents are responsible for successful juvenile recruitment. While the spatial distribution of sibling pairs seems to indicate local scale recruitment patterns

(figure 2a) [16], it is important to note that more than 43% of these sibling pairs had equal probabilities of being half-siblings only. Moreover, the distribution of the proportion of sibling pairs at different distance classes closely resembled that of the entire juvenile sample, suggesting that the observed patterns simply reflected the spatial arrangement of juveniles in the study area. Overall, we urge caution when interpreting spatial sibling distribution in terms of dispersal scales.

By showing diametrically different patterns of local recruitment in a seemingly high SR system, we show that similar life-history traits (PLD and spawning mode) and/or the spatial structure of the habitat matrix cannot be assumed to serve as predictors for levels of SR in coral reef fishes. Understanding the physical and biological mechanisms underlying differences in SR is critical for the conservation of marine biodiversity through the design of networks of marine reserves. We therefore urge caution when using life history and/or seascape as predictors for SR in management decisions.

Ethics. Collection of specimens was conducted under ethical approval from James Cook University (approval no. A1643) and followed all guidelines for the country in which it took place.

Data accessibility. Genotypic raw data is available at the Dryad Digital Repository: http://dx.doi.org/10.5061/dryad.f5r0p [23].

Authors' contributions. S.P., G.P.J., S.R.T., G.R.A., M.L.B. and P.S.-A. conceived and designed the study. G.B.N., P.S.-A. and M.L.B. collected the samples. M.H. conducted the laboratory work. M.H., G.B.N. and P.S.-A. analysed the data. M.H. and G.B.N. wrote the manuscript with input from all authors. All authors agree to be held accountable for the content herein and gave approval for publication.

Competing interests. We declare we have no competing interests.

Funding. This study was supported by KAUST baseline research funds (to M.L.B.) and a KAUST Special Partnership Collaborative Fellowship (to M.L.B. and P.S.-A.). Additional funding was provided by Australian Research Council funding to G.P.J. and NSF grant nos. OCE0928442 and OCE1031256 to S.R.T.

Acknowledgements. We thank the KAUST Biosciences Core Laboratory for technical assistance; S. Agrawal and Y. J. Liew for helpful discussions that greatly improved the manuscript. For support in the field, we thank the crew of the M. V. FeBrina and the staff at Walindi Resort and Mahonia Na Dari Research Station, as well as M. Srinivasan and our colleagues aboard the FeBrina 2013 cruise.

References

- 1. Mora C, Sale PF. 2002 Are populations of coral reef fish open or closed? Trends Ecol. Evol. 17, 422-428. (doi:10.1016/S0169-5347(02)02584-3)
- Burguess SC et al. 2014 Beyond connectivity: how empirical methods can quantify population persistence to

- Hastings A, Botsford LW. 2006 Persistence of spatial populations depends on returning home. Proc. Natl Acad. Sci. USA 103, 6067-6072. (doi:10.1073/pnas.
- 4. Cuif M, Kaplan DM, Fauvelot C, Lett C, Vigliola L. 2015 Monthly variability of self-recruitment for a coral reef damselfish. Coral Reefs 34, 759-770. (doi:10.1007/s00338-015-1300-4)
- 5. Hogan JD, Thiessen RJ, Slae PF, Heath DD. 2012 Local retention, dispersal and fluctuating connectivity among populations of coral reef fish. *Oecologia* **168**, 61-71. (doi:10.1007/s00442-011-2058-1)
- Nanninga G, Saenz-Agudelo P, Zhan P, Hoteit I, Berumen ML. 2015 Not finding Nemo: limited reefscale retention in a coral reef fish. Coral Reefs 34, 383 - 392. (doi:10.1007/s00338-015-1266-2)
- 7. Madduppa HH, Timm J, Kochzius M. 2014 Interspecific, spatial and temporal variability of selfrecruitment in anemonefishes. PLoS ONE 9, e90648. (doi:10.1371/journal.pone.0090648)
- Berumen ML, Almany GR, Planes S, Jones GP, Saenz-Agudelo P, Thorrold SR. 2012 Persistence of self-recruitment and patterns of larval connectivity in a marine protected area network. Ecol. Evol. 2, 444-452. (doi:10.1002/ece3.208)
- Saenz-Agudelo P, Jones GP, Thorrold SR, Planes S. 2012 Patterns and persistence of larval retention and connectivity in a marine fish metapopulation. Mol. Ecol. 21, 4695-4705. (doi:10.1111/j.1365-294X.2012.05726.x)
- 10. Almany GR, Berumen ML, Thorrold SR, Planes S, Jones GP. 2007 Local replenishment of coral reef

- fish populations in a marine reserve. Science 316, 742 – 744. (doi:10.1126/science.1140597)
- 11. Planes S, Jones GP, Thorrold SR. 2009 Larval dispersal connects fish populations in a network of marine protected areas. Proc. Natl Acad. Sci. USA **106**, 5693 – 5697. (doi:10.1073/pnas.0808007106)
- 12. Thresher RE, Brothers EB. 1985 Reproductive ecology and biogeography of Indo-West Pacific angelfishes (Pisces: Pomacanthidae). Evolution 39, 878-887. (doi:10.2307/2408687)
- 13. Herrera M, Saenz-Agudelo P, Nanninga GB, Berumen ML. 2015 Development of polymorphic microsatellite loci for conservation genetic studies of the coral reef fish Centropyge bicolor. J. Fish. Biol. **87**, 748 – 753. (doi:10.1111/jfb.12694)
- 14. Gerber S, Chabrier P, Kremer A. 2003 FAMOZ: a software for parentage analysis using dominant, codominant and uniparentally inherited markers. Mol. Ecol. Notes 3, 479-481. (doi:10.1046/j.1471-8286.2003.00439.x)
- 15. Jones O, Wang J. 2010 COLONY: a program for parentage and sibship inference from multilocus genotype data. *Mol. Ecol. Res.* **10**, 551–555. (doi:10.1111/j.1755-0998.2009.02787.x)
- 16. Schunter C, Pascual M, Garza JC, Raventos N, Macpherson E. 2014 Kinship analyses identify fish dispersal events on a temperate coastline. Proc. R. Soc. B 281, 20140556. (doi:10.1098/rspb. 2014.0556)
- 17. Peakall R, Smouse PE. 2012 GENALEx6.5: genetic analysis in Excel. Population genetic software for teaching and research: an update. Bioinformatics 28, 2537 - 2539. (doi:10.1093/bioinformatics/bts460)

- 18. Galarza JA, Carreras-Carbonell J, Macpherson E, Pascual M, Roques S, Turner GF, Rico C. 2012 The influence of oceanographic fronts and early-lifehistory traits on connectivity among littoral fish species. Proc. Natl Acad. Sci. USA 106, 1473 – 1478. (doi:10.1073/pnas.0806804106)
- 19. Cuif M et al. 2014 Wind-induced variability in larval retention in a coral reef system: a biophysical modelling study in the South-West Lagoon of New Caledonia. *Progr. Oceanogr.* **122**, 105 – 115. (doi:10. 1016/j.pocean.2013.12.006)
- 20. D'Aloia CC, Bogdanowicz SM, Majoris JE, Harrison RG, Buston PM. 2013 Self-recruitment in a Caribbean reef fish: a new method for approximating dispersal kernels accounting for seascape. Mol. Ecol. 22, 2563 – 2572. (doi:10.1111/ mec.12274)
- 21. Pinsky ML, Palumbi SR, Andrefouet S, Purkis SJ. 2012 Open and closed seascapes: where does habitat patchiness create populations with high fractions of self-recruitment? Ecol. Appl. 22, 1257 – 1267. (doi:10.1890/11-1240.1)
- 22. White C, Selkoe KA, Watson J, Siegel DA, Zacherl DC, Toonen RJ. 2010 Ocean currents help explain population genetic structure. Proc. R. Soc. B 277, 1685 – 1694. (doi:10.1098/ rspb.2009.2214)
- Herrera M, Nanninga GB, Planes S, Jones GP, Thorrold SR, Saenz-Agudelo P, Almany GR, Berumen ML. 2016 Data from: seascape and lifehistory traits do not predict self-recruitment in a coral reef fish. Dryad Digital Repository. (doi:10. 5061/dryad.f5r0p)