Potential Economic Viability of Two Proposed Rifapentine-Based Regimens for Treatment of Latent Tuberculosis Infection

David P. Holland^{1,2,*}, Gillian D. Sanders¹, Carol D. Hamilton^{1,2,3}, Jason E. Stout^{1,2}

1 Department of Medicine, Duke University Medical Center, Durham, North Carolina, United States of America, 2 Division of Infectious Diseases, Duke University Medical Center, Durham, North Carolina, United States of America, 3 Family Health International, Research Triangle Park, North Carolina, United States of America

Abstract

Rationale: Rifapentine-based regimens for treating latent tuberculosis infection (LTBI) are being considered for future clinical trials, but even if they prove effective, high drug costs may limit their economic viability.

Objectives: To inform clinical trial design by estimating the potential costs and effectiveness of rifapentine-based regimens for treatment of latent tuberculosis infection (LTBI).

Methods: We used a Markov model to estimate cost and societal benefits for three regimens for treating LTBI: Isoniazid/rifapentine daily for one month, isoniazid/rifapentine weekly for three months (self-administered and directly-observed), and isoniazid daily for nine months; a strategy of "no treatment" used for comparison. Costs, quality-adjusted life-years gained, and instances of active tuberculosis averted were calculated for all arms.

Results: Both daily isoniazid/rifapentine for one month and weekly isoniazid/rifapentine for three months were less expensive and more effective than other strategies under a wide variety of clinically plausibly parameter estimates. Daily isoniazid/rifapentine for one month was the least expensive and most effective regimen.

Conclusions: Daily isoniazid/rifapentine for one month and weekly isoniazid/rifapentine for three months should be studied in a large-scale clinical trial for efficacy. Because both regimens performed well even if their efficacy is somewhat reduced, study designers should consider relaxing non-inferiority boundaries.

Citation: Holland DP, Sanders GD, Hamilton CD, Stout JE (2011) Potential Economic Viability of Two Proposed Rifapentine-Based Regimens for Treatment of Latent Tuberculosis Infection. PLoS ONE 6(7): e22276. doi:10.1371/journal.pone.0022276

Editor: Pere-Joan Cardona, Fundació Institut Germans Trias i Pujol; Universitat Autònoma de Barcelona CibeRES, Spain

Received April 13, 2011; Accepted June 18, 2011; Published July 18, 2011

Copyright: © 2011 Holland et al. This is an open-access article distributed under the terms of the Creative Commons Attribution License, which permits unrestricted use, distribution, and reproduction in any medium, provided the original author and source are credited.

Funding: The study was funded by National Institutes of Health grant 5K01Al083782-02. The funders had no role in study design, data collection and analysis, decision to publish, or preparation of the manuscript.

Competing Interests: The authors have declared that no competing interests exist.

* E-mail: david.p.holland@duke.edu

Introduction

Treatment of latent tuberculosis infection (LTBI) with isoniazid has long been established as an effective means to prevent the development of active tuberculosis [1,2,3] and is currently the standard of care in the United States and other high income countries [4,5]. While such treatment clearly prevents TB-related morbidity and mortality, from a purely economic standpoint treating a case of LBTI is also less expensive than treating a case of active TB [6,7,8] and is therefore both economically and clinically desirable. Even accounting for the necessity of treating multiple individuals with LTBI to prevent one instance of active TB, currently-recommended regimens are expected to be cost-saving compared to a strategy of no treatment [6].

Despite its proven benefit, the overall utility of isoniazid monotherapy has been limited, as nearly half of patients started on isoniazid fail to complete a full course.[9,10] Shorter regimens lead to improved completion rates [10,11] but are not always costeffective [7]. Therefore, it would be prudent to demonstrate the economic viability of any proposed regimen prior to testing it in a large-scale clinical trial.

Recently, new interest has focused on regimens containing rifamycins, particularly rifapentine, for LTBI treatment [12,13]. A recently-completed large-scale clinical trial of isoniazid plus rifapentine given weekly for three months (the PREVENT TB study) found the efficacy of this shorter regimen to be non-inferior to isoniazid monotherapy but with much better completion rates [14]. However, in this study directly-observed therapy (DOT) was used to improve adherence, greatly increasing the regimen's cost. Another option, self-administered isoniazid plus rifapentine given daily for one month, has been proven efficacious in the murine model [15] and is currently being considered for study in patients with human immunodeficiency virus infection. Because this regimen is not intermittent, it could be given without DOT (current guidelines recommend DOT for all intermittent regimens [4]) and would be even shorter, perhaps increasing completion rates even further.

Of course, these advantages are currently only theoretical, and they come with a price. Daily rifapentine is relatively expensive, so Table 1. Base-case parameters and probabilities used in the model.

Variable	Base-Case Estimate	Range	Reference
Lifetime probability of TB activation	0.06	0.06-0.4	[4,17,18,19]
TB risk reduction from 9H-SAT daily:			
0–2 months	0		[16]
3–5 months	0.21	0.14-0.21	[16]
6–8 months	0.69	0.44-0.69	[16]
9 months	0.93	0.60-0.93	[16]
TB risk reduction from 3HP weekly (SAT or DOT):			
0–1 months	0		(assumed)
2 months	0.47		(interpolated)
3 months	0.93	0.60-0.93	[14]
TB risk reduction from 1HP-SAT daily:			
0 months	0		(assumed)
1 months	0.93	0.6–0.93	(assumed)
Probability of non-adherence (other than toxicity):			
9H-SAT daily	0.47	0–1	[9,20]
3HP-DOT weekly	0.10	0–1	[14]
3HP-SAT weekly	0.13	0–1	[16], assumed
1HP-SAT weekly	0.05	0–1	(assumed)
Probability of severe toxicity (treatment stops):			
9H-SAT daily	0.014	0.001-0.2	[9,14,16]
3HP weekly (SAT or DOT)	0.05	0.006-0.03	[14]
1HP-SAT daily	0.02	0.005-0.10	(assumed)
Probability of hospitalization after severe toxicity	0.015	0.01-0.02	[21]
Probability of death due to drug toxicity	0.003	0-0.01	[16,21]
Probability of extended treatment (active disease)	0.124		[22]
Probability of death from TB	0.04	0.03-0.05	[23]
Number of secondary cases per active case	1.2	0-1.2	[16,24]

9H = isoniazid daily for 9 months, 3HP = isoniazid plus rifapentine weekly for 3 months, 1HP = isoniazid plus rifapentine daily for 1 month. SAT = self-administered therapy, DOT = directly-observed therapy.

doi:10.1371/journal.pone.0022276.t001

any benefits from this new regimen would need to be sufficient to offset this higher cost. *Post hoc* cost-effectiveness analysis has traditionally been utilized for answering questions related to the economic viability of new interventions or strategies, but in an effort to increase the efficiency of clinical trial design, we propose a "*pre hoc*" cost-effectiveness analysis of two rifapentine-containing regimens to determine thresholds of key parameters that would determine the regimens' economic viability. Consideration of these thresholds can help study planners determine which treatment options have the greatest potential of economic viability and therefore should be of highest priority.

Methods

We modified a previously-described Markov model created with TreeAge Pro 2009 (release 1.0.2; TreeAge Software, Inc., Williamstown, MA) to compare the costs, effectiveness, and costeffectiveness of four different regimens for treating a cohort of individuals recently infected with TB:

- Isoniazid 300 mg daily for 9 months, self-administered (9H-SAT daily, 270 doses)
- 2. Isoniazid 900 mg plus rifapentine 900 mg once-weekly for 3 months, self-administered (3HP-SAT weekly, 12 doses)

- 3. Isoniazid 900 mg plus rifapentine 900 mg once-weekly for 3 months, by directly-observed therapy (3HP-DOT weekly, 12 doses)
- 4. Isoniazid 300 mg plus rifapentine 600 mg daily for 1 month, self-administered (1HP-SAT daily, 30 doses).

Full details of the model (including schematic) are described elsewhere [6] but briefly, all individuals in the hypothetical cohort were assumed to start "on treatment." Patients were moved to "off

Table 2. Utility adjustments for events occurring in the
model, expressed as fractions of a life-year.

Event	Adjustment	Range	Reference
LTBI treatment	0.97	0.95–0.97	[25]
Treatment-limiting toxicity	0.75	0.65-085	(assumed)
Hospitalization	0.50	0.40-0.60	(assumed)
Treatment of active TB	0.90	0.64-0.93	[25]
Prior TB	0.95	0.85–1	(assumed)

doi:10.1371/journal.pone.0022276.t002

Table 3. Costs in US\$ associated with treating latent TBinfection.

		-	
	Estimate	Range	Reference
9H-SAT daily cost per month:			
Number of doses	30		
Medications	\$1.20		[26]
Monthly visit*	\$26.52		[8]
DOT	\$0		
Total	\$27.72	\$20-34	
3HP-DOT weekly cost per month	\$174.62	\$131-218	
Number of doses	4		
Medications	\$53.68		[26]
Monthly visit*	\$26.52		[8]
DOT	\$96.30		[27,28]
Total	\$176.50	\$133-221	
3HP-SAT weekly cost per month:			
Number of doses	4		
Medications	53.68		[26]
Monthly visit*	\$26.52		[8]
DOT	\$0		
Total	\$80.20	\$60-100	
1HP-SAT daily cost per month:			
Number of doses	30		
Medications	\$267.30		[26]
Monthly visit*	\$26.52		[8]
DOT	\$0		
Total	\$293.81	\$220-367	
Severe toxicity costs:			
Lab monitoring (4 @\$41.20)	\$164.80	\$124-206	[8]
Hospitalization (7 days)	\$5,537.84	\$4,153–\$6,922	[29]

*Average cost of routine monitoring and evaluation for mild toxicity under the assumption that 40% of individuals will require monthly monitoring of transaminases and 1.4% will have toxicity that will require a physician visit but not result in treatment discontinuation.

doi:10.1371/journal.pone.0022276.t003

treatment" once they completed their regimen, experienced severe toxicity, or stopped due to non-adherence. All individuals were at risk of developing active TB, although that risk was decreased by treatment with each of the regimens; partial protection was afforded to patients who stopped treatment early in the 9H [16] or 3HP (assumed) arms (see Table 1). Persons who developed active TB were at risk of dying from TB during their treatment period, but their risk of death reverted to age-specific mortality once treatment was completed. We assumed that all individuals with active TB who did not die were successfully treated and did not relapse.

Costs were updated to 2011 U.S. dollars, and efficacy, toxicity, and adherence parameters for 3HP-DOT weekly were updated based on the recently-completed clinical trial [14]. Base-case parameter estimates are shown in Table 1, utility adjustments are shown in Table 2, and base-case estimates for costs (U.S.) are shown in Tables 3 and 4.

Sensitivity analyses focused on parameters of the two trial regimens (daily isoniazid/rifapentine for one month and weekly isoniazid/ rifapentine for 3 months) in an effort to determine threshold values above/below which these combinations would no longer be

Table 4. Costs in US\$ associated with treating active TB.

	Total cost	Range	Reference
Diagnosis	\$466.01	\$350–583	[27]
Inpatient treatment	\$10,402.37	\$7,802-13,003	[27]
Outpatient (months 1 & 2)	\$299.25	\$224-374	[27]
Outpatient treatment (months 3+)	\$261.01	\$196-326	[27]
Contact tracing/testing	\$488.65	\$366–611	[28,30]
Total per case - 6 months	\$13,000		
Total per case - 9 months	\$13,783		

doi:10.1371/journal.pone.0022276.t004

economically viable when compared to standard therapy (nine months of isoniazid) or to each other. Ranges for parameter estimates were taken from the available literature (U.S.) where available; where no literature was available, ranges were assumed as an approximation based on clinical judgment. Ranges for costs were determined by adding and subtracting 25% to the base-case estimate.

The model was run with cycles of one month duration over the life of each patient, and cohort analysis was used to calculate costs, quality-adjusted life-years (QALYs), and number of active cases. We followed recommendations from the Panel on Cost Effectiveness in Health and Medicine as appropriate [31]. Because we were interested in cost-saving regimens, a willingness-to-pay threshold of \$0 was selected; therefore, in our analysis only regimens that were both more effective and less expensive than the standard of care ("dominant") were considered a good use of resources.

Results

The base-case costs, QALYs, and incremental cost-effectiveness of the evaluated strategies are shown in Table 5 and Figure 1. All drug regimens dominated the "no treatment" strategy. The other regimens are summarized as follows:

- 1. 1HP-SAT daily dominated all other drug regimens
- 2. 3HP-SAT dominated 9H-SAT daily
- 3. 3HP-DOT weekly was more effective than 9H-SAT daily at a cost of \$1,415 per QALY.

Sensitivity analysis

Pairwise comparisons were made between trial regimens and established regimens, and thresholds were calculated for key parameters above/below which the trial regimens were no longer cost-saving.

Adherence. If the adherence for 1HP-SAT daily is below 83% (base-case estimate = 95%), that regimen no longer dominates 3HP-SAT weekly; if its adherence is less than 71%, it no longer dominates 9H-SAT daily. If the adherence for 3HP-SAT weekly is below 70% (base-case estimate = 87%), it no longer dominates 9H-SAT daily, and below 67% it no longer dominates 3HP-DOT weekly.

Efficacy. Assuming base-case values for other parameters, the efficacy of 1HP-SAT daily could be as low as 81% (base-case estimate = 87%) and it would still dominate all other regimens; its efficacy could be as low as 70% and still dominate 9H-SAT daily.

Toxicity. If the rate of severe toxicity for 1HP-SAT daily is above 7% (base-case estimate = 2%), 3HP-SAT becomes the preferred regimen, though 1HP-SAT daily continues to dominate 9H-SAT daily until its rate of severe toxicity exceeds 10%. There

Table 5. Costs, effectiveness, and incremental cost-effectiveness ratios for the four drug regimens in order of increasing effectiveness, referenced to the strategy of "no treatment."

Regimen	Cost per contact	Incremental cost	Effectiveness (QALYS)	Incremental effectiveness (QALYS)	Incremental cost- effectiveness ratio (\$ per QALYS)	Cases of active TB per 1000 contacts
No treatment	\$1,589	(ref)	22.61149	(ref)	(Dominated)	64
9H	\$724	-\$865	22.64937	0.037884	(Dominated)	22
3HP-SAT	\$562	-\$162	22.66685	0.017472	(Dominated)	15
3HP-DOT	\$754	\$192	22.66836	0.001511	(Dominated)	13
1HP	\$392	-\$362	22.67849	0.010128		10

doi:10.1371/journal.pone.0022276.t005

were no thresholds for toxicity of 3HP within the specified sensitivity analysis range (0.6%-3%).

A two-way sensitivity analysis was done to assess the tradeoff between adherence and efficacy of 1HP-SAT daily and is shown in Figure 2. Also, under the assumption that all regimens are equally efficacious, a two-way sensitivity analysis was performed to show the effect of various adherence adjustments to the trial regimens 1HP-SAT daily and 3HP-SAT weekly; the strategy graph is shown in Figure 3.

Varying the model's costs and utilities in one-way sensitivity analyses over the range of estimates did not identify any thresholds where the recommended therapy would change. Likewise, varying the number of secondary cases per active case over the specified range did not identify any thresholds.

Discussion

In our model, 1HP-SAT daily (isoniazid plus rifapentine selfadministered daily for one month) was cost-saving compared to other options under a wide range of clinically plausible scenarios. Moreover, assuming high rates of adherence to this regimen, even if it was only 81% efficacious (compared to 93% for 9H-SAT daily) it would still maintain its overall economic advantage. 3HP-SAT weekly (Isoniazid plus rifapentine self-administered once-weekly for three months) also performed well compared to established regimens.

These results have important implications for proposed future clinical trials. First, they suggest that trials of 1HP-SAT daily and 3HP-SAT weekly are warranted, as successful demonstration of the efficacy of either proposed regimen would produce an option for treating LTBI that would be cost-saving compared to currently-available regimens. Second, the results indicate that tight non-inferiority bounds for efficacy would not be necessary, allowing for reduced sample size and a less expensive study.

A significant limitation of our study is that the point estimates for several parameters related to the proposed regimens are assumed. However, we chose these values merely as starting points for our analysis; the primary goal of our trial was to determine

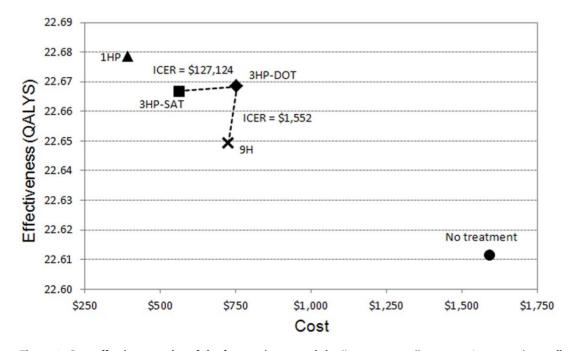


Figure 1. Cost-effectiveness plot of the four regimens and the "no treatment" strategy. Incremental cost-effectiveness ratios (ICER) are represented by the inverse slope of the dotted and dashed lines between strategies. *Abbreviations:* 9H = isoniazid daily for 9 months, 3HP = isoniazid plus rifapentine weekly for 3 months, 1HP = isoniazid plus rifapentine daily for 1 month. SAT = self-administered therapy, DOT = directly-observed therapy. doi:10.1371/journal.pone.0022276.g001

PLoS ONE | www.plosone.org

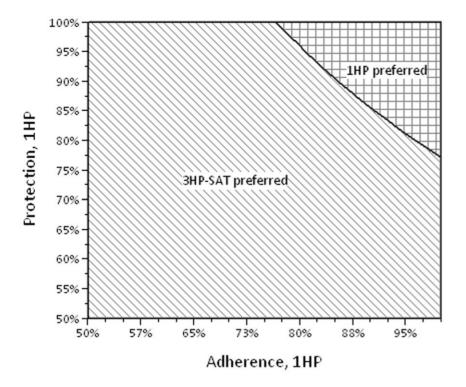


Figure 2. Two-way sensitivity analysis strategy graph comparing risk reduction and adherence for isoniazid/rifapentine daily for one month (1HP). The clear area shows combinations of adherence and risk reduction for 1HP that are high enough that 1HP is a cost-saving regimen. In the cross-hatched area, all combinations of adherence and risk reduction for 1HP are too low, so isoniazid/rifapentine monthly for 12 weeks self-administered (3HP-SAT) is preferred regimen. doi:10.1371/journal.pone.0022276.g002

thresholds for these parameters that would make the regimens favorable or not favorable. Because our results suggest that the proposed regimens are economically advantageous over a wide

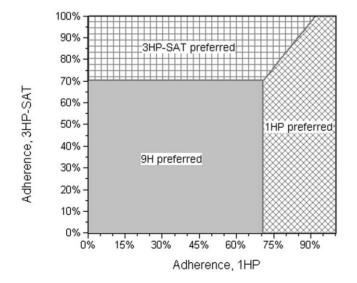


Figure 3. Two-way sensitivity analysis strategy graph comparing adherence for isoniazid/rifapentine daily for one month (1HP) vs. isoniazid/rifapentine weekly for three months selfadministered (3HP-SAT). In the diagonal cross-hatched area, 1HP is cost-saving and therefore the preferred regimen. In the horizontal cross-hatched area, 3HP-SAT is cost-saving. In the shaded area, neither regimen is cost-saving when compared to isoniazid monotherapy daily for nine months (9H), which is the preferred regimen. doi:10.1371/journal.pone.0022276.q003

range of estimates, we believe that any trial that would demonstrate the efficacy of these regimens would likely show adherence and toxicity values within the acceptable range shown in our study.

Another limitation of our study is that it is based on U.S. data and is therefore applicable only to similar settings. How these regimens would perform in areas of the world with high rates of reinfection is unknown. Also, we assumed the ability to accurately exclude active TB among members of the cohort. In areas of the world where diagnostic capability is somewhat limited, there may be an increased risk of drug resistance (possibly rifamycin resistance) among patients who develop active disease, which could dramatically alter costs. Further studies of these regimens in other areas of the world would be warranted.

We used drug costs from 2011 U.S. public health pricing. While drug prices are fluid, they tend to trend down over time. Because isoniazid is already very inexpensive, the primary driver of the cost difference among regimens is rifapentine; if it becomes cheaper, our results would only become more robust.

It is possible that TB reactivation rates in the contemporary era within the United States are significantly less than the older estimates (from 1975) used in our model [32]. However, even with a reactivation rate of half of the base-case estimate (6% lifetime risk), 1HP-SAT daily and 3HP-SAT weekly continued to outperform other options (including the "no-treatment" strategy). Likewise, with a relative risk of reactivation of 10 (corresponding to rates seen in untreated HIV infection [18]), these two regimens were still cost-saving compared to standard therapy. With activation rates as low as 0.004/year (estimated for low-risk reactors [32]), the "no treatment" regimen dominates other regimens except 1HP-SAT daily, which would still be considered cost-effective (incremental cost-effectiveness ratio \$12,668) under

most commonly-accepted willingness-to-pay thresholds for the U.S.

In summary, we have shown that treatment of LTBI with isoniazid plus rifapentine given either daily for one month or weekly for three months, all by self-administered therapy, has the potential to be cost-saving compared to standard therapy with isoniazid. We suggest that these two regimens should be studied in a randomized, controlled trial.

References

- Bush OB, Jr., Sugimoto M, Fujii Y, Brown FA, Jr. (1965) Isoniazid prophylaxis in contacts of persons with known tuberculosis. Second report. Am Rev Respir Dis 92: 732–740.
- Comstock GW (1962) Isoniazid prophylaxis in an undeveloped area. Am Rev Respir Dis 86: 810–822.
- Egenose T, Ang'awa JO, Poti SJ (1965) The use of isoniazid among household contacts of open cases of pulmonary tuberculosis. Bull World Health Organ 33: 419–433.
- Centers for Disease Control and Prevention (2000) Targeted tuberculin testing and treatment of latent tuberculosis infection. MMWR Recomm Rep 49: 1–51.
- Centers for Disease Control and Prevention (2005) Guidelines for the investigation of contacts of persons with infectious tuberculosis: Recommendations from the National Tuberculosis Controllers Association and CDC. MMWR Recomm Rep 54: 1–47.
- Holland DP, Sanders GD, Hamilton CD, Stout JE (2009) Costs and costeffectiveness of four treatment regimens for latent tuberculosis infection. Am J Respir Crit Care Med 179: 1055–1060.
- Jasmer RM, Snyder DC, Saukkonen JJ, Hopewell PC, Bernardo J, et al. (2004) Short-course rifampin and pyrazinamide compared with isoniazid for latent tuberculosis infection: a cost-effectiveness analysis based on a multicenter clinical trial. Clin Infect Dis 38: 363–369.
- Salpeter SR, Sanders GD, Salpeter EE, Owens DK (1997) Monitored isoniazid prophylaxis for low-risk tuberculin reactors older than 35 years of age: a riskbenefit and cost-effectiveness analysis. Ann Intern Med 127: 1051–1061.
- LoBue PA, Moser KS (2003) Use of isoniazid for latent tuberculosis infection in a public health clinic. Am J Respir Crit Care Med 168: 443–447.
- Menzies D, Dion MJ, Rabinovitch B, Mannix S, Brassard P, et al. (2004) Treatment completion and costs of a randomized trial of rifampin for 4 months versus isoniazid for 9 months. Am J Respir Crit Care Med 170: 445–449.
- 11. Gordin F, Chaisson RE, Matts JP, Miller C, de Lourdes Garcia M, et al. (2000) Rifampin and pyrazinamide vs isoniazid for prevention of tuberculosis in HIVinfected persons: an international randomized trial. Terry Beirn Community Programs for Clinical Research on AIDS, the Adult AIDS Clinical Trials Group, the Pan American Health Organization, and the Centers for Disease Control and Prevention Study Group. JAMA 283: 1445–1450.
- Nuermberger E, Tyagi S, Williams KN, Rosenthal I, Bishai WR, et al. (2005) Rifapentine, Moxifloxacin, or DNA Vaccine Improves Treatment of Latent Tuberculosis in a Mouse Model. Am J Respir Crit Care Med 172: 1452–1456.
- Schechter M, Zajdenverg R, Falco G, Barnes GL, Faulhaber JC, et al. (2006) Weekly rifapentine/isoniazid or daily rifampin/pyrazinamide for latent tuberculosis in household contacts. Am J Respir Crit Care Med 173: 922–926.
- Sterling TR (2010) The PREVENT TB Study (TB Trials Consortium Study 26): 3 months of once-weekly rifapentine+INH vs. 9 months of daily INH for treatment of latent TB infection: First report of results of a multi-center, randomized clinical trial.; Berlin, Germany.
- Zhang T, Zhang M, Rosenthal IM, Grosset JH, Nuermberger EL (2009) Shortcourse therapy with daily rifapentine in a murine model of latent tuberculosis infection. Am J Respir Crit Care Med 180: 1151–1157.

Author Contributions

Conceived and designed the experiments: DPH GDS CDH JES. Performed the experiments: DPH. Analyzed the data: DPH. Wrote the paper: DPH. Revised manuscript and approved final version: DPH GDS CDH JES.

- (1982) Efficacy of various durations of isoniazid preventive therapy for tuberculosis: five years of follow-up in the IUAT trial. International Union Against Tuberculosis Committee on Prophylaxis. Bull World Health Organ 60: 555–564.
- Comstock GW (1975) Frost revisited: the modern epidemiology of tuberculosis. Am J Epidemiol 101: 363–382.
- Horsburgh CR, Jr. (2004) Priorities for the treatment of latent tuberculosis infection in the United States. N Engl J Med 350: 2060–2067.
- Moss AR, Hahn JA, Tulsky JP, Daley CL, Small PM, et al. (2000) Tuberculosis in the homeless. A prospective study. Am J Respir Crit Care Med 162: 460–464.
- Lardizabal A, Passannante M, Kojakali F, Hayden C, Reichman LB (2006) Enhancement of treatment completion for latent tuberculosis infection with 4 months of rifampin. Chest 130: 1712–1717.
- Saukkonen JJ, Cohn DL, Jasmer RM, Schenker S, Jereb JA, et al. (2006) An official ATS statement: hepatotoxicity of antituberculosis therapy. Am J Respir Crit Care Med 174: 935–952.
- Benator D, Bhattacharya M, Bozeman L, Burman W, Cantazaro A, et al. (2002) Rifapentine and isoniazid once a week versus rifampicin and isoniazid twice a week for treatment of drug-susceptible pulmonary tuberculosis in HIV-negative patients: a randomised clinical trial. Lancet 360: 528–534.
- Centers for Disease Control and Prevention (2010) Reported tuberculosis in the United States, 2009.
- Salpeter EE, Salpeter SR (1998) Mathematical model for the epidemiology of tuberculosis, with estimates of the reproductive number and infection-delay function. Am J Epidemiol 147: 398–406.
- Guo N, Marra CA, Marra F, Moadebi S, Elwood RK, et al. (2008) Health State Utilities in Latent and Active Tuberculosis. Value Health 11: 1154–1161.
- 26. Perry D (2011) North Carolina Tuberculosis Control Program pharmacy data.
- Burman WJ, Dalton CB, Cohn DL, Butler JR, Reves RR (1997) A costeffectiveness analysis of directly observed therapy vs self-administered therapy for treatment of tuberculosis. Chest 112: 63–70.
- Snyder DC, Chin DP (1999) Cost-effectiveness analysis of directly observed therapy for patients with tuberculosis at low risk for treatment default. Am J Respir Crit Care Med 160: 582–586.
- Taylor Z, Marks SM, Rios Burrows NM, Weis SE, Stricof RL, et al. (2000) Causes and costs of hospitalization of tuberculosis patients in the United States. Int J Tuberc Lung Dis 4: 931–939.
- Brown RE, Miller B, Taylor WR, Palmer C, Bosco L, et al. (1995) Health-care expenditures for tuberculosis in the United States. Arch Intern Med 155: 1595–1600.
- Weinstein MC, Siegel JE, Gold MR, Kamlet MS, Russell LB (1996) Recommendations of the Panel on Cost-effectiveness in Health and Medicine. JAMA 276: 1253–1258.
- Horsburgh CR, Jr., O'Donnell M, Chamblee S, Moreland JL, Johnson J, et al. (2010) Revisiting rates of reactivation tuberculosis: a population-based approach. Am J Respir Crit Care Med 182: 420–425.