



An Improved Deep Learning Model: S-TextBLCNN for Traditional Chinese Medicine Formula Classification

Ning Cheng¹, Yue Chen¹, Wanqing Gao¹, Jiajun Liu¹, Qunfu Huang¹, Cheng Yan^{1,2}, Xindi Huang¹ and Changsong Ding^{1,2}*

¹School of Informatics, Hunan University of Chinese Medicine, Changsha, China, ²Big Data Analysis Laboratory of Traditional Chinese Medicine, Hunan University of Chinese Medicine, Changsha, China

Purpose: This study proposes an S-TextBLCNN model for the efficacy of traditional Chinese medicine (TCM) formula classification. This model uses deep learning to analyze the relationship between herb efficacy and formula efficacy, which is helpful in further exploring the internal rules of formula combination.

OPEN ACCESS

Edited by:

Leyi Wei, Shandong University, China

Reviewed by:

Cao Dongsheng, Central South University, China Kai-Qing Zhou, Jishou University, China

*Correspondence:

Changsong Ding dingcs1975@hnucm.edu.cn

Specialty section:

This article was submitted to Computational Genomics, a section of the journal Frontiers in Genetics

Received: 02 November 2021 Accepted: 15 November 2021 Published: 22 December 2021

Citation:

Cheng N, Chen Y, Gao W, Liu J, Huang Q, Yan C, Huang X and Ding C (2021) An Improved Deep Learning Model: S-TextBLCNN for Traditional Chinese Medicine Formula Classification. Front. Genet. 12:807825. doi: 10.3389/fgene.2021.807825 **Methods:** First, for the TCM herbs extracted from *Chinese Pharmacopoeia*, natural language processing (NLP) is used to learn and realize the quantitative expression of different TCM herbs. Three features of herb name, herb properties, and herb efficacy are selected to encode herbs and to construct formula-vector and herb-vector. Then, based on 2,664 formulae for stroke collected in TCM literature and 19 formula efficacy categories extracted from *Yifang Jijie*, an improved deep learning model TextBLCNN consists of a bidirectional long short-term memory (Bi-LSTM) neural network and a convolutional neural network (CNN) is proposed. Based on 19 formula efficacy categories, binary classifiers are established to classify the TCM formulae. Finally, aiming at the imbalance problem of formula data, the over-sampling method SMOTE is used to solve it and the S-TextBLCNN model is proposed.

Results: The formula-vector composed of herb efficacy has the best effect on the classification model, so it can be inferred that there is a strong relationship between herb efficacy and formula efficacy. The TextBLCNN model has an accuracy of 0.858 and an F₁-score of 0.762, both higher than the logistic regression (acc = 0.561, F₁-score = 0.567), SVM (acc = 0.703, F₁-score = 0.591), LSTM (acc = 0.723, F₁-score = 0.621), and TextCNN (acc = 0.745, F₁-score = 0.644) models. In addition, the over-sampling method SMOTE is used in our model to tackle data imbalance, and the F₁-score is greatly improved by an average of 47.1% in 19 models.

Conclusion: The combination of formula feature representation and the S-TextBLCNN model improve the accuracy in formula efficacy classification. It provides a new research idea for the study of TCM formula compatibility.

Keywords: S-TextBLCNN model, deep learning, formula classification, formula-vector, data imbalance

1

1 INTRODUCTION

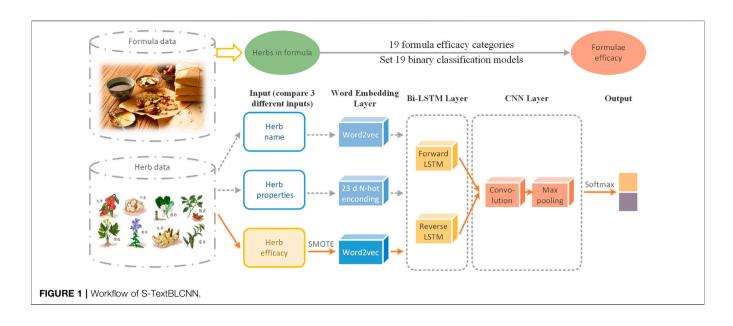
The Chinese herbal formula is the connection of traditional Chinese medicine (TCM) basic theory and clinic, and it is also the link between syndrome differentiation and treatment of TCM. TCM treatment relies on formula efficacy to regulate body balance and to treat diseases, and the efficacy is the collective effect of combining a set of herbs. (Fu et al., 2012). Clarifying the modern scientific connotation of the implied relationships between formula compatibility and efficacy systematically is a pressing problem in modern formula research. It is also a major direction for the inheritance and innovation of TCM. A large number of clinical medical records accumulated by ancient physicians, especially refined formulae, provide the basis for the analysis of formulae and efficacy. However, TCM theory is empirical and lacks objective standards. The relationships among formulae, herbs, and efficacy are complicated. In addition, the text grammar and expressions in ancient Chinese medicine books are obscure and difficult to understand in ancient language format, which is different from modern Chinese (Li and Yang, 2017), and the text structure of TCM formulae is mostly unstructured or semi-structured. Therefore, it is hard to translate it into a computer language. Moreover, in the medical field, clinical records of common diseases are usually much more than rare diseases with few recorded cases, resulting in an imbalance of formula data with different efficacies. Data imbalance often impairs model prediction (Indraswari et al., 2019; Yeh et al., 2020). Therefore, these issues have caused many difficulties and challenges in TCM formulae research.

As a carrier of TCM theory, diagnosis and treatment, formulae in the form of text are abstract and vague in expression. Therefore, quantification of TCM formulae efficacies is an urgent issue in analyzing formula compatibility. It could be solved by natural language processing (NLP). NLP, which can convert nonstandard text into structured data, now is widely used to process electronic medical records (Dharmage et al., 2019) and predict protein sequences (Ofer et al., 2021). In particular, Word2Vec is a technology of language modeling in the NLP field. In order to represent words' semantic information, Word2Vec maps vocabulary words to fixed-length vectors based on word distribution hypotheses. At present, Word2Vec is widely used not only in dialogue act recognition (Cerisara et al., 2018), topic classification (Daouadi et al., 2021; Mohamed et al., 2021), and sentiment analysis (Bao et al., 2020; Muhammad et al., 2021) but also in the field of medical science (Ji et al., 2020; Richard and Reddy, 2020). However, studies have shown that simply using the NLP method is not entirely feasible because there are certain differences between natural language and TCM formulae (Li and Yang, 2017). We consider that each herb encoded by the name itself cannot describe herb features well, so the herb attributes including the herb name, four characters, five tastes, channel tropism, toxicity, and efficacy could be used as features. Then, the herb-vector is constructed through training on a language model to represent features and to establish the relationships among herbs. According to the herb-vector, we construct the formula-vector, which helps to further analyze the relationship between herb and formula efficacy.

In recent years, using artificial intelligence to study formula efficacy and formula combination has become a current research hotspot. Machine learning and deep learning have been used in TCM research due to their non-linear fitting characteristic (Kowsari et al., 2019). Machine learning is increasingly being used to overcome this basic problem of representation, prediction, and treatment selection in the branch of medicine (Schultebraucks et al., 2019). The advantage of machine learning is that it analyzes various data types and integrates them into the research in disease risks, diagnosis, prognosis, and appropriate treatment (Kee et al., 2019), such as disease risk prediction (Poplin et al., 2018), tongue diagnosis (Meng et al., 2017; Dai and Wang, 2018), medication rule analysis (You et al., 2019), and prediction of the risk of medicine-induced injury (Saini et al., 2018). Deep Learning (DL) uses a multilayer neural network structure to decompose complex mappings into a series of nested simple mappings and extracts from local features to overall features layer by layer to solve complex problems. Currently, DL has solved many practical problems in the field of TCM such as case classification (Song et al., 2019), Chinese herbal medicine identification (Weng et al., 2017), disease risk prediction (Poplin et al., 2018), syndrome differentiation (Hu et al., 2018), and herbal analysis (Zitnik et al., 2018; Yeh et al., 2020). Although DL has been widely used in many application fields, TCM formula efficacy has received much less attention. DL has a good non-linear fitting ability, and it could be used to understand the rules of syndrome differentiation and herb combination. A study has pointed out that RNN and word2vec embedding are the most popular methods in clinical NLP tasks (Wu et al., 2019). We believe that DL combined with formula-vector will have good performance in predicting TCM formula efficacy.

One of the main problems in the formula efficacy classification is data imbalance. Generally, formulae used to treat common diseases account for a large proportion of samples. For uncommon diseases, only a few samples can be obtained from classic ancient books. Therefore, the data imbalance problem should be paid attention to during the model building process. In the case of training formula efficacy prediction models on unbalanced data sets, mainstream machine learning algorithms are trained to predict samples of the majority group in the background that the positive samples being the minority, and the negative samples being the majority. In this way, although a higher accuracy rate can be obtained, it will end up with extremely low recall rate. Therefore, the predictive model cannot classify the positive samples correctly. At present, the over-sampling technology and under-sampling technology are commonly used in solving the problem of data imbalance (de Morais and Vasconcelos, 2019; Makkar and Kumar, 2019).

Our research is at the intersection of TCM and DL classification. Both of them are mature fields with a long history and abundant research studies. We believe that applying machine learning, DL, and other technologies to analyze a large number of formula samples can discover the inner rules of formulae compatibility. A S-TextBLCNN model is proposed for formula efficacy classification (**Figure 1**). The main work of this model is to use Bi-LSTM and CNN for extracting the features of formulae to predict formula efficacy. It also uses SMOTE to solve the problem of data imbalance. As far as we



know, this is the first DL framework for the task of predicting formula efficacy. Our finding provides a new way to study the efficacy of TCM formula classification.

2 MATERIALS AND METHODS

2.1 Data Sets

We select 2,664 formulae for stroke extracted from ancient to modern books, which contain TCM classics Chinese medicine journals from the 1980s to the 2010s and various TCM classics, such as *Treatise on Exogenous Febrile Diseases* (《伤寒论》) and *Synopsis of Prescriptions of the Golden Chamber* (《金匮要略》). We get a relatively comprehensive collection of ancient and modern general formulae for the treatment of stroke, including for the treatment of transient cerebral ischemia, cerebral hemorrhage, cerebral infarction, stroke complications, and stroke sequelae. The formula data mainly include formula name, ingredients, and efficacy.

The classification methods of formulae develop with the development of Chinese herbal formulae. As early as The Inner Canon of Huangdi (《黄帝内经》) put forward the theory of "Seven Formulae" depending on the composition of formulae, Shanghan Mingli Lun (《伤寒明理论》) clearly divided formulae into "big, small, slow, urgent, odd, even, and complex". Zangqi Chen put forward "promulgating, stimulating, replenishing, venting, light, heavy, slippery, astringent, dry, and damp" in Gleaning Herb (《本草拾遗》), which is called "Ten Ji" by later generations. In the Qing Dynasty, Jingyue Zhang proposes "Eight Zhen" in Jingyue Quanshu, namely, "complement, harmony, attack, disperse, cold, heat solid, and cause". With the development of the society and the improvement of understanding levels, the formula classification gradually tends to be perfect and reasonable. According to the efficacy and disease syndrome, Wang Ang's Yifang Jijie (《医方集解》) in the Qing Dynasty divided the formulae into 21 categories. Although there

are many ways to classify formulae, the most commonly used method at present is a comprehensive classification combining disease syndrome and corresponding formula functions. Therefore, we classify the formulae based on Yifang Jijie referenced as a scientific and systematic comprehensive classification method. With a total of 21 categories, the formula we collected on treatment of stroke does not include the functions of deworming and multiparity, so the formula efficacy based on our data is divided into 19 categories as follows moistening dryness (治燥), invigoration (补益), regulating blood (理血), dispelling pathogenic (祛风), removing phlegm (祛痰), carbuncle (痈疡), eliminating dampness (祛湿), regulating Qi-flowing (理气), warming (温 里), reconciliation (和解), clearing heat (清热), emergency (救 急), tranquillization (安神), improving eyesight (明目), purgation (泻下), resuscitating (开窍), resolving food (消食), astringing (固涩), and relieve exterior syndrome (解表). We sort out the original formula efficacy and divided formulae into these 19 categories. Part of the formula data is shown in Table 1. In the following research, we will separately establish a binary classification model for each category of formula efficacy. The positive samples of each efficacy classification model are formulae with this efficacy, and the negative samples are the formulae without this efficacy in a total of 2,664 samples.

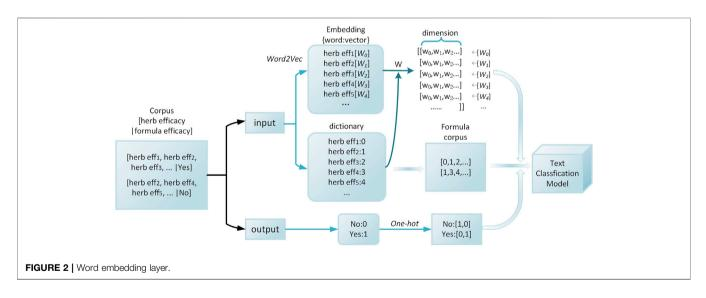
According to the *Chinese Pharmacopoeia* (《中国药典》), we collect the information of 1,054 TCM herbs, including herb name, four characters (cold, hot, warm, cool, and neutral), five tastes (sour, bitter, sweet, pungent, and salty), channel tropism (lung, pericardium, heart, large intestine, triple energizers, small intestine, stomach, gallbladder, bladder, spleen, liver, and kidney), toxicity, and efficacy. Part of the herb data is shown in **Table 2**. The combination of four characters, five tastes, channel tropism, and toxicity of TCM herbs is called herb properties. In subsequent experiments, herb name, herb properties, and herb efficacy will be separately used as the features of the formula classification study.

TABLE 1 | Partial formula data.

Formula name	Formula ingredients	Original formula efficacy	Formula efficacy after preprocessing	
BYHWT (补阳 还五汤)	Huang Qi (黄芪), Dang Gui (当归), Chi Shao (赤芍), Di Long (地龙), Chuang Xiong (川芎), Hong Hua (红花), Tao Ren(桃仁)	promoting blood, free collateral vessels, invigorating Qi	regulating blood, invigoration	
JYT (解语汤)	Qiang Huo (羌活), Fang Feng (防风), Tian Ma (天麻), Rou Gui (肉桂), Chuang Xiong (川芎), Nan Xing (南星), Dang Gui (当归), Ren Shen (人参), Gan Cao(甘草)	dispelling pathogenic, removing phlegm, free collateral vessels	dispelling pathogenic, removing phlegm, regulating blood	
TMGTY (天麻 钩藤饮)	Tian Ma (天麻), Chuan Niu Xi (川牛膝), Gou Teng (钩藤), Jue Ming Zi (决明子), Hei Shan Zhi (黑山栀), Du Zhong (杜仲), Huang Cen(黄芩), Yi Mu Cao(益母草), Sang Ji Sheng (桑寄生), Shou Wu Teng (首乌藤), Fu Shen (茯神)	tranquillizing liver yang, calming endogenous wind, clear heat, promoting blood, benefiting liver Qi and invigorating kidney Qi	dispelling pathogenic, clearing heat, regulating blood, invigoration	
TYT (通幽汤)	Zhi Gan Cao(炙甘草), Hong Hua (红花), Sheng Di Huang (生地黄), Shu Di Huang (熟地黄), Sheng Ma (升麻), Tao Ren(桃仁), Dang Gui (当归)	nourishing blood, promoting blood, moistening dryness	moistening dryness, invigoration, regulating blood	
XCQT (小承 气汤)	Da Huang (大黄), Zhi Shi (枳实), Hou Pu(厚朴)	relax bowels, direct Qi downward to relieve hiccup	purgation, regulating Qi-flowing	

TABLE 2 | Partial herb data.

Herb name	Four characters	Five tastes	Channel tropism	Toxicity	Herb efficacy
Huang Qi (黄芪)	Warm	Sweet	Lung, spleen	No	tonify Qi, secure exterior, diuresis, expel toxin, expel pus, promoting tissue regeneration
Dang Gui (当归)	Warm	Sweet, spicy	Heart, spleen, liver	No	nourishing blood, promoting blood, regulate menstruation, relieve pain, relax the bowels
Hei Shan Zhi (黑 山栀)	Cold	Bitter	Lung, heart, triple energizers	No	clear heat, purge fire, drain dampness, cooling blood, detoxify, disperse swelling, relieve pain
Fu Zi (附子)	Hot	Sweet, spicy	Heart, spleen, kidney	Yes	restoring Yang, save from collapse, tonify fire, assist yang, dissipate cold, relieve pain
Gou Qi Zi (枸杞)	Neutral	Sweet	Liver, kidney	No	tonify the liver and kidney, invigorating Qi, improving vision



2.2 Formula-Vector

In this section, we describe three different methods for setting formula-vector. The formula-vector is used as input for the word embedding layer.

One-hot and Word2ve2c are both used in the word embedding layer. One-hot representation is a commonly used

method to use a long vector to represent each word separately. The dimensions of a vector represent the size of the vocabulary. Most elements in each vector are '0', and only one of them is a "1". The position of "1" indicates the position in the vocabulary of the word represented by this vector. Word2vec (Mikolov et al., 2013), as an NLP modeling and feature learning technology, maps words

or phrases in the vocabulary into fixed-length real-number vectors to represent the word semantics.

As a formula consists a selection of herbs, formula vector can be a corpus formed by the combination of herb vectors. The herbs can be coded according to their efficacy based on the words as expressed. Word2vec is adopted for herbs while One-hot is adopted for formula efficacy. **Figure 2** shows an example of the word embedding layer in classification models. In addition to constructing the herb-vector by the herb efficacy, the herb-vector can also be constructed by the herb name or properties. The method of constructing herb-vector by herb name is the same as above. The method of constructing herb-vector by herb properties is to set a 23-dimensional quantized vector composed of '0' and '1'. The 23 descriptions are four characters, five tastes, channel tropism, and toxicity. Dimension '1' indicates that this herb has this feature, while dimension '0' is the opposite.

2.3 Deep Learning Models

In this part, we introduce some common DL models for TCM formulae classification, including two basic models: TextCNN and LSTM. Moreover, we present a mixed model consisting of CNN and bidirectional LSTM named TextBLCNN.

2.3.1 Basic Models

TextCNN

TextCNN is a variant of CNN. TextCNN uses a k-dimensional vector to represent a word in a sentence (Yoon, 2014). We use a five-dimensional vector to represent the herb efficacy in the formula. Herb-vectors are generally embedded by word2vec. Each row of the two-dimensional matrix corresponds to a herb. Before text input, we must make a dictionary based on herbs contained in the formula. Each herb corresponds to a onedimensional vector. Then, the formula is input as a twodimensional matrix into CNN for convolution operation. The network model consists of 200 filters whose window sizes are 2, 3, and 4. To avoid gradient disappearance issues, we use the ReLU function as an activation function. If the eigenmaps are obtained, we pool them according to the maximum value of each convolution value. Max-pool can reduce the parameters of the model and ensure that a fixed-length fully connected layer input is obtained in the output of the variable-length convolutional layer.

Feature extraction is the main function of the convolution layer and pooling layer. It can extract main features from the text sequences of certain lengths through local word order information and further synthesize the main features into advanced features. Convolution and pooling operations make TextCNN omit the feature engineering steps in traditional machine learning.

LSTM

RNN is a variable-length neural network, which is widely used in text classification. The RNN model has a short-term memory function, so it is more suitable for processing natural language and other sequence problems (Liu et al., 2016). The traditional RNN model usually has the problem of gradient disappearance and explosion when processing long texts. As an improved RNN network, LSTM can effectively control historical information by adding three gating units and a memory cell (Hochreiter and Schmidhuber, 1997). The internal gating mechanism does not completely discard the hidden state of the previous moment like RNN but selectively preserves the state of the previous moment, which makes it better in processing long sequences of text while solving the problem of gradient disappearance.

LSTM consists of input gate *i*, forgetting gate *f*, and output gate *h*. Input gate *i* determines how many current network element states c_t are passed to the next layer. Forgetting gate *f* determines how many previous network element states c_{t-1} are retained to the present moment. Output gate *h* determines how many current unit states are output to the present moment. The equations are shown in **Eqs 2.1, 2.2**, and **.2.3**.

$$\mathbf{i}_{t} = \boldsymbol{\sigma}(\mathbf{W}_{i} * [\mathbf{h}_{t-1}, \mathbf{X}_{t}] + \mathbf{b}_{i})$$
(2.1)

$$\mathbf{f}_{t} = \boldsymbol{\sigma}(\mathbf{W}_{f} * [\mathbf{h}_{t-1}, \mathbf{x}_{t}]) + \mathbf{b}_{f}$$
(2.2)

$$\mathbf{o}_{t} = \boldsymbol{\sigma}(\mathbf{W}_{o} * [\mathbf{h}_{t-1}, \mathbf{x}_{t}] + \mathbf{b}_{o})$$
(2.3)

$$\widetilde{\mathbf{c}}_{t} = \tanh\left(\mathbf{W}_{c} * [\mathbf{h}_{t-1}, \mathbf{x}_{t}] + \mathbf{b}_{c}\right)$$
(2.4)

$$\mathbf{c}_{\mathbf{t}} = \mathbf{f}_{\mathbf{t}} * \mathbf{c}_{\mathbf{t}-1} + \mathbf{i}_{\mathbf{t}} * \widetilde{\mathbf{c}}_{\mathbf{t}}$$
(2.5)

$$\mathbf{h}_{\mathbf{t}} = \mathbf{o}_{\mathbf{t}} * \mathbf{tanh}\left(\mathbf{c}_{\mathbf{t}}\right) \tag{2.6}$$

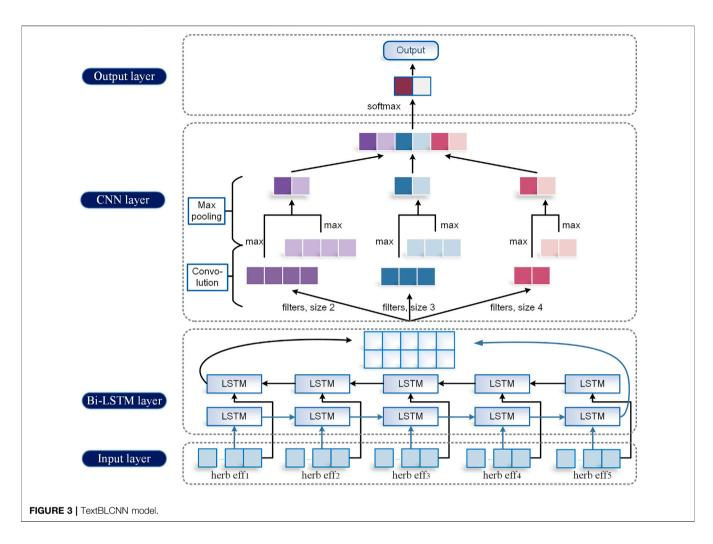
 i_t is the input gate, while f_t is the forget gate, and o_t is the output gate at moment t. $\tilde{c_t}$ is the input in the neuron at moment t. c_t is the updated value in the neuron at moment t. h_t stores the value of the hidden layer at moment t and before. The value of σ is the activation function sigmoid. W and b are the weight and bias terms, respectively, which are updated by the Adam (adaptive moment estimation) optimizer during the training process to adjust the network output.

2.3.2 TextBLCNN Model

We propose the TextBLCNN model which uses a Bi-LSTM layer and a CNN layer to extract data features. It is capable of multifeature levels for high-accuracy target detection and semantic segmentation.

Bi-LSTM is a bidirectional LSTM that extracts bidirectional features of text at the same time to obtain better classification results. Bi-LSTM can capture the two-way semantic dependence from front to back and from back to front through two LSTMs in different directions, thereby effectively combining contextual information.

CNN usually has three parts: the convolution layer, pooling layer, and full connection layer. The convolution layer has convolution kernels of different sizes, which are used for feature extraction. There are multiple pooling methods for the pooling layer, generally max-pooling and average-pooling. Here, we choose max-pooling. The fully connected layer is responsible for connecting all the features and passing the output results to the classifier. Softmax is used for classification, as is shown in **Eq. 2.7**. At the same time, in order to further improve the model accuracy, dropout is added between the hidden layer and the classification layer to alleviate over-fitting and improve the generalization ability of the model.



$$\bar{\mathbf{y}} = \operatorname{soft} \max\left(\mathbf{W}_{\mathbf{z}} * \mathbf{Z} + \mathbf{b}\right)$$
(2.7)

During training, the batch_size of LSTM is set to 64. The number of neurons is set to 600. The activation function is set to tanh. The number of hidden layers is 1. The size of the convolution kernel in CNN is set to 600*5. The convolution kernel number is set to 200. The step size is [1,1,1,1]. The size of the pooling window is set to 36*1, and no padding is added. The loss function is cross-entropy loss. The learning rate is 0.05. The learning rate attenuation is 0.6. The epoch is set to 20. The overall structure of the model is shown in **Figure 3** below.

2.4 Over-Sampling Method

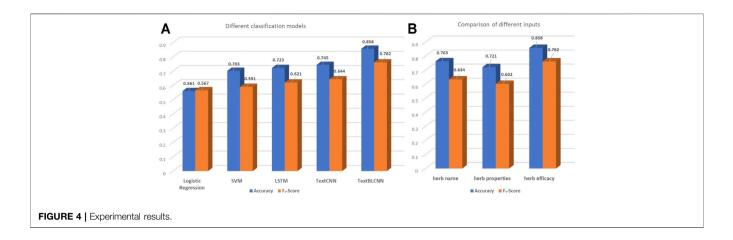
Actually, most data are imbalanced. For big data, the problem caused by data imbalance is not obvious, while small data are the opposite. As our data size is relatively small, the imbalanced data will impair the prediction results of trained model towards the category of large samples. Thus, over-sampling is usually used in the data preprocessing stage, so that the proportion of positive and negative classes in the data is balanced by increasing the number of minority samples. However, simply copying the minority samples will increase the possibility of model over-fitting. SMOTE (Synthetic Minority Over-sampling Technique) is an over-sampling technique widely used to synthesize minority samples by randomly selecting similar neighbor samples of a sample for interpolation to generate a new minority sample without repetition. It can overcome the over-fitting problem of random over-sampling to a certain extent.

The basic idea of the SMOTE algorithm is to increase the number of small class samples by interpolation so that the overall data are relatively balanced between positive and negative classes. For any unbalanced data x_q , it will randomly select *n* nearby sample sets. The sample set is expressed as $Z = \{z_1, z_2, z_3 \dots z_n\}$. Based on the relationship between the minority samples x_q and the nearby sample set *Z*, the number of minority samples can be increased by interpolation, thereby obtaining the interpolated samples k_q . The equation is shown as follows:

$$\mathbf{k}_{\mathbf{q}} = \mathbf{x}_{\mathbf{q}} + \boldsymbol{\xi}(\mathbf{0}, \mathbf{1}) * \left(\mathbf{z}_{\mathbf{i}} - \mathbf{x}_{\mathbf{q}}\right)$$
(2.8)

3 RESULTS

To evaluate our models, we use standard indicators for text classification tasks: Acc and F_1 -score. The equations are shown in **Eq. 3.1** and **Eq. 3.2**, TP and FP are the number of positive cases correctly and incorrectly predicted respectively, while TN and FN



are the number of negative cases correctly and incorrectly predicted respectively. P is the precision. R is the recall rate.

$$Acc = \frac{TP + TN}{TP + TN + FP + FN}$$
(3.1)

$$\mathbf{F}_1 - \mathbf{score} = \frac{\mathbf{2} * \mathbf{P} * \mathbf{R}}{\mathbf{P} + \mathbf{R}} \tag{3.2}$$

3.1 Model Comparison

In order to evaluate the TextBLCNN model, we select several common machine learning classification models for comparisons, such as logistic regression, SVM, LSTM, and TextCNN.

- Logistic regression is a generalized linear regression analysis model.
- SVM is a kind of generalized linear classification based on supervised learning.
- LSTM is a time recurrent neural network, which can solve the long-term dependence problem of general RNN.
- TextCNN is a convolutional neural network specially used for text classification.
- Our TextBLCNN combines Bi-LSTM with TextCNN. The model parameters are shown in **Section 2.3.2**.

We select formulae with "regulating blood" efficacy as the positive samples of data that are used for the training of the binary classification model. Because these data have 1,349 positive samples and 1,315 negative samples, these are relatively balanced data. We take 80% of the original data as the training set and 20% of the original data as the test set. The results are shown in Figure 4A. In the case of 2,664 training data, the logistic regression acc is 0.561 and the F₁score is 0.567. The SVM acc is 0.703, and the F_1 -score is 0.591. The LSTM acc is 0.723, and the F_1 -score is 0.621. The TextCNN acc is 0.745, and the F₁-score is 0.644. The TextBLCNN acc is 0.858, and the F_1 -score is 0.762. Compared to other models, TextBLCNN has the highest accuracy rate. The logistic regression model prediction performance is not good. SVM, LSTM, and TextCNN models have relatively accurate predictions. These results

show that Bi-LSTM can better capture the two-way features than LSTM, and these features can be better extracted by CNN to achieve higher accuracy in prediction.

3.2 Comparison of Different Inputs

For our data, we set three correspondences between formulae and efficacy:

- Predict formula efficacy by the herb name. For each formula, the input of the model is constructed according to different herb names.
- Predict formula efficacy by the herb properties. The 23dimensional properties of each TCM herb in the formula are superimposed. The 23 descriptions are four characters, five tastes, channel tropism, and toxicity.
- Predict formula efficacy by herb efficacy. For each formula, the herb efficacy is used as a separate word for word embedding pretraining.

We still select the formulae with "regulating blood" efficacy as the data used for the training because of their balance. The TextBLCNN model is used to verify which corresponding relationship can better predict formula efficacy. The TextBLCNN model parameters are shown in Section 2.3.2, and the results are shown in Figure 4B. It can be seen that when the input is the herb efficacy, the model prediction effect is the best. The acc is 0.858, and the F_1 -score is 0.762. When the input is the herb name, the acc is 0.763, and the F₁-score is 0.634. The herb name does not refer to the characteristic of the herb itself. While the input is the herb properties, the acc is 0.721, and the F_1 -score is 0.602. Therefore, there is a stronger relationship between herb efficacy and formula efficacy. A study once showed that when predicting the incompatibility of herb pairs, differences in efficacy are found to be an important feature, while differences in tastes are not (Zhu et al., 2019). It is also consistent with our experimental results. Therefore, it is inferred that herb efficacy has the strongest correlation with formula efficacy.

3.3 Effect of the Over-Sampling Method

In unbalanced data sets, there is a large gap between majority data and minority data, which makes data difficult to classify. In our

TABLE 3 | Comparison of models before and after using SMOTE.

Models formula efficacy	TextBLCNN		S-TextBLCNN	
	Acc	F ₁ -score	Acc	F ₁ -score
Moistening dryness (治燥)	0.955	0.314	0.933	0.971
Invigoration (补益)	0.779	0.720	0.843	0.838
Regulating blood (理血)	0.858	0.762	0.899	0.812
Dispelling pathogenic (祛风)	0.797	0.409	0.828	0.848
Removing phlegm (祛痰)	0.692	0.671	0.779	0.778
Carbuncle (痈疡)	0.925	0.223	0.935	0.938
Eliminating dampness (祛湿)	0.808	0.294	0.867	0.882
Regulating Qi-flowing (理气)	0.796	0.782	0.844	0.827
Warming (温里)	0.880	0.489	0.939	0.885
Reconciliation (和解)	0.902	0.211	0.908	0.911
Clearing heat (清热)	0.827	0.623	0.861	0.852
Emergency (救急)	0.955	0.195	0.976	0.928
Tranquillization (安神)	0.913	0.214	0.922	0.813
Improving eyesight (明目)	0.943	0.188	0.950	0.972
Purgation (泻下)	0.917	0.199	0.932	0.952
Resuscitating (开窍)	0.850	0.246	0.873	0.899
Resolving food (消食)	0.868	0.277	0.920	0.846
Astringing (固涩)	0.943	0.194	0.962	0.983
Relieve exterior syndrome (解表)	0.932	0.192	0.946	0.975

study, there are a lot of unbalanced data, such as removing phlegm and dispelling pathogenic. There are 875 positive cases and 1,789 negative cases of removing phlegm, while there are 578 positive cases and 2,086 negative cases of dispelling pathogenic. For binary classification, when the proportions of positive and negative samples are similar, the trained model will have better generalization ability. Otherwise, the model prediction results may be biased toward the majority category. Thus, we use the SMOTE algorithm to preprocess part of our data.

Among the 19 categories of formula data preprocessed by the SMOTE algorithm, there are 3,000 positive and negative examples of each type. We use the herb efficacy as the input of the TextBLCNN model to predict the efficacy of each formula. It can be seen from **Table 3** that after using the SMOTE algorithm to preprocess formula data, the recall rate of the model has been greatly improved, with an average increase of 47.1%. For each input, the acc does not change much, but the F₁-score improves greatly. For example, the "carbuncle" model has an acc of 0.925 and an F₁-score of 0.223. After SMOTE preprocessing, the "carbuncle" model acc is 0.935 and the F₁-score is 0.938, which shows that the recall rate of the model has been greatly improved.

4 DISCUSSION AND CONCLUSION

The scientific connotation of TCM syndrome differentiation and treatment has always been the key direction of the formula study (Wang, 2015). Large amounts of TCM data provide abundant samples for machine learning, DL, and other technologies to explore the scientific connotation of formulae. In recent years, there have been some studies that combine DL with TCM formulae. For example, an OSPF framework with ANN could provide an accurate reference for the TCM formula (Wang et al., 2021). The nonlinear relationship between formulae and symptoms could be established through a neural network (Lin

et al., 2018). The result of a DL model (FordNet) for formula recommendation is very similar to those of well-known Chinese medicine doctors (Zhou et al., 2021). NLP and the neural network technology can be combined well to reveal the dialectical relationship between syndrome elements and syndrome differentiation (Wen-Xiang et al., 2019). An adaptive DL model is proposed to aid the dialectic of infectious fever symptoms (Liu et al., 2020). Currently, there is very little research on TCM formulae that uses DL to study the relationship between TCM herb and formula efficacy. This study uses the NLP technology to express TCM herb as herb-vector on the basis of standardized TCM data. It makes herb-vectors of similar efficacy or properties closer in the high-dimensional space. Thereby, it can reflect the correlation of herbs through herb-vector. We use DL to explore inner rules of formula efficacy contained in TCM data. It not only helps to systematically clarify the modern scientific connotation of formula compatibility and provides a basis for TCM clinical syndrome differentiation and treatment but also provides a new way to analyze the basic theory of TCM.

In this paper, we discuss three herb coding methods for formulavector, namely, herb name, herb properties, and herb efficacy. The formula-vector composed of herb efficacy has the best effect on the classification model because there is a strong relationship between herb efficacy and formula efficacy. An improved DL model S-TextBLCNN is proposed to solve the formula classification problem. The Bi-LSTM layer and the CNN layer are used to extract data features. We study different construction methods and compare the TextBLCNN model with different machine learning and DL models. Experimental results show that our method achieves a higher accuracy rate than the existing classifier method. Aiming at the problem of too low recall rates caused by data imbalance, the SMOTE algorithm is proposed to solve it. After solving the problem of data imbalance, the F_1 -score has been greatly improved by an average of 0.471 in 19 models.

Nevertheless, there are some limitations with this model. For example, as the amount of data increases, the running time cost of the model becomes higher. Therefore, in future research, the big data and distributed framework could be built to reduce the time cost. In addition, formula ingredient dosage is directly associated with efficacy. On this account, we will add the relative dose of TCM herb in the follow-up study when building formula-vector and test the influence of different word-embedding models on the final performance.

DATA AVAILABILITY STATEMENT

The datasets presented in this study can be found in online repositories. The names of the repository/repositories and accession number(s) can be found in the article/ **Supplementary Material**.

AUTHOR CONTRIBUTIONS

The overall design of the study was conducted by NC and CD. Data samples were collected by WG, JL, and QH. The computer model experiment was done by NC. YC analyzed the results. The

manuscript was written by NC. CY, XH, and CD revised the paper.

FUNDING

This work was supported and funded by the National Key Research and Development Program of China (No. 2017YFC1703306), the Key Project of Education Department of Hunan Province (No.

REFERENCES

- Bao, X., Lin, S., Zhang, R., Yu, Z., and Zhang, N. (2020). Sentiment Analysis of Movie Reviews Based on Improved Word2vec and Ensemble Learning. J. Phys. Conf. Ser. 1693, 012088. doi:10.1088/1742-6596/1693/1/012088
- Cerisara, C., Král, P., and Lenc, L. (2018). On the Effects of Using Word2vec Representations in Neural Networks for Dialogue Act Recognition. *Comput. Speech Lang.* 47, 175–193. doi:10.1016/j.csl.2017.07.009
- Dai, Y., and Wang, G. (2018). Analyzing Tongue Images Using a Conceptual Alignment Deep Autoencoder. *IEEE Access* 6 (99), 5962–5972. doi:10.1109/ ACCESS.2017.2788849
- Daouadi, K. E., Zghal Rebaï, R., and Amous, I. (2021). Optimizing Semantic Deep forest for Tweet Topic Classification. *Inf. Syst.* 101 (2), 101801. doi:10.1016/ j.is.2021.101801
- de Morais, R. F. A. B., and Vasconcelos, G. C. (2019). Boosting the Performance of Over-sampling Algorithms through Under-sampling the Minority Class. *Neurocomputing* 343, 3–18. doi:10.1016/j.neucom.2018.04.088
- Dharmage, S. C., Perret, J. L., and Custovic, A. (2019). Epidemiology of Asthma in Children and Adults. *Front. Pediatr.* 7, 246. doi:10.3389/fped.2019.00246
- Fu, J.-Y., Zhang, X., Zhao, Y.-H., Chen, D.-Z., and Huang, M.-H. (2012). Global Performance of Traditional Chinese Medicine over Three Decades. *Scientometrics* 90 (3), 945–958. doi:10.1007/s11192-011-0521-8
- Hochreiter, S., and Schmidhuber, J. (1997). Long Short-Term Memory. Neural Comput. 9 (8), 1735–1780. doi:10.1162/neco.1997.9.8.1735
- Hu, Q., Yu, T., Li, J., Yu, Q., Zhu, L., and Gu, Y. (2019). End-to-End Syndrome Differentiation of Yin Deficiency and Yang Deficiency in Traditional Chinese Medicine. *Comput. Methods Programs Biomed.* 174, 9–15. doi:10.1016/ j.cmpb.2018.10.011
- Indraswari, R., Kurita, T., Arifin, A. Z., Suciati, N., and Astuti, E. R. (2019). Multiprojection Deep Learning Network for Segmentation of 3D Medical Images. *Pattern Recognit. Lett.* 125, 791–797. doi:10.1016/j.patrec.2019.08.003
- Ji, X., Jin, C., Dong, X., Dixon, M. S., Williams, K. P., and Zheng, W. (2020). Literature-Wide Association Studies (LWAS) for a Rare Disease: Drug Repurposing for Inflammatory Breast Cancer. *Molecules* 25 (17), 3933. doi:10.3390/molecules25173933
- Kee, Y. N., and Ing, W. K. (2019). Big Data and Machine Learning Algorithms for Health-Care Delivery. *Lancet Oncol.* 20 (5), 262–273. doi:10.1016/S1470-2045(19)30149-4
- Kowsari, K., Jafari Meimandi, J., Heidarysafa, M, Mendu, S., Barnes, L., Brown, D., et al. (2019). Text Classification Algorithms: a Survey. *Information* 10 (4), 150. doi:10.3390/info10040150
- Li, W., and Yang, Z. (2017). Distributed Representation for Traditional Chinese Medicine Herb via Deep Learning Models. ArXiv [preprint]. Available at: arxiv. org/abs/1711.01701. (Accessed November 6, 2017).
- Lin, Y.-C., Huang, W.-T., Ou, S.-C., Hung, H.-H., Cheng, W.-Z., Lin, S.-S., et al. (2019). Neural Network Analysis of Chinese Herbal Medicine Prescriptions for Patients with Colorectal Cancer. *Complement. Therapies Med.* 42, 279–285. doi:10.1016/j.ctim.2018.12.001
- Liu, P. F., Qiu, X. P., and Huang, X. J. (2016). Recurrent Neural Network for Text Classification with Multi-Task Learning. New York, NY: AAAI Press. arXiv: 1605. 05101.
- Liu, Z., Bai, C., Yu, H., Zhu, Y., Wu, T., Bu, F., et al. (2020). An Adaptive Deep Learning Model to Differentiate Syndromes of Infectious Fever in Smart

18A227), and the Key Project of Traditional Chinese Medicine Scientific Research Plan of Hunan Province (2020002).

SUPPLEMENTARY MATERIAL

The Supplementary Material for this article can be found online at: https://www.frontiersin.org/articles/10.3389/fgene.2021.807825/full#supplementary-material

Medicine. Future Gener. Comput. Syst. 111, 853–858. doi:10.1016/ j.future.2019.09.055

- Makkar, A., and Kumar, N. (2019). Cognitive Spammer: a Framework for Pagerank Analysis with Split by Over-sampling and Train by Under-fitting. *Future Gener. Comput. Syst.* 90, 381–404. doi:10.1016/j.future.2018.07.046
- Meng, D., Cao, G., Duan, Y., Zhu, M., TuXu, L. D., Xu, D., et al. (2017). Tongue Images Classification Based on Constrained High Dispersal Network. *Evid. Based Complement. Altern. Med.* 2017, 1–12. doi:10.1155/2017/7452427
- Mikolov, T., Chen, K., Corrado, G., and Dean, J. (2013). "Efficient Estimation of Word Representations in Vector Space," in International Conference on Learning Representations (ICLR), Scottsdale, AZ, May 02–04, 2013. Available at: arXiv:1711.01701.
- Mohamed, E. H., El-Behaidy, W. H., and Behaidy, E. (2021). An Ensemble Multi-Label Themes-Based Classification for Holy Qur'an Verses Using Word2Vec Embedding. Arab J. Sci. Eng. 46, 3519–3529. doi:10.1007/s13369-020-05184-0
- Muhammad, P. F., Kusumaningrum, R., and Wibowo, A. (2021). Sentiment Analysis Using Word2vec and Long Short-Term Memory (LSTM) for Indonesian Hotel Reviews. *Proced. Comput. Sci.* 179, 728–735. doi:10.1016/ j.procs.2021.01.061
- Ofer, D., Brandes, N., and Linial, M. (2021). The Language of Proteins: NLP, Machine Learning & Protein Sequences. *Comput. Struct. Biotechnol. J.* 19 (1), 1750–1758. doi:10.1016/j.csbj.2021.03.022
- Poplin, R., Varadarajan, A. V., Blumer, K., Liu, Y., McConnellCorrado, M. V. G. S., Corrado, G. S., et al. (2018). Prediction of Cardiovascular Risk Factors from Retinal Fundus Photographs via Deep Learning. *Nat. Biomed. Eng.* 2, 158–164. doi:10.1038/s41551-018-0195-0
- Richard, E., and Reddy, B. (2020). Text Classification for Clinical Trial Operations: Evaluation and Comparison of Natural Language Processing Techniques. *Ther. Innov. Regul. Sci.* 55, 447–453. doi:10.1007/s43441-020-00236-x
- Saini, N., Bakshi, S., and Sharma, S. (2018). In-silico Approach for Drug Induced Liver Injury Prediction: Recent Advances. *Toxicol. Lett.* 295, 288–295. doi:10.1016/j.toxlet.2018.06.1216
- Schultebraucks, K., Galatzer-Levy, I. R., and Galatzer, L. (2019). Machine Learning for Prediction of Posttraumatic Stress and Resilience Following Trauma: an Overview of Basic Concepts and Recent Advances. J. Traumatic Stress 32 (2), 215–225. doi:10.1002/jts.22384
- Song, Z., Xie, Y., Huang, W., and Wang, H. (2019). "Classification of Traditional Chinese Medicine Cases Based on Character-Level Bert and Deep Learning," in IEEE 8th Joint International Information Technology and Artificial Intelligence Conference (ITAIC), Chongqing, China, May 24–26, 2019 (IEEE), 1383–1387. doi:10.1109/ITAIC.2019.8785612
- Wang, Z. (2015). "A Study of Chinese Herbal Properties Based on Machine Learning," in 2015 10th International Conference on Information, Communications and Signal Processing (ICICS), Singapore, China, December 2–4, 2015 (IEEE).
- Wang, Z., Li, L., Song, M., Yan, J., Shi, J., and Yao, Y. (2021). Evaluating the Traditional Chinese Medicine (TCM) Officially Recommended in China for COVID-19 Using Ontology-Based Side-Effect Prediction Framework (OSPF) and Deep Learning. J. Ethnopharmacology 272, 113957. doi:10.1016/j.jep.2021.113957
- Wen-Xiang, D., Jian-Ping, Z., Jing, L., Zhi-Ying, Y., Hua-Ying, W., Zhong-Hua, Y., et al. (2019). Research on Text Mining of Syndrome Element Syndrome Differentiation by Natural Language Processing. *Digital Chin. Med.* 2 (2), 61–71. doi:10.1016/j.dcmed.2019.09.001

- Weng, J.-C., Hu, M.-C., and Lan, K.-C. (2017). "Recognition of Easily-Confused TCM Herbs Using Deep Learning," in Proceedings of the 8th ACM on Multimedia Systems Conference, Taipei, China, June 20–23, 2017, 233–234. doi:10.1145/3083187.3083226
- Wu, S., Roberts, K., Datta, S., DuJi, J. Z., Ji, Z., Si, Y., et al. (2019). Deep Learning in Clinical Natural Language Processing: a Methodical Review. J. Am. Med. Inform. Assoc. 27 (3), 457–470. doi:10.1093/jamia/ocz200
- Yeh, H.-Y., Chao, C.-T., Lai, Y.-P., and Chen, H.-W. (2020). Predicting the Associations between Meridians and Chinese Traditional Medicine Using a Cost-Sensitive Graph Convolutional Neural Network. *Int. J. Environ. Res. Public Health* 17 (3), 740. doi:10.3390/ijerph17030740
- Yoon, K. (2014). "Convolutional Neural Networks for Sentence Classification," in Empirical Methods in Natural Language Processing (EMNLP), Doha, Qatar, October 25–29, 2014. Available at: arXiv:1408.5882.
- You, X., Xu, Y., Huang, J., Zhi, Y., Wu, F., Ding, F., et al. (2019). A Data Mining-Based Analysis of Medication Rules in Treating Bone Marrow Suppression by Kidney-Tonifying Method. *Evid. Based Complement. Altern. Med.* 2019 (2), 1–9. doi:10.1155/2019/1907848
- Zhou, W., Yang, K., Zeng, J., Lai, X., Wang, X., Ji, C., et al. (2021). Fordnet: Recommending Traditional Chinese Medicine Formula via Deep Neural Network Integrating Phenotype and Molecule. *Pharmacol. Res.* 173, 105752. doi:10.1016/j.phrs.2021.105752
- Zhu, J., Liu, Y., Zhang, Y., Chen, Z., Li, Q., Yang, S., et al. (2019). IHPreten: A Novel Supervised Learning Framework with Attribute Regularization for Prediction of

Incompatible Herb Pair in Traditional Chinese Medicine. *Neurocomputing* 338, 207–221. doi:10.1016/j.neucom.2019.02.017

Zitnik, M., Agrawal, M., and Leskovec, J. (2018). Modeling Polypharmacy Side Effects with Graph Convolutional Networks. *Bioinformatics* 34 (13), i457–i466. doi:10.1093/bioinformatics/bty294

Conflict of Interest: The authors declare that the research was conducted in the absence of any commercial or financial relationships that could be construed as a potential conflict of interest.

Publisher's Note: All claims expressed in this article are solely those of the authors and do not necessarily represent those of their affiliated organizations or those of the publisher, the editors, and the reviewers. Any product that may be evaluated in this article or claim that may be made by its manufacturer is not guaranteed or endorsed by the publisher.

Copyright © 2021 Cheng, Chen, Gao, Liu, Huang, Yan, Huang and Ding. This is an open-access article distributed under the terms of the Creative Commons Attribution License (CC BY). The use, distribution or reproduction in other forums is permitted, provided the original author(s) and the copyright owner(s) are credited and that the original publication in this journal is cited, in accordance with accepted academic practice. No use, distribution or reproduction is permitted which does not comply with these terms.