Epidemiology and Psychiatric Sciences

cambridge.org/eps

Special Article

Cite this article: Bonati M, Campi R, Segre G (2022). Psychological impact of the quarantine during the COVID-19 pandemic on the general European adult population: a systematic review of the evidence. *Epidemiology and Psychiatric Sciences* 31, e27, 1–19. https://doi.org/10.1017/S2045796022000051

Received: 16 December 2021 Revised: 7 February 2022 Accepted: 15 February 2022

Key words:

COVID-19 pandemic; quarantine; review; mental health; general population

Author for correspondence:

M. Bonati.

E-mail: maurizio.bonati@marionegri.it

© The Author(s), 2022. Published by Cambridge University Press. This is an Open Access article, distributed under the terms of the Creative Commons Attribution licence (http://creativecommons.org/licenses/by/4.0/), which permits unrestricted re-use, distribution and reproduction, provided the original article is properly cited.



Psychological impact of the quarantine during the COVID-19 pandemic on the general European adult population: a systematic review of the evidence

M. Bonati 📵, R. Campi and G. Segre

Laboratory for Mother and Child Health, Department of Public Health, Istituto di Ricerche Farmacologiche Mario Negri IRCCS, 20156 Milan, Italy

Abstract

Aims. Due to the coronavirus disease 2019 (COVID-19) different countries implemented quarantine measures to limit the spread of the virus. Many studies analysed the mental health consequences of restrictive confinement, some of which focused their attention on specific populations. The general public's mental health also requires significant attention, however. This study aimed to evaluate the effects of the COVID-19 quarantine on the general population's mental health in different European countries. Risk and protective factors associated with the psychological symptoms were analysed.

Methods. A systematic search was conducted on four electronic databases (PubMed, PsycINFO, Scopus and Google Scholar). Studies published up until 20th April 2021, and following eligibility criteria were selected for this review. One thousand three hundred thirty-five (1335) studies were screened, 105 of which were included. Via network analysis, the current study investigated the pathways that underlie possible risk factors for mental health outcomes. Results. Anxiety, depression, distress and post-traumatic symptoms are frequently experienced during the COVID-19 quarantine and are often associated with changes in sleeping and eating habits. Some socio-demographic and COVID-19-related variables were found to be risk factors for an individual's wellbeing. In particular, being female, young, having a low income, being unemployed and having COVID-19-like symptoms or chronic disorders, were found to be the most common risk factors for mental health symptoms.

Conclusions. The COVID-19 pandemic represented an unprecedented threat to mental health globally. In order to prevent psychological morbidity and offer support tailored to short-, medium- and long-term negative outcomes, it is essential to identify the direct and indirect psychosocial effects of the lockdown and quarantine measures, especially in certain vulnerable groups. In addition to measures to reduce the curve of viral transmission, policy makers should urgently take into consideration provisions to alleviate hazards to mental health.

Introduction

From December 2019 severe acute respiratory syndrome coronavirus 2 (SARS-CoV-2) infection spread rapidly around the world, and in March 2020, the World Health Organization (WHO) declared a global pandemic (World Health Organization, 2020).

The impact of the coronavirus disease was dramatic also because appropriate tools for diagnosis and therapy were not available at the time.

Quarantine has been defined as the separation and restriction of movement of people who have potentially been exposed to a contagious disease to ascertain if they become unwell, so reducing the risk of them infecting others (Centers for Disease Control and Prevention, 2017). Quarantine was used mainly at the local level during historic outbreaks, e.g. during the 2014 Ebola outbreak in African villages.

For coronavirus disease 2019 (COVID-19), quarantine and social distancing measures were effective public health tools in limiting the dissemination and outcomes of the infection (Tognotti, 2013). Although the severity of these restrictions has varied between and within countries, they have had a significant impact on people's daily life, influencing their job, leisure activities, livelihood and social relationships. Each country's general population has experienced the emotional, social and economic impact of this emergency.

Previous studies have shown that widespread outbreaks of infectious diseases, such as SARS, Ebola and H1N1, are associated with psychological distress and mental health symptoms (Bao *et al.*, 2020; Maalouf *et al.*, 2021; Chaundri *et al.*, 2021). The psychiatric implications continued far beyond the outbreak: SARS survivors reported having persistent mental health issues years afterwards (Mak *et al.*, 2009).

A review published at the beginning of the COVID-19 pandemic (Brooks *et al.*, 2020) showed that quarantines could lead to deleterious psychological effects, including post-traumatic stress symptoms, confusion, anger, infection fears, frustration and boredom.

Several studies have investigated the mental consequences of COVID-19 on target populations such as children, students and healthcare professionals (Husky *et al.*, 2020; Xie *et al.*, 2020; Segre *et al.*, 2021; Stocchetti *et al.*, 2021)

While such a focus is understandable, it is also necessary to detect relevant changes in health behaviours that may be occurring at a community level in order to better understand the range of psychosocial consequences of the pandemic's containment measures.

A systematic review and meta-analysis conducted at the beginning of the pandemic (Salari *et al.*, 2020) showed that the prevalence of stress, anxiety and depression symptoms among the general population was 30% (95% confidence interval (CI) 24.3–35.4), 32% (95% CI 28–37) and 34% (95% CI 28–41), respectively.

Since lifestyle behaviours can affect mental wellbeing and health behaviours can change during the COVID-19 pandemic (Parletta *et al.*, 2016; Arora and Grey, 2020), the potential benefits of mandatory mass quarantine need to be weighed against the possible costs, including psychological ones.

Although the first wave of the pandemic seems far away, two others have followed and others, albeit less intense, may occur. The use of quarantine to deal with epidemics or pandemics, however, may occur again.

Although many studies (Necho *et al.*, 2021; Prati *et al.*, 2021; Zhang *et al.*, 2021) have evaluated the mental health consequences of the current pandemic on the general population, there has been no published systematic review focusing primarily on the broader psychological impact of COVID-19 quarantine on European general population samples.

The main objective of the present study was therefore to investigate the effects of the COVID-19 quarantine during the first wave (the most intense one) on mental health and lifestyle changes of the general population in European countries. Specifically, it aimed to analyse the socio-demographic and COVID-19-related variables in order to identify those individuals at elevated risk for adverse mental health outcomes. Specific focus was placed on pre-quarantine predictors of psychological impact and stressors during quarantine.

Methods

Search strategy and selection criteria

For the present review, the Preferred Reporting Items for Systematic Review and Meta-Analysis (PRISMA) guidelines were followed. A computer-based literature search was conducted on the following databases: PubMed, PsycINFO and Scopus, including studies published from the inception of the pandemic (January 2020) until the 20th of April 2021. A manual search on Google Scholar was performed to identify additional relevant studies. The full list of search terms can be found in the Appendix (Table A1). In brief, we used a combination of terms relating to quarantine (e.g. 'quarantine', 'isolation', 'confinement' and 'lockdown'), psychological outcomes (e.g. 'psychological', 'mental health', 'depression', 'anxiety', 'insomnia', 'eating habits' and 'lifestyle changes'), survey (e.g. 'online survey' and

'questionnaire') and COVID-19 (e.g. 'COVID', 'corona-virus' and 'pandemic').

For studies to be included in this review they had to be journal articles, report on primary research, be published in peer-reviewed journals, be written in English, include participants asked to enter into quarantine outside of a hospital environment for at least 24 h and include data on the prevalence of mental health symptoms or psychological wellbeing, or on related factors. In particular, studies with a cross-sectional design and longitudinal studies with data collected only during the quarantine were included. Studies were excluded if they focused on particular subgroups of the population such as healthcare workers, students or people with chronic conditions, or if they did not have full-text availability. The present review followed the PRISMA checklist and reporting guidance (PRISMA-P Group *et al.*, 2015).

The titles and abstracts were evaluated by the authors, independently, to decide whether to include or exclude the studies. Disagreements on the eligibility of a study were resolved by discussion until consensus was reached. Moreover, a review of the references of the included studies was performed. Complete references were downloaded and stored using Reference Manager 2011.0.1 software (Thompson Research Soft, Carlsbad, CA, USA).

After the first screening, only studies conducted during the first wave of the pandemic on European countries' general adult population were included. In particular, those living in countries located in the European continent, extending from the island nation of Iceland, in the west, to the Ural Mountains of Russia, in the east, were considered.

Data analysis

The network analysis approach (Borsboom and Cramer, 2013) was used to investigate the relationship between the 20 variables considered as potential risk factors for mental health outcomes related to COVID-19 quarantine (gender, age, educational level, marital status, parental status, working situation, living conditions during confinement, financial situation, social support, levels of general health, being in a vulnerable group, pre-existing mental health disorder, working situation, changes in diet and nutrition, changes in sleep, physical activity during quarantine, living in specific areas during the pandemic, symptoms of COVID-19/ Physical symptoms, contact with COVID-19 cases, coping strategies/strategies to deal with stress). The Fruchterman-Reingold algorithm was used (Fruchterman and Reingold, 1991), in which a force-directed layout dissembles the graph as a system of a large quantity of nodes or vertices. Psychological distress is seen as a network of specific risk factors (termed nodes) that dynamically interact with, and impact, one another. The nodes represent the 20 variables considered and the edges represent the connections between the nodes. Nodes act as mass particles and edges behave as springs between the nodes. The degree of a node is its number of connections (how many neighbours the variable has with other variables). The figure generated shows the most consistent associations, where thicker edges show stronger relationships and thinner edges weaker relationships.

For each node, we calculated:

 betweenness centrality, which measures all the shortest paths between every pair of nodes of the network and then counts how many times a node is on a shortest path between two others,

- closeness centrality, which calculates the shortest paths between all nodes, then assigns each node a score based on its sum of shortest paths,
- eigen centrality, which measures a node's influence based on the number of links it has to other nodes in the network and can identify nodes with an influence over the whole network, not just those directly connected to it.

A community detection analysis was carried out using the Louvain method (Blondel *et al.*, 2008) to extract communities and calculate modularity. It is one of the most frequently used methods for clustering on large networks, it is very efficient and allows one to define communities in a hierarchical way to group together certain nodes, diminish the dimensionality of a dataset and facilitate interpretability. Network analysis was performed using Gephi version 0.9.2 (Bastian *et al.*, 2009).

Methodological quality/bias risk were recorded using the Joanna Briggs Institute critical appraisal checklist for cross-sectional and cohort studies (see Appendix Tables A2 and A3).

Results

Figure 1 presents the procedural steps adopted and the record count, duplicates and final studies obtained after screening. The initial search yielded 1335 studies, of which 105 included relevant data and were included in this review.

An overview with the characteristics of the studies is presented in online Supplementary Tables 1 and 2.

All eligible studies were included in the review, regardless of their quality assessment results. Of the 98 cross-sectional studies, 45 studies (46%) were of very good quality (maximum score on the JBI) and 8 (9%) were of poor quality (JBI score <5 points). All cohort studies were of good quality. Selected studies were conducted mainly in 17 different countries (Italy: n = 39, Spain: n = 25, UK: n = 9 and Greece: n = 4).

The psychological impact of quarantine

Seventy-nine studies reported anxiety symptoms in the general population, with a prevalence ranging from 5.5 to 70.4%. The highest levels of anxiety were found in an Italian study (Di Renzo *et al.*, 2020); these involved 70.4% of the enrolled population, 57.8% of whom with physical manifestations of anxiety (tachycardia, headache, sweating). On the contrary, three studies (Bonati *et al.*, 2021; Budimir *et al.*, 2021; Silva Moreira *et al.*, 2021) found low percentages of anxiety symptoms (<10% of the sample).

A comparative investigation between Spanish and Greek participants (Papandreou *et al.*, 2020) observed a similar prevalence of moderate and severe anxiety symptoms, with 12.3% in Spain and 13.2% in Greece. Similar rates were found also in a German study (Munk *et al.*, 2020), in which 12% of the sample met the criteria for the general anxiety disorder (GAD) during the lockdown, compared with 2% before the pandemic.

Depressive symptomatology and mood variables were assessed in 74 studies and their clinical prevalence ranged from 3.2 to 82.6%. Sixteen studies classified the frequency and severity of symptoms in three categories: mild, moderate and severe. The lowest percentages of severe depressive symptoms were found in 3.2% of the Austrian sample (Budimir *et al.*, 2021) and 9.3% of the Greek sample (Fountoulakis *et al.*, 2021). Close rates were reported in the Portuguese population (Paulino *et al.*, 2021) in

which only 11.7% of the participants presented moderate to severe depressive symptoms on the 'Depression, Anxiety and Stress Scale' (DASS). On the contrary, the findings of a Polish study (Bodecka *et al.*, 2021) showed that the majority of participants displayed at least mild depressive symptoms (82.6%). Nearly two-thirds of the Italian respondents (61.3%) experienced depressed mood (Di Renzo *et al.*, 2020).

Psychological distress has been assessed with different tools: the majority of the included studies used the DASS stress scale. Four Italian studies (Costantini and Mazzotti, 2020; Landi *et al.*, 2020; Pakenham *et al.*, 2020; Bonati *et al.*, 2021) used the 'COVID-19 Peritraumatic Distress Index (CPDI)' with positive responses ranging from 15 to 40%. Nearly one-third of people experienced symptoms of mild to moderate and severe peritraumatic distress in two studies (Costantini and Mazzotti, 2020; Pakenham *et al.*, 2020), while lower rates (15.5% of the sample) were reported in another study (CPDI mean 17.95, s.D. 11.50) (Landi *et al.*, 2020).

Eighteen studies focused their attention on post-traumatic stress disorder (PTSD) symptoms. In total, 54.4% of the Italian participants met criteria for a clinical level of stress related problems and 30% of the sample had probable diagnosis of PTSD (Panno *et al.*, 2020). Lower scores of PTSD (5.1%) were reported in a study (Favieri *et al.*, 2021) that specifically used the Post-Traumatic Stress Disorder Related to COVID-19 (COVID-19-PTSD). High levels of avoidance symptoms at the Impact of Events Scale-Revised (IES-R) were found in two studies (Fiorillo *et al.*, 2020; Jiménez *et al.*, 2020).

Seventeen studies focused specifically on resilience and/or coping strategies, i.e. the individual's ability to cope with stress and adapt to changes. Resilience has been associated with a lower risk for any mental health symptoms; the same results were obtained regarding coping (Munk *et al.*, 2020). A higher score on the positive coping strategy dimension was associated with a lower prevalence of depressive symptoms, while more supportive/distractive strategies were associated with an increased prevalence (Skapinakis *et al.*, 2020).

Pre-quarantine predictors of psychological impact

Several predictive factors were identified from the included studies.

Female gender is the most common risk factor associated with psychological symptoms during the COVID emergency. The risk of developing anxiety, depression, distress symptoms or PTSD was double in female compared to male participants (Casagrande et al., 2020; Fiorillo et al., 2020; Gualano et al., 2020; Landi et al., 2020; Mariani et al., 2020; Mazza et al., 2020; Pieh et al., 2020; Rodríguez-Rey et al., 2020; Suso-Ribera and Martín-Brufau, 2020; Bonati et al., 2021; Rettie and Daniels, 2021). On the contrary, a Spanish study reported similar levels of anxiety, stress and depression (Ozamiz-Etxebarria et al., 2020). Women reported more frequent and severe sleeping problems (such as insomnia) than men (Bacaro et al., 2020; Casagrande et al., 2020; Margetić et al., 2021); they exhibited more PTSD or secondary traumatic stress and posttraumatic growth, were less resilient and used all kinds of coping strategies more often (Kalaitzaki, 2021).

An age-related variation was analysed in different studies: the psychological impact of COVID-19 confinement seems to ameliorate as people get older. The youngest participants (<35 years old) showed higher levels of depression, anxiety, stress, insomnia

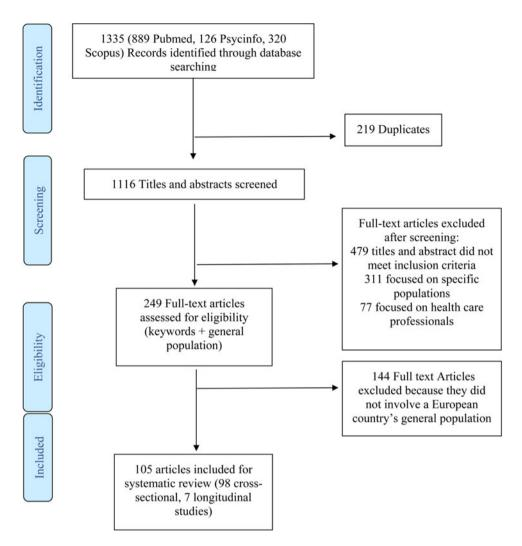


Fig. 1. Study selection.

and PTSD symptoms compared to the other age groups (Antunes et al., 2020; Bacaro et al., 2020; Bonsaksen et al., 2020; Rodríguez-Rey et al., 2020; Paulino et al., 2021; Rettie and Daniels, 2021; Rossi et al., 2021). The greater vulnerability to distress in young adulthood could be due to the precariousness of the working activities, with consequent interruption of income, and/ or the interruption of the initial phase of development of one's professional activity, and/or the presence of children, with resulting age-related concerns or the forced cohabitation in a phase in which young adults would normally leave the family of origin. Age remained positively associated with wellbeing and negatively associated with depression (Dawson and Golijani-Moghaddam, 2020): marked differences in prevalence of depression were found between 18 and 24 year (63.3%) olds and people over 65 years of age (11.5%) (Pieh et al., 2021). A similar pattern, even if slighter, was reported for sleep problems (Gualano et al., 2020; Beck et al., 2021). Results of a Spanish (Vicario-Merino, 2020) and a UK study (Neill et al., 2021) stated that symptoms of stress and depression tended to increase with an increase in age range.

Being more educated predicted greater wellbeing: lower educational status was significantly associated with higher depression, anxiety and PTSD symptoms (Benke *et al.*, 2020; Di Crosta

et al., 2020; Haesebaert et al., 2020; Skapinakis et al., 2020; Suso-Ribera and Martín-Brufau, 2020; Gutiérrez-Hernández et al., 2021; Silva Moreira et al., 2021). The trend of the association with education level, however, is likely also related also to the cultural context, as found in Italian results (Bonati et al., 2021) v. Portuguese ones (Paulino et al., 2021).

Moreover, having a partner also predicted greater wellbeing (Haesebaert *et al.*, 2020): married participants and those cohabiting with their partner showed significantly lower psychological impact and felt less lonely than single participants (Balsamo and Carlucci, 2020; Cerbara *et al.*, 2020; Saita *et al.*, 2021). Although, an Italian study (Velotti *et al.*, 2021) reported that having a partner was associated with overeating and social network use during the quarantine, sharing everyday life with someone during quarantine was a protective factor (Dawson and Golijani-Moghaddam, 2020; Gualano *et al.*, 2020).

Additionally, living with children in the household was revealed as a protective factor against psychological distress, anxiety and depressive symptoms in five different studies (Gómez-Salgado *et al.*, 2020; Mazza *et al.*, 2020; Rodríguez-Rey *et al.*, 2020; Ellen and De Vriendt Patricia, 2021; Saita *et al.*, 2021). In particular, a low rate of psychological distress was observed among people living with older children or adolescents

(Gómez-Salgado *et al.*, 2020; Rodríguez-Rey *et al.*, 2020), but those living with children under ten had poorer wellbeing (Haesebaert *et al.*, 2020).

The impact of confinement was more damaging for people living in very poor cohabitation conditions. In particular, participants living in houses of more than 120 square meters showed lower psychological impact, stress, anxiety and depression symptoms than those living in less than 30 square meters (odds ratio (OR) 1.98, 95% CI 1.19–3.30) (Ramiz *et al.*, 2021). Moreover, people with access to an outdoor space (e.g. garden, balcony) had higher wellbeing scores (OR 1.38, 95% CI 1.00–1.89) (Ramiz *et al.*, 2021) and better mental health (Haesebaert *et al.*, 2020; Ellen and De Vriendt Patricia, 2021). Both the number of cohabitants and the quality of the relationships must be taken into account, however, levels of psychological distress were higher and sleep quality was lower in people living alone (Pérez *et al.*, 2021).

Being affected by a pre-existing mental disorder or having a pre-existing physical disease were found to be factors associated with worse levels of depressive and anxiety symptoms (Fiorillo *et al.*, 2020; Mazza *et al.*, 2020; Pérez *et al.*, 2021; Rettie and Daniels, 2021). In particular, people in 'vulnerable' groups were significantly more anxious, and more anxious concerning their health, compared to individuals in nonvulnerable groups (Rettie and Daniels, 2021).

Stressors during quarantine

Unemployed participants, who were more vulnerable to the possible economic crisis in the pandemic's aftermath, presented higher rates of depression, anxiety and stress symptoms compared to employed participants (Benke et al., 2020; Pieh et al., 2020; Bonati et al., 2021; Paulino et al., 2021). Unemployed participants were also at higher risk of developing sleep disorders (68%), often associated with some impairment of their daytime daily activities (OR 1.34; 95% 95% CI 1.02-1.70) (Casagrande et al., 2020; Beck et al., 2021). Working outside the home was associated with higher levels of psychological distress: people working in-presence showed significantly higher psychological impact compared to those working remotely (Di Giuseppe et al., 2020; Gómez-Salgado et al., 2020; Mazza et al., 2020; Paulino et al., 2021), although the type of job and professional role may affect the relationship (Fiorenzato et al., 2021). Economic stability, and socioeconomic status in general, are related to depression, anxiety and PTSD symptoms (Di Crosta et al., 2020; Prati, 2021): participants with high monthly family income showed lower psychological impact than those whose family income was lower (Nese et al., 2022; Pieh et al., 2020, 2021; Skapinakis et al., 2020; Pérez-Rodrigo et al., 2021).

Health became one of the primary concerns during the COVID-19 confinement. Symptomatic individuals expressed higher psychological impact and increased levels of depression, anxiety, stress symptoms and sleep disorders; these symptoms could be interpreted as potential symptoms of COVID-19 (Beck et al., 2021; Paulino et al., 2021; Vujčić et al., 2021). Patients with polymerase chain reaction-confirmed COVID-19 reported greater sleep problems (52% severe) and worse levels of depressive and anxiety symptoms (Fiorillo et al., 2020). Having had a contact with a positive case in the previous 14 days showed a statistically significant relationship with the presence of psychological distress (Gómez-Salgado et al., 2020).

Home confinement affected habits and lifestyle (in terms of sleep disorders, food consumption and physical activity),

inducing common mental health problems (Balanzá-Martínez et al., 2021).

In total, 74% of the participants of a French study reported trouble sleeping, of whom females and the young had greater frequency and severity (Beck *et al.*, 2021). Reduced sleep, poor sleep quality and changes in usual sleep patterns were associated with more negative mood and anxiety symptoms (Bacaro *et al.*, 2020; Suso-Ribera and Martín-Brufau, 2020). Adhering to a routine, maintaining the same weight and moderate physical exercise were associated with fewer negative effects, indicating that they are important protective factors (Gismero-González *et al.*, 2020). Age was inversely related to dietary control, and being female was associated with being more anxious and disposed to eating comfort food than males (Di Renzo *et al.*, 2020).

Increased emotional eating was predicted by higher depressive and anxiety symptoms, quality of personal relationships and quality of life, while an increase in bingeing was predicted by higher stress (Cecchetto *et al.*, 2021).

The respondents who maintained the same physical activity habits had higher levels of positive emotions (energy), lower levels of negative emotions (fear and anxiety) and lower levels of experienced symptoms (headache and fatigue) (Di Corrado *et al.*, 2020). Increased duration and greater intensity of physical activity were both associated with further reduction in the prevalence of depression (Jacob *et al.*, 2020; Pieh *et al.*, 2020), in particular in females, suggesting that variations in physical activity habits may have more influence in women's psychological status than in men's (Maugeri *et al.*, 2020).

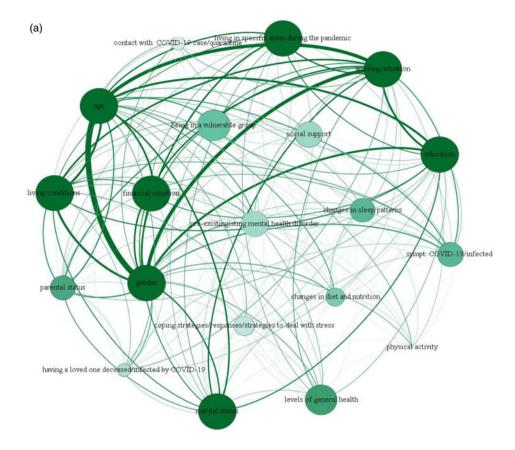
Network analysis

The connections between the 20 prevalent variables analysed in the retrieved studies and the structure of the network are shown in Fig. 2a, where the diameter of the node refers to the degree centrality and the hue of the node refers to betweenness centrality (darker = higher value). The network had 330 non-zero edges out of 380 possible edges. The weights of the connections are presented in online Supplementary Table 3.

In agreement with the narrative analysis reported above, the strongest connection emerged between gender and age, meaning that these were found to be the most common risk factors for psychological distress during quarantine. A cluster was found between age, gender, living in specific areas and working situation during the pandemic. Other noteworthy associations were reported between gender and working situation, age and living area, and working situation and living area, during the quarantine.

Figure 2b shows the results of the community detection analysis, where the colour of the node refers to the partition of the network. All nodes related to socio-demographic characteristics (gender, age, working situation, living condition, financial situation and marital status) and variables related to health (symptoms of COVID-19/physical symptoms/being infected by COVID-19, pre-existing mental health disorder) formed one large module (node in violet). Two nodes were found outside this large module: the first comprised of changes in diet and nutrition, changes in sleep patterns and physical activity (node in orange); the second one (node in green) was related to coping strategies/responses/strategies to deal with stress and social support.

6 M. Bonati *et al.*



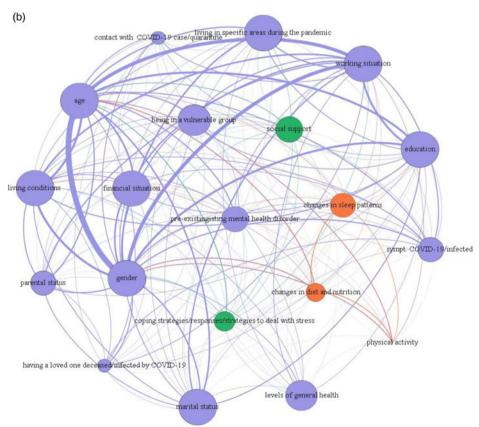


Fig. 2. Network analysis.

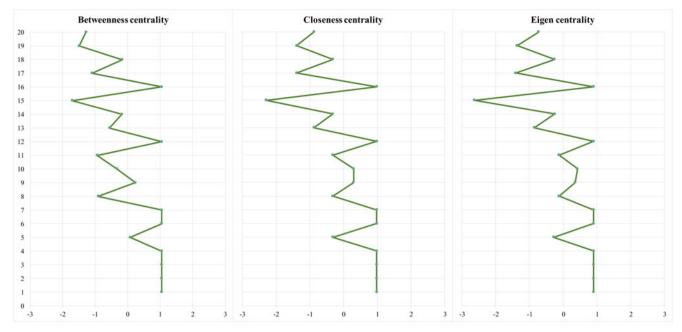




Fig. 3. Centrality measures (centrality metrics are shown as standardised z-scores).

Figure 3 shows the resulting plot for centrality metrics, which highlights the differences in connectivity of the network.

The three indices are significantly intercorrelated with each other: the correlation between eigen and closeness is 0.99 (p < 0.01), the correlation between eigen and betweenness is 0.91 (p < 0.01) and the correlation between closeness and betweenness is 0.95 (p < 0.01).

Gender, age, education, marital status, living conditions, financial situation, working situation and living in specific areas have the highest betweenness, closeness and eigen strengths, being the most central nodes, suggesting that they have the most connections in the network.

All the centrality measures indicate that the most central isolation variables in the network are physical activity, contact with COVID-19 case/quarantine and coping strategies/ responses/strategies to deal with stress. Parental status, levels of general health, changes in sleep patterns and symptoms of COVID-19/physical symptoms/being infected by COVID-19 are the most central variables in the distribution of the three *z*-scored centrality metrics.

Discussion

This systematic review has analysed data from different studies that investigated the psychological impact of the quarantine on the general European population during the first wave of the SARS-CoV-2 pandemic.

Similar to those of other reviews (Luo et al., 2020; Salari et al., 2020), the findings of the present study highlight the fact that anxiety, depression, distress and post-traumatic symptoms were frequently experienced during the COVID-19 quarantine and were often associated with changes in sleeping and eating habits. In particular, the overall effect of the pandemic has been linked with worsening psychiatric symptoms. The long-term effect of direct COVID-19 infection has, however, been associated with no, or mild, symptoms (Bourmistrova et al., 2022)

These data should be interpreted with caution since different studies reported a considerable heterogeneity of mental health problems: the impact of the COVID-19 pandemic may have been different across different social groups and across different contexts and countries.

An increase in mental health problems was seen from prepandemic assessments through the first phase of lockdown; during lockdown, no uniform trend could be identified and after lockdown, mental health problems decreased slightly (Richter *et al.*, 2021).

Similarly, another recent review (Robinson *et al.*, 2022) observed an increase in mental health symptoms among most population sub-groups and symptom types soon after the outbreak of the COVID-19 pandemic, which then decreased and were comparable to pre-pandemic levels by mid-2020.

On the contrary, a relatively small effect of lockdowns on mental health was reported (Prati and Mancini, 2021) providing evidence of people's robust capacity for resilience.

Several issues should be kept in mind when interpreting the findings of the current study.

Only studies written in English have been considered in the present review, and this may have led to some bias, although a study conducted in 2012 (Morrison *et al.*, 2012) showed that little evidence of bias was introduced from the exclusion of non-English studies.

Some of the selected studies were conducted during the initial stages of the COVID-19 outbreak; it is therefore possible that they underestimated the actual occurrence of traumatic stress in the population, since delayed onset of symptoms, especially PTSD ones, is conceivable. Moreover, data collection time for cross-sectional studies (online Supplementary material, Fig. 4) differed also because decisions concerning time and type of quarantine differed between European countries.

The majority (98 out of 105) of the selected studies had a cross-sectional observational design, which does not allow one to establish cause and effect relationships and temporal association between variables, so these should be interpreted with caution. Time-limited, cross-sectional survey data shed little light on the enduring effects of quarantine, on how adaptations to quarantine changed or evolved over time, and on what happened during re-opening, when home-confinement restrictions began to ease. Only a few studies (Ozamiz-Etxebarria *et al.*, 2020; Salfi *et al.*, 2020; Ausín *et al.*, 2021; Cheval *et al.*, 2021; O'Connor *et al.*, 2021; Velotti *et al.*, 2021; Zavlis *et al.*, 2021) analysed data at different time-points during the restrictive measures, in order to investigate the psychological impact caused by the pandemic longitudinally.

Considering that previous research on the long-term effects of pandemics and quarantining (Brooks *et al.*, 2020) has shown that not only acute mental health effects occur, but that psychological distress may persist long after the crisis, it is essential to prioritise studies with longitudinal designs.

It is thus imperative to prospectively document the synergistic effects of multiple co-occurring risk factors, such as economic precarity, unemployment, isolation, uncertainty, loss, and fear, which may increase the likelihood of mental health difficulties. It is also important to highlight the fact that the effects of stress exposure may not manifest themselves immediately, but, in some individuals, may unfold over time (Wade *et al.*, 2020; Veldhius *et al.*, 2021).

Moreover, the processes that cultivate resilience change dynamically over time, and this supports the fact that the pandemic requires longitudinal analyses in order to monitor individual adaptation to uncertain conditions.

Only four studies (Szabó et al., 2020; Castellini et al., 2021; Lorant et al., 2021; Ramiz et al., 2021) compared data collected during the pandemic's quarantine with the level of psychological status found in the general population under normal conditions.

Concerning the assessment tools, the majority of the studies used validated and reliable assessment instruments in order to investigate several domains of mental health and psychological wellbeing. Different assessment scales were used for population screening and different cut offs were employed by studies that used the same tests. The self-report questionnaires used in the majority of the studies were 'the Patient Health Questionnaire' (PHQ), used in 29 studies, and the GAD, used in 27 studies. Seven studies created *ad hoc* questionnaires (Cancello *et al.*, 2020; Cerbara *et al.*, 2020; Di Corrado *et al.*, 2020; Dogaš *et al.*, 2020; Ferrucci *et al.*, 2020; Nese *et al.*, 2022; Izdebski and Mazur, 2021). It must be noted that data collected relied on self-report measures related to psychological symptoms, and thus cannot be considered sufficient to formulate diagnoses of specific disorders.

The degree to which self-reported prevalence rates effectively represent common distress is still unknown, as well as to what extent this distress will result in increased rates of mental disorders and need for subsequent health treatment (Richter *et al.*, 2021).

Although the symptomatology was assessed with widely used screening tools, scores should not be confused with a diagnosis, which can be assessed only by mental health professionals with additional assessment methods such as structured clinical interviews. It is important to note that the increase in psychological distress during quarantine is related to subjective perception and that there is a lack of pre-post pandemic analyses.

Another relevant aspect that should be considered is the possibility of selection bias related to the use of online surveys. The use of online surveys, and the snowball method for increasing participation, limit the generalisability of the results, although surveys currently represent the best methodological choice for data collection in a short time and in a pandemic situation. The convenient non-probabilistic nature of the chosen sample may not represent the countries' general populations: use of an online tool limits the participation of persons who do not use this type of technology, penalising, for example, elderly people or those living in socially disadvantaged contexts. Moreover, it was not possible to assess the participation rate since the number of subjects who received the link to the surveys was unknown.

A possible gender-related effect, which may not have been identified due to the small number of men who responded, should also be taken into consideration. More women than men participated in the studies, coherently with previous research, reaffirming that it is more difficult to recruit male participants (Korkeila *et al.*, 2001; Dunn *et al.*, 2004). Furthermore, variable distribution might differ between a sample and the population of reference for residence, age, sex, education and other characteristics, and this requires that study findings be generalised with caution.

Lastly, more than half of the studies enrolled Italian and Spanish populations: 40 studies collected data from Italy and 26 from Spain. This represents an unbalanced interest compared with other European countries, although the severity of COVID-19 in the two Mediterranean countries from the beginning of the pandemic can, in part, justify such a huge production. All the questionnaires were launched nation-wide but, at the time of data collection, the COVID-19 outbreak was more severe in some countries and in specific regions. This may have motivated more people living in those areas to fill in the questionnaires compared to residents from other regions. Moreover, COVID-19 has had different mortality rates worldwide, and the severity and

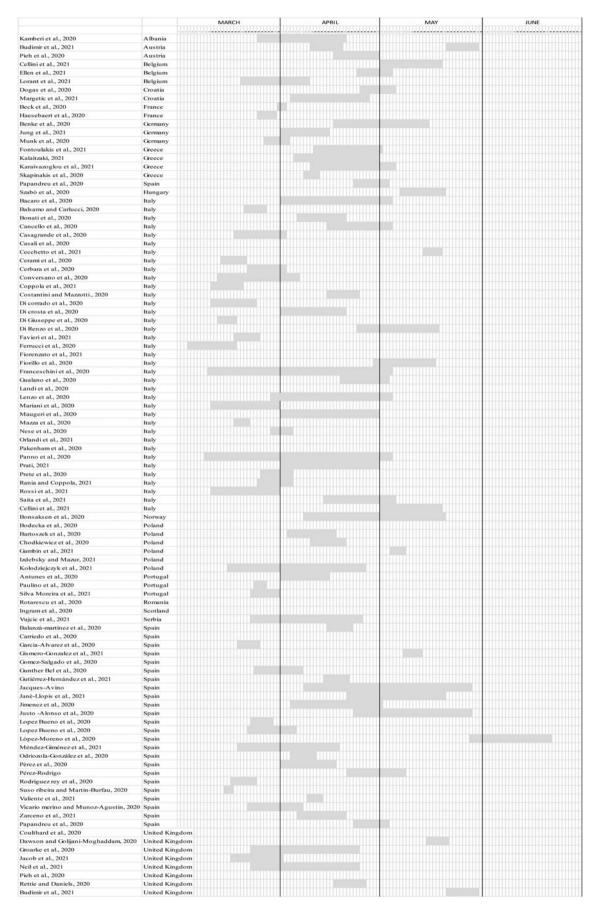


Fig. 4. Timing of data collection for each European country.

10 M. Bonati *et al.*

frequency of mental health outcomes could be related to the intensity of the viral spread.

What can be done to mitigate the consequences of quarantine?

The current COVID-19 health emergency has completely changed the daily life of the population. Both the confinement scenario and the spread of the virus, as well as associated consequences, could alter people's cognitive and emotional state through perceived threat from the virus and through development of negative affective balance and feelings. Several individual, economic and psychological factors have also been found to play a role in the development of higher levels of symptomatology.

The pandemic has highlighted the need to pay greater attention to gender and to the private sphere to prevent, and alleviate, the psychological consequences of pandemic on more vulnerable groups.

Despite the limitations of the retrieved studies, justified in part by the need to rapidly to assess the situation as a whole, our results highlight the importance of identifying which groups may face more difficulties in adopting healthy behaviours (e.g. physical activity, healthy food choices and sleep routines) and maintaining physical and psychological wellbeing. By identifying vulnerable groups, intervention strategies may be more targeted, and the effectiveness of health strategies may be improved.

Maintaining regular habits during restrictive measures could be considered a protective factor for mental health outcomes. Encouraging healthy food choices, regular mealtimes and the carrying out of physical activity at home could therefore be a useful strategy to make the population aware of the need to remain healthy. The promotion of correct lifestyles is important for the protection of health, but it becomes even more important during periods of forced home confinement in reducing long-term negative effects of quarantine. Suggestions on how to maintain a correct lifestyle could be provided through video or app-based supports, but also through non-digital channels (such as TV, newspapers, journals, posters or leaflets) in order to reach less technology-oriented people.

Given that the most effective healthcare measure for reducing the incidence of the coronavirus pandemic was quarantine, and the fact that globalisation and travel increase the likelihood that a similar situation may occur in the future, knowledge of the emotional and cognitive effects of quarantine on the population could lead to the implementation of more effective measures aimed at facilitating coping strategies.

It is essential to implement psychoeducational programmes to manage the emotional and affective alterations caused by restrictive measures, especially if they are taken on a mass level and are repeated in time.

Conclusions

The implementation of forced restrictive measures to prevent the spread of the COVID-19 infection, in particular the more limiting ones such as quarantine, has influenced individual mental health. Depression, anxiety, psychological distress and post-traumatic symptoms have been the predominant, new-onset psychological health problems in European general populations during the pandemic. Several risk factors have been identified, such as being female, young, having a low income, being unemployed and having COVID-19-like symptoms.

Overall, despite the limitation of the studies, due also to the emergency pandemic situation, the results of this review suggest that there is an immediate psychological impact of the quarantine. Concerning the long-lasting effects, this impact may depend on each country's strategies and duration of restrictive measures taken. To mitigate the significant negative effects on emotional wellbeing, the adoption of appropriate strategies by health services is fundamental, as is preparing the general population for possible future waves of the pandemic. When applying quarantine measures, policy makers should attempt to find the right balance between reducing the risk of infection and minimising the risk of negative mental consequences, while also empowering well-being, especially in vulnerable groups.

Future research, based on longitudinal analyses, should attempt to monitor the increase in mental health symptoms over time, in particular their course after the end of the restrictive measures. It would also be important to investigate the social context-related factors that are likely to influence their relationship with quarantine.

Moreover, in addition to providing a focus on the most vulnerable populations, research should investigate between-country variations that result from the confluence of specific environmental stressors and time and type of quarantine in that given area.

Supplementary material. The supplementary material for this article can be found at $\frac{https://doi.org/10.1017/S2045796022000051}{https://doi.org/10.1017/S2045796022000051}$

Availability of data and materials. The data are available from the authors upon request.

Acknowledgements. The authors would like to acknowledge Chiara Pandolfini for language editing and Daniela Miglio for editing.

Author contributions. G. S. wrote the first draft of the manuscript with input from M.B. R.C. did the network analysis. M.B. critically revised the article and reviewed the final draft of the article. All authors had full access to all the data in the study and had final responsibility for the decision to submit for publication. The authors read and approved the final manuscript. M.B. is the guarantor.

Conflict of interest. All authors declare that they have no competing interests.

References

Antunes R, Frontini R, Amaro N, Salvador R, Matos R, Morouço P and Rebelo-Gonçalves R (2020) Exploring lifestyle habits, physical activity, anxiety and basic psychological needs in a sample of Portuguese adults during COVID-19. *International Journal of Environmental Research and Public Health* 17, 4360.

Arora T and Grey I (2020) Health behaviour changes during COVID-19 and the potential consequences: a mini-review. *Journal of Health Psychology* 25, 1155–1163.

Ausín B, González-Sanguino C, Castellanos MÁ and Muñoz M (2021) Gender-related differences in the psychological impact of confinement as a consequence of COVID-19 in Spain. *Journal of Gender Studies* 30, 29–38.

Bacaro V, Chiabudini M, Buonanno C, De Bartolo P, Riemann D, Mancini F and Baglioni C (2020) Insomnia in the Italian population during COVID-19 outbreak: a snapshot on one major risk factor for depression and anxiety. Frontiers in Psychiatry 11, 579107.

Balanzá-Martínez V, Kapczinski F, de Azevedo Cardoso T, Atienza-Carbonell B, Rosa AR, Mota JC and De Boni RB (2021) The assessment of lifestyle changes during the COVID-19 pandemic using a multidimensional scale. Revista de Psiquiatría y Salud Mental 14, 16–26.

Balsamo M and Carlucci L (2020) Italians on the age of COVID-19: the self-reported depressive symptoms through web-based survey. Frontiers in Psychology 11, 569276.

- Bao Y, Sun Y, Meng S, Shi J and Lu L (2020) 2019-nCoV epidemic: address mental health care to empower society. *The Lancet* **395**, e37–e38.
- Bartoszek A, Walkowiak D, Bartoszek A and Kardas G (2020) Mental wellbeing (depression, loneliness, insomnia, daily life fatigue) during COVID-19 related home-confinement a study from Poland. *International Journal of Environmental Research and Public Health* 17, 7417.
- Bastian M, Heymann S and Jacomy M (2009) Gephi: an open source software for exploring and manipulating networks. International AAAI Conference on Weblogs and Social Media.
- Beck F, Léger D, Fressard L, Peretti-Watel P and Verger P and The Coconel Group (2021) COVID-19 health crisis and lockdown associated with high level of sleep complaints and hypnotic uptake at the population level. *Journal of Sleep Research* 30, e13119.
- Benke C, Autenrieth LK, Asselmann E and Pané-Farré CA (2020) Lockdown, quarantine measures, and social distancing: associations with depression, anxiety and distress at the beginning of the COVID-19 pandemic among adults from Germany. *Psychiatry Research* **293**, 113462.
- Blondel VD, Guillaume J-L, Lambiotte R and Lefebvre E (2008) Fast unfolding of communities in large networks. Journal of Statistical Mechanics: Theory and Experiment 2008, P10008.
- Bodecka M, Nowakowska I, Zajenkowska A, Rajchert J, Kaźmierczak I and Jelonkiewicz I (2021) Gender as a moderator between present-hedonistic time perspective and depressive symptoms or stress during COVID-19 lockdown. Personality and Individual Differences 168, 110395.
- Bonati M, Campi R, Zanetti M, Cartabia M, Scarpellini F, Clavenna A and Segre G (2021) Psychological distress among Italians during the 2019 coronavirus disease (COVID-19) QUARANTINE. *BMC Psychiatry* 21, 20.
- Bonsaksen T, Heir T, Schou-Bredal I, Ekeberg Ø, Skogstad L and Grimholt TK (2020) Post-traumatic stress disorder and associated factors during the early stage of the COVID-19 pandemic in Norway. *International Journal of Environmental Research and Public Health* 17, 9210.
- Borsboom D and Cramer AO (2013) Network analysis: an integrative approach to the structure of psychopathology. *Annual Review of Clinical Psychology* **9**, 91–121.
- Bourmistrova NW, Solomon T, Braude P, Strawbridge R and Carter B (2022) Long-term effects of COVID-19 on mental health: a systematic review. *Journal of Affective Disorders* **299**, 118–125.
- Brooks SK, Webster RK, Smith LE, Woodland L, Wessely S, Greenberg N and Rubin GJ (2020) The psychological impact of quarantine and how to reduce it: rapid review of the evidence. *The Lancet* **395**, 912–920.
- Budimir S, Pieh C, Dale R and Probst T (2021) Severe mental health symptoms during COVID-19: a comparison of the United Kingdom and Austria. *Healthcare* 9, 191.
- Cancello R, Soranna D, Zambra G, Zambon A and Invitti C (2020)

 Determinants of the lifestyle changes during COVID-19 pandemic in the residents of northern Italy. *International Journal of Environmental Research and Public Health* 17, 6287.
- Carriedo A, Cecchini JA, Fernández-Río J and Méndez-Giménez A (2020) Resilience and physical activity in people under home isolation due to COVID-19: a preliminary evaluation. *Mental Health and Physical Activity* 19, 100361.
- Casagrande M, Favieri F, Tambelli R and Forte G (2020) The enemy who sealed the world: effects quarantine due to the COVID-19 on sleep quality, anxiety, and psychological distress in the Italian population. *Sleep Medicine* 75, 12–20.
- Casali N, Feraco T, Ghisi M and Meneghetti C (2021) 'Andrà tutto bene': associations between character strengths, psychological distress and self-efficacy during COVID-19 lockdown. *Journal of Happiness Studies* 22, 2355–2274
- Castellini G, Rossi E, Cassioli E, Sanfilippo G, Innocenti M, Gironi V, Silvestri C, Voller F and Ricca V (2021) A longitudinal observation of general psychopathology before the COVID-19 outbreak and during lockdown in Italy. *Journal of Psychosomatic Research* 141, 110328.
- Cecchetto C, Aiello M, Gentili C, Ionta S and Osimo SA (2021) Increased emotional eating during COVID-19 associated with lockdown, psychological and social distress. Appetite 160, 105122.
- Cellini N, Conte F, De Rosa O, Giganti F, Malloggi S, Reyt M, Guillemin C, Schmidt C, Muto V and Ficca G (2021) Changes in sleep timing and

- subjective sleep quality during the COVID-19 lockdown in Italy and Belgium: age, gender and working status as modulating factors. *Sleep Medicine* 77, 112–119.
- Centers for Disease Control and Prevention (2017) Quarantine and isolation.

 Available at https://www.cdc.gov/quarantine/index.html (Accessed 21 January 2022).
- Cerami C, Santi GC, Galandra C, Dodich A, Cappa SF, Vecchi T and Crespi C (2020) COVID-19 outbreak In Italy: are we ready for the psychosocial and the economic crisis? Baseline findings from the PsyCovid study. *Frontiers in Psychiatry* 11, 556.
- Cerbara L, Ciancimino G, Crescimbene M, La Longa F, Parsi MR, Tintori A and Palomba R (2020) A nation-wide survey on emotional and psychological impacts of COVID-19 social distancing. *European Review for Medical and Pharmacological Sciences* 24, 7155–7163.
- Chaudhry AW, Kazmi B, Sharjeel S, Akhtar Z and Shahid S (2021) Learning from the past: a systematic review on risk and protective factors for psychological distress in past infectious epidemics and COVID-19. *Journal of Research in Psychology* 3, 1–54.
- Cheval B, Sivaramakrishnan H, Maltagliati S, Fessler L, Forestier C, Sarrazin P, Orsholits D, Chalabaev A, Sander D, Ntoumanis N and Boisgontier MP (2021) Relationships between changes in self-reported physical activity, sedentary behaviour and health during the coronavirus (COVID-19) pandemic in France and Switzerland. *Journal of Sports Sciences* 39, 699–704.
- Chodkiewicz J, Talarowska M, Miniszewska J, Nawrocka N and Bilinski P (2020) Alcohol consumption reported during the COVID-19 pandemic: the initial stage. *International Journal of Environmental Research and Public Health* 17, 4677.
- Conversano C, Di Giuseppe M, Miccoli M, Ciacchini R, Gemignani A and Orrù G (2020) Mindfulness, age and gender as protective factors against psychological distress during COVID-19 pandemic. Frontiers in Psychology 11, 1900.
- Coppola I, Rania N, Parisi R and Lagomarsino F (2021) Spiritual well-being and mental health during the COVID-19 pandemic in Italy. *Frontiers in Psychiatry* **12**, 626944.
- Costantini A and Mazzotti E (2020) Italian validation of COVID-19 peritraumatic distress index and preliminary data in a sample of general population. Rivista di Psichiatria 55, 7.
- Coulthard H, Sharps M, Cunliffe L and van den Tol A (2021) Eating in the lockdown during the COVID 19 pandemic; self-reported changes in eating behaviour, and associations with BMI, eating style, coping and health anxiety. *Appetite* 161, 105082.
- Dawson DL and Golijani-Moghaddam N (2020) COVID-19: psychological flexibility, coping, mental health, and wellbeing in the UK during the pandemic. *Journal of Contextual Behavioral Science* 17, 126–134.
- Di Corrado D, Magnano P, Muzii B, Coco M, Guarnera M, De Lucia S and Maldonato NM (2020) Effects of social distancing on psychological state and physical activity routines during the COVID-19 pandemic. Sport Sciences for Health 16, 619–624.
- Di Crosta A, Palumbo R, Marchetti D, Ceccato I, La Malva P, Maiella R, Cipi M, Roma P, Mammarella N, Verrocchio MC and Di Domenico A (2020) Individual differences, economic stability, and fear of contagion as risk factors for PTSD symptoms in the COVID-19 emergency. Frontiers in Psychology 11, 567367.
- Di Giuseppe M, Zilcha-Mano S, Prout TA, Perry JC, Orrù G and Conversano C (2020) Psychological impact of coronavirus disease 2019 among Italians during the first week of lockdown. *Frontiers in Psychiatry* 11, 576597.
- Di Renzo L, Gualtieri P, Cinelli G, Bigioni G, Soldati L, Attinà A, Bianco FF, Caparello G, Camodeca V, Carrano E, Ferraro S, Giannattasio S, Leggeri C, Rampello T, Lo Presti L, Tarsitano MG and De Lorenzo A (2020) Psychological aspects and eating habits during COVID-19 home confinement: results of EHLC-COVID-19 Italian online survey. *Nutrients* 12, 2152.
- Đogaš Z, Lušić Kalcina L, Pavlinac Dodig I, Demirović S, Madirazza K, Valić M and Pecotić R (2020) The effect of COVID-19 lockdown on lifestyle and mood in Croatian general population: a cross-sectional study. Croatian Medical Journal 61, 309–318.

- Dunn KM, Jordan K, Lacey RJ, Shapley M and Jinks C (2004) Patterns of consent in epidemiologic research: evidence from over 25,000 responders. American Journal of Epidemiology 159, 1087–1094.
- Ellen C and De Vriendt Patricia (2021) Meaningful activities during COVID-19 lockdown and association with mental health in Belgian adults. BMC Public Health 21, 622.
- Favieri F, Forte G, Tambelli R and Casagrande M (2021) The Italians in the time of coronavirus: psychosocial aspects of the unexpected COVID-19 pandemic. *Frontiers in Psychiatry* 12, 551924.
- Ferrucci R, Averna A, Marino D, Reitano MR, Ruggiero F, Mameli F, Dini M, Poletti B, Barbieri S, Priori A and Pravettoni G (2020) Psychological impact during the first outbreak of COVID-19 in Italy. Frontiers in Psychiatry 11, 559266.
- Fiorenzato E, Zabberoni S, Costa A and Cona G (2021) Cognitive and mental health changes and their vulnerability factors related to COVID-19 lockdown in Italy. PLoS ONE 16, e0246204.
- Fiorillo A, Sampogna G, Giallonardo V, Del Vecchio V, Luciano M, Albert U, Carmassi C, Carrà G, Cirulli F, Dell'Osso B, Nanni MG, Pompili M, Sani G, Tortorella A and Volpe U (2020) Effects of the lockdown on the mental health of the general population during the COVID-19 pandemic in Italy: results from the COMET collaborative network. *European Psychiatry* 63 e87
- Fountoulakis KN, Apostolidou MK, Atsiova MB, Filippidou AK, Florou AK, Gousiou DS, Katsara AR, Mantzari SN, Padouva-Markoulaki M, Papatriantafyllou EI, Sacharidi PI, Tonia AI, Tsagalidou EG, Zymara VP, Prezerakos PE, Koupidis SA, Fountoulakis NK and Chrousos GP (2021) Self-reported changes in anxiety, depression and suicidality during the COVID-19 lockdown in Greece. *Journal of Affective Disorders* 279, 624–629.
- Franceschini C, Musetti A, Zenesini C, Palagini L, Scarpelli S, Quattropani MC, Lenzo V, Freda MF, Lemmo D, Vegni E, Borghi L, Saita E, Cattivelli R, De Gennaro L, Plazzi G, Riemann D and Castelnuovo G (2020) Poor sleep quality and Its consequences on mental health during the COVID-19 lockdown in Italy. Frontiers in Psychology 11, 574475.
- Fruchterman TMJ and Reingold EM (1991) Graph drawing by force-directed placement. Software: Practice and Experience 21, 11.
- Gambin M, Sękowski M, Woźniak-Prus M, Wnuk A, Oleksy T, Cudo A, Hansen K, Huflejt-Łukasik M, Kubicka K, Łyś AE, Gorgol J, Holas P, Kmita G, Łojek E and Maison D (2021) Generalized anxiety and depressive symptoms in various age groups during the COVID-19 lockdown in Poland specific predictors and differences in symptoms severity. Comprehensive Psychiatry 105, 152222.
- García-Álvarez L, de la Fuente-Tomás L, García-Portilla MP, Sáiz PA, Lacasa CM, Dal Santo F, González-Blanco L, Bobes-Bascarán MT, García MV, Vázquez CÁ, Iglesias ÁV, Cao CM, Fernández AG, Bascarán Fernández MT, Fernández AP, Revuelta JR, Zazo ES, Madera PZ, Álvarez MS, Sánchez ÁP, Delgado CF, Suárez SC, Miranda IM, Treviño LJ, Calzón GP, Abad I, Duque CP, Riera L, González PM, Pedrero EF and Bobes J (2020) Early psychological impact of the 2019 coronavirus disease (COVID-19) pandemic and lockdown in a large Spanish sample. Journal of Global Health 10, 020505.
- Gismero-González E, Bermejo-Toro L, Cagigal V, Roldán A, Martínez-Beltrán MJ and Halty L (2020) Emotional impact of COVID-19 lockdown among the Spanish population. Frontiers in Psychology 11, 616978.
- Gómez-Salgado J, Andrés-Villas M, Domínguez-Salas S, Díaz-Milanés D and Ruiz-Frutos C (2020) Related health factors of psychological distress during the COVID-19 pandemic in Spain. *International Journal of Environmental Research and Public Health* 17, 3947.
- Groarke JM, Berry E, Graham-Wisener L, McKenna-Plumley PE, McGlinchey E and Armour C (2020) Loneliness in the UK during the COVID-19 pandemic: cross-sectional results from the COVID-19 psychological wellbeing study. *PLoS ONE* 15, e0239698.
- Gualano MR, Lo Moro G, Voglino G, Bert F and Siliquini R (2020) Effects of COVID-19 lockdown on mental health and sleep disturbances in Italy. International Journal of Environmental Research and Public Health 17, 4779.
- Günther-Bel C, Vilaregut A, Carratala E, Torras-Garat S and Pérez-Testor C (2020) A mixed-method study of individual, couple, and parental

- functioning during the state-regulated COVID-19 lockdown in Spain. Family Process **59**, 1060–1079.
- Gutiérrez-Hernández ME, Fanjul LF, Díaz-Megolla A, Reyes-Hurtado P, Herrera-Rodríguez JF, Enjuto-Castellanos MDP and Peñate W (2021) COVID-19 lockdown and mental health in a sample population in Spain: the role of self-compassion. *International Journal of Environmental Research and Public Health* 18, 2103.
- Haesebaert F, Haesebaert J, Zante E and Franck N (2020) Who maintains good mental health in a locked-down country? A French nationwide online survey of 11,391 participants. *Health & Place* **66**, 102440.
- Husky MM, Kovess-Masfety V and Swendsen JD (2020) Stress and anxiety among university students in France during COVID-19 mandatory confinement. Comprehensive Psychiatry 102, 152191.
- Izdebski Z and Mazur J (2021) Changes in mental well-being of adult Poles in the early period of the COVID-19 pandemic with reference to their occupational activity and remote work. *International Journal of Occupational Medicine and Environmental Health* 34, 251–262.
- Jacob L, Tully MA, Barnett Y, Lopez-Sanchez GF, Butler L, Schuch F, López-Bueno R, McDermott D, Firth J, Grabovac I, Yakkundi A, Armstrong N, Young T and Smith L (2020) The relationship between physical activity and mental health in a sample of the UK public: a cross-sectional study during the implementation of COVID-19 social distancing measures. Mental Health and Physical Activity 19, 100345.
- Jacques-Aviñó C, López-Jiménez T, Medina-Perucha L, de Bont J, Gonçalves AQ, Duarte-Salles T and Berenguera A (2020) Gender-based approach on the social impact and mental health in Spain during COVID-19 lockdown: a cross-sectional study. BMJ Open 10, e044617.
- Jané-Llopis E, Anderson P, Segura L, Zabaleta E, Muñoz R, Ruiz G, Rehm J, Cabezas C and Colom J (2021) Mental ill-health during COVID-19 confinement. BMC Psychiatry 21, 194.
- Jiménez Ó, Sánchez-Sánchez LC and García-Montes JM (2020) Psychological impact of COVID-19 confinement and its relationship with meditation. International Journal of Environmental Research and Public Health 17, 6642.
- Jung S, Kneer J and Krüger THC (2020) Mental health, sense of COHERENCE, and interpersonal violence during the COVID-19 pandemic lockdown in Germany. *Journal of Clinical Medicine* 9, E3708.
- Justo-Alonso A, García-Dantas A, González-Vázquez AI, Sánchez-Martín M and del Río-Casanova L (2020) How did different generations cope with the COVID-19 pandemic? Early stages of the pandemic in Spain. Psicothema 32, 490-500.
- Kalaitzaki A (2021) Posttraumatic symptoms, posttraumatic growth, and internal resources among the general population in Greece: a nation-wide survey amid the first COVID-19 lockdown. *International Journal of Psychology: Journal International De Psychologie* **56**, 766–771.
- Kamberi F, Jaho J, Mechili EA, Sinaj E and Skendo H (2020) Effect of COVID-19 pandemic on mental health among Albanian people residing in the country and abroad – implications for mental care. Archives of Psychiatric Nursing 34, 507–512.
- Karaivazoglou K, Konstantopoulou G, Kalogeropoulou M, Iliou T, Vorvolakos T, Assimakopoulos K, Gourzis P and Alexopoulos P (2021) Psychological distress in the Greek general population during the first COVID-19 lockdown. BIPsych Open 7, e59.
- Korkeila K, Suominen S, Ahvenainen J, Ojanlatva A, Rautava P, Helenius H and Koskenvuo M (2001) Non-response and related factors in a nation-wide health survey. European Journal of Epidemiology 17, 991–999.
- Landi G, Pakenham KI, Boccolini G, Grandi S and Tossani E (2020) Health anxiety and mental health outcome during COVID-19 lockdown in Italy: the mediating and moderating roles of psychological flexibility. Frontiers in Psychology 11, 2195.
- Lenzo V, Quattropani MC, Musetti A, Zenesini C, Freda MF, Lemmo D, Vegni E, Borghi L, Plazzi G, Castelnuovo G, Cattivelli R, Saita E and Franceschini C (2020) Resilience contributes to low emotional impact of the COVID-19 outbreak among the general population in Italy. Frontiers in Psychology 11, 576485.
- León-Zarceño E, Moreno-Tenas A, Boix Vilella S, García-Naveira A and Serrano-Rosa MA (2021) Habits and psychological factors associated with changes in physical activity due to COVID-19 confinement. Frontiers in Psychology 12, 620745.

- López-Bueno R, Calatayud J, Casaña J, Casajús JA, Smith L, Tully MA, Andersen LL and López-Sánchez GF (2020a) COVID-19 confinement and health risk behaviors in Spain. Frontiers in Psychology 11, 1426.
- López-Bueno R, Calatayud J, Ezzatvar Y, Casajús JA, Smith L, Andersen LL and López-Sánchez GF (2020b) Association between current physical activity and current perceived anxiety and mood in the initial phase of COVID-19 confinement. Frontiers in Psychiatry 11, 729.
- López-Moreno M, López MTI, Miguel M and Garcés-Rimón M (2020) Physical and psychological effects related to food habits and lifestyle changes derived from COVID-19 home confinement in the Spanish population. *Nutrients* 12, 3445.
- Lorant V, Smith P, Van den Broeck K and Nicaise P (2021) Psychological distress associated with the COVID-19 pandemic and suppression measures during the first wave in Belgium. *BMC Psychiatry* 21, 112.
- Luo M, Guo L, Yu M, Jiang W and Wang H (2020) The psychological and mental impact of coronavirus disease 2019 (COVID-19) on medical staff and general public – a systematic review and meta-analysis. *Psychiatry Research* 291, 113190.
- Maalouf FT, Mdawar B, Meho LI and Akl EA (2021) Mental health research in response to the COVID-19, Ebola, and H1N1 outbreaks: a comparative bibliometric analysis. *Journal of Psychiatric Research* **132**, 198–206.
- Mak IWC, Chu CM, Pan P, Yiu MGC and Chan VL (2009) Long-term psychiatric morbidities among SARS survivors. *General Hospital Psychiatry* 31, 318–326.
- Margetić B, Peraica T, Stojanović K and Ivanec D (2021) Predictors of emotional distress during the COVID-19 pandemic; a Croatian study. *Personality and Individual Differences* 175, 110691.
- Mariani R, Renzi A, Di Trani M, Trabucchi G, Danskin K and Tambelli R (2020) The impact of coping strategies and perceived family support on depressive and anxious symptomatology during the coronavirus pandemic (COVID-19) lockdown. *Frontiers in Psychiatry* 11, 587724.
- Maugeri G, Castrogiovanni P, Battaglia G, Pippi R, D'Agata V, Palma A, Di Rosa M and Musumeci G (2020) The impact of physical activity on psychological health during COVID-19 pandemic in Italy. *Heliyon* 6, e04315.
- Mazza C, Ricci E, Biondi S, Colasanti M, Ferracuti S, Napoli C and Roma P (2020) A nationwide survey of psychological distress among Italian people during the COVID-19 pandemic: immediate psychological responses and associated factors. *International Journal of Environmental Research and Public Health* 17, 3165.
- Méndez-Giménez A, Cecchini JA, Fernández-Río J and Carriedo A (2021)

 Physical activity and prevention of depressive symptoms in the Spanish population during confinement due to COVID-19. *Psicothema* 33, 111–117.
- Moola S, Munn Z, Tufanaru C, Aromataris E, Sears K, Sfetc R, Currie M, Lisy K, Qureshi R, Mattis P and Mu P-F (2020) Chapter 7: Systematic reviews of etiology and risk. In Aromataris E and Munn Z (éd.), JBI Manual for Evidence Synthesis.
- Morrison A, Polisena J, Husereau D, Moulton K, Clark M, Fiander M, Mierzwinski-Urban M, Clifford T, Hutton B and Rabb D (2012) The effect of English-language restriction on systematic review-based meta-analyses: a systematic review of empirical studies. *International Journal of Technology Assessment in Health Care* 28, 138–144.
- Munk AJL, Schmidt NM, Alexander N, Henkel K and Hennig J (2020) COVID-19 beyond virology: potentials for maintaining mental health during lockdown. *PLoS ONE* **15**, e0236688.
- Necho M, Tsehay M, Birkie M, Biset G and Tadesse E (2021) Prevalence of anxiety, depression, and psychological distress among the general population during the COVID-19 pandemic: a systematic review and meta-analysis. *International Journal of Social Psychiatry* 67, 892–906.
- Neill RD, Blair C, Best P, McGlinchey E and Armour C (2021) Media consumption and mental health during COVID-19 lockdown: a UK cross-sectional study across England, Wales, Scotland and northern Ireland. *Journal of Public Health*, 1–9.
- Nese M, Riboli G, Brighetti G, Sassi V, Camela E, Caselli G, Sassaroli S and Borlimi R (2022) Delay discounting of compliance with containment measures during the COVID-19 outbreak: a survey of the Italian population. *Journal of Public Health (Berl.)* **30**, 503–511. https://doi.org/10.1007/s10389-020-01317-9
- O'Connor RC, Wetherall K, Cleare S, McClelland H, Melson AJ, Niedzwiedz CL, O'Carroll RE, O'Connor DB, Platt S, Scowcroft E,

- Watson B, Zortea T, Ferguson E and Robb KA (2021) Mental health and well-being during the COVID-19 pandemic: longitudinal analyses of adults in the UK COVID-19 mental health & wellbeing study. *The British Journal of Psychiatry* 218, 326–333.
- Odriozola-González P, Planchuelo-Gómez Á, Irurtia MJ and de Luis-García R (2022) Psychological symptoms of the outbreak of the COVID-19 confinement in Spain. *Journal of Health Psychology* 27, 825–835. doi: 10.1177/1359105320967086
- Orlandi M, Rosselli M, Pellegrino A, Boddi M, Stefani L, Toncelli L and Modesti PA (2021) Gender differences in the impact on physical activity and lifestyle in Italy during the lockdown, due to the COVID-19 pandemic. *Nutrition, Metabolism and Cardiovascular Diseases* 31, 2173–2180.
- Ozamiz-Etxebarria N, Idoiaga Mondragon N, Dosil Santamaría M and Picaza Gorrotxategi M (2020) Psychological symptoms during the two stages of lockdown in response to the COVID-19 outbreak: an investigation in a sample of citizens in northern Spain. Frontiers in Psychology 11, 1491.
- Pakenham KI, Landi G, Boccolini G, Furlani A, Grandi S and Tossani E (2020) The moderating roles of psychological flexibility and inflexibility on the mental health impacts of COVID-19 pandemic and lockdown in Italy. *Journal of Contextual Behavioral Science* 17, 109–118.
- Panno A, Carbone GA, Massullo C, Farina B and Imperatori C (2020) COVID-19 related distress is associated with alcohol problems, social media and food addiction symptoms: insights from the Italian experience during the lockdown. *Frontiers in Psychiatry* 11, 577135.
- Papandreou C, Arija V, Aretouli E, Tsilidis KK and Bulló M (2020) Comparing eating behaviours, and symptoms of depression and anxiety between Spain and Greece during the COVID-19 outbreak: cross-sectional analysis of two different confinement strategies. European Eating Disorders Review 28, 836–846.
- Parletta N, Aljeesh Y and Baune BT (2016) Health behaviors, knowledge, life satisfaction, and wellbeing in people with mental illness across four countries and comparisons with normative sample. Frontiers in Psychiatry 7, 145
- Paulino M, Dumas-Diniz R, Brissos S, Brites R, Alho L, Simões Mário R and Silva Carlos F (2021) COVID-19 in Portugal: exploring the immediate psychological impact on the general population. *Psychology, Health & Medicine* 26, 44–55.
- Pérez-Rodrigo C, Gianzo Citores M, Hervás Bárbara G, Ruiz-Litago F, Casis Sáenz L, Arija V, López-Sobaler AM, Martínez de Victoria E, Ortega RM, Partearroyo T, Quiles-Izquierdo J, Ribas-Barba L, Rodríguez-Martín A, Salvador Castell G, Tur JA, Varela-Moreiras G, Serra-Majem L and Aranceta-Bartrina J (2021) Patterns of change in dietary habits and physical activity during lockdown in Spain due to the COVID-19 pandemic. Nutrients 13, 300.
- Pérez S, Masegoso A and Hernández-Espeso N (2021) Levels and variables associated with psychological distress during confinement due to the coronavirus pandemic in a community sample of Spanish adults. *Clinical Psychology & Psychotherapy* 28, 606–614.
- Pieh C, Budimir S and Probst T (2020) The effect of age, gender, income, work, and physical activity on mental health during coronavirus disease (COVID-19) lockdown in Austria. *Journal of Psychosomatic Research* 136, 110186.
- Pieh C, Budimir S, Delgadillo J, Barkham M, Fontaine JRJ and Probst T (2021) Mental health during COVID-19 lockdown in the United Kingdom. Psychosomatic Medicine 83, 328–337.
- Prati G (2021) Mental health and its psychosocial predictors during national quarantine in Italy against the coronavirus disease 2019 (COVID-19). Anxiety, Stress, & Coping 34, 145–156.
- Prati G and Mancini AD (2021) The psychological impact of COVID-19 pandemic lockdowns: a review and meta-analysis of longitudinal studies and natural experiments. Psychological Medicine 13, 1–1.
- Prete G, Fontanesi L, Porcelli P and Tommasi L (2020) The psychological impact of COVID-19 in Italy: worry leads to protective behavior, but at the cost of anxiety. Frontiers in Psychology 11, 566659.
- PRISMA-P Group, Moher D, Shamseer L, Clarke M, Ghersi D, Liberati A, Petticrew M, Shekelle P and Stewart LA (2015) Preferred reporting items for systematic review and meta-analysis protocols (PRISMA-P) 2015 statement. Systematic Reviews 4, 1.

M. Bonati et al.

- Ramiz L, Contrand B, Rojas Castro MY, Dupuy M, Lu L, Sztal-Kutas C and Lagarde E (2021) A longitudinal study of mental health before and during COVID-19 lockdown in the French population. Globalization and Health 17, 29.
- Rania N and Coppola I (2021) Psychological impact of the lockdown in Italy due to the COVID-19 outbreak: are there gender differences? Frontiers in Psychology 12, 567470.
- Rettie H and Daniels J (2021) Coping and tolerance of uncertainty: predictors and mediators of mental health during the COVID-19 pandemic. *American Psychologist* **76**, 427–437.
- Richter D, Riedel-Heller S and Zuercher S (2021) Mental health problems in the general population during and after the first lockdown phase due to the SARS-CoV-2 pandemic: rapid review of multi-wave studies. *Epidemiology* and Psychiatric Sciences 30, E27. doi: 10.1017/S2045796021000160
- Robinson E, Sutin AR, Daly M and Jones A (2022) A systematic review and meta-analysis of longitudinal cohort studies comparing mental health before versus during the COVID-19 pandemic in 2020. *Journal of affective* disorders 296, 567–576.
- Rodríguez-Rey R, Garrido-Hernansaiz H and Collado S (2020)
 Psychological impact and associated factors during the initial stage of the coronavirus (COVID-19) pandemic among the general population in Spain. Frontiers in Psychology 11, 1540.
- Rossi R, Jannini TB, Socci V, Pacitti F and Lorenzo GD (2021) Stressful life events and resilience during the COVID-19 lockdown measures in Italy: association with mental health outcomes and age. *Frontiers in Psychiatry* 12, 635832.
- Rotărescu VS, Matei DB, Mircea IA, Mirescu AM, Nedelescu BG, Nedelea DG, Raluca Neagu AN, Necșulescu AG, Oteșanu GA and Tudor LC (2021) How anxious did you feel during lockdown? The roles resilience, living environment, and gender play on the level of anxiety state during pandemic isolation. Research in Psychotherapy: Psychopathology, Process and Outcome 23, 496.
- Saita E, Facchin F, Pagnini F and Molgora S (2021) In the eye of the COVID-19 storm: a web-based survey of psychological distress among people living in Lombardy. Frontiers in Psychology 12, 566753.
- Salari N, Hosseinian-Far A, Jalali R, Vaisi-Raygani A, Rasoulpoor S, Mohammadi M, Rasoulpoor S and Khaledi-Paveh B (2020) Prevalence of stress, anxiety, depression among the general population during the COVID-19 pandemic: a systematic review and meta-analysis. Globalization and health 16, 1–1.
- Salfi F, Lauriola M, Amicucci G, Corigliano D, Viselli L, Tempesta D and Ferrara M (2020) Gender-related time course of sleep disturbances and psychological symptoms during the COVID-19 lockdown: a longitudinal study on the Italian population. *Neurobiology of Stress* 13, 100259.
- Segre G, Campi R, Scarpellini F, Clavenna A, Zanetti M, Cartabia M and Bonati M (2021) Interviewing children: the impact of the COVID-19 quarantine on children's perceived psychological distress and changes in routine. *BMC Pediatrics* **21**, 231.
- Silva Moreira P, Ferreira S, Couto B, Machado-Sousa M, Fernández M, Raposo-Lima C, Sousa N, Picó-Pérez M and Morgado P (2021)
 Protective elements of mental health status during the COVID-19 outbreak in the Portuguese population. *International Journal of Environmental Research and Public Health* 18, 1910.
- Skapinakis P, Bellos S, Oikonomou A, Dimitriadis G, Gkikas P, Perdikari E and Mavreas V (2020) Depression and Its relationship with coping strategies and illness perceptions during the COVID-19 lockdown in Greece: a cross-sectional survey of the population. Depression Research and Treatment 2020, 1–11.
- Stocchetti N, Segre G, Zanier ER, Zanetti M, Campi R, Scarpellini F, Clavenna A and Bonati M (2021) Burnout in intensive care unit workers during the second wave of the COVID-19 pandemic: a single center cross-sectional Italian study. *International Journal of Environmental Research and Public Health* 18, 6102.
- Suso-Ribera C and Martín-Brufau R (2020) How much support is there for the recommendations made to the general population during confinement? A study during the first three days of the COVID-19 quarantine in Spain. International Journal of Environmental Research and Public Health 17, 4382.
- Szabó C, Pukánszky J and Kemény L (2020) Psychological effects of the COVID-19 pandemic on Hungarian adults. *International Journal of Environmental Research and Public Health* 17, 9565.

- **Tognotti E** (2013) Lessons from the history of quarantine, from plague to influenza A. *Emerging Infectious Diseases* **19**, 254–259.
- Valiente C, Contreas A, Peinado V, Trucharte A, Martínez AP and Vázquez C (2021) Psychological adjustment in Spain during the COVID-19 pandemic: positive and negative mental health outcomes in the general population. *The Spanish Journal of Psychology* 24, e8.
- Veldhuis CB, Nesoff ED, McKowen AL, Rice DR, Ghoneima H, Wootton AR, Papautsky EL, Arigo D, Goldberg S and Anderson JC (2021) Addressing the critical need for long-term mental health data during the COVID-19 pandemic: changes in mental health from April to September 2020. Preventive Medicine 1, 106465.
- Velotti P, Rogier G, Beomonte Zobel S, Castellano R and Tambelli R (2021) Loneliness, emotion dysregulation, and internalizing symptoms during coronavirus disease 2019: a structural equation modeling approach. *Frontiers in Psychiatry* 11, 581494.
- Vicario-Merino A (2020) Analysis of the stress, anxiety and healthy habits in the Spanish COVID-19 confinement. *Health Science Journal* 14, 6.
- Vujčić I, Safiye T, Milikić B, Popović E, Dubljanin D, Dubljanin E,
 Dubljanin J and Čabarkapa M (2021) Coronavirus disease 2019 (COVID-19) epidemic and mental health Status in the general adult population of Serbia: a cross-sectional study. International of Journal Environmental Research Public Health 18, 15.
- Wade M, Prime H and Browne DT (2020) Why we need longitudinal mental health research with children and youth during (and after) the COVID-19 pandemic. *Psychiatry Research* **290**, 113143.
- World Health Organization (2020) Mental Health and Psychosocial Considerations during COVID-19 Outbreak. Geneva, Switzerland: World Health Organization.
- Xie X, Xue Q, Zhou Y, Zhu K, Liu Q, Zhang J and Song R (2020) Mental health status among children in home confinement during the coronavirus disease 2019 outbreak in Hubei province, China. JAMA Pediatrics 174, 898.
- Zavlis O, Butter S, Bennett K, Hartman TK, Hyland P, Mason L, McBride O, Murphy J, Gibson-Miller J, Levita L, Martinez AP, Shevlin M, Stocks TVA, Vallières F and Bentall RP (2021) How does the COVID-19 pandemic impact on population mental health? A network analysis of COVID influences on depression, anxiety and traumatic stress in the UK population. Psychological Medicine, 1–9.
- **Zhang L, Pan R, Cai Y and Pan J** (2021) The prevalence of post-traumatic stress disorder in the general population during the COVID-19 pandemic: a systematic review and single-arm meta-analysis. *Psychiatry investigation* **18**, 426.

Appendix

Table A1. Keywords used for searching databases

Search query	Keywords (searched within titles, abstracts and general keywords)
1	'quarantine' OR 'isolation' OR 'isolate' OR 'confinement' OR 'Lockdown' OR 'home quarantine' OR ' quarantined'
2	'COVID' OR 'COVID-19' OR 'nCoV' OR 'corona-virus' OR 'outbreak' OR 'epidemic' OR 'pandemic' OR 'coronavirus' OR 'Sars-cov-2'
3	'mental health' OR 'mental disorders' OR 'mental illness' OR 'psychiatric' OR 'psychological' OR 'psychosocial' OR 'mental wellbeing' OR 'depression' OR 'depressive' OR 'sleep disorder' OR 'insomnia' OR 'anxiety' OR 'PTSD' OR 'distress' OR 'affective' OR 'fear' OR 'phobia'
4	'Survey' OR 'questionnaire' OR 'online survey' OR 'self-report questionnaire'
Final search query	1 AND 2 AND 3 AND 4 AND 4

Table A2. Critical appraisal of cross-sectional studies

Study	Johanna Briggs Institute Score (Moola et al., 2020)	Were the criteria for inclusion in the sample clearly defined?	Were the study subjects and the setting described in detail?	Exposure measured in a valid and reliable way?	Objective, standard criteria used for measurement of the condition?	Confounding factors identified?	Strategies to deal with confounding factors stated?	Outcomes measured in a valid and reliable way?	Appropriate statistical analysis used
Antunes et al. (2020)	6	Υ	Υ	Υ	Υ	N	N	Υ	Υ
Bacaro et al. (2020)	8	Υ	Y	Υ	Υ	Υ	Υ	Υ	Υ
Balanzà-Martìnez <i>et al</i> . (2021)	8 Y Y		Y	Υ	Y	Υ	Y	Υ	
Balsamo and Carlucci (2020)	7	N	Y	Y	Y	Y	Υ	Y	Υ
Bartoszek et al. (2020)	8	Υ	Υ	Υ	Υ	N	N	Υ	Υ
Beck et al. (2021)	3	N	Υ	N	N	N	N	Υ	Υ
Benke <i>et al.</i> (2020)	5	N	Υ	N	N	Υ	Υ	Υ	Υ
Bodecka et al. (2021)	4	N	Υ	Υ	Υ	N	N	Υ	N
Bonati et al. (2021)	7	N	Υ	Υ	Υ	Υ	Υ	Υ	Υ
Bonsaksen et al. (2020)	8	Υ	Υ	Υ	Υ	Υ	Υ	Υ	Υ
Budimir et al. (2021)	6	N	Υ	Υ	Υ	N	Υ	Υ	Υ
Cancello et al. (2020)	5	N	Υ	N	N	Υ	Υ	Υ	Υ
Carriedo et al. (2020)	7	N	Υ	Υ	Υ	Υ	Υ	Υ	Υ
Casagrande et al. (2020)	8	Υ	Υ	Υ	Υ	Υ	Υ	Υ	Υ
Casali et al. (2021)	8	Υ	Υ	Υ	Υ	Υ	Υ	Υ	Υ
Castellini et al. (2021)	8	Υ	Υ	Υ	Υ	Υ	Υ	Υ	Υ
Cecchetto et al. (2021)	7	N	Υ	Υ	Υ	Υ	Υ	Υ	Υ
Cellini et al. (2021)	7	N	Υ	Υ	Υ	Υ	Υ	Υ	Υ
Cerami et al. (2020)	8	Υ	Υ	Υ	Υ	Υ	Υ	Υ	Υ
Cerbara et al. (2020)	5	N	Υ	N	N	Υ	Υ	Υ	Υ
Chodkiewicz et al. (2020)	4	N	Y	Y	Υ	N	N	Υ	N
Conversano et al. (2020)	7	N	Υ	Υ	Υ	Υ	Υ	Υ	Υ
Coppola et al. (2021)	8	Υ	Υ	Υ	Υ	Υ	Υ	Υ	Υ
Costantini and Mazzotti (2020)	7	N	Y	Υ	Υ	Υ	Υ	Υ	Υ
Coulthard et al. (2020)	8	Υ	Υ	Υ	Υ	Υ	Υ	Υ	Υ
Dawson and Golijani-Moghaddam (2020)	8	Υ	Υ	Υ	Υ	Y	Υ	Y	Y

<	
<u>R</u>	
מאַ	
Pt a	
2	

Study	Johanna Briggs Institute Score (Moola et al., 2020)	Were the criteria for inclusion in the sample clearly defined?	Were the study subjects and the setting described in detail?	Exposure measured in a valid and reliable way?	Objective, standard criteria used for measurement of the condition?	Confounding factors identified?	Strategies to deal with confounding factors stated?	Outcomes measured in a valid and reliable way?	Appropriate statistical analysis used?
Di Corrado et al. (2020)	2	Υ	Υ	N	N	N	N	N	N
Di Crosta et al. (2020)	7	N	Υ	Υ	Υ	Υ	Υ	Υ	Υ
Di Giuseppe et al. (2020)	8	Υ	Υ	Υ	Υ	Υ	Υ	Υ	Υ
Di Renzo et al. (2020)	8	Υ	Υ	Υ	Υ	Υ	Υ	Υ	Υ
Đogaš et al. (2020)	6	Υ	Υ	Υ	Υ	N	N	Υ	Υ
Ellen <i>et al.</i> (2021)	8	Υ	Υ	Υ	Υ	Υ	Υ	Υ	Υ
Favieri et al., 2021	6	Υ	Υ	Υ	Υ	N	N	Υ	Υ
Ferrucci et al. (2020)	5	N	Υ	N	N	Υ	Υ	Υ	Υ
Fiorenzato et al. (2021)	8	Υ	Υ	Υ	Υ	Υ	Υ	Υ	Υ
Fiorillo et al. (2020)	7	N	Υ	Υ	Υ	Υ	Υ	Υ	Υ
Fountoulakis <i>et al</i> . (2021)	7	N	Y	Y	Υ	Y	Y	Y	Y
Franceschini <i>et al.</i> (2020)	8	Y	Y	Y	Υ	Υ	Y	Y	Y
Gambin et al. (2021)	7	N	Υ	Υ	Υ	Υ	Υ	Υ	Υ
García-Álvarez <i>et al.</i> (2020)		Υ	Y	Υ	Υ	Υ	Y	Υ	Y
Gismero-González <i>et al.</i> (2021)	6	Υ	Y	Υ	Υ	Υ	N	N	Y
Gomez-Salgado <i>et al.</i> (2020)	8	Υ	Y	Y	Υ	Υ	Y	Y	Y
Groarke et al. (2020)	8	Υ	Υ	Υ	Υ	Υ	Υ	Υ	Υ
Gualano et al. (2020)	7	N	Y	Υ	Υ	Υ	Υ	Υ	Υ
Gutiérrez-Hernández et al. (2021)	8	Υ	Y	Y	Υ	Υ	Υ	Y	Y
Gunther Bel et al. (2020)	8	Υ	Y	Υ	Υ	Υ	Υ	Υ	Υ
Haesebaert et al. (2020)	8	Υ	Υ	Υ	Υ	Υ	Υ	Υ	Υ
Izdebski and Mazur (2021)	5	N	Υ	N	N	Υ	Υ	Υ	Υ
Jacob et al. (2020)	8	Υ	Υ	Υ	Υ	Υ	Υ	Υ	Υ
Jacques-Avino et al. (2020)	8	Υ	Y	Y	Υ	Υ	Υ	Y	Y
Janè-Llopis <i>et al</i> . (2021)	8	Υ	Υ	Υ	Υ	Υ	Υ	Υ	Υ
Jiménez et al. (2020)	5	N	Υ	Υ	Υ	N	N	Υ	Υ

Jung et al. (2020)	4	N	Υ	Υ	Υ	N	N	Υ	N
Justo-Alonso et al. (2020)	8	Υ	Υ	Υ	Υ	Υ	Υ	Υ	Υ
Kalaitzaki (2021)	6	Υ	Υ	Υ	Υ	N	N	Υ	Υ
Kamberi et al. (2020)	4	N	Υ	Υ	Υ	N	N	Υ	N
Karaivazoglou <i>et al</i> . (2021)	7	N	Y	Υ	Y	Υ	Y	Y	Υ
Landi <i>et al</i> . (2020)	8	Υ	Υ	Υ	Υ	Y	Υ	Υ	Υ
Lenzo et al. (2020)	7	N	Y	Υ	Υ	Y	Y	Υ	Υ
Lòpez-Moreno et al. (2020)	5	Υ	Υ	Υ	Υ	N	N	Υ	N
Lopez Bueno et al. (2020a)	7	Υ	Y	Υ	Υ	Υ	Y	N	Y
Lopez Bueno et al. (2020b)	6	N	Y	Υ	Υ	Υ	Y	N	Y
Lorant <i>et al.</i> (2021)	7	N	Υ	Υ	Υ	Υ	Υ	Υ	Υ
Margetic et al. (2021)	7	N	Υ	Υ	Υ	Υ	Υ	Υ	Υ
Mariani et al. (2020)	6	Υ	Υ	Υ	Υ	N	N	Υ	Υ
Maugeri et al. (2020)	5	N	Υ	Υ	Υ	N	N	Υ	Υ
Mazza et al. (2020)	8	Υ	Υ	Υ	Υ	Υ	Υ	Υ	Υ
Méndez-Giménez <i>et al.</i> (2021)	7	N	Υ	Υ	Υ	Υ	Y	Υ	Υ
Silva Moreira <i>et al</i> . (2021)	8	Υ	Υ	Υ	Υ	Υ	Υ	Υ	Υ
Munk et al. (2020)	5	N	Υ	Υ	Υ	N	N	Υ	Υ
Neill <i>et al</i> . (2021)	8	Υ	Υ	Υ	Υ	Υ	Υ	Υ	Υ
Nese et al. (2022)	3	N	Υ	N	N	N	N	Υ	Υ
Odriozola-Gonzalez et al. (2022)	8	Υ	Υ	Υ	Υ	Υ	Y	Υ	Υ
Orlandi et al. (2021)	8	Υ	Υ	Υ	Υ	Υ	Υ	Υ	Υ
Pakenham et al. (2020)	8	Υ	Υ	Υ	Υ	Υ	Υ	Υ	Υ
Panno et al. (2020)	8	Υ	Υ	Υ	Υ	Υ	Υ	Υ	Υ
Papandreu et al. (2020)	8	Υ	Υ	Υ	Υ	Υ	Υ	Υ	Υ
Paulino et al. (2021)	8	Υ	Υ	Υ	Υ	Υ	Υ	Υ	Υ
Perez et al. (2021)	8	Υ	Υ	Υ	Υ	Υ	Υ	Υ	Υ
Pérez-Rodrigo et al. (2021)	7	N	Y	Υ	Υ	Υ	Y	Y	Y
Pieh <i>et al</i> . (2021)	6	N	Υ	Υ	Υ	N	Y	Υ	Υ

Table A2. (Continued.)

Study	Johanna Briggs Institute Score (Moola <i>et al.</i> , 2020)	Were the criteria for inclusion in the sample clearly defined?	Were the study subjects and the setting described in detail?	Exposure measured in a valid and reliable way?	Objective, standard criteria used for measurement of the condition?	Confounding factors identified?	Strategies to deal with confounding factors stated?	Outcomes measured in a valid and reliable way?	Appropriate statistical analysis used?
Pieh et al. (2020)	7	N	Y	Υ	Υ	Υ	Υ	Υ	Υ
Prati (2021)	7 N Y		Y	Υ	Υ	Υ	Y	Υ	
Prete et al. (2020)	8	Υ	Υ	Υ	Υ	Υ	Υ	Υ	Υ
Ramiz <i>et al</i> . (2021)	6	Υ	Υ	Υ	Υ	N	N	Υ	Υ
Rania and Coppola (2021)	7 N Y		Y	Y	Υ	Υ	Y	Υ	
Rettie and Daniels (2021)	8 Y Y		Y	Y	Y	Y		Y	Y
Rodriguez Rey et al. (2020)	8	Y	Y Y		Y		Υ	Υ	Υ
Rossi <i>et al</i> . (2021)	8	Υ	Υ	Υ	Υ	Υ	Υ	Y	Υ
Rotărescu et al. (2021)	6	Υ	Υ	Υ	Υ	N	N	Υ	Υ
Saita <i>et al</i> . (2021)	5	Υ	Υ	Υ	Υ	N	N	Υ	N
Skapinakis et al. (2020)	5	N	Υ	Υ	Υ	N	N	Υ	Υ
Suso Ribeira and Martin-Burfau (2020)	8	Υ	Y	Y	Υ	Υ	Υ	Y	Υ
Szabó et al. (2020)	6	Υ	Υ	Y	Υ	N	N	Y	Υ
Valiente <i>et al</i> . (2021)	7	N	Υ	Υ	Υ	Υ	Υ	Υ	Υ
Vicario-Merino (2020)	4	N	Υ	Υ	Υ	N	N	Y	N/A
Vujčić et al. (2021)	8	Υ	Υ	Υ	Υ	Υ	Υ	Y	Υ
León-Zarceño <i>et al.</i> (2021)	5	N	Υ	Υ	Υ	N	N	Y	Υ

Table A3. Critical appraisal of cohort studies

Study	Johanna Briggs Institute Score (Moola et al., 2020)	Were the criteria for inclusion in the sample clearly defined?	Were the study subjects and the setting described in detail?	Exposure measured in a valid and reliable way?	Objective, standard criteria used for measurement of the condition?	Confounding factors identified?	Strategies to deal with confounding factors stated?	Outcomes measured in a valid and reliable way?	Appropriate statistical analysis used?	Was the follow-up time reported and sufficient to be long enough for outcomes to occur?	Was follow-up complete, and if not, were the reasons to loss to follow up described and explored?	Were strategies to address incomplete follow up utilised?
Ausin et al. (2021)	11	Υ	Υ	Υ	Υ	Υ	Υ	Υ	Υ	Υ	Υ	Υ
Cheval <i>et al.</i> (2021)	11	Υ	Υ	Υ	Υ	Υ	Υ	Υ	Υ	Υ	Υ	Υ
O'Connor <i>et al</i> . (2021)	10	N	Υ	Υ	Y	Υ	Υ	Υ	Υ	Υ	Υ	Υ
Ozamiz-Extebarria et al. (2020)	8	N	Υ	Υ	Υ	N	N	Υ	Υ	Υ	Υ	Υ
Salfi et al. (2020)	10	N	Υ	Υ	Υ	Υ	Υ	Υ	Υ	Υ	Υ	Υ
Velotti et al. (2021)	10	N	Υ	Υ	Υ	Υ	Υ	Υ	Υ	Υ	Υ	Υ
Zavlis et al. (2021)	11	Υ	Υ	Υ	Υ	Υ	Υ	Υ	Υ	Υ	Υ	Υ