. Х



https:/doi.org/10.1093/ckj/sfad281 Advance Access Publication Date: 15 November 2023 Original Article

ORIGINAL ARTICLE

The ERA Registry Annual Report 2021: a summary

Brittany A. Boerstra ⁽¹⁾,^{2,3}, Rianne Boenink^{1,3,4}, Megan E. Astley^{1,2,5}, Marjolein Bonthuis^{1,4,6}, Samar Abd ElHafeez^{1,7}, Federico Arribas Monzón⁸, Anders Åsberg⁹, Pazit Beckerman^{10,11}, Samira Bell ⁽¹⁾,^{2,13}, Aleix Cases Amenós ⁽¹⁾, Pablo Castro de la Nuez¹⁵, Marc A.G.J. ten Dam¹⁶, Alicja Debska-Slizien¹⁷, Nikola Gjorgjievski^{18,19}, Rebecca Giudotti²⁰, Jaakko Helve^{21,22}, Kristine Hommel²³, Alma Idrizi²⁴, Ólafur S. Indriðason²⁵, Faiçal Jarraya²⁶, Julia Kerschbaum ⁽²⁾, Kirill S. Komissarov²⁸, Nadiia Kozliuk²⁹, Milica Kravljaca³⁰, Mathilde Lassalle³¹, Johan M. De Meester³², Mai Ots-Rosenberg^{33,34}, Zoe Plummer³⁵, Danilo Radunovic³⁶, Olena Razvazhaieva²⁹, Halima Resic³⁷, Olga Lucía Rodríguez Arévalo^{38,39}, Carmen Santiuste de Pablos^{40,41}, Nurhan Seyahi ⁽⁴⁾, María Fernanda Slon-Roblero⁴³, Maria Stendahl⁴⁴, Miloreta Tolaj-Avdiu⁴⁵, Sara Trujillo-Alemán⁴⁶, Ieva Ziedina^{47,48,49}, Edita Ziginskiene^{50,51}, Alberto Ortiz ^{(52,53}, Kitty J. Jager ⁽¹⁾,^{3,4}, Vianda S. Stel^{1,3,4} and Anneke Kramer ⁽¹⁾,⁶

¹Department of Medical Informatics, University of Amsterdam, ERA Registry, Amsterdam UMC, Amsterdam, The Netherlands, ²Amsterdam Public Health, Health Behaviours & Chronic Diseases, Amsterdam, The Netherlands, ³Amsterdam Public Health, Ageing & Later Life, Amsterdam, The Netherlands, ⁴Amsterdam Public Health, Quality of Care, Amsterdam, The Netherlands, ⁵Amsterdam Public Health, Global Health, Amsterdam, The Netherlands, ⁶Amsterdam Public Health, Methodology, Amsterdam, The Netherlands, ⁷Epidemiology Department, High Institute of Public Health, Alexandria University, Alexandria, Egypt, ⁸Department of Aragon Health, General Direction of Health Care and Planning, Zaragoza, Spain, ⁹The Norwegian Renal Registry, Department of Transplantation Medicine, Oslo University Hospital - Rikshospitalet, Oslo, Norway, ¹⁰Institute of Nephrology and Hypertension, Sheba Medical Center, Ramat Gan, Israel, ¹¹Faculty of Medicine, Tel Aviv University, Tel Aviv, Israel, ¹²Scottish Renal Registry, Public Health Scotland, Glasgow, UK, ¹³Division of Population Health & Genomics, University of Dundee, Ninewells Hospital, Dundee, UK, ¹⁴Nephrology Unit, Hospital Clínic de Barcelona, Barcelona, Spain, ¹⁵SICATA: Information System of the Autonomous Coordination of Transplants of Andalusia, Seville, Andalusia, Spain, ¹⁶Nefrodata Dutch Renal Registry, Utrecht, The Netherlands, ¹⁷Department of Nephrology, Transplantology and Internal Medicine, Gdańsk Medical University, Gdańsk, Poland, ¹⁸Clinic of Nephrology, Skopje, North Macedonia, ¹⁹Faculty of Medicine, University 'SS Cyril and Methodius' Skopje, Skopje, North Macedonia, ²⁰City Hospital Zurich, Zurich, Switzerland, ²¹Finnish Registry for Kidney Diseases, Helsinki, Finland, ²²Abdominal Center Nephrology,

Received: 26.10.2023; Editorial decision: 30.10.2023

[©] The Author(s) 2023. Published by Oxford University Press on behalf of the ERA. This is an Open Access article distributed under the terms of the Creative Commons Attribution-NonCommercial License (https://creativecommons.org/licenses/by-nc/4.0/), which permits non-commercial re-use, distribution, and reproduction in any medium, provided the original work is properly cited. For commercial re-use, please contact journals.permissions@oup.com

University of Helsinki and Helsinki University Hospital, Helsinki, Finland, ²³Department of Nephrology, Holbaek Hospital, Holbaek, Denmark, ²⁴Service of Nephrology, UHC 'Mother Teresa', Tirana, Albania, ²⁵Division of Nephrology, Landspitali – The National University Hospital of Iceland, Reykjavik, Iceland, ²⁶Research Lab LR19ES11 and Nephrology, Faculty of Medicine, Sfax University, Sfax, Tunisia, ²⁷Austrian Dialysis and Transplant Registry, Department of Internal Medicine IV – Nephrology and Hypertension, Medical University Innsbruck, Innsbruck, Austria, ²⁸Minsk Scientific and Practical Center for Surgery, Transplantology and Hematology, Minsk, Belarus, ²⁹Ukrainian Renal Data System (URDS), Ukraine, ³⁰Clinic of Nephrology, Clinical Center of Serbia, Belgrade, Serbia, ³¹REIN registry (Renal Epidemiology and Information Network), Agence de la Biomédecine, Saint-Denis La Plaine, France, ³²Dutch-speaking Belgian Renal Registry (NBVN), Edegem, Belgium, ³³Tartu University, Faculty of Medicine, Department of Internal Medicine, Tartu, Estonia, ³⁴ Tartu University Hospital, Department of Internal Medicine, Tartu, Estonia, ³⁵UK Kidney Association, Bristol, UK, ³⁶Clinic for Nephrology, Clinical Center of Montenegro, Podgorica, Montenegro, ³⁷Society for Nephrology, Dialysis, and Transplantation of Bosnia and Herzegovina, Sarajevo, Bosnia and Herzegovina, ³⁸Registry of Kidney Patients of the Valencian Community, General Directorate of Public Health, Ministry of Health, Valencia, Spain, ³⁹Health and Well-being Technologies Program, Polytechnic University of Valencia, Valencia, Spain, ⁴⁰Murcia Renal Registry, Department of Epidemiology, Murcia Regional Health Council, IMIB-Arrixaca, Murcia, Spain, ⁴¹CIBER Epidemiología y Salud Pública (CIBERESP), Madrid, Spain, ⁴²Istanbul University-Cerrahpasa, Cerrahpasa Medical Faculty, Department of Nephrology, Istanbul, Turkey, 43 Hospital Universitario de Navarra, Pamplona, Navarra, Spain, ⁴⁴Swedish Renal Registry, Dept of Internal Medicine, Jonkoping Hospital, Jonkoping, Sweden, ⁴⁵Nephrology Clinic, University Clinical Centre of Kosovo, Prishtina, Kosovo, ⁴⁶Health Quality Assessment and Information System Service, Dirección General de Programas Asistenciales, Servicio Canario de la Salud, Canary Islands, Spain, ⁴⁷Center of Nephrology, Pauls Stradins Clinical University Hospital, Riga, Latvia, ⁴⁸Department of Internal Medicine, Riga Stradins University, Riga, Latvia, ⁴⁹Latvian Association of Nephrology, Riga, Latvia, ⁵⁰Lithuanian Nephrology, Dialysis and Transplantation Association, Kaunas, Lithuania, ⁵¹Nephrology Department, Medical Academy, Lithuanian University of Health Sciences, Kaunas, Lithuania, ⁵²Department of Nephrology and Hypertension, IIS-Fundacion Jimenez Diaz UAM, Madrid, Spain and ⁵³Department of Medicine, Universidad Autonoma de Madrid, Madrid, Spain

Correspondence to: Brittany A. Boerstra; E-mail: b.a.boerstra@amsterdamumc.nl

Watch the video abstract of this contribution

ABSTRACT

Background. The European Renal Association (ERA) Registry collects data on kidney replacement therapy (KRT) in patients with end-stage kidney disease (ESKD). This paper is a summary of the ERA Registry Annual Report 2021, including a comparison across treatment modalities.

Methods. Data was collected from 54 national and regional registries from 36 countries, of which 35 registries from 18 countries contributed individual patient data and 19 registries from 19 countries contributed aggregated data. Using this data, incidence and prevalence of KRT, kidney transplantation rates, survival probabilities and expected remaining lifetimes were calculated.

Result. In 2021, 533.2 million people in the general population were covered by the ERA Registry. The incidence of KRT was 145 per million population (pmp). In incident patients, 55% were 65 years or older, 64% were male, and the most common primary renal disease (PRD) was diabetes (22%). The prevalence of KRT was 1040 pmp. In prevalent patients, 47% were 65 years or older, 62% were male, and the most common PRDs were diabetes and glomerulonephritis/sclerosis (both 16%). On 31 December 2021, 56% of patients received haemodialysis, 5% received peritoneal dialysis, and 39% were living with a functioning graft. The kidney transplantation rate in 2021 was 37 pmp, a majority coming from deceased donors (66%). For patients initiating KRT between 2012–2016, 5-year survival probability was 52%. Compared to the general population, life expectancy was 65% and 68% shorter for males and females receiving dialysis, and 40% and 43% shorter for males and females living with a functioning graft.

GRAPHICAL ABSTRACT



The ERA Registry Annual Report 2021: a summary

Incident KRT

Diabetes (22%)

68.2

64%

76,240 (145 pmp)

Results

64.0

62%

²ercentage

77

0 - 19

Prevalent KRT

554,797 (1,040 pmp)

Glomerulonephritis/sclerosis and diabetes (both 16%)

Treatment modality by age

59

37

20-44 45-64 65-74

Aae

30

20

75+

Tx

PD

HD

This summary of the ERA Registry Annual Report 2021 provides an update on the epidemiology of kidney replacement therapy (KRT) for patients with end-stage kidney disease in Europe and countries bordering the Mediterranean Sea.

Methods

REGISTRY	ERA	Registry	on	KRT
----------	-----	----------	----	-----



54 registries, 36 countries (533 million people covered) Individual patient data: **35** Aggregated data: **19**

Outcomes:

- KRT incidence and prevalence per million population (pmp)
- Kidney transplantation rates
- Survival probabilities
- Expected remaining lifetimes
- Comparisons across treatment modalities

The overall unadjusted kidney transplantation rate was 37 pmp, with differences in transplants from deceased donors (24 pmp) and living donors (12 pmp). Life expectancy was 65% and 68% shorter for males and females on dialysis, and 40%

N (pmp), unadjusted

Age, median years

Proportion male

Most common PRD

and 43% shorter for males and females living with a functioning graft compared to the general population.

Conclusion: In 2021, the incidence of KRT in Europe was 145 pmp and the prevalence was 1,040 pmp. Life expectancy was substantially shorter for patients on dialysis and living with a functioning graft. Boerstra, B. A. Clinical Kidney Journal (2023) b.a.boerstra@amsterdamumc.nl @CKJsocial

52

Keywords: dialysis, ESKD, graft survival, kidney transplantation, patient survival



INTRODUCTION

The European Renal Association (ERA) Registry Annual Report 2021 (Supplementary information) reports the latest data on the epidemiology of kidney replacement therapy (KRT) for patients with end-stage kidney disease (ESKD) in Europe and countries bordering the Mediterranean Sea. Data was provided by 54 national or regional renal registries from 36 countries, of which 35 registries from 18 countries contributed individual patient data and 19 registries from 19 countries contributed aggregated data (Appendix 1). The participating registries covered approximately 533.2 million people, corresponding to 61.4% of the total European population for incident results and 61.9% for prevalent results (due to a difference in available data for the Netherlands, Cyprus, and Hungary). The percentage coverage for this year was lower than the 76.8% covered in the 2020 Annual Report [1]. Compared to last year, aggregated data from Ukraine,

Latvia, and Tunisia was included while data from Russia could not be included.

This paper summarizes data from 2021 on the incidence and prevalence of KRT, kidney transplantation rates, and patient and graft survival. In addition, we will also present comparisons across treatment modalities [haemodialysis (HD), peritoneal dialysis (PD), and kidney transplantation (Tx)]. More detailed results and further information on the methodology used in analyses can be found in the ERA Registry 2021 Annual Report (Supplementary information).

RESULTS

KRT incidence

In 2021, 76 240 patients with ESKD out of a population of 525 million people initiated KRT (Table 1). This corresponds to an unadjusted KRT incidence rate of 145 per million population (pmp) or 1 in 6900 Europeans (Table 1), which was higher than the KRT incidence rate of 128 pmp in 2020 [1]. The unadjusted incidence rate ranged from 53 pmp in Ukraine (1 in 18900 inhabitants) and 66 pmp in Serbia (1 in 15 200 inhabitants) to 279 in Greece and 283 pmp in Cyprus (approximately 1 in 3500 inhabitants, Table 1 and Figs 1 and 2). When adjusted for age and sex using the distribution of the European Union 28 countries (EU28) population [2],

	General population		Incie	dence of KRT	in 2021 on day	1	
Countralmonion	covered by the	All (n)	A 11 (mmm)	Mean age	Median age		DM (mmm)
Country/region	registry in thousands		All (pmp)	(years)	(years)	DM (n)	(pmp)
Albania	2784	383	138	63.6	67.0	89	32
Austria ^a	8825	1068	121	65.7	68.4	256	29
Belarus ^b	9256	707	76			147	16
Belgium, Dutch-speaking ^c	6687	1205	180	70.3	73.7	249	37
Belgium, French-speaking ^c	4899	1013	207	67.6	69.9	169	34
Bosnia and Herzegovina	3531	428	121	63.4	65.3	109	31
Croatia ^d	3306	437	132	68.8	70.0	119	36
Cyprus	905	256	283	69.0	72.0	112	124
Czech Republic ^d	10307	2505	243				
Denmark	5857	753	129	64.2	68.4	220	38
Estonia	1331	102	77	62.2	65.6	17	13
Finland	5541	455	82	61.3	66.2	146	26
France	67356	11416	169	67.7	71.0	2650	39
Greece	10569	2952	279	72.1	74.5	660	62
Iceland	373	32	86	57.7	67.7	7	19
Israel	9372	1877	200	66.5	69.8	797	85
Italy (7 of 20 regions)	20658	3299	160	68.8	71.8	409	20
Kosovo	1688	267	158	62.1	64.0	91	54
Latvia	1704	160	94	58.6	61.0	29	17
Lithuania	2811	274	97	60.4	62.6	46	16
Montenegro ^c	619	49	79	62.3	63.0	13	21
North Macedonia	2069	369	178	63.4	65.0	84	41
			98	64.1		87	16
Norway	5403	530		04.1	67.3		
Poland	38162	5570	146			1428	37
Portugal ^e	10348	2510	243	60.0	64.0	820	79
Romania	19122	3319	174	62.2	64.8	334	17
Serbia	6493	428	66	59.9	64.0	68	10
Slovakia ^d	4452	828	186	63.5	66.0	285	64
Spain (All)	47 385	7135	151	64.0	68.5	1766	37
Spain, Andalusia	8511	1271	149	64.8	67.8	311	37
Spain, Aragon	1323	161	122	65.7	68.0	56	42
Spain, Asturias	1010	155	154	67.9	70.1	38	38
Spain, Basque country	2181	298	137	65.9	69.4	80	37
Spain, Canary Islands	2248	391	174	64.7	67.5	128	57
Spain, Cantabria ^c	584	87	149	66.9	70.1	21	36
Spain, Castile and León	2383	314	132	67.6	70.5	68	29
Spain, Castile-La Mancha ^c	2049	268	131	67.1	68.6	74	36
Spain, Catalonia	7763	1481	191	66.6	69.6	320	41
Spain, Community of Madrid	6751	850	126	64.3	66.9	236	35
Spain, Extremadura	1060	149	141	66.3	69.0	35	33
Spain, Galicia	2694	451	167	67.4	70.6	113	42
Spain, La Rioja	316	39	123	64.0	64.1	12	38
Spain, Murcia	1518	221	146	64.3	67.3	55	36
Spain, Navarre ^c	658	82	125	62.8	64.9	22	33
Spain, Valencian region	5058	816	161	66.1	69.3	163	32
Sweden	10416	1175	113	64.1	68.7	297	29
Switzerland	8452	725	86	65.7	69.2	136	16
the Netherlands	16130	1934	120	63.3	69.2 66.8	404	16 25
Tunisia, Sfax region ^d	1023	235	230	59.8	62.0	81	79
Turkey ^f	84680	12661	150	F 4 0	56.0	2275	50
Ukraine ^b	26632	1411	53	54.0	56.0	289	11
UK, England	55 349	6570	119	60.7	63.3	1692	31
UK, Northern Ireland	1905	241	127	64.3	66.7	52	27
UK, Scotland	5480	602	110	60.4	63.0	172	31
UK, Wales	3105	359	116	60.2	63.4	112	36
All countries	524985	76240	145	65.0	68.2	16717	36

Table 1: Summary: data on the unadjusted incidence of KRT in 2021 on day 1 by country or region, the mean and median age at the start of KRT, and the incidence of KRT in patients with DM as PRD.

DM, diabetes mellitus; PRD, primary renal disease.

When cells are left empty, the data are unavailable and could not be used for the calculation of the summary data.

^aThe incidence is underestimated by approximately 1% due to one haemodialysis centre not submitting data.

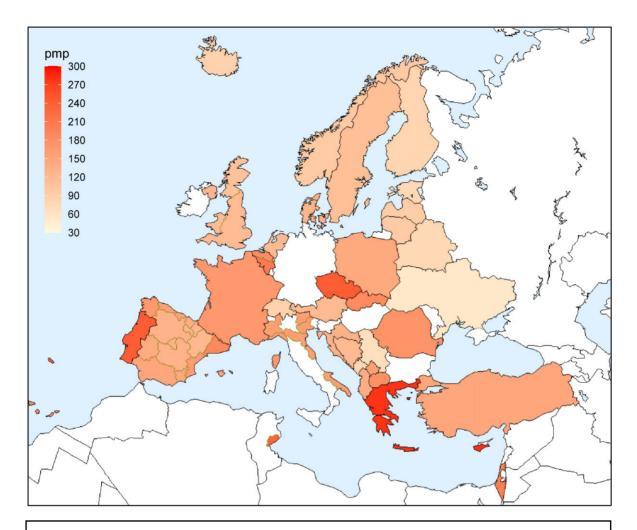
^bPatients younger than 18 years of age are not reported.

^cPatients younger than 20 years of age are not reported.

^dData includes dialysis patients only.

 $^{\mathrm{e}}$ Data on primary renal disease are available for dialysis patients only (N = 2495, 99.1% of total).

^fData on DM are extrapolated from data of 6774 patients (53.3% of total).





AL	Albania	IT	Italy
AT	Austria	LT	Lithuania
BA	Bosnia and Herzegovina	LV	Latvia
BE	Belgium	ME	Montenegro
BY	Belarus	MK	North Macedonia
СН	Switzerland	NL	The Netherlands
CY	Cyprus	NO	Norway
CZ	Czech Republic	PL	Poland
DK	Denmark	РТ	Portugal
EE	Estonia	RO	Romania
ES	Spain	RS	Serbia
FI	Finland	SE	Sweden
FR	France	SK	Slovakia
GR	Greece	ΤN	Tunisia
HR	Croatia	TR	Turkey
HU	Hungary	UA	Ukraine
IL	Israel	UK	United Kingdom
IS	Iceland	ХК	Kosovo

Figure 1: Incidence per million population of KRT in 2021 on day 1 by country or region, unadjusted.

Unadjusted incidence

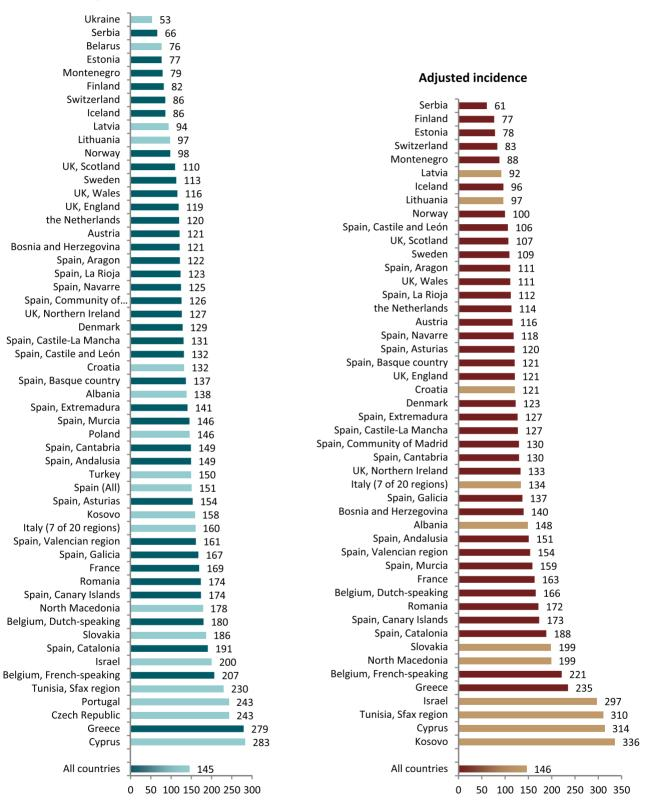
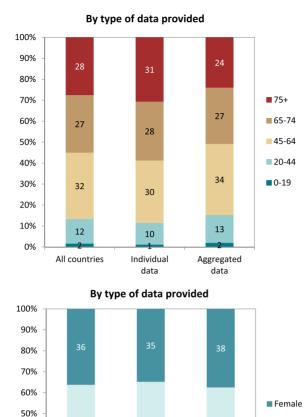


Figure 2: Incidence per million population of KRT in 2021 on day 1 by country or region, unadjusted (left panel) and adjusted (right panel). Registries providing individual patient data are shown as dark bars and registries providing aggregated data as light bars. See Appendix 1 for a list of countries and regions providing individual patient or aggregated data. Adjustment was performed by standardizing the incidence to the age and sex distribution of the EU28 population.





Individual

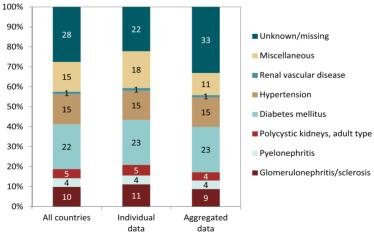
data

65

40%

30% 20% 10% 0% 64

All countries



Male

62

Aggregated

data

Figure 3: Distribution of (A) age, (B) sex, and (C) primary renal disease by type of data provided for incident patients accepted for KRT in 2021 on day 1, unadjusted.

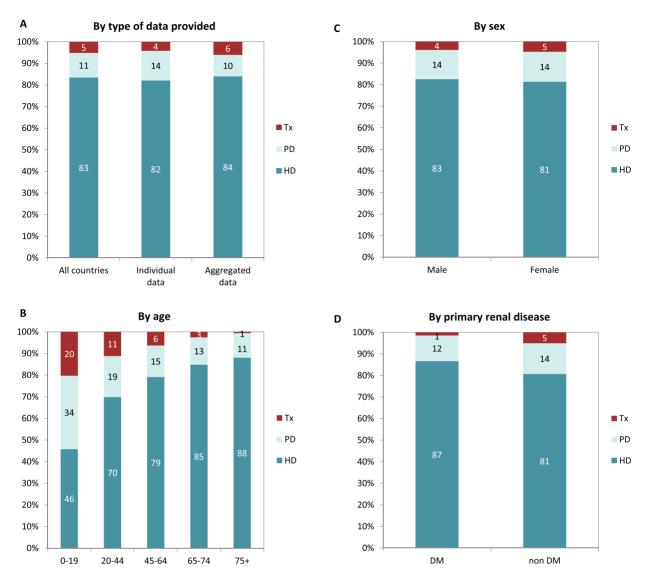


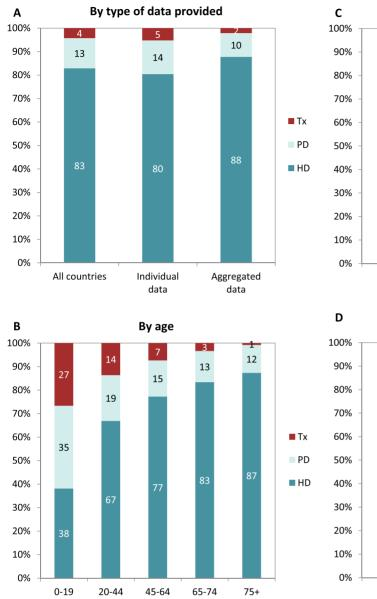
Figure 4: Distribution of treatment modality by (A) type of data provided, (B) age, (C) sex, and (D) primary renal disease (DM and non-DM) for incident patients accepted for KRT in 2021 on day 1, unadjusted. Panels (B), (C), and (D) are only based on the data from registries providing individual patient data. See Appendix 1 for a list of countries and regions providing individual patient or aggregated data. HD: haemodialysis; PD: peritoneal dialysis; Tx: transplant.

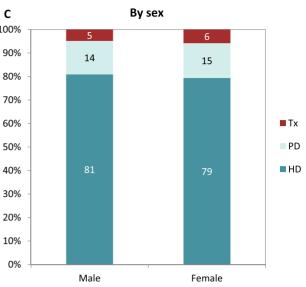
the overall adjusted KRT incidence rate for the available 48 countries and regions was 146 pmp or approximately 1 in 6800 Europeans (Fig. 2). The adjusted incidence rate ranged from 61 pmp in Serbia (1 in 16400 inhabitants) to 336 pmp in Kosovo (1 in 3000 inhabitants, Fig. 2). The median age of patients starting KRT was 68.2 years, ranging from 56.0 years in Ukraine to 74.5 years in Greece (Table 1). In incident patients, 55% were aged 65 years or older, 64% were male, and the most common PRD was diabetes mellitus (DM) (22%, Fig. 3). On the first day of KRT, 83% received HD, 11% received PD, and 5% underwent pre-emptive kidney transplantation, with only minor differences between countries providing individual patient data versus aggregated data (Fig. 4). For countries providing individual patient data, initial treatment modality varied among age categories, with HD increasing in a step-wise manner from 46% HD in the age category 0-19 years to 88% HD in the age category 75 years or older (Fig. 4). On the contrary, PD and transplantation decreased from 34% and 20% in the age category 0-19 years to 11% and 1% in the

age category 75 years or older, respectively (Fig. 4). The distribution of treatment modalities was similar for men and women (Fig. 4). Patients with DM as PRD received a pre-emptive kidney transplant less frequently compared to patients with a different PRD (1% versus 5%, Fig. 4). On day 91 after the start of KRT, 83% of all incident patients were receiving HD, 13% were receiving PD, and 4% had undergone kidney transplantation (Fig. 5), which is similar to previous years.

KRT prevalence

On 31 December 2021, 554797 patients with ESKD were receiving KRT, corresponding to a KRT prevalence of 1040 pmp or 1 in 950 Europeans (Table 2). The unadjusted prevalence ranged from 304 pmp in Ukraine (1 in 3300 inhabitants) and 434 pmp in Montenegro (1 in 2300 inhabitants) to 1556 pmp in Canary Islands, Spain (1 in 650 inhabitants) and 2003 pmp





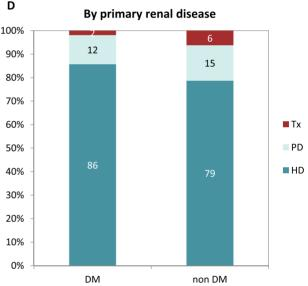


Figure 5: Distribution of treatment modality by (A) type of data provided, (B) age, (C) sex, and (D) primary renal disease (DM and non-DM) for incident patients accepted for KRT in 2021 on day 91, unadjusted. Panels (B), (C), and (D) are only based on the data from registries providing individual patient data. See Appendix 1 for a list of countries and regions providing individual patient or aggregated data. HD: haemodialysis; PD: peritoneal dialysis; Tx: transplant.

in Portugal (1 in 500 inhabitants, Table 2 and Figs 6 and 7). When adjusted for age and sex using the EU28 distribution [2], the overall adjusted KRT prevalence rate for the available 47 countries and regions was 1107 pmp or approximately 1 in 900 Europeans (Fig. 7). The adjusted prevalence ranged from 458 pmp in Montenegro (1 in 2200 inhabitants) and 586 pmp in Croatia (1 in 1700 inhabitants) to 1518 pmp in the Canary Islands, Spain and 1546 pmp in Murcia, Spain (approximately 1 in 650 inhabitants, Fig. 7). The median age of prevalent patients was 64 years, ranging from 54 years in Ukraine to 70 years in Croatia and Israel, although the latter two countries only provided data on dialysis patients (Table 2). In prevalent patients, 47% were aged 65 years or older, 62% were male, and the most common PRDs were DM and glomerulonephritis/sclerosis (both 16%, Fig. 8). While there was almost no difference in

the distribution of age and sex between countries providing individual patient versus aggregated data, the distribution of PRD varied by type of data provided, which was likely due to the higher proportion of missing or unknown PRDs for countries providing aggregated data (Fig. 8). Additionally, there was a larger proportion of patients living with a functioning graft in countries providing individual data (47%) compared to countries providing aggregated data (33%, Fig. 9). For countries providing individual patient data, the distribution of treatment modalities was almost equal for men and women (47–48% received HD; 5% received PD; 47% received Tx, Fig. 9). However, the distribution of treatment modalities across age groups varied widely, with the largest contrast between the youngest and oldest age groups. In paediatric patients aged 0–19 years, 77% of patients were living with a functioning graft while in patients aged 75 years and older, only 20% were living with a functioning graft (Fig. 9). Lastly, only 29% of patients with DM as PRD were living with a functioning graft compared to 51% of patients with a different PRD (Fig. 9).

Kidney transplantation

In 2021, 19568 kidney transplantations were performed. The unadjusted kidney transplantation rate was 37 pmp or 1 in 27000 Europeans (Fig. 10), which was higher than in 2020 (28 pmp) [1] but comparable to data from 2019 (35 pmp) [3]. The unadjusted kidney transplantation rate ranged from 2 pmp in Serbia, Romania, and Tunisia (1 in 500000 inhabitants) to 96 pmp in Spain, Catalonia (1 in 10400 inhabitants) and 110 pmp in Spain, Cantabria (1 in 9100 inhabitants, Fig. 10). A majority (66%) of kidney transplantations were from deceased donors (DD), while 33% were from living donors (LD), and 1% had an unknown donor type (Fig. 10). Two regions in Spain (La Rioja and Navarre) had all kidney transplants come from deceased donors while Montenegro, Albania, and Kosovo had all kidney transplants come from living donors (Fig. 10). The overall unadjusted DD kidney transplantation rate was twice that from LD (DD: 24 pmp or 1 in 41700 inhabitants versus LD: 12 pmp or 1 in 83300 inhabitants), and was highest in Spain, Cantabria (108 pmp or 1 in 9300 inhabitants, Fig. 11). The highest rate of LD kidney transplantations was in Israel (37 pmp or 1 in 27000 inhabitants, Fig. 11). In countries providing individual patient data, 78% of kidney transplants came from DD compared to 58% in countries providing aggregated data (Fig. 12).

Survival probability of patients receiving KRT

For patients initiating KRT between 2012 and 2016, the unadjusted 5-year patient survival probability was 51.7% [95% confidence interval (95% CI) 51.4–51.9, Table 3]. In patients starting dialysis, the unadjusted 5-year survival probabilities were 41.4% (95% CI 41.1–41.7), while in patients receiving a first kidney transplant, 5-year survival was 85.8% (95% CI 85.4–86.1) for DD and 94.2% (95% CI 93.8–94.6) for LD (Table 3). The unadjusted 5-year probability of graft survival was higher in LD kidney transplantations (88.3%; 95% CI 87.7–88.8) compared to DD kidney transplantations (77.0%; 95% CI 76.6–77.5, Table 3). Similar trends were observed when analyses were adjusted using fixed values for age, sex, and PRD (Table 3).

Expected remaining lifetime

In the period from 2017 to 2021, life expectancy for all age groups combined was approximately 65% and 68% shorter for males and females on dialysis, and 40% and 43% shorter for males and females living with a functioning graft when compared to males and females in the general population (Fig. 13). In males aged 20 to 24 years, life expectancy was on average 36 years (63%) shorter if receiving dialysis, and 16 years (27% shorter) if living with a functioning graft when compared to males from the general population. In females aged 20 to 24 years, this was 42 years (68%) shorter on dialysis and 19 years (31%) shorter if living with a functioning graft. However, as age increased, the absolute gap in expected remaining lifetime between patients on dialysis and patients living with a functioning graft decreased. In males aged 70 to 74 years, the difference in expected remaining lifetime was 9 years (65%) if on dialysis and 6 years (45%) if living with a functioning graft, and in females this was 11 years (68%) if on dialysis and 8 years (50%) if living with a functioning graft.

Comparisons by treatment modality

In this year's annual report, additional comparisons across treatment modalities are presented. In 2021, the rate of preemptive kidney transplantation was low (8 pmp or 1 in 125000 Europeans) compared to PD (16 pmp or 1 in 62500 Europeans) and HD (121 pmp or 1 in 8300 Europeans, Fig. 14). The percentage of pre-emptive kidney transplantations in incident patients ranged from 0% to 16% and was highest in Turkey, Northern Ireland, and the Netherlands (Fig. 15). In countries providing individual patient data, the distribution of age varied across treatment modalities. Among patients starting KRT with HD, a greater proportion was aged 65 years or older (62%) when compared to PD (52%) and pre-emptive transplantation (23%, Fig. 16). Among pre-emptively transplanted patients, 44% of patients were 45-64 years of age (Fig. 16). The distribution of sex across initial treatment modality was similar, but there were substantial differences in the distribution of PRD. Most notably, among patients initiating KRT with dialysis, the proportion of patients with hypertension or DM as PRD was triple that of preemptively transplanted patients (hypertension: HD and PD 15%; Tx 5%; and DM: HD 24%; PD 21%; Tx 8%, Fig. 16). Alternatively, in pre-emptively transplanted patients, the proportion of patients with polycystic kidneys and glomerulonephritis/sclerosis as PRD was higher (polycystic kidney disease: HD 4%; PD 7%; Tx 16%; and glomerulonephritis/sclerosis: HD 10%; PD 16%; Tx 18%, Fig. 16).

On 31 December 2021, HD was the most prevalent treatment modality for patients on KRT (580 pmp or 1 in 1700 Europeans), followed by transplantation (471 pmp or 1 in 2100 Europeans) and PD (50 pmp or 1 in 20000 Europeans, Fig. 17). The highest prevalence of kidney transplantation was found in Norway, Northern Ireland, and several Spanish regions (Fig. 18). In countries providing individual patient data, patients aged 65 years and older comprised 62% of all HD patients, 55% of all PD patients, and 33% of all transplanted patients (Fig. 19). There was no difference in the distribution of sex across treatment modalities (Fig. 19). However, similar to the trends observed in incident patients, there were considerable differences in the distribution of PRD across dialysis patients and transplanted patients (Fig. 19). Among patients receiving dialysis, the proportion of hypertension or DM as PRD was double that of patients living with a functioning graft (hypertension: HD and PD 15%; Tx 7%; and DM: HD 22%; PD 19%; Tx 10%, Fig. 19). In contrast, the proportion of patients with polycystic kidneys and glomerulonephritis/sclerosis as PRD was considerably higher in transplanted patients (polycystic kidney disease: HD 6%; PD 7%; Tx 13%; and glomerulonephritis/sclerosis: HD 14%; PD 16%; Tx 25%, Fig. 19).

Using data on patients starting dialysis during the period 2012–2016, patients receiving PD on day 91 had a comparable survival probability to those receiving HD (Fig. 20), with a 5-year unadjusted patient survival of 41.4% (95% CI 41.1–41.7) in HD patients and 42.4% (95% CI 41.6–43.2) in PD patients. In patients receiving a first kidney transplant, both the unadjusted patient and graft survival was higher in patients receiving a kidney from a LD compared to patients receiving a kidney from a DD (Figs 21 and 22).

AFFILIATED REGISTRIES

We would like to thank the patients and the staff of the dialysis and transplant units for contributing the data via their national and regional renal registries. Furthermore, we gratefully acknowledge the following registries and persons for their Table 2: Summary: data on the unadjusted prevalence of KRT on 31 December 2021 by country or region, the mean and median age on 31 December 2021, and the prevalence of KRT in patients with DM as PRD.

	General population	Prevalent patients on KRT in 2021						
Country/region	covered by the registry in thousands	All (n)	All (pmp)	Mean age (years)	Median age (years)	DM (n)	DM (pmp)	
Albania	2784	1680	604	57.4	61.0	380	137	
Austria ^a	8825	8977	1017	62.2	63.8	1695	192	
Belarus ^b	9256	4063	439			496	54	
Belgium, Dutch-speaking ^c	6687	8640	1292	66.5	68.4	1393	208	
Belgium, French-speaking ^c	4899	6829	1394	65.7	67.5	1182	241	
Bosnia and Herzegovina	3531	2400	680	59.7	61.5	419	119	
Croatia ^d	3306	2140	647	66.9	70.0	520	157	
Czech Republic	10307	11613	1127					
Denmark	5857	5794	989	59.5	61.0	991	169	
Estonia	1331	1100	826	59.8	61.0	203	153	
Finland	5541	5309	958	60.2	62.8	1307	236	
France	67356	93098	1382	63.5	65.8	15388	228	
Greece	10569	15277	1445	66.2	68.2	2752	260	
Hungary	9731	9091	934	62.0	64.0			
Iceland	373	314	843	58.5	59.9	35	94	
Israel ^d	9372	7042	751	67.8	70.0	3245	346	
Italy (7 of 20 regions)	20658	25 100	1215	62.9	64.9	2512	122	
Kosovo ^b	1688	927	549	60.7	62.0	237	140	
Latvia	1704	1023	600	55.8	58.0	111	65	
Lithuania	2811	2405	856					
Montenegro ^c	619	269	434	59.8	62.5	48	78	
North Macedonia	2069	1634	790	59.4	61.0	270	131	
Norway	5403	5503	1019	60.4	62.3	738	137	
Poland ^d	38162	19416	509			5391	141	
Portugal ^e	10348	20731	2003	68.3		3721	553	
Romania	19122	22650	1184	63.8	65.7	2078	109	
Serbia	6493	5644	869	61.6	63.9	993	153	
Slovakia ^d	4452	3463	778	64.9	67.0	1082	243	
Spain (All)	47 385	65678	1386	61.3	64.8	10796	228	
Spain, Andalusia	8511	11312	1329	61.8	63.0	1898	223	
Spain, Aragon	1323	1939	1466	65.7	67.3	355	268	
Spain, Asturias	1010	1477	1463	64.9	66.5	266	263	
Spain, Basque country	2181	2856	1309	62.6	64.7	383	176	
Spain, Canary Islands	2248	3499	1556	63.0	64.2	916	407	
Spain, Cantabria ^c	584	687	1176	63.9	65.0	115	197	
Spain, Castile and León ^c	2383	3274	1374	66.3	67.4	540	227	
Spain, Castile-La Mancha ^c	2049	2545	1242	64.1	64.8	449	219	
Spain, Catalonia	7763	11841	1525	63.6	65.4	1822	235 202	
Spain, Community of Madrid Spain, Extremadura	6751 1060	7850 1419	1163 1339	62.3 63.8	63.8 64.5	1366 235	202	
Spain, Galicia	2694	4057	1506	64.1	65.5	709	263	
Spain, La Rioja	316	382	1209	64.1 62.4	63.0	55	263 174	
Spain, Murcia	1518	2192	1444	62.9	63.9	352	232	
Spain, Navarre ^c	658	930	1413	63.9	65.5	159	232	
Spain, Valencian region	5058	7650	1512	63.8	65.6	1125	241	
Sweden	10416	10499	1008	60.5	62.5	1782	171	
Switzerland	8452	8512	1008	62.9	65.0	1224	145	
the Netherlands	16832	17975	1068	61.3	63.3	2378	145	
Tunisia, Sfax region ^d	1023	1063	1039	57.5	59.0	247	241	
Turkey ^f	84680	84128	993	57.5	55.0	5842	340	
Ukraine ^b	26632	8086	304	52.8	54.0	1304	49	
UK, England	55 349	55870	1009	58.3	59.6	10032	181	
UK, Northern Ireland	1905	2062	1083	58.8	59.8	293	154	
UK, Scotland	5480	5488	1005	57.1	59.0	954	174	
UK, Wales	3105	3304	1064	58.4	59.7	611	197	
All countries	534512	554797	1040	62.2	64.0	82650	186	

DM, diabetes mellitus; PRD, primary renal disease.

When cells are left empty, the data are unavailable and could not be used for the calculation of the summary data.

^aThe prevalence is underestimated by approximately 1% due to one haemodialysis centre not submitting data.

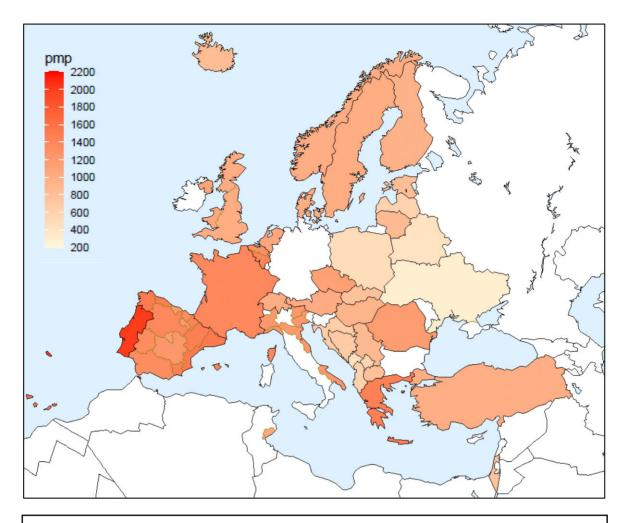
^bPatients younger than 18 years of age are not reported.

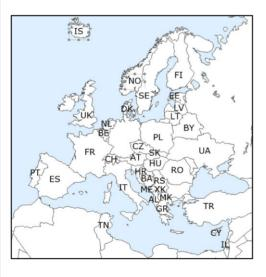
^cPatients younger than 20 years of age are not reported.

^dData on prevalence includes dialysis patients only.

^eData on DM are extrapolated from data of 13473 patients (65.0% of total).

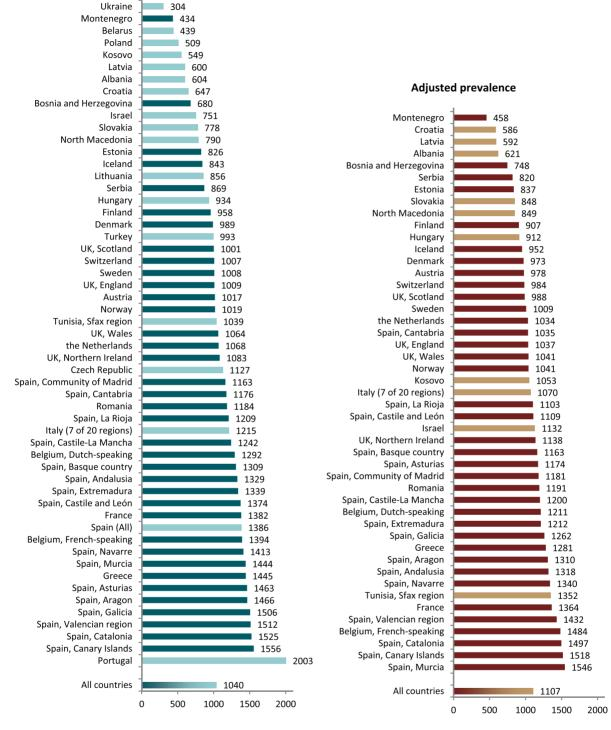
 $^{\rm f}{\rm Data}$ on DM are extrapolated from data of 17074 patients (20.2% of total).





AL	Albania	IT	Italy
AT	Austria	LT	Lithuania
BA	Bosnia and Herzegovina	LV	Latvia
BE	Belgium	ME	Montenegro
BY	Belarus	MK	North Macedonia
СН	Switzerland	NL	The Netherlands
CY	Cyprus	NO	Norway
CZ	Czech Republic	PL	Poland
DK	Denmark	ΡT	Portugal
EE	Estonia	RO	Romania
ES	Spain	RS	Serbia
FI	Finland	SE	Sweden
FR	France	SK	Slovakia
GR	Greece	ΤN	Tunisia
HR	Croatia	TR	Turkey
HU	Hungary	UA	Ukraine
IL	Israel	UK	United Kingdom
IS	Iceland	ХК	Kosovo

Figure 6: Prevalence per million population of KRT on 31 December 2021 by country or region, unadjusted.



Unadjusted prevalence

Figure 7: Prevalence per million population of KRT on 31 December 2021 by country or region, unadjusted (left panel) and adjusted (right panel). Registries providing individual patient data are shown as dark bars and registries providing aggregated data as light bars. See Appendix 1 for a list of countries and regions providing individual patient or aggregated data. Adjustment was performed by standardizing the incidence to the age and sex distribution of the EU28 population.

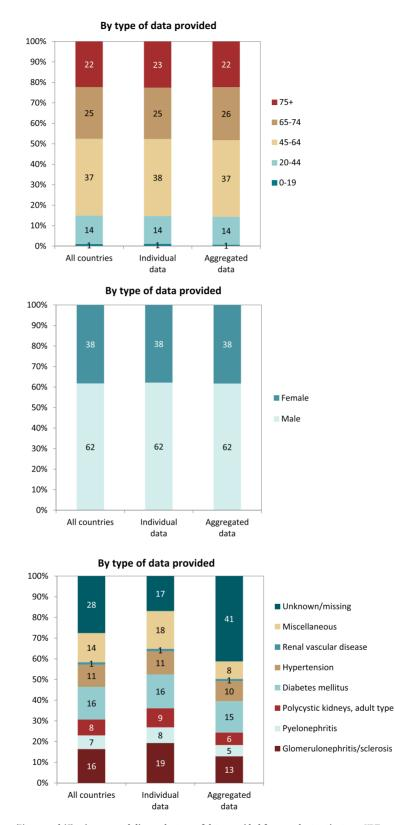
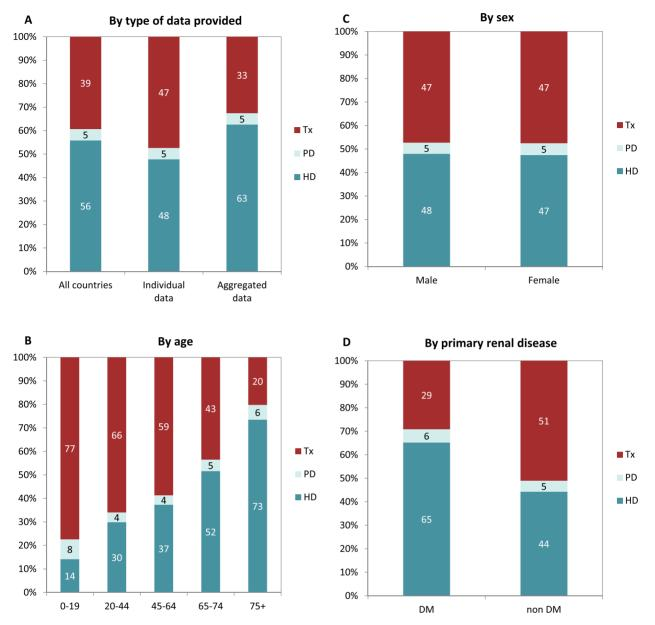


Figure 8: Distribution of (A) age, (B) sex, and (C) primary renal disease by type of data provided for prevalent patients on KRT on 31 December 2021, unadjusted. See Appendix 1 for a list of countries and regions providing individual patient or aggregated data.



ERA Registry Annual Report Summary 2021 | 15

Figure 9: Distribution of treatment modality by (A) type of data provided, (B) age, (C) sex, and (D) primary renal disease (DM and non-DM) for prevalent patients on KRT on 31 December 2021, unadjusted. Panels (B), (C), and (D) are only based on the data from registries providing individual patient data. See Appendix 1 for a list of countries and regions providing individual patient or aggregated data. HD: haemodialysis; PD: peritoneal dialysis; TX: transplant.

contribution of the data: Albanian Renal Registry (M. Rroji and E. Likaj); Austrian Dialysis and Transplant Registry [OEDTR] (D. Kaiser-Feistmantl, L. Buchwinkler, and G. Mayer); Belarus Renal Registry (K.S. Kamisarau and A. Kalachyk); Dutch speaking Belgian Society of Nephrology [NBVN] (L. Heylen and V. De Meyer); French speaking Belgian Society of Nephrology [GNFB] (JM. des Grottes and F. Collart); Renal Registry Bosnia and Herzegovina (B. Jakovljevic and Z. Kelava); Croatian Renal Registry (D. Katicic and K. Altabas); Cyprus Renal Registry (S. Glyki, E. Magiroudi, and A. Savvidou); Czech Republic: Registry of Dialysis Patients [RDP] (F. Lopot, I. Rychlík, and L. Francová); Danish Nephrology Registry [DNS]; Estonian Society of Nephrology (Ü. Pechter and K. Lilienthal); Finnish Registry for Kidney Diseases; France: The Epidemiology and Information Network in Nephrology [REIN] (C. Couchoud); Hellenic Renal Registry (G. Moustakas); Hungarian Renal Registry (I. Kulcsar, L. Wagner, and L. Rosivall); Icelandic End-Stage Renal Disease Registry (R. Palsson); Montenegro Renal Registry (M. Ratkovic and F. Tomović); Israel National Registry of Renal Replacement Therapy (L. Keinan-Boker and R. Dichtiar); Italian Registry of Dialysis and Transplantation [RIDT] (M. Nordio, M. Postorino, and A. Limido); Kosovo Renal Registry (S. Selmani); Latvian Renal Registry

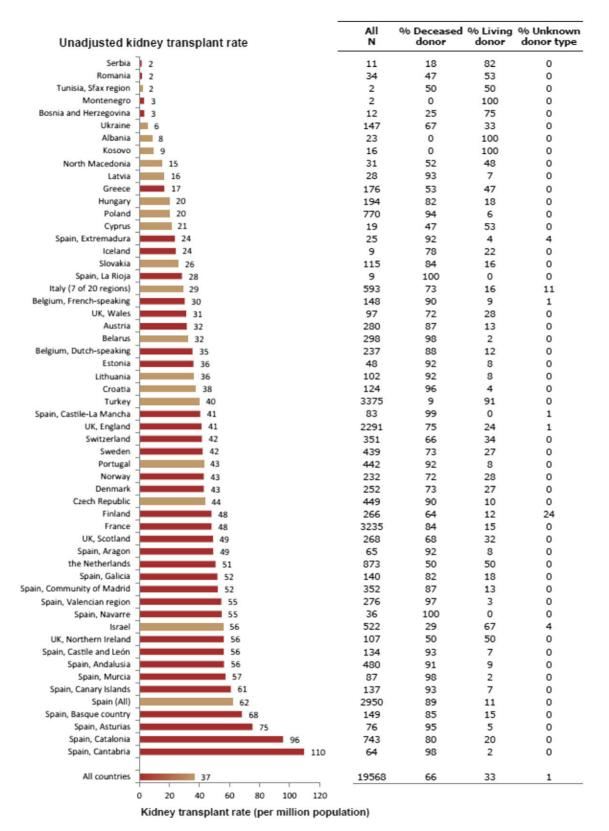


Figure 10: Kidney transplantations performed in 2021 counts and per million population by country or region, unadjusted. Registries providing individual patient data are shown as red bars and registries providing aggregated data as orange bars. See Appendix 1 for a list of countries and regions providing individual patient or aggregated data.





Figure 11: Kidney transplantations performed in 2021 per million population by donor type and by country or region, unadjusted. Registries providing individual patient data are shown as dark bars and registries providing aggregated data as light bars. See Appendix 1 for a list of countries and regions providing individual patient or aggregated data.

Unadjusted kidney transplant rate – living donor

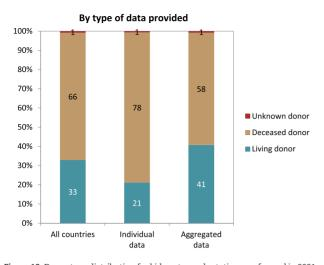


Figure 12: Donor type distribution for kidney transplantations performed in 2021 by type of data provided, unadjusted. See Appendix 1 for a list of countries and regions providing individual patient or aggregated data.

(V Kuzema, A Popova, and A Petersons); Lithuanian Renal Registry (I. Nedzelskiene and V. Vainauskas); North Macedonian Renal Registry (I. Rambabova Bushljetikj); Norwegian Renal Registry (A.V. Reisæter); Renal Registry of Poland (P. Jagodzinski and R. Gellert); Portuguese Renal Registry (A Galvão and A. Ferreira); Romanian Renal Registry [RRR] (G. Mircescu, L. Garneata, and E. Podgoreanu); Renal Registry in Serbia (M Lausevic and all dialysis units in Serbia); Slovakian Renal Registry (I. Lajdová, V. Spustová, and A. Oksa); Spain Renal Registry (B. Mahillo Durán); Swedish Renal Registry [SRR] (K.G. Prütz, M. Evans, T. Lundgren, H. Rydell, and M. Segelmark); Swiss Dialysis Registry (P. Ambühl); Dutch Renal Registry [RENINE] (P. Verschoor and L. Heuveling); Tunisian (Sfax region) Renal Registry (D. Zalila); Registry of the Nephrology, Dialysis and Transplantation in Turkey [TSNNR] (K. Ateş and G. Süleymanlar); Ukrainian Renal Data System [URDS] (M. Kolesnyk); UK Renal Registry (all the staff of the UK Renal Registry and of the renal units submitting data); Scottish Renal Registry [SRR] (all of the Scottish renal units); and the regional registries of Andalusia [SICATA], Aragon, Asturias (M.R. Camblor, J.R. Quirós, and RERCA working group), Basque country [UNIPAR] (Á. Magaz, J. Aranzabal, M. Rodrigo, and I. Moina), Canary Islands

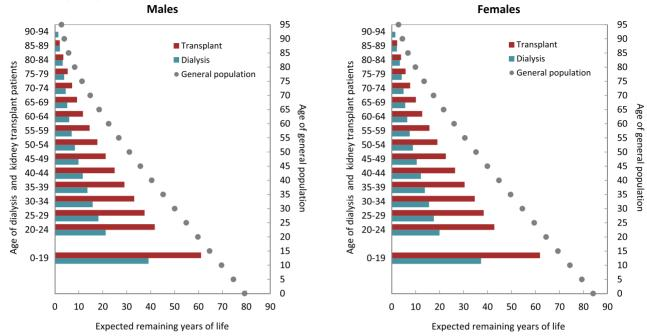
		Survival probabilities as % (95% confidence intervals)							
		Cohort: 2012–2016			Cohort: 2015–2019				
Survival type	1 year	2 year	5 year	1 year	2 year				
Patient survival on	KRT								
Unadjusted	85.1 (84.9-85.3)	75.1 (74.9–75.3)	51.7 (51.4–51.9)	85.7 (85.6–85.9)	75.7 (75.5–75.9)				
Adjusted ^a	87.9 (87.7–88.0)	78.9 (78.7–79.1)	54.1 (53.8–54.3)	88.3 (88.2–88.5)	79.2 (79.0–79.4)				
Patient survival on	dialysis								
Unadjusted	84.0 (83.8–84.2)	72.4 (72.2–72.6)	41.4 (41.1–41.7)	84.7 (84.5-84.8)	73.0 (72.8–73.2)				
Adjusted ^a	86.2 (86.1–86.4)	75.9 (75.7–76.1)	46.6 (46.3–46.9)	87.0 (86.9–87.2)	76.6 (76.5–77.0)				
Patient survival aft	ter a first kidney transpla	ntation (deceased donor)							
Unadjusted	96.2 (96.0–96.4)	94.1 (93.9–94.3)	85.8 (85.4-86.1)	96.4 (96.2–96.5)	93.9 (93.7–94.1)				
Adjusted ^b	98.0 (97.9–98.2)	96.9 (96.8–97.1)	92.1 (91.8–92.4)	98.1 (98.0–98.2)	96.8 (96.7–97.0)				
Graft survival after	r a first kidney transplant	ation (deceased donor)							
Unadjusted	91.1 (90.8–91.4)	87.9 (87.6–88.2)	77.0 (76.6–77.5)	91.4 (91.1–91.7)	88.0 (87.7–88.3)				
Adjusted ^b	93.1 (92.8–93.3)	90.5 (90.2–90.8)	81.4 (81.0-81.9)	93.4 (93.2–93.6)	90.7 (90.4–91.0)				
Patient survival after a first kidney transplantation (living donor)									
Unadjusted	98.9 (98.7–99.0)	98.0 (97.7–98.2)	94.2 (93.8–94.6)	98.9 (98.6–99.0)	97.9 (97.7–98.2)				
Adjusted ^b	99.1 (98.9–99.2)	98.3 (98.1–98.6)	95.1 (94.7–95.5)	99.1 (98.9–99.3)	98.4 (98.1–98.6)				
Graft survival after	r a first kidney transplant	ation (living donor)							
Unadjusted	96.7 (96.3–97.0)	95.1 (94.7–95.4)	88.3 (87.7–88.8)	96.8 (96.5–97.1)	95.2 (94.8–95.6)				
Adjusted ^b	96.5 (96.2–96.9)	94.9 (94.5–95.3)	87.7 (87.1–88.3)	96.6 (96.3–97.0)	95.0 (94.6–95.4)				

Table 3: One-, two-, and five-year survival probabilities by treatment modality and cohort from day 1 of the start of KRT, dialysis, or from the day of kidney transplantation.

^aAnalyses were adjusted using fixed values: age (67 years), sex (63% male), and PRD (24% diabetes mellitus, 19% hypertension/renal vascular disease, 11% glomerulonephritis, and 46% other causes)

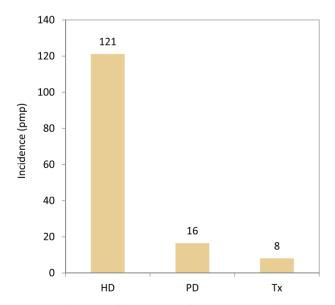
^bAnalyses were adjusted using fixed values: age (50 years), sex (63% men), and PRD (14% diabetes mellitus, 10% hypertension/renal vascular disease, 23% glomerulonephritis, and 53% other causes)

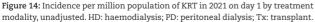
This table is based on data from the following registries providing individual patient data: Austria, Belgium (Dutch-speaking), Belgium (French-speaking), Bosnia and Herzegovina, Denmark, Estonia, Finland, France, Greece, Iceland, Norway, Spain (Andalusia), Spain (Aragon), Spain (Asturias), Spain (Basque country), Spain (Cantabria), Spain (Castile and León), Spain (Castile-La Mancha), Spain (Catalonia), Spain (Community of Madrid), Spain (Extremadura), Spain (Galicia), Spain (Murcia), Spain (Navarre), Spain (Valencian Region), Sweden, the Netherlands, United Kingdom (England/Northern Ireland/Wales) and United Kingdom (Scotland).



Expected remaining years of life of the general population and of prevalent dialysis and kidney transplant patients

Figure 13: Expected remaining years of life in the general population and for prevalent dialysis and kidney transplant patients (cohort 2017–2021), by sex. This figure is based on data from the following registries providing individual patient data: Austria, Belgium (Dutch-speaking), Belgium (French-speaking), Bosnia and Herzegovina, Denmark, Estonia, Finland, France, Greece, Iceland, Norway, Spain (Andalusia), Spain (Aragon), Spain (Asturias), Spain (Basque country), Spain (Cantabria), Spain (Castille and León), Spain (Castille-La Mancha), Spain (Catalonia), Spain (Community of Madrid), Spain (Extremadura), Spain (Galicia), Spain (Navarre), Spain (Valencian Region), Sweden, the Netherlands, United Kingdom (England/Northern Ireland/Wales), and United Kingdom (Scotland).

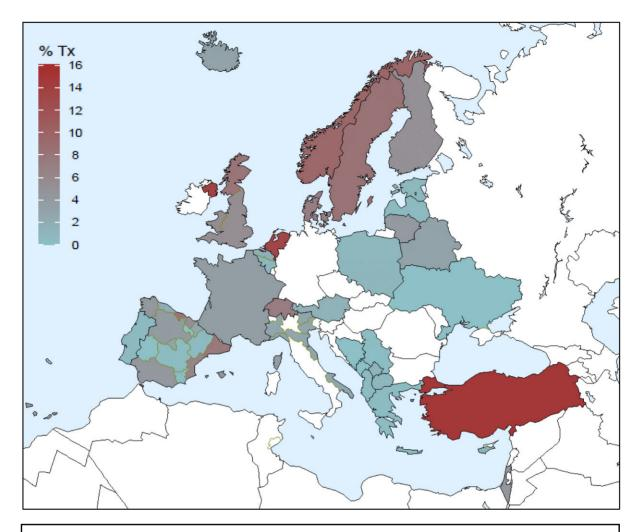


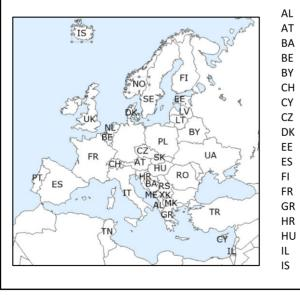


(C. García Cantón and D. Marrero Miranda), Cantabria (J.C. Ruiz San Millán), Castile and León (P. Ucio Mingo, M. Prieto Velasco, and M.Á. Palencia García), Castile-La Mancha (G. Gutiérrez Ávila and I. Moreno Alía), Catalonia [RMRC] (J. Tort, J. Comas, and M. Vázquez), Community of Madrid (M.I. Aparicio de Madre and F. Tornero Molina), Extremadura (all the renal units (Nephrology and Dialysis)), Galacia (E. Bouzas-Caamaño), La Rioja (E. Huarte Loza, M. Artamendi Larrañaga, and H. Hernández Vargas), Murcia (I. Marín Sánchez), Navarre (J. Manrique Escola), and Valencian region (O. Zurriaga).

ERA REGISTRY COMMITTEE MEMBERS

C. Wanner, Germany (ERA President); A. Ortiz, Spain (Chairman); P. Ambühl, Switzerland; M. Arici, Turkey; M. Arnol, Slovenia; S. Bakkaloglu, Turkey; P.M. Ferraro, Italy; J. Helve, Finland; J.E. Sánchez-Alvarez, Spain; M. Segelmark, Sweden; S.S. Sørensen, Denmark; E. Vidal, Italy.





-	Albania	IT	Italy
Г	Austria	LT	Lithuania
4	Bosnia and Herzegovina	LV	Latvia
Ξ	Belgium	ME	Montenegro
(Belarus	MK	North Macedonia
H	Switzerland	NL	The Netherlands
(Cyprus	NO	Norway
Z	Czech Republic	PL	Poland
K	Denmark	PT	Portugal
	Estonia	RO	Romania
5	Spain	RS	Serbia
	Finland	SE	Sweden
{	France	SK	Slovakia
R	Greece	ΤN	Tunisia
R	Croatia	TR	Turkey
U	Hungary	UA	Ukraine
	Israel	UK	United Kingdom
	Iceland	XK	Kosovo

Figure 15: Percentage of pre-emptive kidney transplantations for incident patients accepted for KRT in 2021 on day 1 by country or region, unadjusted.



Figure 16: Distribution of (A) age, (B) sex, and (C) primary renal disease by treatment modality for incident patients accepted for KRT in 2021 on day 1, unadjusted. This figure is only based on data from registries providing individual patient data. HD: haemodialysis; PD: peritoneal dialysis; Tx: transplant.

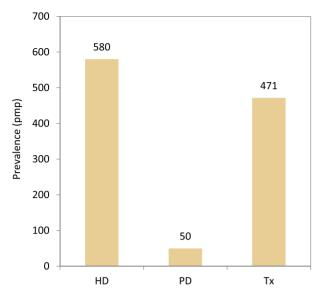


Figure 17: Prevalence per million population of KRT on 31 December 2021 by treatment modality, unadjusted. HD: haemodialysis; PD: peritoneal dialysis; Tx: transplant.

ERA REGISTRY OFFICE STAFF

V.S. Stel (Managing Director), M.E. Astley, B.A. Boerstra, M. Bonthuis, R. Boenink, I.H. van den Brand, N.C. Chesnaye, R. Cornet, K.J. Jager, A. Kramer, and A.J. Weerstra.

SUPPLEMENTARY DATA

Supplementary data (ERA Registry Annual Report 2021) available at *ckj* online.

ACKNOWLEDGEMENTS

The ERA Registry would like to thank the patients and staff of all the dialysis and transplant units who have contributed data via their national and regional renal registries. In addition, we would like to thank the persons and organizations listed in the paragraph 'affiliated registries' for their contribution to the work of the ERA Registry.

FUNDING

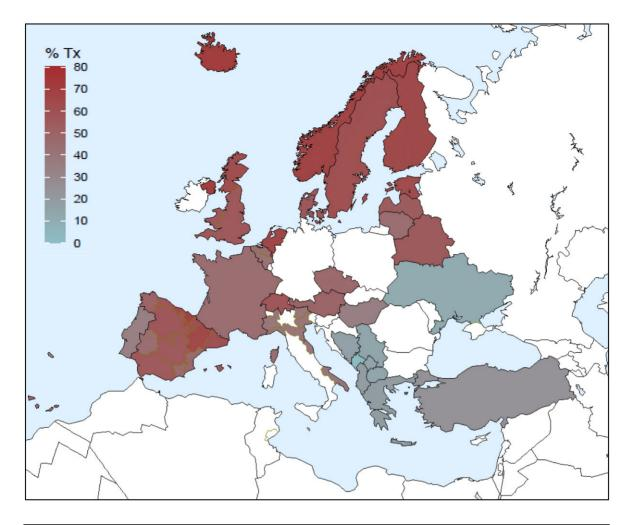
The ERA Registry is funded by the European Renal Association (ERA). This article was written by B.A. Boerstra et al. on behalf of the ERA Registry, which is an official body of the ERA. P.B. reports payments from AstraZeneca and Takeda. S.B. reports consulting fees from GSK, Bayer, and AstraZeneca. A.C.A. reports payments from Diaverum Spain. F.J. reports payments from AstraZeneca, Boehringer Ingelheim, Servier, and Merck; and support for attending meetings and/or travel from Servier, AstraZeneca, Pfizer, and Fresenius. J.M. reports receiving support for attending meetings and/or travel from CSL Vifor. M.F.S.-R. reports receiving consulting fees from Baxter, Fresenius, and Nipro; payments from Baxter and Fresenius; and support for attending meetings and/or travel from Vifor, Fresenius, and Palex. I.Z. reports consulting fees from Astellas, Pharma, and Bayer; and payments from AstraZeneca, Bayer, Behringer Ingelheim, Norameda, and Swixx Biopharma. A.O. reports receiving grants from Sanofi; and consultancy or speaker fees or travel support from Advicciene, Astellas Pharma, AstraZeneca, Amicus, Amgen, Boehringer Ingelheim, Fresenius Medical Care, GSK, Bayer, Sanofi-Genzyme, Menarini, Mundipharma, Kyowa Kirin, Lilly, Alexion, Freeline, Idorsia, Chiesi, Otsuka, Novo-Nordisk, Sysmex, and Vifor Fresenius Medical Care Renal Pharma. K.J.J. reports receiving funds from ERA during the conduct of the study and grants from ESPN. V.S.S. reports receiving funds from ERA.

DATA AVAILABILITY STATEMENT

The data underlying this article have been published in the ERA Registry Annual Report 2021 (Supplementary information).

CONFLICT OF INTEREST STATEMENT

None declared.



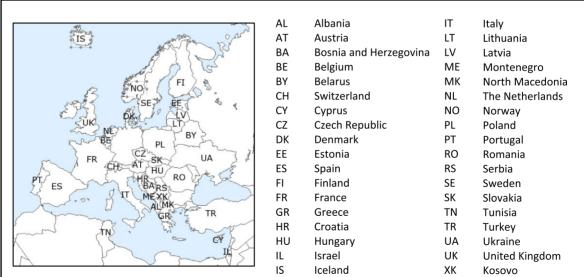


Figure 18: Percentage of kidney transplantations for prevalent patients on KRT on 31 December 2021, unadjusted.

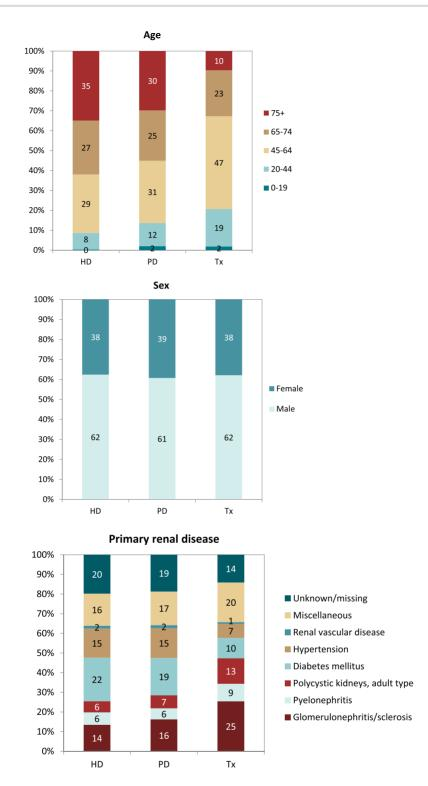
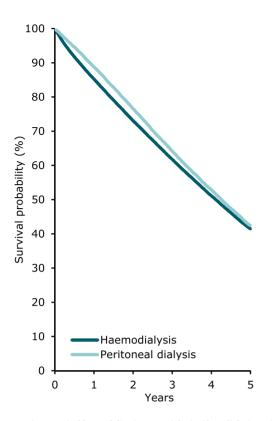


Figure 19: Distribution of (A) age, (B) sex, and (C) primary renal disease by treatment modality for prevalent patients on KRT on 31 December 2021, unadjusted. This figure is only based on data from registries providing individual patient data. HD: haemodialysis; PD: peritoneal dialysis; Tx: transplant.



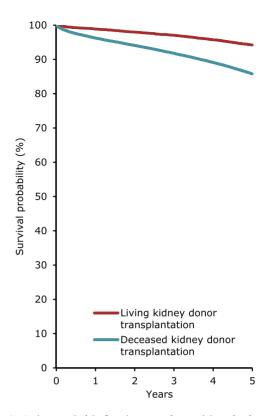


Figure 20: Patient survival by modality (HD or PD) for incident dialysis patients accepted for KRT in 2021 on day 91 (cohort 2012–2016), unadjusted. This figure is based on data from registries providing individual patient data.

Figure 21: Patient survival in first-time transplant recipients by donor type (deceased or living) from day of transplantation (cohort 2012–2016), unadjusted. This figure is based on data from registries providing individual patient data.

APPENDIX 1

Countries or regions providing individual patient data to the ERA Registry

Austria, Belgium (Dutch-speaking), Belgium (French-speaking), Bosnia and Herzegovina, Denmark, Estonia, Finland, France, Greece, Iceland, Montenegro, Norway, Romania, Serbia, Spain (Andalusia), Spain (Aragon), Spain (Asturias), Spain (Basque country), Spain (Canary Islands), Spain (Cantabria), Spain (Castile and León), Spain (Castile-La Mancha), Spain (Catalonia), Spain (Community of Madrid), Spain (Extremadura), Spain (Galicia), Spain (La Rioja), Spain (Murcia), Spain (Navarre), Spain (Valencian region), Sweden, Switzerland, the Netherlands, United Kingdom (England/Northern Ireland/Wales), and United Kingdom (Scotland).

Countries or regions providing aggregated data to the ERA Registry

Albania, Belarus, Croatia, Cyprus, Czech Republic, Hungary, Israel, Italy, Kosovo, Latvia, Lithuania, North Macedonia, Poland, Portugal, Slovakia, Spain, Tunisia (Sfax region), Turkey, and Ukraine.

Countries part of the European Union (EU28) population as of 1 July 2013 (used as a reference population)

Austria, Belgium, Bulgaria, Croatia, Cyprus, Czech Republic, Denmark, Estonia, Finland, France, Germany, Greece, Hungary, Ireland, Italy, Latvia, Lithuania, Luxembourg, Malta, the Netherlands, Poland, Portugal, Romania, Slovakia, Slovenia, Spain, Sweden, and United Kingdom.

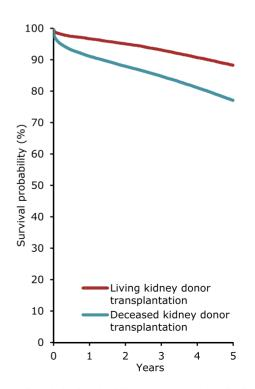


Figure 22: Graft survival in first-time kidney transplant recipients by donor type (deceased or living) from day of transplant (cohort 2012–2016), unadjusted. This figure is based on data from registries providing individual patient data.

REFERENCES

- 1. Astley ME, Boenink R, Abd ElHafeez S et al. The ERA Registry Annual Report 2020: a summary. Clin Kidney J 2023;16:1330– 54. https://doi.org/10.1093/ckj/sfad087
- 2. Eurostat: www.ec.europa.eu/eurostat/data/database (28 August 2023, date last accessed).
- Boenink R, Astley ME, Huijben JA et al. The ERA Registry Annual Report 2019: summary and age comparisons. Clin Kidney J 2021;15:452–72. https://doi.org/10.1093/ckj/sfab273

Received: 26.10.2023; Editorial decision: 30.10.2023

[©] The Author(s) 2023. Published by Oxford University Press on behalf of the ERA. This is an Open Access article distributed under the terms of the Creative Commons Attribution-NonCommercial License (https://creativecommons.org/licenses/by-nc/4.0/), which permits non-commercial re-use, distribution, and reproduction in any medium, provided the original work is properly cited. For commercial re-use, please contact journals.permissions@oup.com