

Taxonomic Paper

# A new species of the genus *Sweltsa* Ricker, 1943 (Plecoptera, Chloroperlidae) from Guizhou Province, China

Abdur Rehman<sup>‡</sup>, Qing-Bo Huo<sup>‡</sup>, Yu-Zhou Du<sup>‡,§</sup>

\$ School of Horticulture and Plant Protection & Institute of Applied Entomology, Yangzhou University,
Yangzhou 225009, China
§ Joint International Research Laboratory of Agriculture and Agri-Product Safety, the Ministry of Education,

§ Joint International Research Laboratory of Agriculture and Agri-Product Safety, the Ministry of Education, Yangzhou University, Yangzhou 225009, China

Corresponding author: Yu-Zhou Du (yzdu@yzu.edu.cn)

Academic editor: Ben Price

Received: 12 Jan 2022 | Accepted: 04 Apr 2022 | Published: 15 Apr 2022

Citation: Rehman A, Huo Q-B, Du Y-Z (2022) A new species of the genus *Sweltsa* Ricker, 1943 (Plecoptera, Chloroperlidae) from Guizhou Province, China. Biodiversity Data Journal 10: e80433. https://doi.org/10.3897/BDJ.10.e80433

111103.1100.019/10.000110.000400

ZooBank: urn:lsid:zoobank.org:pub:D7788D87-0CE6-4811-A363-2BF129261FD9

# Abstract

# Background

*Sweltsa* is a genus of green stoneflies in the family Chloroperlidae and is distributed throughout the Nearctic and East Palaearctic Regions. As they are sensitive to pollutants, they are often used as an indicator species for determining the quality of water bodies. There are around 57 species of this genus worldwide and 11 of those have been identified from China.

# New information

A new species of the Alloperlini genus *Sweltsa* Ricker, 1943, *Sweltsa ligula* Rehman, Huo & Du sp. n. is described from Kuankuoshui National Natural Reserve, Suiyang County, Guizhou Province, southwest China. This is the first report of the family Chloroperlidae

© Rehman A et al. This is an open access article distributed under the terms of the Creative Commons Attribution License (CC BY 4.0), which permits unrestricted use, distribution, and reproduction in any medium, provided the original author and source are credited.

from Guizhou Province. Diagnosis, description of male, female and nymph, illustration of terminalia and similarities with closely-related species are provided and discussed.

# Keywords

China, Chloroperlidae, Guizhou Province, new species, Sweltsa ligula sp. n.

# Introduction

The family Chloroperlidae Okamoto, 1912, a member of the superfamily Perloidea, contains only two subfamilies: Chloroperlinae Okamoto, 1912 and Paraperlinae Ricker, 1943. In China, six genera of Chloroperlidae are presently recorded: *Alloperla* Banks, 1906, *Alaskaperla* Stewart & DeWalt 1991, *Haploperla* Navás, 1934, *Suwallia* Ricker, 1943, *Utaperla* Ricker, 1952 and *Sweltsa* Ricker, 1943 (Wu 1938, Nelson and Hanson 1968, Nelson and Hanson 1969, Zhiltzova and Zwick 1971, Wu 1973, Du 1999, Stark and Sivec 2009, Li and Wang 2011, Li et al. 2013, Li et al. 2014, Li et al. 2015a, Li et al. 2015b, Chen and Du 2016a, Chen and Du 2016b, Yang and Li 2018, Chen 2019, Li et al. 2021b,Shi et al. 2022, Rehman et al. 2022).

The genus *Sweltsa* Ricker, 1943 belongs to the tribe Alloperlini of subfamily Chloroperlinae, with 57 species known worldwide (Teslenko and Zhiltzova 2009, Li et al. 2021a, DeWalt et al. 2022). *Sweltsa* was proposed by Ricker (1943) as a subgenus of *Alloperla* and given generic status by Illies (1966). Presently, 11 species of this genus are known from China (Wu 1938, De Figueroa and Fochetti 2002, Li et al. 2014, Li et al. 2017, Chen and Du 2017, Dong et al. 2018, Mo et al. 2020, Li et al. 2021a). This study represents the first record of the family Chloroperlidae from Guizhou Province, China. Guizhou is rich in species diversity and lies in southwest China, borders the autonomous region of Guangxi to the south, Yunnan to the west, Sichuan to the northwest, the Municipality of Chongqing to the north and Hunan to the east. In this paper, the detailed descriptions, illustrations of male, female and nymph of the new species are provided and discussed.

# Materials and methods

The specimens were collected by aerial net or by hand and preserved in 75% ethanol. Terminalia were examined and illustrated by KEYENCE VHX-5000 and the final images were prepared using Adobe Photoshop CS6. The specimens were placed in the Insect Collection of Yangzhou University (ICYZU), Jiangsu Province, China. The morphological terminology of Surdick (1985), Stark and Sivec (2009) and Li et al. (2021a) were followed.

# Taxon treatment

## Sweltsa ligula Rehman, Huo & Du, sp. n.

ZooBank 95A4A52C-B1A5-44A7-BB3C-3D98BEC3BA07

## Nomenclature

Sweltsa Ricker, 1943

Type species: Sweltsa oregonensis Frison, 1935

#### Materials

#### Holotype:

a. scientificName: Sweltsa ligula; kingdom: Animalia; phylum: Arthropoda; class: Insecta; order: Plecoptera; family: Chloroperlidae; taxonRank: Species; genus: Sweltsa; specificEpithet: ligula; continent: Asia; country: China; countryCode: CN; stateProvince: Guizhou; county: Suiyang County; locality: Kuankuoshui National Natural Reserve; verbatimElevation: 1435; verbatimLatitude: 28°13.205'N; verbatimLongitude: 107°9.95'E,; year: 2019; month: 5; day: 5; individualID: Insect collection of Yangzhou University (ICYZU), Jiangsu Province, China; individualCount: 1; sex: 1 males; lifeStage: Adult; recordedBy: Du Yu-Zhou, Huo Qing-Bo; Yuan Jia-wen; identifiedBy: Rehman, Huo, Du; language: en; basisOfRecord: PreservedSpecimen.

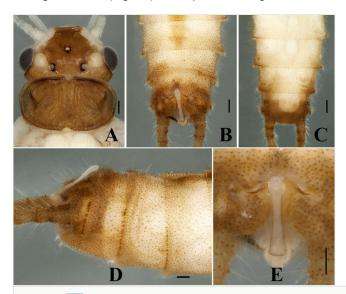
#### Paratype:

a. scientificName: Sweltsa ligula; kingdom: Animalia; phylum: Arthropoda; class: Insecta; order: Plecoptera; family: Chloroperlidae; taxonRank: Species; genus: Sweltsa; specificEpithet: ligula; continent: Asia; country: China; countryCode: CN; stateProvince: Guizhou; county: Suiyang County; locality: Kuankuoshui National Natural Reserve; verbatimElevation: 1435; verbatimLatitude: 28°13.205'N; verbatimLongitude: 107°9.95'E,; year: 2019; month: 5; day: 5; individualID: Insect collection of Yangzhou University (ICYZU), Jiangsu Province, China; individualCount: 7; sex: 1 males, 2 femles; lifeStage: 3 adults, 4 nymphs; recordedBy: Du Yu-Zhou, Huo Qing-Bo; Yuan Jia-wen; identifiedBy: Rehman, Huo, Du; language: en; basisOfRecord: PreservedSpecimen.

## Description

**Adult habitus.** Triocellate. General colour greenish in the field, but becoming pale brown in ethanol. The head is also black in the field, but changes to brown in ethanol. Head with rounded pale yellow spot between compound eye and lateral ocellus, frons dark brown from epicranial suture to clypeus and with broad pale areas along lateral margins adjacent to antennal bases. Compound eyes dark greyish, ocelli greyish, anterior ocellus paler with dark black margins; antennae and palpi pale. The pronotum disc is completely brown, bearing symmetrical rugosities, margin dark brown (Fig. 1A); mesonotae and metanotae brown with U-shaped marking, margin dark. Wings hyaline, forewing Rs branched, the anal field of hind-wing small and folded with three veins, legs pale. Abdominal terga 1–7 dorsally with brown median stripe of trapezoidal spots

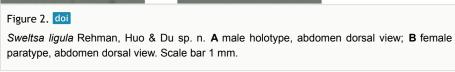
and tergum 8 with small rounded spot anteromedially, lateral dark patches also present on segments 1–4 (Fig. 2A). Cerci pale with long setae.



# Figure 1. doi

*Sweltsa ligula* Rehman, Huo & Du sp. n. male holotype. **A** head and pronotum dorsal view; **B** terminalia dorsal view; **C** terminalia ventral view; **D** terminalia lateral view; **E** epiproct. Scale bar 0.1 mm.





**Male:** Body length 8.5–9.5 mm (n = 3); forewing length 7.0–7.5 mm, hind-wing length 6.2–6.8 mm. Tergum 9 sclerotised, posteriorly strongly sclerotised bearing long brown hairs, dorsally without any ridge and stripe. Tergum 10 divided medially; the medial portion enlarged, forming a shield-like structure with a dark brown basal anchor (Fig. 1 B–D). Epiproct long and spoon-shaped, parallel-sided for most of its length, but constricted medially, broad from the basal portion, dorsolaterally sclerotised, apically rounded and apex forming spoon-bowl shape in dorsal view (Figs 1, 3A); in lateral aspect, the epiproct is thin and parallel for its most part, apically wide and slightly curved at the apex (Figs 1, 3B). Aedeagus is completely membranous, triangular in shape. The dorsal and dorsolateral lobes are slightly rounded in shape, basal portion bulbous. The posterior portion of the aedeagus bears a pair of finger-like apical lobes, each covered with numerous long hairs (Fig. 4).

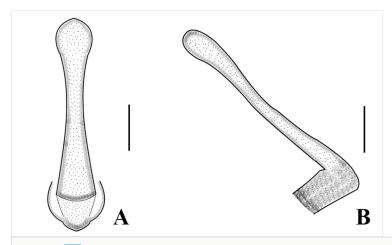


Figure 3. doi

*Sweltsa ligula* Rehman, Huo & Du sp. n. male holotype. **A** epiproct dorsal view; **B** epiproct lateral view. Scale bar 0.1 mm.

**Female:** Body length 9.5–10 mm (n = 3); forewing length 8.0–8.5 mm, hind-wing length 7.0–7.5 mm. Habitus is generally similar to the male. Head and pronotum are darker than the males. Abdominal tergum 1–4 dorsally with median stripe of brown trapezoidal spots and terga 5–7 with median stripe of oval shape (Fig. 2B). Sternum 8 bears a triangular sclerotised subgenital plate, reaching near to the posterior margin of sternum 9; covered with tiny hairs. Posterior margin of the subgenital plate is with a large triangular posteromedial notch (Fig. 5A–B).

## Egg: Unknown

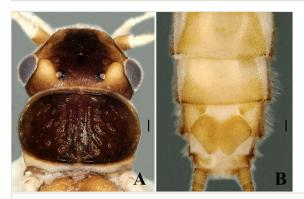
**Nymph:** Habitus (Fig. 6A–B). Body length 7.0–7.5 mm (n = 2). General body colour brown with an obscure pattern of darker brown. Head primarily brown, ocellar area and frons bear a rectangular darker pigmentation, except for pale areas near antennal bases and along anterior margin of frons covering clypeus; dark area of head consists of several oval spots, the two pale spots on the lateral sides of median ocellus and two

spots on frons above median ocellus, occiput mostly pale. Compound eyes dark, ocelli greyish, anterior ocellus paler with dark black margin. Pronotum disc dark brown with darker submarginal bands along posterior and anterior margins; the lateral margins brown, disc without an obvious pattern (Fig. 7A). The pronotal setal fringes are well-developed, with two-thirds of anterior margin and complete along posterior margin. Mesonotae and metanotae with distinct U-shaped marking, basal bristle patch of mixed length setae; wing pad developed and margins with few bristles (Fig. 7B). The entire thoracic segments and abdomen are covered with pale brown hairs. Abdominal segments 7–9 covered with small and long bristles; lateral bristle is typical. Cerci pale brown (Fig. 7C). Cersal bristles are well-developed, apical segmented whorls; basal are segmented with shorter bristles, the apical segment with at least one or two dorsal bristles equal in length or slightly longer than the following segment (Fig. 7D). Leg pale, femora and tibia covered with sparse dorsal silky setae.




Figure 4. doi

*Sweltsa ligula* Rehman, Huo & Du sp. n. male paratype. **A** aedeagus dorsal view; **B** aedeagus ventral view. Scale bar 0.1 mm.



#### Figure 5. doi

*Sweltsa ligula* Rehman, Huo & Du sp. n. female paratype. **A** head and pronotum; **B** terminalia ventral view. Scale bar 0.1 mm.




# Figure 6. doi

*Sweltsa ligula* Rehman, Huo & Du sp. n. nymph. **A** dorsal view; **B** ventral view. Scale bar 1 mm.

## Diagnosis

This new species is characterised by the dark pigmentation of the head, pronotum and the shape of epiproct. Tergum 9 is sclerotised without any ridge and stripe. Epiproct is long and spoon-shaped, apically rounded in dorsal view; in lateral aspect, the epiproct is thin and parallel for its most part, apically wide and slightly curved at the apex.



# Figure 7. doi

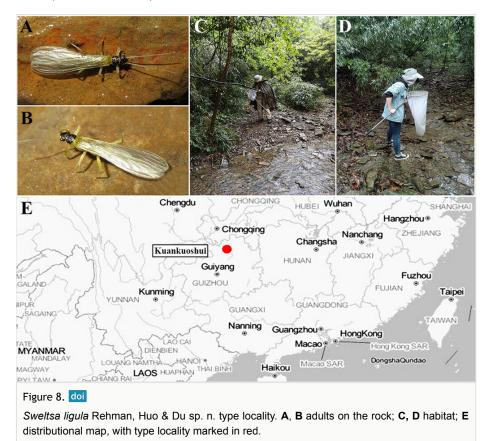
*Sweltsa ligula* Rehman, Huo & Du sp. n. nymph. **A** head and pronotum; **B** thorax and wingpads; **C** terminalia dorsal view; **D** cerci dorsal view. Scale bar 0.1 mm.

# Etymology

The name of the new species refers to the shape of the epiproct that is spoon-shaped. The Latin *"ligula"* means spoon shape.

# Distribution

China (Guizhou Province).



# Taxon discussion

The new species is very similar to *Sweltsa colorata* Zhiltzova & Levanidova, 1978 in Teslenko and Zhiltzova (2009). The new species can be distinguished from *S. colorata* by the head, pronotum pigmentation and the shape of the epiproct. The head and pronotum disc of the new species are highly sclerotised and darker than *S. colorata* (Fig. 1A). The abdominal tergum stripe of *S. colorata* is similar to the new species. The epiproct of the new species is broad with a spoon-bowl-shaped apex in dorsal view (Fig. 3A–B), while the epiproct of *S. colorata* has a pointed apex and is more slender than the new species (see figs. 505 and 506 in Teslenko and Zhiltzova 2009). In the

lateral aspect, the epiproct of the new species is slender and parallel for its most part, apically wide and slightly curved, which easily distinguished the new species. The female of the new species is different from the female of *S. colorata*. The female subgenital plate of the new species posteriorly has a medial notch, while the female of *S. colorata* is without any prominent notch, characteristics which easily differentiate these two females. The nymph lives on the surface of the stream near the waterfall (stream width is 2–3 m and the water depth is no more than 30 cm). The adults often emerged under the wide rocks (Fig. 8A–B) and stayed on the surrounding trees, especially in bamboo (Fig. 8C–D).

# Acknowledgements

This study is supported by the National Natural Science Foundation of China (Nos. 32170459; 31872266; 31071958). Moreover, we express our heartfelt thanks to reviewers for providing comments that significantly improved the manuscript.

# References

- Chen ZT, Du YZ (2015) A new species of *Suwallia* (Plecoptera: Chloroperlidae) from China. Zootaxa 4018 (2): 297-300. <u>https://doi.org/10.11646/zootaxa.4018.2.9</u>
- Chen ZT, Du YZ (2016a) A new species of *Haploperla* from China (Plecoptera, Chloroperlidae). ZooKeys 572: 1-6. <u>https://doi.org/10.3897/zookeys.572.6270</u>
- Chen ZT, Du YZ (2016b) Two new species of *Haploperla* (Plecoptera: Chloroperlidae) from China. Zootaxa 4196 (3): 415-422. <u>https://doi.org/10.11646/zootaxa.4196.3.5</u>
- Chen ZT, Du YZ (2017) A new species of *Sweltsa* (Plecoptera: Chloroperlidae) from China, with a key to the Sweltsa males of China. Zootaxa 4337 (2): 291-293. <u>https:// doi.org/10.11646/zootaxa.4337.2.8</u>
- Chen ZT (2019) Review of the genus *Suwallia* (Plecoptera: Chloroperlidae) from China with description of Suwallia jihuae sp. nov. from Sichuan Province. Zootaxa 4603 (3): 583-588. <a href="https://doi.org/10.11646/zootaxa.4603.3.11">https://doi.org/10.11646/zootaxa.4603.3.11</a>
- De Figueroa JMT, Fochetti R (2002) Sweltsa yunnan, sp. nov., a new stonefly from China (Plecoptera: Chloroperlidae). Oriental Insects 36 (1): 93-95. <u>https://doi.org/</u> <u>10.1080/00305316.2002.10417327</u>
- DeWalt RE, Maehr MD, Hopkins H, Neu-Becker U, Stueber G (2022) Plecoptera Species File. Version 5 (0/5.0). URL: <u>Available from: http://Plecoptera.SpeciesFile.org</u>
- Dong WB, Cui JX, Li WH (2018) A new species of *Sweltsa* (Plecoptera: Chloroperlidae) from Sichuan Province of southwestern China. Zootaxa 4418 (4): 388-392. <u>https://doi.org/10.11646/zootaxa.4418.4.5</u>
- Du YZ (1999) A taxonomic study on Plecoptera from China. Zhejiang University, Hangzhou, 324 pp.
- Illies J (1966) Katalog der rezenten Plecoptera. Das Tierreich 82: 631.
- Li WH, Wang RF (2011) A new species of *Alloperla* (Plecoptera: Chloroperlidae) from China. Zootaxa 3040 (1): 29-33. <u>https://doi.org/10.11646/zootaxa.3040.1.4</u>

- Li WH, Yao G, Qin XF (2013) Haploperla choui sp. n. (Plecoptera: Chloroperlidae), a remarkable new stonefly from Qinling Mountains of China. Zootaxa (4)550-556. <u>https:// doi.org/10.11646/zootaxa.3640.4.3</u>
- Li WH, Yang J, Yao G (2014) Review of the genus *Sweltsa* (Plecoptera: Chloroperlidae) in China. Journal of Insect Science 14 (1): 286. <u>https://doi.org/10.1093/jisesa/ieu148</u>
- Li WH, Murányi D, Shi L (2015a) The first record of genus Suwallia Ricker, 1943 (Plecoptera: Chloroperlidae) from China. Illiesia 11 (03): 23-28. URL: <u>http://illiesia.speciesfile.org/papers/Illiesia11-03</u>
- Li WH, Murányi D, Shi L (2015b) New species records of *Suwallia* Ricker, 1943 (Plecoptera: Chloroperlidae) from China, with description of the nymph of *S. decolorata* Zhiltzova & Levanidova, 1978. Zootaxa 3994 (4): 556-564. <u>https://doi.org/10.11646/</u> zootaxa.3994.4.4
- Li WH, Pan ZH, Liu RJ (2017) Description of *Sweltsa tibetensis* sp. n. (Plecoptera: Chloroperlidae) from Tibet Autonomous Region of China. Zootaxa (3)378-384. <u>https://doi.org/10.11646/zootaxa.4365.3.6</u>
- Li WL, Wang YY, Li WH, Li MY (2021a) Two new species of Sweltsa (Plecoptera: Chloroperlidae) from China. Zootaxa 5057 (1): 145-150. <u>https://doi.org/10.11646/ zootaxa.5057.1.10</u>
- Li WL, Wang YY, Wang Y, Li WH (2021b) A new species of *Suwallia* Ricker, 1943 from Japan, and the identity of *Alloperla teleckojensis* Šámal, 1939 (Plecoptera: Chloroperlidae). Zootaxa 5040 (4): 575-581. <u>https://doi.org/10.11646/zootaxa.5040.4.7</u>
- Mo RR, Ye JP, Wang GQ, Li WH (2020) The first record of the family Chloroperlidae (Plecoptera) from the Guangxi Zhuang Autonomous Region of southern China, with description of a new species of *Sweltsa* Ricker, 1943. Zootaxa 4853 (2): 275-282. https://doi.org/10.11646/zootaxa.4853.2.8
- Nelson CH, Hanson JF (1968) Two new species of *Alloperla* (Plecoptera: Chloroperlidae) from China. Journal of the Kansas Entomological Society 41: 425-428.
- Nelson CH, Hanson JF (1969) Genus Utaperla (Plecoptera-Chloroperlidae). Pan-Pacific Entomologist 45 (1): 26.
- Rehman A, Huo QB, Du YZ, et al. (2022) A new species of *Suwallia* Ricker, 1943 (Plecoptera, Chloroperlidae) from southwestern China, with an updated key to male *Suwallia* species. ZooKeys 1089: 169-180. <u>https://doi.org/10.3897/zookeys.1089.72485</u>
- Ricker WE (1943) Stoneflies of southwest British Columbia. 12. Indiana University Publications.
- Shi WJ, Wang HL, Li WH, et al. (2022) A new species and three new records of Chloroperlidae (Plecoptera) from northeastern China. Zootaxa 5093 (5): 584-592. <u>https://doi.org/10.11646/zootaxa.5093.5.7</u>
- Stark BP, Sivec I (2009) *Sweltsa wui* and *Haploperla valentinae* (Plecoptera: Chloroperlidae), two new stoneflies from Sichuan Province, China. Illiesia 5: 156-163.
- Surdick RF (1985) Nearctic genera of Chloroperlinae (Plecoptera: Chloroperlidae). Illinois Biological Monographs 54. University of Illinois Press, Urbana and Chicago, Illinois, 146 pp.
- Teslenko VA, Zhiltzova LA (2009) Key to the stoneflies (Insecta, Plecoptera) of Russia and adjacent countries. Imagines and nymphs. Dalnauka Vladivostok. Dalnauka Vladivostok382 pp.
- Wu CF (1938) *Plecopterorum sinensium*: A monograph of the stoneflies of China (Order Plecoptera). Yenching University, 225 pp.

- Wu CF (1973) New species of Chinese stoneflies (Order Plecoptera). Acta Entomologica Sinica 16: 97-118.
- Yang D, Li WH (2018) Insecta (III), Plecoptera. In: Chen Y (Ed.) Species Catalogue of China. 2. Science Press, Beijing, 71 pp.
- Zhiltzova LA, Zwick P (1971) Notes on Asiatic Chloroperlidae (Plecoptera), with descriptions of new species. Entomologisk Tidskrift 92: 183-97.