



Article

Genome Based Meta-QTL Analysis of Grain Weight in Tetraploid Wheat Identifies Rare Alleles of *GRF4* Associated with Larger Grains

Raz Avni ¹, Leah Oren ^{1,2}, Gai Shabtay ¹, Siwar Assili ^{2,3}, Curtis Pozniak ⁴, Iago Hale ⁵, Roi Ben-David ³, Zvi Peleg ² and Assaf Distelfeld ^{1,*}

- School of Plant Sciences and Food Security, Tel Aviv University, Tel Aviv 6997801, Israel; razavni@post.tau.ac.il (R.A.); leahoren1988@gmail.com (L.O.); gaishabtay@yahoo.com (G.S.)
- The Robert H. Smith Faculty of Agriculture, Food and Environment, The Hebrew University of Jerusalem, Rehovot 7610001, Israel; siwar.assili@mail.huji.ac.il (S.A.); zvi.peleg@mail.huji.ac.il (Z.P.)
- The Institute of Plant Sciences, Agriculture Research Organization (ARO)—Volcani, Rishon LeZion 7505101, Israel; roib@volcani.agri.gov.il
- University of Saskatchewan, Saskatoon, SK S7N 5A8, Canada; curtis.pozniak@usask.ca
- Department of Agriculture, Nutrition, and Food Systems, University of New Hampshire, Durham, NH 03824, USA; Iago.Hale@unh.edu
- * Correspondence to: adistel@tauex.tau.ac.il; Tel.: +972-(0)3-6405765

Received: 1 November 2018; Accepted: 11 December 2018; Published: 17 December 2018



Abstract: The domestication and subsequent genetic improvement of wheat led to the development of large-seeded cultivated wheat species relative to their smaller-seeded wild progenitors. While increased grain weight (GW) continues to be an important goal of many wheat breeding programs, few genes underlying this trait have been identified despite an abundance of studies reporting quantitative trait loci (QTL) for GW. Here we perform a QTL analysis for GW using a population of recombinant inbred lines (RILs) derived from the cross between wild emmer wheat accession 'Zavitan' and durum wheat variety 'Svevo'. Identified QTLs in this population were anchored to the recent Zavitan reference genome, along with previously published QTLs for GW in tetraploid wheat. This genome-based, meta-QTL analysis enabled the identification of a locus on chromosome 6A whose introgression from wild wheat positively affects GW. The locus was validated using an introgression line carrying the 6A GW QTL region from Zavitan in a Svevo background, resulting in >8% increase in GW compared to Svevo. Using the reference sequence for the 6A QTL region, we identified a wheat ortholog to OsGRF4, a rice gene previously associated with GW. The coding sequence of this gene (TtGRF4-A) contains four single nucleotide polymorphisms (SNPs) between Zavitan and Svevo, one of which reveals the Zavitan allele to be rare in a core collection of wild emmer and completely absent from the domesticated emmer genepool. Similarly, another wild emmer accession (G18-16) was found to carry a rare allele of TtGRF4-A that also positively affects GW and is characterized by a unique SNP absent from the entire core collection. These results exemplify the rich genetic diversity of wild wheat, posit *TtGRF4-A* as a candidate gene underlying the 6A GW QTL, and suggest that the natural Zavitan and G18-16 alleles of TtGRF4-A have potential to increase wheat yields in breeding programs.

Keywords: Quantitative trait loci; wild emmer wheat; GRF4; meta-QTL; grain weight; thousand kernel weight; Single nucleotide polymorphism

Genes 2018, 9, 636 2 of 13

1. Introduction

Grain weight (GW) is an essential component of wheat yield, together with the number of grains per spike and the number of spikes per plant (i.e., fertile tillers) [1]. GW is considered to be a stable yield component, with relatively high heritability despite being determined by a number of interrelated factors, including grain size (length, width, and area), shape, and density [2]. The genetic diversity in GW among domesticated wheats (Triticum turgidum ssp. durum and Triticum aestivum) is relatively small compared to the diversity among progenitor wild emmer wheats (*T. turgidum* ssp. *dicoccoides*) due to the genetic bottleneck associated with domestication and subsequent evolution under domestication [2–4]. Wild emmer wheat (WEW, genome BBAA), domesticated more than 10,000 years ago, still grows naturally today in southeastern Turkey (eastern population) and in the southern Levant (western population) [5]. The western population is further divided into two subpopulations, designated Horanum and Judaicum, which differ greatly in their morphological characteristics [6]. Individuals in the *Judaicum* subpopulation exhibit taller, upright phenotypes with wider spikes, larger grains, and generally higher fertility than that observed within the *Horanum* subpopulation. The wide phenotypic variation among the WEW genepool presents an opportunity to discover novel genes and alleles relevant for wheat improvement. Even though WEW has long been recognized as an important resource for wheat improvement [7], few studies have identified the possible contribution of either WEW or domesticated emmer wheat (DEW, genome BBAA, T. turgidum ssp. dicoccum Schrank) to the yield potential of modern durum cultivars [8–11].

Grain Weight is a highly polygenic trait, and associated quantitative trait loci (QTLs) have been located on all 14 chromosomes of tetraploid wheat; however, only a few genes have been characterized [12,13]. The situation is far better in rice, where there are close to 20 known genes involved in grain size and yield regulation [14–16]. These genes influence rice yield in several ways, including via the number of panicles per plant (similar to number of spikes in wheat), the number of grains per panicle (similar to number of grains per spike in wheat), and GW. One example is *GRF-Interacting Factor 1 (GIF1)*, a gene that encodes a cell wall invertase such that *gif1* mutants produce seed with lower GW due to loosely packed starch granules that reduce grain density [17]. Duan et al., (2016) [18] further showed that *GIF1* interacts with *Growth-Regulating Factor 4 (GRF4)* and that overexpression of *GIF1* increases both the size and weight of grains. Further, rice genotypes with a 2 bp mutation in the *GRF4* target site of miR396 produced larger grains [18–20].

The objective of the current study is to identify genetic factors from WEW with the potential to contribute to increased GW in domesticated wheat. To accomplish this, we conducted field experiments with a durum wheat \times wild emmer Recombinant Inbred Line (RIL) population across multiple environmental conditions, performed QTL analysis, and combined the results with a reference-based meta-QTL analysis of publicly available data. The genome data was further used to associate known GW genes in rice with the results of the meta-QTL analysis, ultimately enabling the identification of rare WEW alleles located under a major meta-QTL on chromosome 6A with a positive effect on GW.

2. Materials and Methods

2.1. Tetraploid Wheat Mapping Populations

A segregating population of 137 F_7 Recombinant Inbred Lines (RILs) developed via single-seed decent from a cross between elite durum wheat cv. 'Svevo' (Sv, hereafter) and WEW accession 'Zavitan' (Zv, hereafter) was used for QTL mapping, along with a previously developed high-density genetic map [21].

For the meta-QTL analysis we used thousand kernel weight (TKW) data from the following published studies: 1. Peng et al., 2003: A segregating population of 150 F2 genotypes developed from a cross between a durum cultivar, 'Langdon' and WEW accession 'Hermon H52' [22]. 2. Elouafi and Nachit 2004: A population of 114 BC1F8 backcrossed RILs was developed from a cross between durum cultivar 'Omrabi 5' and WEW accession 'T. dicoccoides 600545' [9]. 3. Peleg et al., 2011:

Genes **2018**, 9, 636 3 of 13

A population of 152 F6 RILs was developed from a cross between a durum wheat cultivar 'Langdon' and WEW accession 'G18-16' [8]. 4. Thanh et al., 2013: A population of 144 F2 genotypes was developed from a cross between a domesticated emmer (*T. turgidum* ssp. *dicoccum*) 'DCM1001' and WEW accession 'DCC63' [11]. 5. Faris et al., 2014: A population of 200 F8 RILs was developed from a cross between a durum wheat cultivar 'Ben' (PI 596557) and domesticated emmer accession 'PI 41025' [23]. 6. Russo et al., 2014: A population of 136 F5 RILs was developed from a cross between a durum wheat cultivar 'Simeto' and domesticated emmer 'Molise Colli' [24]. 7. Tzarfati et al., 2014 [25]: Same population as [8]. 8. Golan et al., 2015: A population of 94 homozygous recombinant inbred substitution lines (RISL) was developed from a cross between a durum wheat cultivar 'Langdon' and the substitution line 'DIC-2A'. The substitution line 'DIC-2A' contained the 2A chromosome from WEW accession 'Israel-A' [4].

2.2. Growing Conditions and Experimental Design

The Sv \times Zv RILs were characterized for GW under field conditions in four environments (experiments) in Israel. Two experiments were conducted in 2014 at Rehovot (2014R) and in 2015 in Atlit (2015A). The 2014R and 2015A experiments were designed as randomized complete block design (RCBD) with five replications and experimental units consisting of 10 plants. Weekly irrigation was applied unless rains were constant. Slow release fertilizer 50 kg/ha was applied upon sowing. In Atlit the soil is brown (composed of 18.7%; sand, 22.6%; silt, 57.0%; clay and organic matter, 1.7%) while in Rehovot the soil is a brown-red, degrading sandy loam (Rhodoxeralf) composed of 76% sand, 8% silt, and 16% clay. An additional experiment was conducted at Rehovot in 2016 (2016R) using the RIL population. This experiment was designed as RCBD split-plot with three replications, with blocks consisting of two main plots (irrigation regimes: dry (350 mm) or wet (750 mm)), each containing 137 sub-plots with five plants. All experiments included 137 RILs and the two parental lines Svevo and Zavitan.

In all experiments, three to six spikes were randomly selected from each experimental unit (genotype \times replication) and used for GW characterization (TKW). In 2014R and 2015A, the parental lines (Sv and Zv) were further evaluated for other grain characters (length, width, and area) using a Qualmaster Computer Vision device (VIBE Technologies, Tel Aviv, Israel).

2.3. QTL Analysis

QTL analysis was performed as described previously in [10], using the MultiQTL software (v 1.0). Significance of detected QTLs was assessed using a permutation test, followed by a genotype \times environment interaction analysis (ANOVA). Quantitative trait loci were plotted against the Zavitan genome using Circos [26].

2.4. Genome-Based Meta- Quantitative Trait Loci Analysis

The meta-QTL analysis integrated TKW QTL mapping results from both the current study and eight previously published studies, including: five durum \times WEW populations [4,8,9,22,25], two DEW \times durum populations [23,24], and one DEW \times WEW population [11]. To facilitate the identification of common QTLs, the peak markers for all detected QTLs were anchored to the Zv reference genome [27] using BLAST. Best alignments were chosen on the basis of percent identity, e-value, and agreement with genetic linkage maps for each study.

2.5. Identification of Wheat Orthologs to Yield-Related Genes in Rice

We searched the published literature for characterized yield-related genes in rice (*Oryza* sp.) and aligned their sequences to the Zv genome using BLAST. Best hits were chosen on the basis of percent identity, *e*-value and were cross-referenced to the WEW (Zv) annotation, WEW orthologs identified, and their genomic locations on the WEW genome determined.

Genes **2018**, 9, 636 4 of 13

2.6. GRF4-A Single Nucleotide Polymorphism Marker Development

Zavitan and Svevo *GRF4-A* sequences were obtained from relevant databases, namely http://www.interomics.eu/durum-wheat-genome. The genomic *GRF4-A* sequences of durum wheat 'Langdon' and wild emmer accession 'G18-16' were obtained using the following three primer pairs that collectively targeted the full coding sequence: (1) Exons 1 and 2: 5'-CCTCGCTACTACCCCTAGCTG-3' and 5'-GCGGTGATGATGAAGGAAG-3'; (2) Exon 3: 5'-GATCGGTTTTGTTGGCTTTTG-3' and 5'-CTACTGTGCGGCATGGAGAG-3'; and Exon 4: 5'-AACTTTCGGTCTTTGACATGAA-3' and 5'-GGCCTAGTTTTCACCCAGTG-3'.

Exon 1 single nucleotide polymorphism (SNP) marker—GRF4-A sequence data with Sv-Zv SNP information confined by brackets were uploaded to the rhAmp® Genotyping Design Tool (IDT; https://eu.idtdna.com/site/order/designtool/index/GENOTYPING_PREDESIGN), resulting in the following assay (catalog number CD.GT.CNST8331.1): 'Allele Specific Primer1-CTCCCCTTCTGCCGT', 'Allele Specific Primer2-CTCCCCTTCTGCCGC', and 'Locus Specific Primer-GCACAAGAACACGCACCGAA' (bold letter indicates SNP). We performed PCR on a PikoReal machine (Thermo Fisher Scientific, Waltham, MA, USA) according to the IDT user guide (https://www.idtdna.com/pages/support/guides-and-protocols).

Exon 3 SNP marker—PCR amplicons of exon 3 were digested with one unit of the restriction enzyme MnII. The G18-16 allele has 10 MnII restriction sites while Zv carries 11. This polymorphism, visualized with an Advanced Analytical Fragment Analyser (Ankeny, Iowa, US), resulted in a fragment of 126 bp (G18-16) versus one of 102 bp (Zv).

2.7. Development and Evaluation of Introgression Line IL-21.1

RIL-21 from the Sv \times Zv population was backcrossed to Sv three times and genotyped for the presence of the *GRF4-A* allele from Zv (designated *GRF4-Az*) using the specific marker. Then, the progeny was self-pollinated for 5 generations and a single homozygous BC₃F₅ *GRF4-Az* introgression line (IL) was genotyped with the wheat 90K iSelect SNP genotyping assay [28]. This genotype IL, designated IL-21.1, was characterized for TKW under field conditions in 2018 at Rehovot using five RCBD containing IL-21.1 and Svevo under similar conditions as 2016R experiment.

2.8. Allelic Variation Studies

The GRF4-A markers were used for diversity analysis on 34 WEW and 31 DEW accessions (Table S4).

3. Results

3.1. Phenotypic Characterization of Grain Parameters in Parental Lines

In the 2014R and 2015A experiments, the parental lines differed in every measured yield-related trait (Table 1). For example, Zv grains (10.2 mm and 9.8 mm long in 2014R and 2015A, respectively) were significantly longer (p < 0.001) than those of Sv (8.1 mm and 8.6 mm long for 2014R and 2015A, respectively). In terms of width, Zv grains were significantly narrower (p < 0.001) than those of Sv (2.8 mm and 2.4 mm vs. 3.2 mm and 3.7 mm) in 2014R and 2015A, respectively. Grain area was less consistent, with Zv grain area exceeding that of Sv in 2014R (23.3 mm² vs. 21.6 mm²) but being less in 2015A (17.8 mm² vs. 23.6 mm²). Most notably, TKW in Sv (61.8 g and 56.5 g) is much larger than that in Zv (45.8 g and 29.7 g) in both 2014R and 2015A, respectively. The overall variation between the two experiments can be attributed to the different environments in which the experiments were conducted (see Section 2.2).

Genes 2018, 9, 636 5 of 13

Table 1. Grain parameters of the parental lines Svevo (Sv) and Zavitan (Zv) measured in field experiments 2014R and 2015A (mean \pm SE).

Trait	Environment	Sv	Zv
Mean spike weight (g)	2014R 2015A	$\begin{array}{c} 3.9\pm0.1\\ 4.0\pm0.1\end{array}$	2.5 ± 0.1 1.6 ± 0.8
TKW (g)	2014R 2015A	61.9 ± 0.2 55.7 ± 0.1	45.8 ± 0.1 29.1 ± 0.1
Grain area (mm²)	2014R 2015A	$21.6 \pm 0.2 \\ 23.0 \pm 0.3$	23.3 ± 0.3 18.6 ± 0.4
Grain width (mm)	2014R 2015A	3.2 ± 0.03 3.7 ± 0.03	2.8 ± 0.0 2.5 ± 0.0
Grain length (mm)	2014R 2015A	8.1 ± 0.08 8.5 ± 0.05	10.2 ± 0.1 10.1 ± 0.1

TKW: thousand kernel weight.

3.2. QTL Analysis

The Sv \times Zv RIL population showed a normal distribution pattern for TKW across the four environments (2014R, 2015A, 2016R_wet and 2016R_dry; Figure S1). The mean TKW for each experiment ranged from 43.2 to 49.6 g, and QTL analysis for TKW over these four environments (collectively designated 'Avni 2018' study) revealed 22 significant QTLs across all chromosomes except 4A and 7B (Figure S2, Figure 1 and Table S1). We found eight QTLs in which Zv had contributed to the high TKW and 14 for Sv. The largest QTL (LOD = 10.85), located on chromosome 1B, was specific to the 2015A experiment. The 6A QTL, found in three experiments (2014R, 2016R_dry and 2016R_wet; Table S2), is located on the long arm of chromosome 6A (LOD between 3.5 and 4.4), with Zv contributing the high-TKW allele. Two additional QTLs where Zv contributed the high-TKW alleles were found on chromosomes 2A (only 2014R and 2016R_wet) and 7A (only 2016R_wet and 2016R_dry).

3.3. Meta-QTL Analysis

In the meta-QTL analysis, we included the results of the QTL analysis described above (Sv \times Zv RIL population), along with those of eight other previously published studies [4,8,9,11,22–25]. Across these nine independent studies, mean TKW ranged between 10–48 g among wild emmer parents and 30–74 g among domesticated parents (including DEW), while population means ranged from 29.9–58.9 g (Table S3).

To facilitate the identification of overlapping QTLs across studies, we anchored the peak marker of each TKW QTL to the WEW genome via BLAST. This process was successful in most cases, except where marker sequences were absent from public databases (e.g., wPt-9555 and gwm263 from [8]; MctcEagg84 and gwm144 from [9] or where multiple BLAST hits indicated that the peak marker could not be uniquely placed in the genome (e.g., MctcEaag350 and gwm582 from [9]; and gwm403 from [22]). In the end, no common meta-QTL was found across all studies; however, there were meta-QTLs shared by two or more studies on all but chromosome 7B. Meta-QTLs for which the wild parent contributed the high-TKW allele were found on all chromosomes except 7B, while those for which the domesticated parent contributed the high-TKW allele were found on all chromosomes except 4A, 7A, and 7B (Figure 1).

Genes 2018, 9, 636 6 of 13

The meta-QTL on chromosome 6A (designated *mQTL-GW-6A*) was selected for follow-up because it showed consistent contribution of higher TKW from WEW in two studies—the current study and that of Peleg et al., 2011 [8]. Such a result suggests that this region may contain genetic diversity with breeding potential that is currently absent from the domesticated tetraploid wheat genepool.

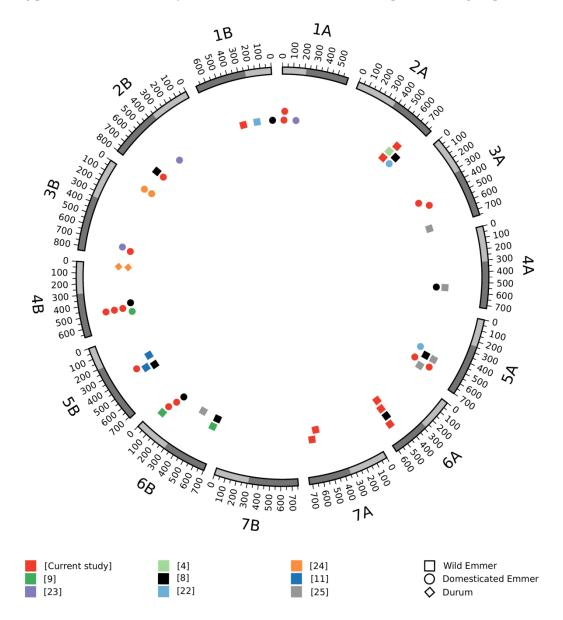


Figure 1. Meta-analysis of TKW quantitative trait loci (QTLs) from nine independent studies, using the wild emmer wheat (WEW) genome assembly as an anchor. The outer circle represents the WEW genome and the colored shapes in the inner circle represent QTLs for TKW from each of the nine studies. The different shapes (square, circle, and diamond) represent the origin (WEW, domesticated emmer wheat (DEW), or durum) of the high-TKW allele.

Genes 2018, 9, 636 7 of 13

3.4. Validation of mQTL-GW-6A Using $Sv \times Zv$ Introgression Lines

To investigate the effect of mQTL-GW-6A, we used one BC₃F₅ introgression line (IL-21.1) that carries most of Zv chromosome 6A (from 37–553 Mb), including the mQTL-GW-6A region (480–540 Mb). Otherwise, the background of IL-21.1 is mostly (>95%) Sv, with only small Zv introgressions (<40 Mb) on chromosomes 3B, 5B, and 6B. In the 2017R, both dry and wet environments IL-21.1 exhibited significantly higher mean TKW than Sv (dry: 66.0 g vs. 59.1 g, p = 0.03; wet: 68.1 g vs. 68.1 g, p = 0.05; Figure 2).

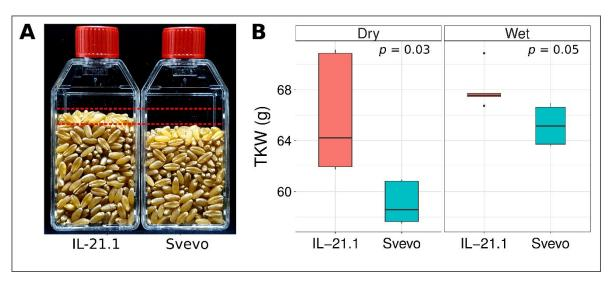


Figure 2. Comparison of TKW between durum parent Sv and IL-21.1 carrying the *mQTL-GW-6A* region. (**A**) Samples of 500 grains from the 2017R environment. (**B**) Boxplot showing quantile statistics for TKW from the 2017R two environments (e.g., dry and wet).

3.5. Wheat Orthologs to Yield-Related Genes in Rice

The extensive work in rice to identify yield-related genes can be leveraged to identify candidate wheat genes responsible for differences in TKW, including those underlying meta-QTLs like *mQTL-GW-6A*. To explore this possibility, the sequences of yield-related genes from rice were aligned to the WEW genome. In most cases (11 of 13 rice genes investigated; see Table 2), the wheat orthologs on both the A and B sub-genomes were positively identified. For some rice genes, such as *OsGRF4*, *OsGW5*, and *OsSRS3*, wheat paralogs (i.e., multiple copies within sub-genomes) were detected in addition to orthologs across sub-genomes (Table 2).

Through this analysis, we identified a candidate gene within the *mQTL-GW-6A* region of WEW homologous to rice *Growth-Regulating Factor 4* (*OsGRF4*; Duan 2016; Sun et al., 2016) [18,29] on rice chromosome 2. The two best hits in the WEW genome for *OsGRF4* were on chromosomes 6A (497,980,067–497,986,236 Mb; 73% identity) and 6B (517,412,655–517,414,135; 73% identity). These regions correspond to two WEW genes designated as *TRIDC6AG041360* (*GRF4-A*) and *TRIDC6BG048340* (*GRF4-B*).

Genes **2018**, 9, 636

Table 2. Summary of yield-related genes in rice and their WEW orthologs.

Rice Gene	Rice Gene Function	Source	Wheat Chr.	Wheat Alignment Start	Wheat Alignment End	Wheat Gene Function	WEW Gene ID
D11/DWARF11 Cytochrome P450 (CYP724B1) enzyme		Reviewed by [14]	2A	561795447	561798557	Cytochrome P450 superfamily protein	TRIDC2AG048380
	, , ,	2B	496938005	496941148	Cytochrome P450 superfamily protein	TRIDC2BG05084	
D2 Cytochrome P450 (CYP90D) enzyme		Reviewed by [14]	2A	4843464	5209969	Cytochrome P450 superfamily protein	TRIDC2AG00147
			2B	5686865	5987817	Cytochrome P450 superfamily protein	TRIDC2BG00137
D61 leucine-rich rep	BR insensitive (BRI)-like leucine-rich repeat (LRR) receptor kinase	Reviewed by [14]	3A	465976238	465979780	Leucine-rich receptor-like protein kinase family protein	TRIDC3AG03667
			3B	453931439	453935096	receptor-like protein kinase 2	TRIDC3BG04131
GIF1 Cell wall invertase	Cell wall invertase	Reviewed by [14]	2A	503854205	503855081	Beta-fructofuranosidase, insoluble isoenzyme 2 (Cell wall invertase 2)	TRIDC2AG04273
			2B	447195335	447196211	Beta-fructofuranosidase, insoluble isoenzyme 2 (Cell wall invertase 2)	TRIDC2BG04582
	Growth-Regulating Factor 4 (OsGRF4)	[18,29]	2A	680343644	680346735	Growth-regulating factor 3	TRIDC2AG06255
			2B	649416512	649417723	Growth-regulating factor 3	TRIDC2BG06689
			6A 6B	497985063 517412993	497985958 517416246	Growth-regulating factor 4 Growth-regulating factor 4	TRIDC6AG04136 TRIDC6BG04834
	Membrane protein with	Reviewed	ОВ	317412773	317 110210	Glowth-regulating factor 4	TRIDCODGO4034
	multiple domains	by [14]	4A	714924235	714925670	Grain length protein	TRIDC4AG06934
			7A	5283743	5283958	Grain length protein	TRIDC7AG00151
GS5 Serine carbox	Serine carboxypeptidase	Reviewed by [14]	3A	182355936	182359086	serine carboxypeptidase-like 33	TRIDC3AG02314
			3B	212372375	212373474	Carboxypeptidase Y homolog A	TRIDC3BG02696
GW2 RING-t	RING-type E3 ubiquitin ligase	Reviewed by [14]	6A	230789449	230809149	Protein SIP5 (*TaGW2)	TRIDC6AG02766
		,	6B	294434000	294448424	Protein SIP5	TRIDC6BG03382
GW5 Arginine-rich protein 144 amino acids	Arginine-rich protein of 144 amino acids	Reviewed by [14]	1A	142379896	142381359	IQ-domain 26	TRIDC1AG01764
		,	1B	185320338	185321816	IQ-domain 26	TRIDC1BG02152
			3A	69160021	69161092	IQ-domain 26	TRIDC3AG01328
			3B	111226601	111227636	IQ-domain 26	TRIDC3BG01774
GW8/SPL16 SQUAMOSA promoter-binding protein-like 16	promoter-binding	Reviewed by [14]	7A	251030195	251034936	undescribed protein	TRIDC7AG03377
			7B	230000953	230005263	Squamosa promoter-binding-like protein 16	TRIDC7BG02506
qGL3	Ser/Thr phosphatase of the protein phosphatase kelch-like (PPKL) family	Reviewed by [15]	5A	683802818	683803388	Bifunctional inhibitor/lipid-transfer protein/seed storage 2S albumin superfamily protein	TRIDC5AG07590
SRS3 Kines	Kinesin 13 protein	Reviewed by [14]	1A	131830406	131835083	Kinesin-related protein 6	TRIDC1AG01697
		,	1B	142745967	142751957	Kinesin-related protein 6	TRIDC1BG01796
			3A	274848912	274857469	Kinesin-related protein 6	TRIDC3AG02755
			3B	295258442	295261011	Kinesin-related protein 6	TRIDC3BG03243
DEP1 C	G protein γ subunit	[16]	5A	422466437	422469555	Guanine nucleotide-binding protein subunit gamma 3	TRIDC5AG03388

3.6. GRF4-A Polymorphisms

Results from two durum \times WEW mapping populations (Sv \times Zv and Langdon \times G18-16 [8]) implicate the mQTL-GW-6A locus, which includes GRF4-A, is associated with increased TKW. Sequence comparison of the GRF4-A 1,227-bp coding sequence in Zv and Sv revealed the existence of four SNPs, in positions 93, 342, 5610, and 5661 (Figure 3). The first SNP (#1) is synonymous, but the other three translate into three amino acid changes between Zv and Sv (#2 = P83S, #3 = R319G, and #4 = G336S). In comparison, WEW accession G18-16 carries a synonymous substitution of C to T in position 426 (#5)

Genes **2018**, 9, 636 9 of 13

from the start codon (Figure 3). The durum accessions (Sv and Langdon) carry identical sequences to one another.

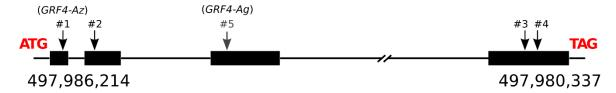


Figure 3. Schematic representation of the Zavitan *GRF4-A* gene (*GRF4-Az*). The black arrows indicate single nucleotide polymorphisms (SNPs) between Zavitan and Svevo while the gray arrow marks the unique SNP of WEW accession G18-16 (*GRF4-Ag*).

3.7. Allelic Diversity Study of GRF4-A

We genotyped a core collection of 29 wild and 27 domesticated tetraploid genotypes using a molecular marker based on the SNP #1 of *GRF4-A* (see Materials and Methods). The results of this screen showed that only two other WEW genotypes in the panel (WE-10 and WE-12, both from Israel; Table S4) carry the relatively rare Zv allele (#1; designated *GRF4-Az*) while all other accessions (both wild and domesticated) carry the Sv allele (Table S4). We have verified by sequencing that WE-10 and WE-12 carry SNP#2-4 typical for the *GRF4-Az* allele (Figure 3). Similarly, genotyping with a marker designed to detect the polymorphism in the third exon of G18-16 (#5; designated *GRF4-Ag*) showed that this allele is not present in any of the core collection genotypes, suggesting that the G18-16 *GRF4-A* allele is very rare.

4. Discussion

The average GW of domesticated wheat is significantly greater than that of its direct progenitor; moreover, the grain of domesticated wheat is usually wider and shorter while wild wheat has longer and narrower grains [2,4]. Because the genetic mechanisms underlying this selection process are not well understood, we initiated a genetic dissection of GW using a biparental durum \times WEW mapping population. Interestingly, our multi-site field studies of the Sv \times Zv population led to the identification of several RILs with greater TKW than parental durum line (Figure S1). Such transgressive segregation indicates the potential of WEW germplasm as a source of useful alleles for modern wheat breeding programs.

Our genetic dissection of TKW using the $Sv \times Zv$ mapping population identified 22 loci related to TKW (Figure 1). Eight of the QTLs had an increasing effect contributed by Zv and the rest by Sv. Of the 22 QTLs, eight were shared by more than one experiment and four were identified only in one experiment. Because our aim was to identify QTLs for which wild wheat may carry hitherto unexploited beneficial alleles, we used all available data from bi-parental tetraploid wheat populations having emmer wheat as one parental line and conducted a genome-based meta-QTL analysis (Figure 1). Until recently, meta-QTL studies relied on a consensus map constructed by either combining genetic linkage maps based on common markers via a homothetic projection process and solving conflicting markers locally [30,31] or by completely avoiding conflicting markers and instead analyzing all datasets as a single population. In the latter approach, the situation of conflicting markers is completed avoided by reducing the consensus-mapping problem to single-population ordering via construction of a synthetic distance matrix from all datasets [32,33]. In contrast to these linkage-based strategies, here we used the WEW reference genome to anchor the QTL markers to a common physical coordinate system via sequence alignment. This novel approach proved quite efficient, as we were able to find the unambiguous physical locations of most QTL markers. This strategy also allowed a straightforward comparison of results from all the QTL studies without the need for even one common marker between them. While the current study focused on TKW in wheat, the general scheme is valid for other traits. The meta-QTL analysis revealed more than 10 loci associated with higher TKW contributed by an

Genes 2018, 9, 636 10 of 13

emmer parent (Figure 1). Although all the meta-QTLs were shared by two or more studies, none were shared by all of them. It is possible that this result may be due to the nature of TKW in wheat. On one hand, TKW is a high heritable trait, relatively insensitive to environment [34]; but on the other hand, it is also multi-genic, multi-component trait [35], suggesting a high likelihood of different populations carrying different suites of relevant alleles.

For further investigation, we selected the meta-QTL on chromosome 6A that showed increased TKW conferred by the wild allele in two different populations. This locus, dubbed mQTL-GW-6A, spans a 60 Mb region (480-540 Mb) that includes 650 genes, of which 411 are high-confidence and 239 are low-confidence as defined by Avni et al., (2017) [27]. To validate the QTL result, we used an introgression line (IL-21.1) with a large region of chromosome 6A in the background of durum wheat cv. 'Svevo'. Field-based phenotyping of this IL-21.1 supported the hypothesis that *mQTL-GW-6A* not only influences TKW (Figure 2) but that WEW has specific potential as a source of useful alleles in wheat breeding programs aimed at increasing yield. Although the 6A introgression in question includes the known grain weight gene TaGW2-A ([36]; located at ~230 Mb on Zavitan genome), the meta-QTL on 6A does not overlap with TaGW2; thus, we suggest that the 6A meta-QTL is independent of the TaGW2 effect. Classically, the next step in genetic dissection of a QTL region would include saturation of the region with critical recombinant plants (Distelfeld et al., 2004) [37]. This strategy is also valid in the case of mQTL-GW-6A, where further validation using backcrossed IL-21.1 progeny is needed in order to clean the background from other wild introgressions and reduce the 6A introgression. Although this approach usually allows a thorough examination of the QTL effects, including the study of tradeoffs with other yield components and genotype-by-environment interactions, the process is time consuming, typically taking a few years to complete. As an alternative, we proceed in this case with a candidate gene approach using knowledge from the literature about yield-related genes.

Studies in rice have found many genes underlying the large natural variation observed in grain size and yield [14,38]. A comparison between our meta-QTLs and Cross-referencing known grain size genes from rice to our meta-QTLs (Table 2) revealed the presence of GRF4-A, a homolog of OsGRF4 [18], within the mQTL-GW-6A region. OsGRF4 is a highly expressed transcription factor in rice panicles involved in chromatin-remodeling. OsGRF4 expression is negatively regulated by OsmiR396, which cleaves the transcript at a specific target site. In certain rice varieties, however, there is a mutation at the cleavage site which results in higher expression of OsGRF4. Rice plants with the mutated site resistant to miR396 cleavage have larger and especially longer hulls and grains due to this higher expression of OsGRF4 [18]. To further associate GRF4-A with mQTL-GW-6A, we examined the allelic differences between Sv and Zv and identified four SNPs in the coding sequence. We developed a molecular marker for the first SNP (as a representation of the GRF4-Az haplotype) and conducted an allelic diversity analysis that revealed that only 4.5% of the probed genotypes (3 out of 64 wild and domesticated genotypes, Table S4) carry the Zv allele. Interestingly, these three genotypes that carry the GRF4-Az allele cluster together (See Figure 4 in [27]) in a branch associated with the Judaicum emmer subpopulation, consisting of Zv and five other WEW accessions collected from the southern Levant. The *Judaicum* subpopulation has previously been shown to possess a more robust grain phenotype than the more widespread *Huranum* subpopulations [5,39,40]. Therefore, we suggest that the polymorphisms in GRF4-A may be associated with the well-known differences in seed morphology between the two subpopulations.

In addition to the Sv \times Zv data, mQTL-GW-6A was also detected using data from a previously developed durum \times WEW RIL population (Langdon \times G18-16; [8]) which also found a TKW QTL on chromosome 6A contributed from WEW (G18-16) that was located in the same region as the three QTLs from our study (See Figure 1). We sequenced GRF4-A from the parental lines of that population and identified a SNP in the third exon. A molecular marker for this SNP showed that the wild G18-16 allele, GRF4-Ag, is quite rare, being entirely absent from our core collection (Table S4).

Genes 2018, 9, 636 11 of 13

5. Conclusions

In this study, the recent assembly of the wild emmer genome is shown to open new avenues for the genome-based genetic dissection of phenotypic variation. The existence of a high quality genome facilitates co-localization of QTLs from different studies and different organisms (e.g., rice); and combining a meta-QTL study with a well-annotated genome can quickly lead to the identification of candidate genes underlying traits of interest. *GRF4-A*, an ortholog of the yield related rice gene *OsGRF4*, was found to be associated with *mQTL-GW-6A*, a wheat meta-QTL with a positive effect on grain size originating from WEW. An allelic diversity study using the *GRF4-A* markers developed in the current study show that the wild Zv (*GRF4-Az*) and G18-16 (*GRF4-Ag*) alleles are both rare, a fact that exemplifies the rich genetic diversity in wheat wild relatives. The introgression of *GRF4-Az* and *GRF4-Ag* alleles in different backgrounds are needed to assess their potential in increasing grain size and yield in cultivated wheat. Moreover, *GRF4* copies seem to be valid targets for genome editing approaches. Lastly, we suggest that *GRF4-Az* may be related to the differences between the *Huranum* and *Judaicum* subpopulations of WEW.

Supplementary Materials: The following are available online at http://www.mdpi.com/2073-4425/9/12/636/s1, Figure S1: Distributions of thousand-kernel weight (TKW) on the Svevo \times Zavitan population across four environments, Figure S2: QTL analysis for TKW across four experiments, Table S1: QTL parameters for TKW in four environments, Table S2: Significance of 6A TKW QTL between Svevo and Zavitan alleles in the RIL population, Table S3: Mean TKW of parental lines and segregating populations in the 9 independent studies used for the meta-QTL analysis, Table S4: Genotypes used for allelic diversity study with molecular marker for the presence of GRF4-Az and GRF4-Ag.

Author Contributions: Conceptualization: R.A., C.P., I.H., Z.P., and A.D.; Formal analysis, R.A., L.O., G.S., S.A., Z.P., and A.D.; Funding acquisition, Z.P. and A.D.; Project administration, A.D.; Supervision, A.D.; Writing—original draft, R.A., I.H., Z.P., and A.D.; Writing—review & editing, R.A., L.O., G.S., S.A., C.P., I.H., R.B.-D., Z.P., and A.D.

Funding: This research was funded by the United States—Israel Binational Science Foundation (BSF grant 2015409), the Chief Scientist of the Israel Ministry of Agriculture and Rural Development (grant #20-10-0066), and the U.S. Agency for International Development Middle East Research and Cooperation (grant # M34-037).

Acknowledgments: We would like to thank I. Ayalon and G. Golan for their excellent technical assistance with the experiments.

Conflicts of Interest: The authors declare no conflict of interest.

References

- 1. Campbell, K.G.; Bergman, C.J.; Gualberto, D.G.; Anderson, J.A.; Giroux, M.J.; Hareland, G.; Fulcher, R.G.; Sorrells, M.E.; Finney, P.L. Quantitative trait loci associated with kernel traits in a soft x hard wheat cross. *Crop Sci.* **1999**, *39*, 1184–1195. [CrossRef]
- Gegas, V.C.; Nazari, A.; Griffiths, S.; Simmonds, J.; Fish, L.; Orford, S.; Sayers, L.; Doonan, J.H.; Snape, J.W. A genetic framework for grain size and shape variation in wheat. *Plant Cell* 2010, 22, 1046–1056. [CrossRef] [PubMed]
- 3. Abbo, S.; Pinhasi van-Oss, R.; Gopher, A.; Saranga, Y.; Ofner, I.; Peleg, Z. Plant domestication versus crop evolution: A conceptual framework for cereals and grain legumes. *Trends Plant Sci.* **2014**, *19*, 351–360. [CrossRef]
- 4. Golan, G.; Oksenberg, A.; Peleg, Z. Genetic evidence for differential selection of grain and embryo weight during wheat evolution under domestication. *J. Exp. Bot.* **2015**, *66*, 5703–5711. [CrossRef] [PubMed]
- 5. Ozkan, H.; Brandolini, A.; Pozzi, C.; Effgen, S.; Wunder, J.; Salamini, F. A reconsideration of the domestication geography of tetraploid wheats. *Theor. Appl. Genet.* **2005**, *110*, 1052–1060. [CrossRef]
- 6. Poyarkova, H.; Gerechter-Amitai, Z.K. Two variants of wild emmer (*Triticum dicoccoides*) native to Israel: Morphology and distribution. *Can. J. Bot.* **1991**, *69*, 2772–2789. [CrossRef]
- 7. Aaronsohn, A. Agricultural and botanical explorations in Palestine. *Bur. Plant Ind. Bull. USDA* **1910**, *180*, 1–63
- 8. Peleg, Z.; Fahima, T.; Korol, A.B.; Abbo, S.; Saranga, Y. Genetic analysis of wheat domestication and evolution under domestication. *J. Exp. Bot.* **2011**, *62*, 5051–5061. [CrossRef]

Genes 2018, 9, 636 12 of 13

9. Elouafi, I.; Nachit, M.M. A genetic linkage map of the Durum x *Triticum dicoccoides* backcross population based on SSRs and AFLP markers, and QTL analysis for milling traits. *Theor. Appl. Genet.* **2004**, *108*, 401–413. [CrossRef]

- 10. Nave, M.; Avni, R.; Ben-Zvi, B.; Hale, I.; Distelfeld, A. QTLs for uniform grain dimensions and germination selected during wheat domestication are co-located on chromosome 4B. *Theor. Appl. Genet.* **2016**, 129, 1303–1315. [CrossRef]
- 11. Thanh, P.T.; Vladutu, C.I.; Kianian, S.F.; Thanh, P.T.; Ishii, T.; Nitta, M.; Nasuda, S.; Mori, N. Molecular genetic analysis of domestication traits in emmer wheat. I: Map construction and QTL analysis using an F2 population. *Agric. Environ. Biotechnol.* **2013**, *27*, 3627–3637. [CrossRef]
- 12. Hu, M.J.; Zhang, H.P.; Cao, J.J.; Zhu, X.F.; Wang, S.X.; Jiang, H.; Wu, Z.Y.; Lu, J.; Chang, C.; Sun, G.; et al. Characterization of an IAA-glucose hydrolase gene *TaTGW6* associated with grain weight in common wheat (*Triticum aestivum* L.). *Mol. Breed.* **2016**. [CrossRef]
- 13. Nadolska-Orczyk, A.; Rajchel, I.K.; Orczyk, W.; Gasparis, S. Major genes determining yield-related traits in wheat and barley. *Theor. Appl. Genet.* **2017**, *130*, 1081–1098. [CrossRef] [PubMed]
- 14. Huang, R.; Jiang, L.; Zheng, J.; Wang, T.; Wang, H.; Huang, Y.; Hong, Z. Genetic bases of rice grain shape: So many genes, so little known. *Trends Plant Sci.* **2013**, *18*, 218–226. [CrossRef]
- 15. Zheng, J.; Zhang, Y.; Wang, C. Molecular functions of genes related to grain shape in rice. *Breed. Sci.* **2015**, *65*, 120–126. [CrossRef] [PubMed]
- 16. Xu, H.; Zhao, M.; Zhang, Q.; Xu, Z.; Xu, Q. The DENSE AND ERECT PANICLE 1 (*DEP1*) gene offering the potential in the breeding of high-yielding rice. *Breed. Sci.* **2016**, *66*, *659*–*667*. [CrossRef]
- 17. Wang, E.; Wang, J.; Zhu, X.; Hao, W.; Wang, L.; Li, Q.; Zhang, L.; He, W.; Lu, B.; Lin, H.; et al. Control of rice grain-filling and yield by a gene with a potential signature of domestication. *Nat. Genet.* **2008**, *40*, 1370–1374. [CrossRef]
- 18. Duan, P.; Ni, S.; Wang, J.; Zhang, B.; Xu, R.; Wang, Y.; Chen, H.; Zhu, X.; Li, Y. Regulation of OsGRF4 by OsmiR396 controls grain size and yield in rice. *Nat. Plants* **2016**, *2*, 15203. [CrossRef]
- 19. Che, R.; Tong, H.; Shi, B.; Liu, Y.; Fang, S.; Liu, D.; Xiao, Y.; Hu, B.; Liu, L.; Wang, H.; et al. Control of grain size and rice yield by GL2-mediated brassinosteroid responses. *Nat. Plants* **2015**, *2*, 15195. [CrossRef]
- 20. Tsukaya, H. Yield increase: GRFs provide the key. Nat. Plants 2015, 2, 15210. [CrossRef]
- 21. Avni, R.; Nave, M.; Eilam, T.; Sela, H.; Alekperov, C.; Peleg, Z.; Dvorak, J.; Korol, A.; Distelfeld, A. Ultra-dense genetic map of durum wheat × wild emmer wheat developed using the 90K iSelect SNP genotyping assay. *Mol. Breed.* **2014**, *34*, 1549–1562. [CrossRef]
- 22. Peng, J.; Ronin, Y.; Fahima, T.; Röder, M.S.; Li, Y.; Nevo, E.; Korol, A. Domestication quantitative trait loci in *Triticum dicoccoides*, the progenitor of wheat. *Proc. Natl. Acad. Sci. USA* **2003**, *100*, 2489–2494. [CrossRef]
- 23. Faris, J.D.; Zhang, Q.; Chao, S.; Zhang, Z.; Xu, S.S. Analysis of agronomic and domestication traits in a durum × cultivated emmer wheat population using a high-density single nucleotide polymorphism-based linkage map. *Theor. Appl. Genet.* **2014**, 127, 2333–2348. [CrossRef]
- 24. Russo, M.A.; Ficco, D.B.M.; Laido, G.; Marone, D.; Papa, R.; Blanco, A.; Gadaleta, A.; De Vita, P.; Mastrangelo, M.A. Dense durum wheat × *T. dicoccum* linkage map based on SNP markers for the study of seed morphology. *Mol. Breed.* **2014**, *34*, 1579–1597. [CrossRef]
- 25. Tzarfati, R.; Barak, V.; Krugman, T.; Fahima, T.; Abbo, S.; Saranga, Y.; Korol, A.B. Novel quantitative trait loci underlying major domestication traits in tetraploid wheat. *Mol. Breed.* **2014**, *34*, 1613–1628. [CrossRef]
- 26. Krzywinski, M.; Schein, J.; Birol, I.; Connors, J.; Gascoyne, R.; Horsman, D.; Jones, S.J.; Marra, M.A. Circos: An information aesthetic for comparative genomics. *Genome Res.* **2009**, *19*, 1639–1645. [CrossRef]
- 27. Avni, R.; Moran Nave, M.; Barad, O.; Baruch, K.; Twardziok, S.O.; Gundlach, H.; Hale, I.; Mascher, M.; Spannagl, M.; Wiebe, K.; et al. Wild emmer genome architecture and diversity elucidate wheat evolution and domestication. *Science* **2017**, *97*, 93–97. [CrossRef]
- 28. Wang, S.; Wong, D.; Forrest, K.; Allen, A.; Chao, S.; Huang, B.E.; Maccaferri, M.; Salvi, S.; Milner, S.G.; Cattivelli, L.; et al. Characterization of polyploid wheat genomic diversity using a high-density 90 000 single nucleotide polymorphism array. *Plant Biotechnol. J.* **2014**, *12*, 787–796. [CrossRef]
- 29. Sun, P.; Zhang, W.; Wang, Y.; He, Q.; Shu, F.; Liu, H.; Wang, J.; Wang, J.; Yuan, L.; Deng, H. OsGRF4 controls grain shape, panicle length and seed shattering in rice. *J. Integr. Plant Biol.* **2016**, *58*, 836–847. [CrossRef]

Genes **2018**, 9, 636

30. Arcade, A.; Labourdette, A.; Falque, M.; Mangin, B.; Chardon, F.; Charcosset, A.; Joets, J. BioMercator: Integrating genetic maps and QTL towards discovery of candidate genes. *Bioinformatics* **2004**, 20, 2324–2326. [CrossRef]

- 31. Goffinet, B.; Gerber, S. Quantitative trait loci: A meta-analysis. Genetics 2000, 155, 463–473.
- 32. Maccaferri, M.; Ricci, A.; Salvi, S.; Milner, S.G.; Noli, E.; Martelli, P.L.; Casadio, R.; Akhunov, E.; Scalabrin, S.; Vendramin, V.; et al. A high-density, SNP-based consensus map of tetraploid wheat as a bridge to integrate durum and bread wheat genomics and breeding. *Plant Biotechnol. J.* **2015**, *13*, 648–663. [CrossRef]
- 33. Mester, D.; Ronin, Y.; Schnable, P.; Aluru, S.; Korol, A. Fast and accurate construction of ultra-dense consensus genetic maps using evolution strategy optimization. *PLoS ONE* **2015**, *10*, e0122485. [CrossRef]
- 34. Bezant, J.H.; Laurie, D.A.; Pratchett, N.; Chojecki, J.; Kearsey, M.J. Mapping of QTL controlling NIR predicted hot water extract and grain nitrogen content in a spring barley cross using marker-regression. *Plant Breed.* 1997, 116, 141–145. [CrossRef]
- 35. Cooper, M.; Woodruff, D.R.; Eisemann, R.L.; Brennan, P.S.; DeLacy, I.H. A selection strategy to accommodate genotype-by-environment interaction for grain yield of wheat: Managed-environments for selection among genotypes. *Theor. Appl. Genet.* **1995**, *90*, 492–502. [CrossRef]
- 36. Simmonds, J.; Scott, P.; Brinton, J.; Mestre, T.C.; Bush, M.; del Blanco, A.; Dubcovsky, J.; Uauy, C. A splice acceptor site mutation in TaGW2-A1 increases thousand grain weight in tetraploid and hexaploid wheat through wider and longer grains. *Theor. Appl. Genet.* **2016**, *129*, 1099–1112. [CrossRef]
- 37. Distelfeld, A.; Uauy, C.; Olmos, S.; Schlatter, A.R.; Dubcovsky, J.; Fahima, T. Microcolinearity between a 2-cM region encompassing the grain protein content locus Gpc-6B1 on wheat chromosome 6B and a 350-kb region on rice chromosome 2. *Funct. Integr. Genom.* **2004**, *4*, 59–66. [CrossRef]
- 38. Lu, L.; Shao, D.; Qiu, X.; Sun, L.; Yan, W.; Zhou, X.; Yang, L.; He, Y.; Yu, S.; Xing, Y. Natural variation and artificial selection in four genes determine grain shape in rice. *New Phytol.* **2013**, 200, 1269–1280. [CrossRef]
- 39. Ozkan, H.; Willcox, G.; Graner, A.; Salamini, F.; Kilian, B. Geographic distribution and domestication of wild emmer wheat (*Triticum dicoccoides*). *Genet. Resour. Crop Evol.* **2011**, *58*, 11–53. [CrossRef]
- Sela, H.; Ezrati, S.; Ben-Yehuda, P.; Manisterski, J.; Akhunov, E.; Dvorak, J.; Breiman, A.; Korol, A. Linkage disequilibrium and association analysis of stripe rust resistance in wild emmer wheat (*Triticum turgidum* ssp. dicoccoides) population in Israel. *Theor. Appl. Genet.* 2014, 127, 2453–2463. [CrossRef]



© 2018 by the authors. Licensee MDPI, Basel, Switzerland. This article is an open access article distributed under the terms and conditions of the Creative Commons Attribution (CC BY) license (http://creativecommons.org/licenses/by/4.0/).