## **ORIGINAL RESEARCH**

# Readability of Online Patient Educational Materials for Coronary Artery Calcium Scans and Implications for Health Disparities

Fatima Rodriguez , MD, MPH; Summer Ngo , BS; Grayson Baird, PhD; Sujana Balla, MBBS; Randy Miles, MD, MPH; Megha Garg , MD, MPH

**BACKGROUND:** Coronary artery calcium (CAC) scans can help reclassify risk and guide patient-clinician shared treatment decisions for cardiovascular disease prevention. Patients increasingly access online patient educational materials (OPEMs) to guide medical decision-making. The American Medical Association (AMA) recommends that OPEMs should be written below a 6th-grade reading level. This study estimated the readability of commonly accessed OPEMs on CAC scans.

**METHODS AND RESULTS:** The terms "coronary artery calcium scan," "heart scan," and "CAC score" were queried using an online search engine to identify the top 50 commonly accessed websites based on order of search results on December 17, 2019. Grade-level readability was calculated using generalized estimating equations, with observations nested within readability metrics from each website. Results were compared with AMA-recommended readability parameters. Overall grade-level readability among all search terms was 10.9 (95% CI, 9.3–12.5). Average grade-level readability of OPEMs for the search terms "coronary artery calcium scan," "heart scan," and "CAC score," was 10.7 (95% CI, 9.0–12.5), 10.5 (95% CI, 8.9–12.1), and 11.9 (95% CI, 10.3–13.5), respectively. Professional society and news/media/blog websites had the highest average reading grade level of 12.6, while health system websites had the lowest average reading grade level of 10.0. Less than half of the unique websites (45.3%) included explanatory images or videos.

**CONCLUSIONS:** Current OPEMs on CAC scans are written at a higher reading level than recommended for the general public. This may lead to patient misunderstanding, which could exacerbate disparities in cardiovascular health among groups with lower health literacy.

Key Words: coronary artery calcium 
health literacy 
online patient educational material

Grelated with atherosclerotic cardiovascular disrelated with atherosclerotic cardiovascular disease (ASCVD) risk and has been shown to significantly enhance risk prediction beyond traditional risk factors.<sup>1</sup> The 2018 American College of Cardiology/ American Heart Association cholesterol treatment guidelines recommend considering CAC scans when patients are at borderline to intermediate ASCVD risk if there is still uncertainty about shared treatment decisions.<sup>2</sup> Although CAC scanning has been shown to be

a useful noninvasive tool to reclassify ASCVD risk, CAC scans are rarely covered by medical insurance, requiring patients to pay out of pocket.<sup>3</sup> To guide shared decision-making about CAC scans, patients are likely to access online patient educational materials (OPEMs) for more information on this topic.<sup>4,5</sup>

The utilization of evidence-based tools in medicine is heavily influenced by patients' knowledge and understanding of health information, also known as health literacy.<sup>6</sup> The American Medical Association

JAHA is available at: www.ahajournals.org/journal/jaha

Correspondence to: Dr. Megha Garg, MD, MPH, FACP, 4150 Clement St (111), San Francisco, CA 94122. Email: megha.garg@ucsf.edu

Supplementary Materials for this article are available at https://www.ahajournals.org/doi/suppl/10.1161/JAHA.120.017372

For Sources of Funding and Disclosures, see pages 6 and 7.

<sup>© 2020</sup> The Authors. Published on behalf of the American Heart Association, Inc., by Wiley. This is an open access article under the terms of the Creative Commons Attribution-NonCommercial-NoDerivs License, which permits use and distribution in any medium, provided the original work is properly cited, the use is non-commercial and no modifications or adaptations are made.

## CLINICAL PERSPECTIVE

#### What Is New?

• The readability of online patient educational materials about coronary artery calcium scans was above the 10th-grade level, far exceeding the 6th-grade reading level recommended by the American Medical Association.

#### What Are the Clinical Implications?

- Online patient educational materials are influential to patient decision-making but may cause confusion or misunderstanding if written at a reading level that is too complex.
- Clinicians, professional societies, and other contributors to online health information should be mindful of the readability of their materials to reduce disparities in care caused by low health literacy, which disproportionately affects underserved groups.

### **Nonstandard Abbreviations and Acronyms**

AMA	American Medical Association
ASCVD	atherosclerotic cardiovascular disease
CAC	coronary artery calcium
OPEM	online patient educational material

(AMA) recommends that health information be written below a 6th-grade level to ensure comprehension by broad audiences.<sup>7</sup> OPEMs have been shown to greatly influence patient decision-making, yet several studies have found that readability of OPEMs for a wide variety of medical conditions may far exceed that which the general public may understand.<sup>4,8,9</sup>

Patients with limited health literacy have poorer overall health status and higher mortality and use fewer preventive services.<sup>10</sup> Confusion or misunderstanding of CAC-related OPEMs that are written above an appropriate reading level may prompt patients to forego CAC scans altogether. Thus, we sought to quantify the readability of frequently accessed OPEMs about CAC scans.

## **METHODS**

The data that support the findings of this study are available from the corresponding author upon reasonable request.

### **Data Acquisition and Refinement**

We used the Google search engine to query the first 50 results for each of the following synonymous

search terms: "coronary artery calcium scan," "heart scan," and "CAC scan." Location, cookies, and user account information were disabled to avoid search bias. After pooling the websites from the above 3 terms, a total of 150 websites were accessed and downloaded as PDFs and URLs recorded on December 17, 2019. No human patients were recruited for the study. All of the data were collected from websites that are publicly accessible, and thus do not require institutional review board review. The target audience for each source was determined by referring to the website's informational page or mission statement by 2 independent reviewers. Patient-directed sources were defined as materials intended for patients and the general public. All research journal articles, podcasts, promotional, advertised, or nonpatient-directed sources such as websites only intended for health professionals or researchers were excluded. We grouped OPEMs into 5 categories: health systems, news/media/ blog, governmental, professional society, or unspecified. Each OPEM was then reviewed for advertisements, appointment scheduling tools, images/ videos, cited references, and links to additional resources or information.

#### Assessment of Readability

PDFs of patient-directed information from each website were formatted into plain text in a separate Microsoft Word document. Similar to the design of prior readability studies, advertisements, images, figures, captions, videos, citations, hyperlinks, disclaimers, and copyright notices were removed.<sup>8,11</sup> Periods were used to denote the end of all sentences; all other punctuation was removed. Symbols and numerals were converted to text to limit erroneous increases in average reading grade level. Readability was assessed using Readable.com, as done in prior literature.<sup>12,13</sup>

## **Statistical Analysis**

All analyses were conducted using SAS software 9.4 (SAS Institute Inc.). Grade-level readability estimates were calculated for each search term using generalized estimating equations with sandwich estimation where the 5 readability scores were nested within each OPEM using the GLIMMIX procedure. All interval estimates were calculated for 95% confidence. Because there is no single best readability metric that has been established, gradelevel readability was calculated using 5 standard readability metrics (Automated Readability Index, SMOG Index, Coleman-Liau Index, Gunning Fog Index, Flesch-Kincaid score) in order to produce robust point (mean) and interval (CI) estimates of readability.<sup>8,13</sup> The interval estimates reflect the variability of readability for the 5 readability metrics for each OPEM.

### RESULTS

Figure 1 illustrates how CAC OPEMs were selected for analysis. After excluding websites that did not meet our inclusion criteria, our final analysis included 41 websites under "coronary artery calcium scan," 50 websites under "heart scan," and 34 websites under "CAC score." Of these 125 websites, 95 were unique without overlapping results among the 3 search terms. In the excluded websites, 13 were peer-reviewed journal articles, 2 were podcasts, and 10 were not considered patient-directed materials.

#### Website Categories and Characteristics

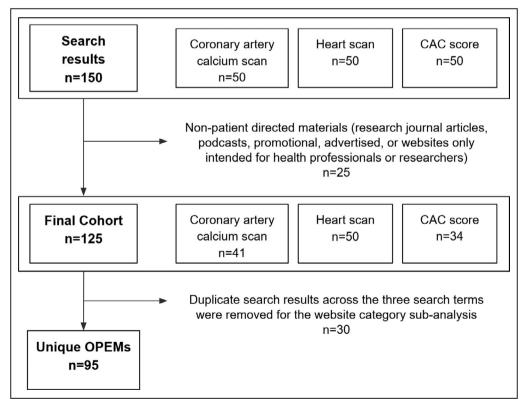
Table 1 summarizes the website characteristics and categories for each of the 3 search terms. Of the 95 unique results, 58 websites belonged to the health systems category, accounting for 61.1% of the unique results. News/media/blogs was the second largest category with 21 websites, comprising 22.1% of

# Table 1. Website Characteristics and Categories Compared Among Search Terms

	CAC Scan (n=41)	Heart Scan (n=50)	CAC Score (n=34)	
Website characteristic, N (%)				
Advertisement	0 (0.0)	16 (32.0)	5 (14.7)	
Appointment	18 (43.9)	28 (56.0)	10 (29.4)	
Image/video	23 (56.1)	21 (42.0)	17 (50.0)	
Cited references	13 (31.7)	8 (16.0)	14 (41.2)	
Resources/links	26 (63.4)	25 (50.0)	26 (76.5)	
Website category, N (%)				
Health system	23 (56.1)	34 (68.0)	14 (41.2)	
Governmental	2 (4.9)	2 (4.0)	1 (2.9)	
Professional society	6 (14.6)	2 (4.0)	6 (17.7)	
News/media/Blog	7 (17.1)	10 (20.0)	10 (29.4)	
Unspecified	3 (7.3)	2 (4.0)	3 (8.8)	

unique results. There were 8 professional society websites and 4 governmental websites. The remaining 4 websites did not fall into any of the above categories and were marked as unspecified.

There were 39 unique websites with >1 website characteristic. Appointment scheduling tools were



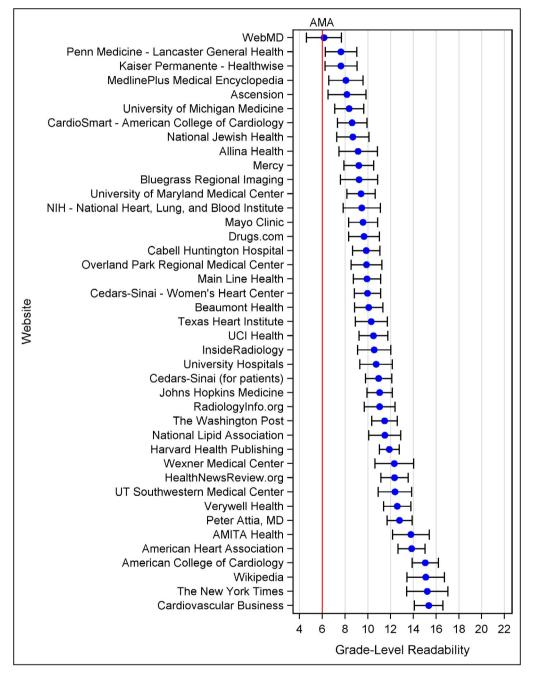
#### Figure 1. Data refinement.

An initial query of the first 50 results for each of the 3 search terms "coronary artery calcium scan," "heart scan," and "CAC score" provided a total of 150 results. We excluded 25 nonpatient-directed materials, yielding 125 coronary artery calcium (CAC) online patient educational materials (OPEMs). Of these 125 OPEMs, 95 were unique results with no overlap among search terms.

the most common website characteristic observed among all search terms. Scheduling tools appeared more frequently with the search term "heart scan" (n=28, 56.0%) compared with "CAC scan" (n=18, 43.9%) and "CAC score" (n=10, 29.4%). Nearly one third of all health system websites had CAC-specific advertising (n=19, 32.8%). Less than half of the unique websites (n=43, 45.3%) included an image or video about CAC.

#### Readability

The average grade-level readability among all 3 search terms was 10.9 (95% Cl, 9.3–12.5). Of the 95 unique



# **Figure 2.** Average grade-level readability of the top 50 online patient educational materials (OPEMs) for the "coronary artery calcium scan" search term.

Point (blue) and interval (black) estimates display average grade-level readability with 95% Cls of the 5 readability metrics for each unique OPEM. Full website titles are listed in Table S1. OPEMs are organized by increasing grade level. All OPEMs surpassed the American Medical Association (AMA)–recommended readability parameters for online health information (6th-grade reading level depicted by a vertical red line) except for WebMD, which had the lowest average grade-level readability of 6.2 (Cl, 4.7–7.7).

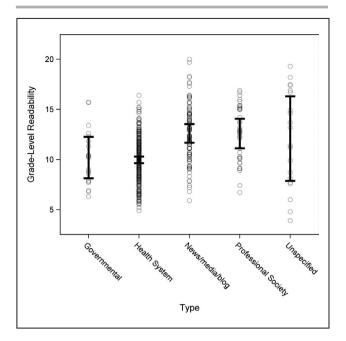


Figure 3. Average grade-level readability with 95% CIs for each website category.

Each circle represents a readability score for 1 online patient educational material (OPEM); there are 5 mean readability scores for each unique OPEM. Governmental and health system websites had the lowest average reading grade levels of 10.2 and 10.0, respectively. News/media/blog and professional society websites both had an average reading grade level of 12.6. Websites in the unspecified category had the highest average reading grade level of 12.1. The lower bounds of the 95% Cls for all categories exceed the American Medical Association-recommended 6th-grade level.

websites, Health Imaging had the highest grade-level readability (18.0; 95% CI, 16.1–19.8), while WebMD had the lowest (6.2; 95% CI, 4.7–7.7). The average grade-level readability for all OPEMs in the first 50 search results for "coronary artery calcium scan," "heart scan," and "CAC score" was 10.7 (95% CI, 9.0–12.5), 10.5 (95% CI, 8.9–12.1), and 11.9 (95% CI, 10.3–13.5), respectively. Figure 2 illustrates the grade-level readability for each website under the search term "coronary artery calcium scan" (Table S1). Figures S1 and S2 show the grade-level readability for websites under search terms "heart scan" and "CAC score."

The grade-level readability for each website category is illustrated in Figure 3. Average grade-level readability ranged from 10.0 for health systems (95% Cl, 9.5–10.4) to 12.6 for professional societies (95% Cl, 11.0–14.2) and news/media/blogs (95% Cl, 11.6–13.6). Table 2 summarizes website characteristics and readability of the 5 website categories among the 95 unique results. CAC-specific advertisements and appointment scheduling tools were only present in the health system category. Websites with appointment scheduling tools had an average grade-level readability of 9.9, while websites with supplemental images/videos had an average grade-level readability of 10.8.

### DISCUSSION

We found that the average reading grade level of OPEMs pertaining to CAC scans far exceeded AMA readability recommendations that OPEMs be written at or below a 6th-grade reading level to meet the needs of the general public. Average grade-level readability of OPEMs on CAC scans was 10.9 and ranged from 9th to 12th grade, exceeding the average reading level of US adults (8th grade).<sup>7</sup> Of 95 unique websites reviewed, only 1 website, WebMD, had a reading grade level (6.2) that came close to the maximum AMA-recommended reading level. Our results suggest that CAC OPEMs are written at a reading level that is too high for the general public. These findings have several important implications for how patients may make decisions about an important diagnostic test commonly recommended in ASCVD prevention treatment decisions.

It is noteworthy that OPEMs in the professional society and news/media/blog categories had the highest average reading levels of 12.6. Professional societies are regarded as reliable sources given that many organizations seek to advance public health and knowledge, but patients may have difficulty in comprehending health information from these websites.<sup>14</sup> Despite the importance of these OPEMs, professional societies demonstrate the largest gaps between patient reading skills and OPEM reading level on CAC scans.

 Table 2.
 Average Grade-Level Readability With 95% CIs and Website Characteristics Among Categories for All Unique Websites (n=95)

Category	Average Grade Level [Cl]	Advertisement, N (%)	Appointment, N (%)	Image/Video, N (%)	Cited References, N (%)	Resources/ Links, N (%)
Health system, n=58	10.0 [9.5–10.4]	19 (32.8)	46 (79.3)	23 (39.7)	7 (12.1)	25 (43.1)
Governmental, n=4	10.2 [8.0–12.4]	0 (0.0)	0 (0.0)	1 (25.0)	2 (50.0)	4 (100.0)
Professional Society, n=8	12.6 [11.0–14.2]	0 (0.0)	0 (0.0)	4 (50.0)	4 (50.0)	6 (75.0)
News/media/blog, n=21	12.6 [11.6–13.6]	0 (0.0)	0 (0.0)	10 (47.6)	8 (38.1)	16 (76.2)
Unspecified, n=4	12.1 [7.8–16.4]	0 (0.0)	0 (0.0)	2 (50.0)	2 (50.0)	2 (50.0)
Total, n=95	10.9 [9.3–12.5]	19 (20.0)	46 (48.4)	40 (42.1)	23 (24.2)	53 (55.8)

These findings align with results from prior studies among a broad range of health conditions that show OPEMs commonly exceed the recommended readability level. Ayyaswami et al<sup>11</sup> recently demonstrated that 99.5% of OPEMs relating to cardiovascular disease were written above the 6th-grade level recommended by the AMA. OPEMs written at a reading level too difficult for the general public to comprehend are frequent, and high readability levels have been documented among disciplines including common topics related to surgery, oncology, and radiology.<sup>13,15</sup>

It is recommended that the accessibility of OPEMs be improved by simplifying complex words and sentences, and incorporating images, videos, and diagrams.<sup>13,16,17</sup> In our study, we found that fewer than half of all websites used images or videos related to CAC. Interestingly, health system OPEMs, which had the lowest average readability level (10.0) of all website categories, also had the greatest number of websites with images or videos (25, 43.10%). Government websites had similar average readability levels (10.2), but only 1 of 4 included an image.

The percentage of adults with below basic health literacy is considerably higher for populations who identify as Black (24%), Hispanic (41%), American Indian/Alaska Native (25%), and Asian/Pacific Islander (13%) compared with non-Hispanic White (9%).<sup>18</sup> Similarly, over half of adults aged >65 years report below a basic health literacy level.<sup>18</sup> Notably, these populations are known to face a disproportionate burden of cardiovascular risk, which may be incompletely captured with current risk prediction models such as the Pooled Cohort Equations.<sup>2,19–21</sup> CAC scanning is not only highly predictive of ASCVD risk regardless of age, sex, or ethnicity, but may motivate lifestyle changes that improve cardiovascular risk factors and outcomes.<sup>22–24</sup>

Adhering to the recommended 6th-grade reading level for OPEMs is a necessary first step to ensure that all patients, including those with limited health literacy, can comprehend online health information. Many clinical preventive and screening services are underutilized by racial/ethnic minorities and older adults because of inadequate healthcare access and low health literacy, but providing more readable OPEMs may help bridge this gap in care.<sup>25–28</sup> Despite the consensus that OPEMs are frequently written above the general public's reading ability, regulations needed to address this can be challenging to enforce. In the interim, our study findings remind clinicians to consider the readability of OPEMs and patient literacy when identifying information on CAC scans. Ensuring shared decision-making requires a shared understanding of the risks and benefits of any diagnostic testing procedure.

A unique strength of our study is that we incorporated readability results from 5 different standard readability metrics. Although there was some variation among the different scales, the majority of reading grade-level estimates supported our hypothesis that CAC OPEMs are written above the recommended 6th-grade reading level. We also included a thorough review of possible patient queries by analyzing the first 50 results for 3 synonymous search terms.

Our study should be interpreted in the context of some limitations. We did not account for other search engines besides Google. However, 83% of participants in a Pew Research Center survey report using the Google search engine most frequently.<sup>29</sup> Common to other OPEM readability studies, the readability metrics used do not consider the inherent complexity of some medical terms.<sup>8,9</sup> The assumption that the number of syllables is correlated to readability may also generate artificial increases in reading grade-level assessments for multisyllabic words, regardless of how well defined or easily understood it is by the general public.

## CONCLUSIONS

We found that the grade-level readability of OPEMs relating to CAC greatly exceeded the 6th-grade reading level recommended by the AMA. This gap in readability may disproportionately affect patients with low health literacy. With 70% of people making medical decisions based on health information they find online, OPEMs should be mindful of the read-ability of their content.<sup>6</sup> Ensuring that online content is targeted to broad audiences is essential as patients continue to rely on web-based searches to guide clinical decision-making about important diagnostic cardiovascular tests.

#### ARTICLE INFORMATION

Received May 1, 2020; accepted July 24, 2020.

#### Affiliations

From the Division of Cardiovascular Medicine and the Cardiovascular Institute, Stanford University, Stanford, CA (F.R., S.N., S.B.); Rhode Island Hospital and Diagnostic Imaging, Alpert Medical School, Brown University, Providence, RI (G.B.); Department of Radiology, Massachusetts General Hospital, Boston, MA (R.M.); and Department of MedicineDepartment of Medicine, University of California San Francisco & San Francisco Veterans Affairs Medical Center, San Francisco, CA (M.G.)

#### Acknowledgments

All authors were involved in the conception and design of the study, had access to the data, and participated in the writing of the article.

#### Sources of Funding

Rodriguez was funded by a career development award from the National Heart, Lung, and Blood Institute (K01 HL 144607) and the American Heart Association/Robert Wood Johnson Harold Amos Medical Faculty Development Program. Publication made possible in part by support from the UCSF OPen Access Publishing Fund.

#### Disclosures

None.

Supplementary Materials

Table S1 Figures S1–S2

#### REFERENCES

- Greenland P, Blaha MJ, Budoff MJ, Erbel R, Watson KE. Coronary calcium score and cardiovascular risk. J Am Coll Cardiol. 2018;72:434–447.
- Grundy SM, Stone NJ, Bailey AL, Beam C, Birtcher KK, Blumenthal RS, Braun LT, de Ferranti S, Faiella-Tommasino J, Forman DE, et al. 2018 AHA/ACC/AACVPR/AAPA/ABC/ACPM/ADA/AGS/APhA/ASPC/NLA/ PCNA guideline on the management of blood cholesterol: a report of the American College of Cardiology/American Heart Association Task Force on clinical practice guidelines. *Circulation*. 2019;139:e1082–e1143.
- Hecht HS. Coronary artery calcium scanning: past, present, and future. JACC Cardiovasc Imaging. 2015;8:579–596.
- Rice RE. Influences, usage, and outcomes of Internet health information searching: multivariate results from the Pew surveys. Int J Med Inform. 2006;75:8–28.
- Hersh L, Salzman B, Snyderman D. Health literacy in primary care practice. Am Fam Physician. 2015;92:118–124.
- 6. Ilic D. The role of the internet on patient knowledge management, education, and decision-making. *Telemed J E Health*. 2010;16:664–669.
- Weiss BD. Health Literacy and Patient Safety: Help Patients Understand. Manual for Clinicians. 2nd ed, Chicago, IL: American Medical Association Foundation and American Medical Association; 2007.
- Kapoor K, George P, Evans MC, Miller WJ, Liu SS. Health literacy: readability of ACC/AHA online patient education material. *Cardiology*. 2017;138:36–40.
- Imoisili OE, Levinsohn E, Pan C, Howell BA, Streiter S, Rosenbaum JR. Discrepancy between patient health literacy levels and readability of patient education materials from an electronic health record. *Health Lit Res Pract.* 2017;1:e203–e207.
- Berkman ND, Sheridan SL, Donahue KE, Halpern DJ, Crotty K. Low health literacy and health outcomes: an updated systematic review. *Ann Intern Med.* 2011;155:97–107.
- Ayyaswami V, Padmanabhan D, Patel M, Prabhu AV, Hansberry DR, Agarwal N, Magnani JW. A readability analysis of online cardiovascular disease-related health education materials. *Health Lit Res Pract*. 2019;3:e74–e80.
- 12. ReadablePro. Readable. Available at: https://readable.com/. Accessed December 17, 2019.
- Miles RC, Baird GL, Choi P, Falomo E, Dibble EH, Garg M. Readability of online patient educational materials related to breast lesions requiring surgery. *Radiology*. 2019;291:112–118.
- 14. Bergeron B. Online patient-education options. *MedGenMed*. 2004;6:54.
- Miles RC, Choi P, Baird GL, Dibble EH, Lamb L, Garg M, Lehman C. Will the Effect of New Federal Breast Density Legislation Be Diminished by Currently Available Online Patient Educational Materials?. *Academic Radiology*. 2019. http://dx.doi.org/10.1016/j.acra.2019.11.008.

- Gagne SM, Fintelmann FJ, Flores EJ, McDermott S, Mendoza DP, Petranovic M, Price MC, Stowell JT, Little BP. Evaluation of the informational content and readability of US lung cancer screening program websites. *JAMA Netw Open*. 2020;3:e1920431.
- Kloosterboer A, Yannuzzi NA, Patel NA, Kuriyan AE, Sridhar J. Assessment of the quality, content, and readability of freely available online information for patients regarding diabetic retinopathy. JAMA Ophthalmol. 2019;137:1240–1245.
- Kutner M, Greenburg E, Jin Y, Paulsen C. The Health Literacy of America's Adults: Results From the 2003 National Assessment of Adult Literacy. Washington, DC: U.S. Department of Education; 2006.
- Rodriguez F, Chung S, Blum MR, Coulet A, Basu S, Palaniappan LP. Atherosclerotic cardiovascular disease risk prediction in disaggregated Asian and Hispanic subgroups using electronic health records. *J Am Heart Assoc.* 2019;8:e011874. DOI: 10.1161/JAHA.118.011874
- Goff DC Jr, Lloyd-Jones DM, Bennett G, Coady S, D'Agostino RB, Gibbons R, Greenland P, Lackland DT, Levy D, O'Donnell CJ, et al. 2013 ACC/AHA guideline on the assessment of cardiovascular risk: a report of the American College of Cardiology/American Heart Association Task Force on Practice Guidelines. *Circulation*. 2014;129:S49–S73.
- Tota-Maharaj R, Blaha MJ, Blankstein R, Silverman MG, Eng J, Shaw LJ, Blumenthal RS, Budoff MJ, Nasir K. Association of coronary artery calcium and coronary heart disease events in young and elderly participants in the Multi-Ethnic Study of Atherosclerosis: a secondary analysis of a prospective, population-based cohort. *Mayo Clin Proc.* 2014;89:1350–1359.
- 22. Gupta A, Lau E, Varshney R, Hulten EA, Cheezum M, Bittencourt MS, Blaha MJ, Wong ND, Blumenthal RS, Budoff MJ, et al. The identification of calcified coronary plaque is associated with initiation and continuation of pharmacological and lifestyle preventive therapies: a systematic review and meta-analysis. JACC Cardiovasc Imaging. 2017;10:833–842.
- Näslund U, Ng N, Lundgren A, Fhärm E, Grönlund C, Johansson H, Lindahl B, Lindahl B, Lindvall K, Nilsson SK, et al. Visualization of asymptomatic atherosclerotic disease for optimum cardiovascular prevention (VIPVIZA): a pragmatic, open-label, randomised controlled trial. *Lancet.* 2019;393:133–142.
- Budoff MJ, Young R, Burke G, Jeffrey Carr J, Detrano RC, Folsom AR, Kronmal R, Lima JAC, Liu KJ, McClelland RL, et al. Ten-year association of coronary artery calcium with atherosclerotic cardiovascular disease (ASCVD) events: the Multi-Ethnic Study of Atherosclerosis (MESA). *Eur Heart J.* 2018;39:2401–2408.
- Centers for Disease Control and Prevention. *Enhancing Use of Clinical Preventive Services Among Older Adults.* Washington, DC: AARP; 2011. Available at: https://www.cdc.gov/aging/pdf/clinical\_preventive\_ services\_closing\_the\_gap\_report.pdf. Accessed August 3, 2020.
- Nicholas JA, Hall WJ. Screening and preventive services for older adults. *Mt Sinai J Med*. 2011;78:498–508.
- 27. White S, Chen J, Atchison R. Relationship of preventive health practices and health literacy: a national study. *Am J Health Behav.* 2008;32:227–242.
- Wang TF, Shi L, Nie X, Zhu J. Race/ethnicity, insurance, income and access to care: the influence of health status. *Int J Equity Health*. 2013;12:29.
- Search engine use 2012. Pew Research Center: Internet, Science & Tech. Available at: https://www.pewresearch.org/internet/2012/03/09/ search-engine-use-2012-2/. Accessed February 26, 2020.

# SUPPLEMENTAL MATERIAL

Table S1. Complete list of all unique OPEMs (as abbreviated in Figure 1 and Figures S1 and S2) with associated website titles, average grade-level readability scores, and lower and upper 95% confidence intervals.

Abbreviated OPEM Title	Full OPEM Title	Average Readability Score	95% CI
AMITA Health 1	AMITA Health: Calcium Score	11.1	9.8-12.4
AMITA Health 2	AMITA Health: Keeping You Well	13.8	12.2-15.4
Allina Health	Allina Health: Calcium Scoring Heart Scan	9.1	7.5-10.8
American College of Cardiology 1	American College of Cardiology: Coronary Artery Calcium: Score? or No More?	14.7	13.5-15.9
American College of Cardiology 2	American College of Cardiology: Coronary Calcium Score and Cardiovascular Risk	15.0	13.9-16.2
American Heart Association	American Heart Association: Coronary Calcium Test Could Help Clarify Heart Disease Risk - and Control Cholesterol	13.8	12.6-15.0
Arkansas Heart Hospital	Arkansas Heart Hospital: Heartsaver CT	9.5	8.2-10.9
Ascension	Ascension: Understanding Coronary Calcium Scan	8.2	6.5-9.8
Aurora Health Care	Aurora Health Care: Check for Signs of Heart Disease	7.3	5.8-8.8
Beaumont Health	Beaumont: Calcium Scoring	10.1	8.8-11.3
Bluegrass Regional Imaging	Bluegrass Regional Imaging: Coronary Artery Calcium Score	9.2	7.6-10.8
CHI Health	CHI Health: Do You Know Your Calcium Score? Here's Why You Should	10.1	9.1-11.1
CNN Health	CNN Health: Coronary Calcium Screening Better Predicts Heart Disease Risk, Research Finds	12.9	12.2-13.6
Cabell Huntington Hospital	Cabell Huntington Hospital: Cardiac CT Calcium Scoring	9.9	8.7-11.1
CardioSmart - American College of Cardiology	CardioSmart – American College of Cardiology: Understanding Coronary Artery Calcium (CAC) Scoring	8.7	7.4-10.0
Cardiology Advisor	Cardiology Advisor: Coronary Artery Calcium Score Reliably Risk Stratifies Adults with Hypertension	16.1	15.3-16.9
Cardiovascular Business	Cardiovascular Business: Coronary Artery Calcium Scanning Is Not a Magic 8 Ball	15.3	14.1-16.6
Cedars-Sinai (for patients) 1	Cedars-Sinai: Give a Heart Screening to Someone You Love	10.5	9.0-11.9

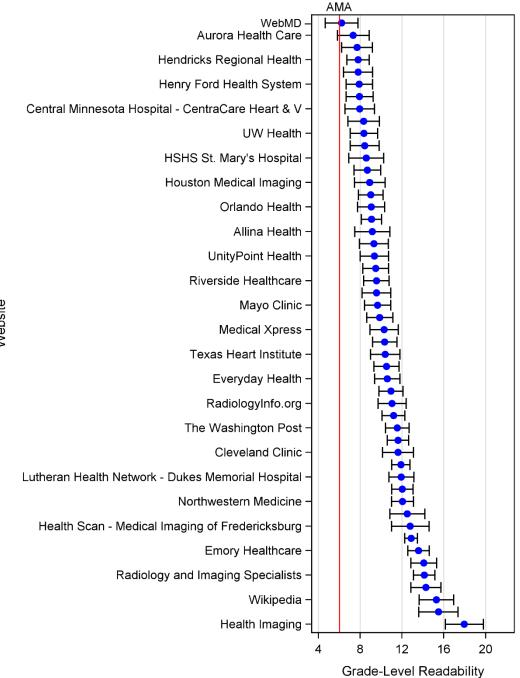
Cedars-Sinai (for patients) 2	Cedars-Sinai: CT Coronary Calcium Scan Procedure Information	10.9	9.8-12.1
Cedars-Sinai - Women's Heart Center	Cedars-Sinai – Women's Heart Center: Coronary Calcium Scan	10.0	8.8-11.1
Central Minnesota Hospital: CentraCare Heart & Vascular Center	CentraCare Heart & Vascular Center: Know Your Heart	7.9	6.5-9.3
Centura Health	Centura Health: Heart Scan & CT Calcium Scoring	9.3	7.9-10.7
Cleveland Clinic	Cleveland Clinic: Calcium-Score Screening Heart Scan: Test Details	11.6	10.1-13.1
Columbus Regional Health	Columbus Regional Health: Heart Scan for \$49	7.7	6.2-9.1
Dallas Medical Center	Dallas Medical Center: Cardiac Calcium Score	8.0	6.6-9.5
Deaconess	Deaconess: Schedule a Heart Scan	8.4	7.0-9.8
Diagnostic and Interventional Cardiology	Diagnostic and Interventional Cardiology: How the Agatson Calcium Score Was Created and its Impact on Heart Attack Prevention	13.1	11.5-14.7
Ditch the Carbs	Ditch the Carbs: Low-Carb Lesson – What is a Calcium Score?	9.3	8.1-10.6
Doc's Opinion	Doc's Opinion: Coronary Calcium Score	13.9	12.8-15.1
Drugs.com	Drugs.com: Heart Scan (Coronary Calcium Scan)	9.7	8.3-11.0
Emory Healthcare	Emory Healthcare: Heart CT Screening for Coronary Artery Calcification (CT Calcium Score)	13.6	12.6-14.6
Everyday Health	Everyday Health: What is a Heart Scan?	10.6	9.4-11.8
Fairfax Radiological Consultants	Fairfax Radiological Consultants: Calcium Score	10.1	8.9-11.3
HSHS St. Mary's Hospital	HSHS St. Mary's Hospital: Heart Scan	8.6	6.9-10.2
Hancock Regional Hospital	Hancock Regional Hospital: Cardiovascular Services	10.5	9.3-11.7
Harvard Health Publishing 1	Harvard Health Publishing: Should You Consider a Coronary Artery Calcium Scan?	11.9	11.0-12.8
Harvard Health Publishing 2	Harvard Health Publishing: High Calcium Score: What's Next?	11.4	10.0-12.8
Harvard Health Publishing: Harvard Women's Health Watch	Harvard Health Publishing – Harvard Women's Health Watch: By the Way, Doctor: What Can I Do About a High Coronary Calcium Score?	13.0	12.0-14.0
Health Imaging	Health Imaging: EBT Heart Scan Can Predict Mortality	18.0	16.1-19.8
Health Scan - Medical Imaging of Fredericksburg	Health Scan – Medical Imaging of Fredericksburg: Cardiac Score – The Numbers Count for Your Health	12.8	11.0-14.6

HealthNewsReview.org	HealthNewsReview.org: Coronary Calcium Scans: NYT Article Highlights Value and Minimizes Limitations	12.4	11.2-13.6
Healthline	Healthline: Heart CT Scan	9.0	7.8-10.2
Heart Center at St. Mark's	Heart Center at St. Mark's: 15 Minutes and \$69 Could Save Your Life	9.9	8.6-11.1
HeartScan	HeartScan: Welcome to the Bay Area Body and HeartScan, the Only EBT in Northern California	12.9	12.2-13.5
Hendricks Regional Health	Hendricks Regional Health: Request a \$49 Heart Scan	7.8	6.7-8.8
Henry Ford Health System	Henry Ford Health System: Heart CT Scan	7.9	6.6-9.2
Holston Medical Group	Holston Medical Group: When a Heart Scan Saves Your Life	7.8	6.4-9.2
Houston Medical Imaging	Houston Medical Imaging: Heart Scan	8.9	7.4-10.4
Houston Methodist	Houston Methodist: Heart Scan Packages	11.6	10.6-12.6
InsideRadiology	InsideRadiology: Coronary Artery Calcium Scoring	10.6	9.1-12.0
Integris	Integris: What You Should Know About Heart Scans	12.0	11.0-13.0
Intermountain Healthcare	Intermountain Healthcare: Calcium Score	9.9	8.2-11.5
Johns Hopkins Medicine	John Hopkins Medicine: The Heart Test You May Need – but Likely Haven't Heard Of	11.2	10.1-12.3
Kaiser Permanente - Healthwise	Kaiser Permanente: Coronary Calcium Scan	7.6	6.2-9.0
Lutheran Health Network - Dukes Memorial Hospital	Lutheran Health Network – Dukes Memorial Hospital: Heart Scan	11.9	10.7-13.1
Main Line Health	Main Line Health: Coronary Calcium Score	9.9	8.7-11.1
Mayo Clinic	Mayo Clinic: Heart Scan (Coronary Calcium Scan)	9.6	8.4-10.9
Medical Xpress	Medical Xpress: Do I Need a Heart Scan?	10.3	8.9-11.6
MedlinePlus Medical Encyclopedia	MedlinePlus Medical Encyclopedia: Heart CT Scan	8.3	6.8-9.8
Mercy	Mercy: Coronary Calcium Scan	9.2	7.9-10.5
Mount Elizabeth Novena Hospital - Health Plus	Mount Elizabeth Novena Hospital – Health Plus: 5 Common Scans to Check Your Heart	10.3	9.2-11.5
Multi-Ethnic Study of Atherosclerosis (MESA)	Multi-Ethnic Study of Atherosclerosis: CAC Score Reference Values	13.9	12.6-15.2
NIH - National Heart, Lung, and Blood Institute 1	NIH – National Heart, Lung, and Blood Institute: Coronary Calcium Scan	9.5	7.8-11.1

NIH - National Heart, Lung, and Blood	NIH – National Heart, Lung, and Blood Institute: Nuclear Heart	9.1	8.1-10.0
Institute 2	Scan		
National Jewish Health	National Jewish Health: Coronary Artery Calcium Scoring CT Scan	8.7	7.3-10.1
National Lipid Association	National Lipid Association: Coronary Artery Calcium Testing	11.8	10.3-13.2
Northwestern Medicine	Northwestern Medicine: Nuclear Heart Scan	12.0	11.0-13.1
Orlando Health	Orlando Health: Heart Scan	9.0	7.7-10.3
Overland Park Regional Medical Center	Overland Park Regional Medical Center: Coronary Calcium Scan	9.9	8.5-11.2
Penn Medicine - Lancaster General Health	Penn Medicine – Lancaster General Health: Coronary Calcium Scan	7.6	6.3-9.0
Peter Attia, MD	Peter Attia, MD – Coronary Artery Calcium Scan	12.8	11.7-13.9
Radiology and Imaging Specialists	Radiology and Imaging Specialists: Heart Scan	14.1	13.1-15.1
RadiologyInfo.org	RadiologyInfo.org: Cardiac CT for Calcium Scoring	11.0	9.7-12.4
Riverside Healthcare	Riverside Healthcare: Heart Screening & Diagnosis	9.5	8.3-10.8
Society of Cardiovascular Computed	Society of Cardiovascular Computed Tomography (SCCT): New	15.1	13.9-16.4
Tomography (SCCT)	Guideline Recommends CAC Scoring When There is Uncertainty Regarding Benefit from Statins		
Swedish Medical Center	Swedish Medical Center: Coronary Calcium Scan	11.6	10.2-12.9
Texas Heart Institute	Texas Heart Institute: Do I Need a Coronary Calcium Score?	10.3	8.9-11.7
The New York Times	The New York Times: One More Heart Test to Consider: A Calcium Scan	15.5	13.6-17.4
The Washington Post	The Washington Post: I Thought My Heart Attack Risk was Low. A Coronary Calcium Scan Told Me Otherwise	11.5	10.4-12.7
Tidelands Health	Tidelands Health: Heart Scan	8.7	7.4-9.9
UCI Health	UCI Health: Coronary Calcium Scan	10.5	9.2-11.7
US News - Health	US News – Health: CT Heart Scan Risks: 7 Better Ways to Screen for Heart Disease	14.3	12.8-15.7
UT Southwestern Medical Center	UT Southwestern Medical Center: Cardiac Calcium Scoring: Using Imaging Tests to Prevent Heart Disease	12.4	10.9-13.8
UW Health	UW Health: Coronary Calcium Scan: Should I Have This Test?	8.3	7.0-9.6
UnityPoint Health	UnityPoint Health: Heart Scan & Calcium Scoring	9.3	8.0-10.7

University Hospitals	University Hospitals: Calcium Scoring Program	10.7	9.3-12.1
University of Maryland Medical Center	University of Maryland Medical Center: Cardiac Calcium Scoring	9.5	8.2-10.7
University of Michigan Medicine	(Heart Scan) University of Michigan Medicine: Coronary Calcium Scan:	8.4	7.2-9.7
	Should I Have This Test?	0.1	/.2 ///
Verywell Health	Verywell Health: Learn If You Should Have a Coronary Calcium	12.6	11.4-13.8
	Scan		
WSAW-TV Station	WSAW-TV Station: Heart to Heart: The Life Saving Heart Scan	7.9	6.6-9.2
	You May Not Know About		
WebMD	WebMD: What is a Coronary Calcium Scan?	6.2	4.7-7.7
Wellmark	Wellmark: Coronary Artery Calcium Scoring	17.2	16.0-18.4
Wexner Medical Center	Wexner Medical Center: Coronary CT Calcium Scan – What is a	12.5	10.8-14.2
	Coronary CT Calcium Scan?		
Wikipedia	Wikipedia: Coronary CT Calcium Scan	15.3	13.6-16.9
Wilmington Health	Wilmington Health: HeartScore (Cardiac Calcium Score)	11.0	9.9-12.2

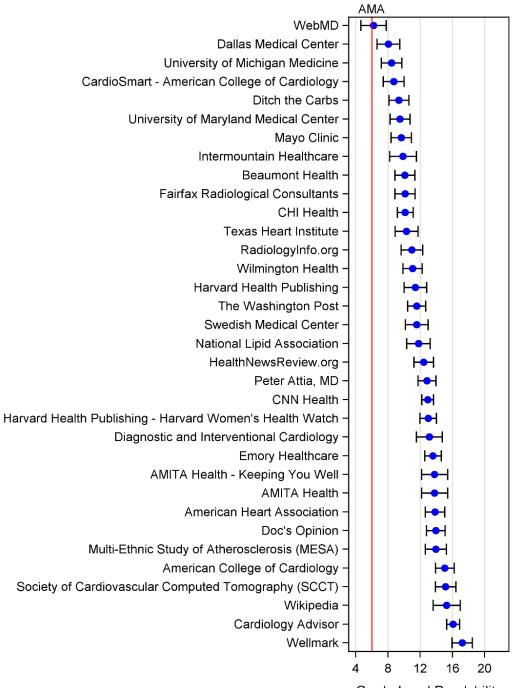
# Figure S1. Average grade-level readability of the top 50 Online Patient Educational Materials (OPEMs) for the "heart scan" search term.



Point (blue) and interval (black) estimates display average grade-level readability with 95% confidence intervals of the 5 readability metrics for each unique OPEM. Full website titles are listed in Online Table 1. OPEMs are organized by increasing grade level.

Website

# Figure S2. Average grade-level readability of the top 50 Online Patient Educational Materials (OPEMs) for the "CAC score" search term.



Website

Grade-Level Readability

Point (blue) and interval (black) estimates display average grade-level readability with 95% confidence intervals of the 5 readability metrics for each unique OPEM. Full website titles are listed in Online Table 1. OPEMs are organized by increasing grade level.