



A Review: Gaseous Interventions for Listeria monocytogenes Control in Fresh Apple Cold Storage

Jiewen Guan^{1,2}, Alison Lacombe¹, Bhargavi Rane^{1,2}, Juming Tang², Shyam Sablani² and Vivian C. H. Wu^{1*}

¹ Produce Safety and Microbiology Research Unit, Western Regional Research Center, Agricultural Research Service, United States Department of Agriculture, Albany, CA, United States, ² Department of Biological Systems Engineering, Washington State University, Pullman, WA, United States

Listeria monocytogenes (L. monocytogenes) causes an estimated 1600 foodborne illnesses and 260 deaths annually in the U.S. These outbreaks are a major concern for the apple industry since fresh produce cannot be treated with thermal technologies for pathogen control before human consumption. Recent caramel apple outbreaks indicate that the current non-thermal sanitizing protocol may not be sufficient for pathogen decontamination. Federal regulations provide guidance to apple processors on sanitizer residue limits, organic production, and good manufacturing practices (GMPs). However, optimal methods to control L. monocytogenes on fresh apples still need to be determined. This review discusses L. monocytogenes outbreaks associated with caramel apples and the pathogen's persistence in the environment. In addition, this review identifies and analyzes possible sources of contaminant for apples during cold storage and packing. Gaseous interventions are evaluated for their feasibility for L. monocytogenes decontamination on apples. For example, apple cold storage, which requires waterless interventions, may benefit from gaseous antimicrobials like chlorine dioxide (ClO₂) and ozone (O₃). In order to reduce the contamination risk during cold storage, significant research is still needed to develop effective methods to reduce microbial loads on fresh apples. This requires commercial-scale validation of gaseous interventions and intervention integration to the current existing apple cold storage. Additionally, the impact of the interventions on final apple quality should be taken into consideration. Therefore, this review intends to provide the apple industry suggestions to minimize the contamination risk of L. monocytogenes during cold storage and hence prevent outbreaks and reduce economic losses.

Keywords: Listeria monocytogenes, food safety, fresh apples, cold storage, gaseous interventions

INTRODUCTION

Apples are one of the most valuable fruit crops in the United States (U.S.). The apple industry brings 5 billion dollars of revenue to the economy annually (U.S. Apple Association [USApple], 2021). In 2014, caramel apples contaminated with *L. monocytogenes* were linked to a foodborne illness outbreak in which 35 people across 12 U.S. states contracted listeriosis, 7 (20%) of which

OPEN ACCESS

Edited by:

Arun K. Bhunia, Purdue University, United States

Reviewed by:

Sujata Sirsat, University of Houston, United States Joelle K. Salazar, U.S. Food and Drug Administration, United States

> *Correspondence: Vivian C. H. Wu vivian.wu@usda.gov

Specialty section:

This article was submitted to Food Microbiology, a section of the journal Frontiers in Microbiology

Received: 25 September 2021 Accepted: 25 October 2021 Published: 09 December 2021

Citation:

Guan J, Lacombe A, Rane B, Tang J, Sablani S and Wu VCH (2021) A Review: Gaseous Interventions for Listeria monocytogenes Control in Fresh Apple Cold Storage. Front. Microbiol. 12:782934. doi: 10.3389/fmicb.2021.782934 died (U.S. Centers for Disease Control and Prevention [CDC], 2014). Apples are commonly consumed raw or minimally processed (Du et al., 2002). There is no "kill step" included in the fresh produce postharvest packing process to eliminate pathogenic bacteria. The current fresh apple industry relies heavily on postharvest washing to control foodborne pathogens. However, the most commonly used sanitizer, chlorine (hypochlorite), has been reported to react with organic matters to form carcinogenic compounds, raising health and environmental hazards (Artés et al., 2009).

During harvest, apples are picked by hand in the orchards and transported in bins to the packinghouse, where they are either cold-stored or washed, sized, sorted, and packed for the retail market. Unwashed apples are moved into refrigerated storage - either short-term conventional refrigeration or longterm controlled atmosphere (CA) (Pietrysiak et al., 2019). L. monocytogenes has the ability to grow at refrigeration temperatures and is persistent in a cold environment (Walker et al., 1990). The environmental testing of the caramel apple outbreak showed that the contamination was introduced on the apples at the firm's packing facility. Since then, several voluntary recalls have been reported for potential Listeria contaminations on fresh apples (U.S. Food and Drug Administration [FDA], 2017a, 2019a). These incidents show the need to improve current food safety systems in the apple packing industry. In particular, there is a need for developing and validating effective interventions to reduce contamination.

Several European countries such as Germany, Belgium, Denmark, Switzerland, and the Netherlands have banned chlorine in commercial produce washing (Artés et al., 2009; Shen et al., 2016). The efficacy of chlorine disinfection is highly dependent on the pH of the solution (Connell, 1996; Sun et al., 2019). Various environmentally friendly alternative sanitizers like chlorine dioxide, peracetic acid (PAA), and ozone have been suggested to replace chlorine (Rodgers et al., 2004; Hua et al., 2019; Guan et al., 2021). However, there has been limited information on the feasibility of those and other potential interventions for the apple industry.

Food safety interventions that minimize contamination risks are of critical importance. Therefore, the objective of this review is to identify the safety gaps during apple packing process and analyze the potential application of gaseous interventions in apple cold storage. An integrated approach to the existing apple packing facility is urgently needed. Currently, the federal agencies, the fresh apple industry, and researchers have switched their focus to gaseous interventions that decontaminate *L. monocytogenes* on fresh apples. This review will consider the regulatory requirements on gaseous interventions as well as organic production and handling of apples that could contribute to future industrial application and benefit the apple processors.

LISTERIA MONOCYTOGENES

Listeria monocytogenes Outbreaks

Listeriosis is a serious infection caused by the consumption of *L. monocytogenes* contaminated food. U.S. Centers for Disease Control and Prevention [CDC] (2021) reports that an estimated

1,600 people have been diagnosed with listeriosis yearly, and the death rate is about 16% in the U.S. Listeria monocytogenes is a gram-positive, facultative anaerobic pathogenic bacterium. It has the ability to replicate at refrigeration temperatures. These characteristics help L. monocytogenes adapt to produceassociated environments (e.g., cold storage) where other bacteria might be prohibited to grow (Du et al., 2002). For example, in the caramel apple outbreak in 2014, all fresh Granny Smith and Gala apples were voluntarily recalled because environmental testing revealed contamination with L. monocytogenes at the firm's apple-packing facility in California (U.S. Centers for Disease Control and Prevention [CDC], 2014). In January 2015, the U.S. Food and Drug Administration (FDA) conducted a traceback investigation. Six of the seven environmental samples positive for L. monocytogenes indistinguishable from the outbreak strains were isolated from food contact surfaces (FCS), including polishing brush, drying brushes, conveyor, and inside a wooden bin.

FDA investigation found the cross-contamination between FCS and apples likely played a role in the consecutive apple contamination in the outbreak. Thus, it has been hypothesized that *L. monocytogenes* contamination could happen throughout the packing process and the distribution chain. Once the pathogen is introduced to the environment, it is difficult to eliminate if appropriate good manufacturing practices (GMPs) are not applied. The *Listeria*-contaminated fresh produce caused foodborne illness and increased the food and economic loss for the produce industry, heightening awareness of food safety and implementing the Food Safety Modernization Act (FSMA). Fresh fruit growers, packers, and processors are required to adopt validated and effective preventive controls by the Produce Rule of the FSMA (U.S. Food and Drug Administration [FDA], 2011).

Persistence in Environment

There are many opportunities for L. monocytogenes to attach to the produce surface in a typical apple packing house. In the investigation of the cantaloupe and caramel apple outbreaks, environmental contamination at packing houses and equipment FCS were likely the source of listeriosis outbreaks (U.S. Centers for Disease Control and Prevention [CDC], 2011, 2014). These include cross-contamination during washing, the wax coating unit operation, cold storage, and FCS like polishing brushes and dryer rollers (Ruiz-Llacsahuanga et al., 2021). Cooling and packing operations may also be responsible for bacterial contamination of the produce due to the significant amount of water utilized during the packing process. Wet surface areas in packing facilities are favorable for bacterial growth (Pietrysiak et al., 2019). Water may facilitate biofilm development as one of the main locations, which enhances the persistence of L. monocytogenes in the environment (Galié et al., 2018). L. monocytogenes may spread in the environment and lead to food contamination, which emphasizes the importance of good agriculture practices (GAPs), good manufacturing practices (GMPs), and HACCP for the produce postharvest handling and processing (Farber et al., 2003). Therefore, it is critical to identify the safety gaps during the packing lines and implement preventive interventions to avoid contamination.

Listeria monocytogenes has been isolated from soil, water, animal manure, and decaying vegetation (Farber and Peterkin, 1991; U.S. Food and Drug Administration [FDA], 2019b). Unlike other foodborne pathogens, L. monocytogenes can survive between a wide range of temperature (-0.4 to 50°C) and pH values (4.3 to 9.4) (Farber and Peterkin, 1991; Pietrysiak et al., 2019), and is resistant to adverse environmental conditions, such as low temperature, water activity or oxygen, and high acidity or salt (Buchanan and Phillips, 1990; Walker et al., 1990). The unique ability of L. monocytogenes to survive or even grow at low temperatures makes it a primary pathogen to contaminate fresh produce in refrigerated packing. L. monocytogenes persists in a produce packing environment from months to years, resulting in recontamination of the produce passing through that environment (Leong et al., 2017) and posing a high safety risk to the prolonged storage of fresh apples. The expression of cold shock proteins has been reported to help L. monocytogenes with the adaptation of low temperatures (Matereke and Okoh, 2020). Neunlist et al. (2005) concluded that the membrane lipids alteration of L. monocytogenes protects it from cold stress. In addition, whole-genome sequencing (WGS) showed that Listeria isolates from the voluntarily recalled whole apples, collected along the distribution chain, were highly related to the outbreak strains (U.S. Centers for Disease Control and Prevention [CDC], 2014; Angelo et al., 2017).

Biofilm Formation

Biofilms are complex structures composed of multiple cells embedded in an extracellular matrix that is mainly formed by polysaccharides, proteins, or extracellular DNA. This matrix can adhere to hard surfaces in a food processing environment, such as FCS (equipment, transport, storage surfaces, etc.) or food surfaces (vegetables, fruits, meat, etc.), responsible for the strong persistence of biofilm in the food industry. Biofilm formation offers the microbial cells higher physical resistance against desiccation, mechanical resistance against removal by liquid streams, and chemical resistance against antimicrobials and disinfectants (Galié et al., 2018). The presence of biofilm in food industry environments puts human health at risk. Thus, the food industry is seeking biofilm prevention and disruption methods.

Listeria monocytogenes biofilms are generally formed by teichoic acids. They can grow on major food contact surfaces, including stainless steel, low-density polyethylene (LDPE), polyvinyl chloride (PVC), polyester (PET), rubber, and glass surfaces throughout the food industry (Hua et al., 2019). Dygico et al. (2020) stated that factors like time, temperature, surface type, nutrient availability, and origin could affect the biofilm formation of L. monocytogenes. Then this pathogen can contaminate the food batches from the surfaces. With the replication ability at low temperatures, L. monocytogenes reinforces its hydrophilicity and induces biofilm formation as a response to cold temperatures, enhancing its attachment to surfaces and its resistance to sanitation procedures in food manufacturing plants. These characteristics highlight the great importance of inspecting and controlling L. monocytogenes biofilms in the food industry (Galié et al., 2018).

FRESH APPLE PACKING PROCESS

After Harvest

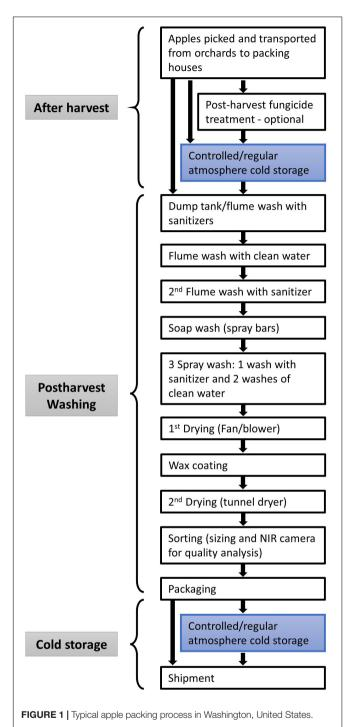
After being picked and transported from the orchard to the packing house, fresh apples are either directly washed and packed for shipment or stored in cold storage for future packing (**Figure 1**). Postharvest fungicide treatment (drenching or fogging) is often applied to fresh apples to avoid mold spoilage for extended storage time. However, the reuse of fungicide solutions in the drenching step may cause cross-contamination with pathogens like *L. monocytogenes*. Additionally, there is no elimination step to remove damaged apples (caused during harvest or transportation) before cold storage. The injured apples might promote the survival, growth, and spread of bacteria and fungus during storage (Ruiz-Llacsahuanga et al., 2021). Thus the preventive controls to reduce the microbial load on apples would be necessary to integrate into the cold storage before washing.

Postharvest Washing

Postharvest washing is a typical step to reduce contamination for most fresh produce, including processed (i.e., fresh-cut) produce. The aim of most produce washing sanitization on the commercial scale is a 3-log reduction of pathogens on foods and food contact surfaces (Gombas et al., 2017). Various washing steps are used for different apple varieties and fruit quality. Fresh apples in wooden/plastic harvest bins are dumped into flume tanks to remove soil and debris in packing lines. Sanitizers are usually added to the washing water, and the water quality is monitored to avoid cross-contamination. To prevent produce contamination, suitable antimicrobial agents are used, and several runs of freshwater wash are applied (Figure 1). The widely used antimicrobial agents are chlorine, peracetic acid (PAA), aqueous chlorine dioxide (ClO₂), aqueous ozone (O₃) and electrolyzed water (EW) (Murray et al., 2017; Sheng et al., 2020). The second flume wash is followed by a soap wash to further remove the dirt and disinfectant remaining on the surfaces. Spray washing intends to use higher pressure to wash off any chemicals or bacteria further.

The industry's gold-standard sanitizer is sodium hypochlorite for apple postharvest washing. However, the free chlorine reacts with the organic matter in the wash water, reducing efficacy before reaching its target pathogen. U.S. Food and Drug Administration [FDA] (2014) indicated that the commonly used concentrations of hypochlorite (50-200 ppm) maximumly achieve 1 to 2 log reductions on many produce commodities. For example, washing at a 200-ppm concentration of chlorine for 5 min resulted in a 0.6 log reduction for *L. monocytogenes* on whole apples (Beuchat et al., 1998). Recently, potential *Listeria* contamination on fresh apples resulted in voluntary recalls in several states (U.S. Food and Drug Administration [FDA], 2017a, 2019a), suggesting the current washing protocols may not be sufficient for pathogen reduction.

Apples are dried after washing. A typical drying process often includes mild heat with blowing fans. Then, the apples are waxed with an edible coating to improve their appearance and slow down the decay of fresh apples. Before



packaging, sizing, and near-infrared (NIR) cameras are used for quality analysis to reject the "bad" apples. After automatic packaging, apples are shipped to the retail markets with minimum storage during the distribution (Pietrysiak et al., 2019; Ruiz-Llacsahuanga et al., 2021).

The challenges on apple decontamination may be due to the naturally irregular shape and microstructures like lenticels (**Figure 2**), which shield bacteria from the sanitizing interventions (Pietrysiak and Ganjyal, 2018). Gaseous interventions like ClO₂ have the ability to reach the bacteria harbored inside the lenticels, which could improve sanitation efficacy (Rane et al., 2021). Some lab-scale studies have shown effective log reductions of *Listeria* on apples (Du et al., 2002; Park and Kang, 2017). However, scaling up the methods to fit in the industrial processing line may be challenging due to the line setup and production scale.

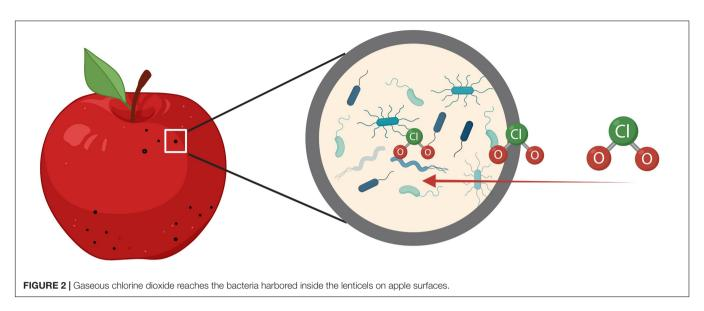
Cold Storage

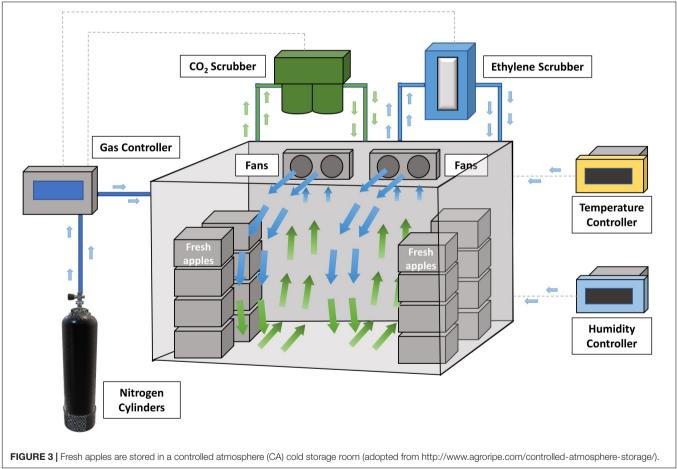
Two steps of cold storage may take place during the apple packing process (**Figure 1**). Firstly, the freshly picked apples may be stored in cold storage before they are washed and packaged where cross-contamination may be caused by the damaged apples or happen in environmental conditions (i.e., the facility and the environment). The second storage may happen after packaging before reaching the market. Even if sanitized by washing, the packed apples would contact with bacteria from the environment inside the storage room. The CA cold storage room provides refrigerated temperature, high relative humidity, low oxygen content, circulated air that can facilitate the survival of *L. monocytogenes*.

Controlled atmosphere (CA) was developed to provide an optimum environment (typically 1-2% O₂, 1-3% CO₂, and N₂) for keeping the freshness of fresh produce and increasing the length of storage by adjustment of normal air composition (78% N₂, 21% O₂, 0.03% CO₂ and other gases). A typical CA cold storage room setup is shown in Figure 3. Optimal CA cold storage reduces the respiration rate and ripening of fresh apples, resulting in maintaining the quality of fruit for up to 11 or 12 months (Farber et al., 2003; Sheng et al., 2018). However, regular atmosphere (RA) or CA cold storage has been designed mainly to extend the shelf-life of fresh apples. L. monocytogenes may survive those storage conditions, which becomes a food safety concern. For example, from a previous study (Sheng et al., 2017), L. monocytogenes on Fuji apples were decreased by 0.8-1.8 Log₁₀ CFU/apple after 3 months of refrigerated atmosphere (RA) storage (1, 4, and 10°C). Sheng et al. (2018) has reported that 30-week of CA cold storage led to 2.5-3.0 Log₁₀ CFU/apple reduction of L. innocua (surrogate bacteria of L. monocytogenes) on Fuji apples. Limited reductions of Listeria were observed in both studies. Therefore, RA or CA storage alone is ineffective at controlling Listeria on fresh apples, and additional antimicrobial interventions are needed during longterm storage.

SAFETY GAPS DURING APPLE PACKING PROCESS

Barrera et al. (2012) reported that the actual log reduction of the target pathogen was limited to 1-2 log CFU regardless of the sanitizer or washing time applied, which indicates that the efficacy of postharvest washing is minimal. Various studies showed that the factors that limited efficacy might include pathogen attachment, biofilm formation, and internalization into the plant. Another factor is the dynamics of organic





load in the washing flume, which harbors the pathogens from sanitizers and neutralizes part of the antimicrobials, especially relevant in chlorine wash (Shen et al., 2016). The research focus has transitioned from fresh produce decontamination to the prevention of cross-contamination. The concentration of active sanitizer in the wash flume, the quality of water, and organic load have been studied to improve the efficacy of washing, which is challenging in commercial validation (Gombas et al., 2017). Thus, washing itself is insufficient as part of a risk control and prevention approach. Additional or alternative interventions need to be explored and applied to control *L. monocytogenes* in the apple packing process.

Every year, about 4.2 billion pounds of fresh apples are stored in CA cold storage (33-38°F) for up to 12 months, where apples are vulnerable to contamination with *L. monocytogenes* and spoilage microorganisms (Tree Top, 2019). Once contaminated, the apple surface is difficult to decontaminate because of its irregular shape, hydrophobic property, and presence of lenticels (Pietrysiak and Ganjyal, 2018). It is desirable to implement interventions during cold storage as preventive controls. The current existing gas systems in the CA cold storage provide an ideal environment to integrate gaseous interventions to reduce the microbial load on fresh apples. However, there are limited safety interventions implemented during CA cold storage. Furthermore, there is a knowledge gap on integrating current interventions into the CA storage system to ensure safety.

1-Methylcyclopropene (1-MCP) is a widely used inhibitor of ethylene receptors, which delays the ripening of fresh produce products. Commercial application of 1-MCP helps to reduce the ripening process, maintain quality, extend the shelf life of perishable fruits and vegetables (Menniti et al., 2006). 1-MCP can serve as a complementary strategy to CA cold storage to maintain a better quality of the fruit. Lum et al. (2017) reported that 1-MCP in combination with CA cold storage effectively controlled physiologically disordered (senescent scald and internal breakdown) in certain cultivar pear fruits. Mattheis et al. (2017) studied the impacts of 1-MCP and CA storage on the development of bitter pit (physiological disorder) in 'Honeycrisp' apples. The results indicated that the use of 1-MCP and/or CA storage can potentially manage the development of bitter pit in 'Honeycrisp' apples. Even though 1-MCP fumigation has been combined with CA storage in the apple industry, both methods are applied to preserve food quality. The control of food safety during storage is still missing. Therefore, the integration of an antimicrobial gas to the CA storage can be a potential food safety intervention during the prolonged storage of fresh apples.

POTENTIAL GASEOUS INTERVENTIONS DURING COLD STORAGE

In the fresh produce packing industry, different applications of antimicrobial interventions exist throughout the process. Several review papers have summarized various decontamination methods presented in lab-scale studies and used in the fresh produce industry (Deng et al., 2019; Gurtler et al., 2019; Pietrysiak et al., 2019; Marik et al., 2020; Singh et al., 2021; Zhang et al., 2021). Most interventions are still focused on water treatment based on chlorine or alternatives. As water itself can become a pathogen carrier and provide favorable growth conditions for the pathogen, it is well worth outlining the waterless options for the waterless methods, gaseous interventions have the advantages to be integrated into the CA cold storage. Potential gaseous interventions include (1) gaseous ClO_2 ; (2) gaseous O_3 ; and (3) hurdle technology that combines multiple methods. Limited

studies have been conducted on gaseous interventions during CA cold storage. Potential interventions that have been applied to fresh apples are summarized in **Table 1**.

Gaseous Chlorine Dioxide (ClO₂)

Gaseous ClO_2 is a non-thermal and dry antimicrobial process that can be integrated into controlled atmosphere (CA) processes in order to extend shelf life and inactivate foodborne pathogens. There are several advantages of ClO_2 over traditional chlorine wash (current industry practice), including a higher oxidative capacity (2.5x), enhanced antimicrobial efficacy on porous surfaces, no formation of carcinogenic trichloramine, and reduced corrosion of stainless-steel processing equipment (Wu and Rioux, 2010). Moreover, its higher penetration into the harboring sites of microorganisms or irregular shape of the produce also contributes to the inactivation efficacy (Praeger et al., 2018; Deng et al., 2019).

Gaseous ClO₂ has been reported to effectively decontaminate foodborne pathogens on various fresh produce (Bridges et al., 2018; Chai et al., 2020; Lacombe et al., 2020; Guan et al., 2021). Gaseous ClO₂ has been utilized to disinfect L. monocytogenes and spoilage microorganisms on fresh apples on a lab scale by Du et al. (2002). This study achieved a reduction of 6.5-log CFU/spotted site L. monocytogenes on fresh apples (Du et al., 2002). The survival of L. monocytogenes on different spots, including the calyx, stem cavity, and pulp surface of apples, was also studied. L. monocytogenes attached to the pulp skin were concluded to be further inactivated by gaseous ClO₂. Park and Kang (2017) reported that gaseous ClO₂ could achieve a 3.5 log CFU/cm² reduction of L. monocytogenes under 20 parts per million by volume (ppmv) for 15 min. Lee et al. (2006) demonstrated that Alicyclobacillus acidoterrestis spores were reduced by 4.5 log CFU/apple by low release gaseous ClO₂ sachet for 3 h. Treatment with low-release ClO₂ gas sachets did not affect the visual quality of apples, whereas medium and high release sachets helped with the development of small black spots on apple skin. Sy et al. (2005) studied the decay microorganisms' survival at 4.1 mg/L gaseous ClO₂ treatment for 25 min. A 1.68-log CFU/piece reduction of total yeasts and molds was achieved. The treated apples were consistently judged slightly but significantly ($\alpha = 0.05$) poorer in appearance, color, and overall quality. But the ratings from the sensory panel did not fall below "neither like nor dislike." These findings agree with the conclusion that gaseous ClO₂ would effectively inactivate L. monocytogenes on fresh apples. However, it is not clear whether the apple quality was sacrificed and what ClO₂ concentrations may damage the quality.

Decay microorganisms are one of the biggest industry concerns as they cause food waste and economic losses. Gaseous ClO_2 has been reported to inactivate yeasts and molds, which may help to extend the shelf-life of apples. Application of gaseous ClO_2 on reducing decay microorganisms of jujube fruit and kiwifruit in cold storage was studied by Park et al. (2019, 2020). An obvious increase in the quality of jujube fruit was observed with a reduction of 1.1-log CFU/g of total bacteria under 50 mg/L gaseous ClO_2 at $2 \pm 1^{\circ}C$ (Park et al., 2020). Similarly, Park et al. (2019) indicated that decay incidence and growth of microorganisms were reduced, and the ripening

TABLE 1 | Gaseous food safety interventions for bacteria decontamination on fresh apples.

Interventions	Cold storage highlighted	Food commodity	Pathogen of concern	Conditions	Generation method	Sample mass	Log reduction	Impact on produce quality	References
Gaseous									
Chlorine dioxide (ClO ₂)		Fresh apples	Listeria monocytogenes	1–8 mg/L, 10–30 min, 21°C, RH = 90–95%	CIO ₂ generator	4 apples	Calyx cavity: 2.8–5.3 log CFU/spotted site; Stem catity: 2.2–5.0 log CFU/spotted site; Pulp surface: 3.5–6.5 log CFU/spotted site.	NM*	Du et al., 2002
		Fresh apples	Escherichia coli O157:H7	1.1–18.0mg/L, 10–30 min, 21°C, RH = 90–95%	ClO ₂ generator	4 apples	Calyx cavity: 2.1–6.5 log CFU/site; Stem catity: 1.6–4.1 log CFU/site; Pulp skin: 2.8–7.3 log CFU/site.	NM	Du et al., 2003
		Fresh apples	Salmonella	1.4–4.1 mg/L, 6–25 min, 22 ± 1°C, RH = 35–68%	CIO ₂ gas sachets	3 apples	3.21–4.21 log CFU/piece	Subjective evaluation revealed that treatment of apples with 4.1 mg/L ClO ₂ gas for 25 min at 58% relative humidity caused the formation of small brown spots on the skin. The appearance of apples treated with 1.4 and 2.7 mg/L ClO ₂ at 65 to 68% relative humidity was unaffected.	Sy et al., 2005
			Total yeasts and molds				1.09-1.68 log CFU/piece		
		Fresh apples	Alicyclobacillus acidoterrestis	0.39–6.55 mg/L peak concentration, 30 min–3 hrs, 22 ± 2°C	CIO ₂ gas sachets	1 apple	2.7–5 log CFU/piece	Treatment with low-release ClO ₂ gas sachets did not affect the visual quality of apples, whereas medium and high-release sachets helped develop small black spots on apple skin.	Lee et al., 2006
		Fresh apples	Listeria monocytogenes	20 ppmv, 5–15 min, 22 ± 2°C, RH = 90 ± 2%	CIO ₂ generator	5 × 2 cm pieces	1.47–3.50 log CFU/cm ²	NM	Park and Kang 2017
			Escherichia coli 0157:H7				1.39–4.72 log CFU/cm ²		
			<i>Salmonella</i> Typhimurium				1.25–3.95 log CFU/cm ²		
Dzone (O ₃)	Cold storage (4–6°C)	Fresh apples	Fungi	1 μl/L for 1 min every 12 hr, 84 days, 4–6°C	O ₃ generator	5 kg	A larger portion of infected apples within the group of ozonated fruits.	Ozone at 1 ppm was unsuccessful in terms of inhibition of fungal disease. However, utilization of ozone slowed down the ripening of apples.	Antos et al., 2018

(Continued)

Food Safety in Apple Storage

Interventions	Cold storage highlighted	Food commodity	Pathogen of concern	Conditions	Generation method	Sample mass	Log reduction	Impact on produce quality	References
	Cold storage (sample conditioned at 4°C)	Fresh apples	Listeria monocytogenes	23 ppm. 20 min, > 4°C, RH > 85% condensation on the apple surfaces	Forced air ozone reactor	W	4.26-5.21 log CFU/apple	W	Murray et al., 2018
	Controlled atmosphere (CA) cold storage (2% O ₂ , 1% CO ₂ , 0.6°C)	Fresh apples	Listeria innocua	50.0–87.0 ppb, 50.0–87.0 ppb, 30 weeks, 0.6°C, RH was not actively controlled and expected to be 95% or higher	O ₃ generator	120 apples	2.5-3.0 Log ₁₀ CFU/apple	Application of gaseous ozone in CA storage did not cause ozone burn or any other unintended side effect on apple fruit quality.	Sheng et al., 2018
			Total bacteria Total yeasts & molds	1			~1 Log ₁₀ CFU/apple ~0.6 Log ₁₀ CFU/apple		
		Fresh apples	Listeria monocytogenes	77 ppm ± 2 ppm, 15min	O ₃ generator	10 apples	~3 log CFU/apple	WZ	Arévalo Camargo et al., 2019
	Cold storage (12–13°C)		Lactobacillus	5 ppm, 40 min, 12–13°C, RH = 55–57%	Forced air ozone reactor	540 kg apples	> 1.5 log CFU/apple		

|--|

process was retarded under 30 mg/L gaseous ClO_2 treatment for 30 min. Reductions of 1 log CFU/g, 1.4 log CFU/g, and 0.6 log CFU/g were achieved on total bacteria, total yeasts, and total molds of kiwifruit, respectively. These results demonstrated that gaseous ClO_2 treatment during cold storage could be a promising decontamination method to reduce microbial load on fruits and maintain the quality.

However, there is a knowledge gap between lab-scale experiments and commercial-scale applications. Predictive models can be a useful tool to bridge the gap. The target reduction of 3-log of pathogens on foods and food contact surfaces and the lab-scale experimental data can be collected to establish the models (Gombas et al., 2017). By modeling the inactivation response of *L. innocua* under different doses, the amount of gaseous ClO_2 needed in the scale-up study can be calculated via the models. The final step is to integrate gaseous ClO_2 into the commercial CA cold storage for the decontamination of the *Listeria*-inoculated apples with the predicted conditions. As a result, the fresh apple industry can use the validated models and the engineering setup to apply gaseous ClO_2 disinfection during their long-term CA storage.

Gaseous Ozone (O₃)

Gaseous O_3 is one of the most powerful oxidizers among food industrial-use sanitizers. The main advantages of O_3 are the higher efficacy at low concentration over other antimicrobial agents and no residue formation because of decomposition to oxygen. Due to its high reactive and explosive character, O_3 is unstable and can only be generated right before use. Numerous studies have demonstrated the efficacy of O_3 inactivation on *L. monocytogenes* (Murray et al., 2018; Sheng et al., 2018).

Several studies integrated gaseous O3 into the RA or CA cold storage of fresh apples for bacteria inactivation. Murray et al. (2018) reported that 23 ppm of forced air ozone treatment for 20 min could result in 3.07 log CFU/apple reductions of L. monocytogenes on fresh apples taken out of the fridge at 4°C. A commercial-scale ozone treatment on fresh apples was conducted to inactivate L. innocua and total bacteria, yeasts, and molds during CA cold storage. L. innocua was reduced by 3.0 log CFU/apple under 50-87 ppb ozone treatment at 0.6°C for 30 weeks. Under the same condition, total bacteria and yeasts and molds were reduced approx. 1 and 0.6 log CFU/apple, respectively. Application of gaseous ozone in CA storage did not cause ozone burn or any other unintended side effect on apple fruit quality (Sheng et al., 2018). Another commercialscale research was conducted by Arévalo Camargo et al. (2019). A forced-air ozone reactor was used during the cold storage of fresh apples to decontaminate Lactobacillus, which was selected and validated as the surrogate of L. monocytogenes in the same study. Two plastic vented bins containing 540 kg of apples were treated with 5 ppm ozone for 40 min, resulting in more than 1.5 log CFU/apple reductions.

Even though gaseous ozone has been applied under semicommercial scale CA cold storage, ozone was found unstable since it decomposes fast after generation (Brodowska et al., 2018). In addition, a higher investment in equipment (generator and gas tanks) is required to set up the ozone system. As a strong oxidizer,

TABLE 1 | (Continued)

ozone is more corrosive, particularly on rubber, plastics, and steel (Smilanick, 2003). In the past, gaseous ozone treatments have "burned" overexposed apples during long-term storage (Antos et al., 2018). Therefore, future studies are needed to overcome the difficulties and apply gaseous ozone to control *L. monocytogenes* in CA cold storage.

Hurdle Technology

Hurdle technology combines different methods to preserve a higher quality of fresh produce for extended shelf-life or to achieve higher efficacy of bacterial decontamination to enhance food safety. Studies on the effectiveness of hurdle technology (gaseous intervention involved) against bacteria on produce are summarized in Table 2. Gaseous ClO2 (50 mg/L) and sodium diacetate (200 mg/kg) were combined with CA cold storage $(0 \pm 1^{\circ}C)$ of fresh walnuts to control mold during 135 d of storage. CA cold storage plus ClO₂ was the optimal treatment and kept the quality of fresh walnuts for 135 d at $0 \pm 1^{\circ}$ C, with the lowest mold incidence (5%), the highest firmness and contents of fat and melatonin, as well as the maximum peroxidase activity (Ma et al., 2020). Park et al. (2018) reported a hurdle technology of ClO₂ with UV-C radiation to inactivate L. monocytogenes on spinach leaves and tomato surfaces. The combination of UVC and 10 ppmv ClO2 were applied on 5×2 cm of samples (spinach leaves and tomatoes) for 20 min, which resulted in 4.32 log CFU/g reductions on spinach leaves and undetectable on tomato surfaces after treatment. In this study, the treatments did not significantly (p > 0.05) affect the color and texture of samples during storage at 7°C for 7 days. Therefore, the hurdle technology of multiple decontamination methods could potentially reduce L. monocytogenes in the apple packing process.

FEDERAL REGULATIONS

Food Safety Modernization Act

Ready-To-Eat (RTE) foods represent foods that are eaten without any further processing to reduce the microbiological hazards. RTE foods that have intrinsic characteristics (such as pH and water activity) can be natural or processed to prevent the growth of *L. monocytogenes*. As one of the RTE foods, apples are naturally preventing the growth of *L. monocytogenes* since the pH is less than 4.4 (U.S. Food and Drug Administration [FDA], 2017b). U.S. Food and Drug Administration [FDA] (2008) considers the adulteration of *L. monocytogenes* on a food product that contains more than 100 colony forming units (CFU) per gram of food when an RTE product does not support the growth of *L. monocytogenes* (Smith et al., 2018). Additionally, there is a zero-tolerance of *L. monocytogenes* if the RTE food supports *L. monocytogenes* growth.

Since fresh apples are considered both produce and Raw Agricultural Commodity (RAC), fresh apple packing house falls under the FDA Food Safety Modernization Act (FSMA) Final Produce Safety Rule (PSR). RAC means any food in its raw or natural state. All fruits, including fresh apples that are washed, colored, or treated in their unpeeled natural state prior to marketing, is considered as RAC (U.S. Food and Drug Administration [FDA], 2008). When a particular RAC is made into processed food, for example, irradiated papayas, the PSR applies only when the fresh papaya is a RAC before irradiation. When signed into law in 2011, FSMA highlighted the importance of preventive controls to reduce the incidence of food contamination that can lead to foodborne illness and outbreaks (U.S. Food and Drug Administration [FDA], 2011).

As a part of FSMA, PSR demonstrates the science-based requirements throughout the safe growing, harvesting, packing, and holding of produce grown for human consumption. The final rule went into effect in 2016. The rule requires the covered farms to take appropriate actions to minimize the risk of severe health consequences or death from the exposure to covered produce. It also requires the necessary prevention of the introduction of known or reasonably foreseeable hazards into the produce and providing suitable controls that save the produce from being adulterated. A Food Safety Plan (FSP), required by the FSMA Preventive Controls for Human Food (PCHF), documents a systematic approach to identify the food safety hazards that must be controlled to prevent or minimize the risk of foodborne illness. It is challenging for the produce industry to comply with the requirements since there is no "kill" step to eliminate pathogens. Therefore, identification of safety hazards and implementation of sufficient cleaning and sanitation preventive controls (i.e., safety interventions) draws great attention (U.S. Food and Drug Administration [FDA], 2016).

Residue Limits

The major ClO_2 disinfectant by-products (DBPs) of concern are chlorite (ClO^{2-}) and chlorate (ClO_3^{-}) ions, with no direct formation of organohalogen DBPs. Unlike the other disinfectants, the major ClO_2 DBPs are derived from the decomposition of the disinfectant as opposed to reaction with precursors (World Health Organization [WHO], 2000). The maximum contaminant level (MCL) of chlorite in drinking water, is 1.0 mg/L (U.S. Environmental Protection Agency [EPA], 2011).

In a recent study, the European Food Safety Authority investigated the presence of residues of chlorate in food and drinking water. The data showed that the chlorate exposure exceeded the tolerable daily intake has negatively impacted the iodine uptake, especially among infants and young children. In order to reduce the chlorate levels, the European Commission published new regulations of maximum residue levels for chlorate and perchlorate in foods in the summer of 2020. The maximum allowed level of chlorate on apples is 0.05 mg/kg. Perchlorate mainly affects fruits and vegetables. The maximum allowed level is 0.05 mg/kg. These new regulations highlighted the importance of monitoring chlorate and perchlorate residues after chlorine-based sanitation and reducing the concentration of disinfectant used in or on food products (European Commission [EC], 2020a,b).

Environmental Protection Agency Final Rule (EPA-HQ-OPP-2017-0063) was effective on December 26, 2018. 40 CFR Part 180 (Federal Register Number: 2018-27908) stated that "Residues of chlorate in or on tomato and cantaloupe are exempt

Guan et al.

10

Interventions	Cold storage highlighted	Food commodity	Pathogen of concern	Conditions	Generation method	Sample mass	Log reduction	Impact on produce quality	References
Hurdle technology									
Gaseous ozone (O ₃) and hot water		Cantaloupe melon	Mesophilic bacteria	Water (75°C) + air dry (15 min) + O ₃ (10,000 ppm, 30 min, 11°C, RH = 90–95%)	O ₃ generator	6 whole melons	3.8 log CFU/g	No evidence of damage in melons treated with hot water, ozone, or their combination and they maintained initial texture and aroma.	Selma et al., 2008
			Psychrotrophic bacteria				5.1 log CFU/g		
			Molds Coliforms				2.2 log CFU/g 2.3 log CFU/g		
Chlorine dioxide gas (ClO ₂) and aerosolized peracetic acid (PAA)		Spinach leaves	Escherichia coli O157:H7	80 ppm PAA + 5/10 ppmv ClO ₂ , 5–20 min, 22 ± 2°C, RH = 90 ± 2%	CIO ₂ generator + a commercial ultrasonic nebulizer	5 × 3 cm in size	0.9–5.4 log CFU/g	Combined treatment of CIO ₂ gas (10 ppmv) and aerosolized PAA (80 ppm) did not significantly (p > 0.05) affect the color and texture of samples during 7 days of storage.	Park and Kang, 2015
			<i>Salmonella</i> Typhimurium				0.8-5.1 log CFU/g		
			Listeria monocytogenes				0.3-4.1 log CFU/g		
		Tomatoes	Escherichia coli O157:H7			5 × 2 cm pieces	1.0-5.1 log CFU/g		
			<i>Salmonella</i> Typhimurium				0.9–5.2 log CFU/g		
			Listeria monocytogenes				0.4-4.5 log CFU/g		
CIO ₂ gas and freezing		Blueberry	Mesophilic aerobic bacteria (MAB)	ClO ₂ gas (4 mg/L, 12 h, 12– 14°C) + processing + freezing (-20°C quick, intermediate, slow)	CIO ₂ sachet	16 lugs of blueberries (~9.1 kg/lug)	2 log CFU/g	ClO ₂ gassing followed by quick freezing effectively meets the current microbiological standards being imposed by buyers of frozen blueberries.	Zhang et al., 2015
			Yeasts and molds				1 log CFU/g		
ClO ₂ gas, ultraviolet-C (UV-C) light, and fumaric acid		Plum	Escherichia coli O157:H7	15–30 ppmv CIO ₂ gas, 0.5% fumaric acid, and 10 kJ/m ² UV-C, 5–20 min, RH = 80%	CIO ₂ gas generator + UV germicidal lamps	20 ± 0.3 g	4.37-5.48 log CFU/g	The optimal treatment condition does not affect the quality of plum samples.	Kim and Song, 2017
			Listeria monocytogenes				5.36–6.26 log CFU/g		

(Continued)

Food Safety in Apple Storage

TABLE 2 | (Continued)

Interventions	Cold storage highlighted	Food commodity	Pathogen of concern	Conditions	Generation method	Sample mass	Log reduction	Impact on produce quality	References
CIO ₂ gas with UV-C radiation		Spinach leaves	Listeria monocytogenes	UVC + 10 ppmv ClO ₂ gas, 20 min, $22 \pm 1^{\circ}$ C, RH = 90 $\pm 2\%$	CIO ₂ generator + UV lamp	5 × 2 cm in size	$4.32\pm0.52\log$ CFU/g	Did not significantly (p > 0.05) affect the color and texture of samples during storage at 7°C for 7 days.	Park et al., 2018
		Tomato surfaces				5 × 2 cm pieces	Not Detectable (ND)		
UV + gaseous O ₃ + hydrogen peroxide		Fresh apples	Listeria monocytogenes	UV-C light (54-mJ cm ² dose), 6% (v/v) hydrogen peroxide, 2 g/h ozone, 30–120 s, 48°C, RH > 85%	UV-C lamps + ozone- emitting lamps + vaporizimg unit	3 apples	3 log CFU/apple	NM*	Murray et al., 2018
Gaseous ClO ₂ + an edible coating	Cold storage (6°C)	Cantaloupe	Salmonella	Gaseous ClO ₂ (5 mg/L, 4.5 h, 6°C, RH = 75%) + NatureSeal edible coating (NS) + cold storage (4°C)	CIO ₂ generator	10 whole cantaloupes	Negative for <i>Salmonella</i> after 21 days of storage (detection limit = 2 CFU/g)	For the sensory quality parameters analyzed (color, water loss, and texture), the samples treated with NatureSeal had significantly better quality (p > 0.05) than did the control samples.	Alicea et al., 2018
Gaseous CIO ₂ + cold storage	Cold storage (2°C)	Kiwifruit	Total bacteria	ClO ₂ (30 mg/L, 30 min, RH = 75– 80%) + 2 \pm 1°C	CIO ₂ generator	270 fruits	1 log CFU/g	Decay incidence and growth of microorganisms reduced, and the ripening process retarded.	Park et al., 2019
			Total yeasts Total molds				1.4 log CFU/g 0.6 log CFU/g		
Gaseous O ₃ + UV-C		Persimmon fruits	Fungi	O ₃ (9.81 mg/m ³ , 1–24) + UV-C (24 cm, 0.5 h)	Activated oxygen generator	6 fruits	99.58–100% killing rate	This non-thermal sterilization could alleviate astringency but hadn't significant effects on other properties, including color, moisture content, water activity, and protopectin.	Chen et al., 2020
Gaseous ClO ₂ + cold storage	Cold storage (2°C)	Jujube fruit	Total bacteria	10, 30, 50 mg/L, 2 \pm 1°C, RH = 80%	CIO ₂ generator	5 kg (35 fruits per sample)	1.1 log CFU/g	An obvious increase in quality.	Park et al., 2020
~			Total yeasts and molds				Significantly reduced		

11

TABLE 2 | (Continued)

Interventions	Cold storage highlighted	Food commodity	Pathogen of concern	Conditions	Generation method	Sample mass	Log reduction	Impact on produce quality	References
Gaseous ClO ₂ and sodium diacetate (SDA)	Controlled atmosphere (CA) cold storage (2% O ₂ + 25% CO ₂ , 0°C)	Fresh walnuts	Mold	CA + 50 mg/L ClO ₂ , 0 ± 1°C, 135 d, RH = 70–80%	CIO ₂ powder + water	200 fresh nuts	Mold in the CA + SDA, and CA + ClO ₂ treatments were not detected until day 135	CA + ClO ₂ was the optimal treatment and kept the quality of fresh walnuts for 135 d at $0 \pm 1^{\circ}$ C, with the lowest mold incidence (5%), the highest firmness, and contents of fat and melatonin, as well as the maximum POD activity.	Ma et al., 2020
				CA + 200 mg/kg SDA, 0 ± 1°C, 135 d, RH = 70–80%	Directly purchased				
Gaseous ClO ₂ + moisture + mild heat		Almond	Salmonella	ClO ₂ (20-g precursor dose) + moisture content (7%) + mild heat (40 \pm 1.5°C), 1-4 h	CIO ₂ sachet	400 g	2.0 log CFU/g	No visual damages were observed on almonds post-treatment	Rane et al., 2021
			Enterococcus faecium NRRL B-2354				1.6 log CFU/g		
Gaseous O ₃ + ultrasonic- assisted aerosolization sanitizer		Lettuce	Escherichia coli O157:H7	Gaseous O ₃ (4 and 8 ppm, 3 min) + sodium hypochlorite (SH, 100 and 200 ppm)/acetic acid (AA, 1% and 2%)/lactic acid (LA, 1% and 2%)	Ozone generator + ultrasonic- assisted nebulizer	10 g	0.7 log CFU/g	Quality analysis indicates that LA + 8 ppm ozone and SH + 8 ppm ozone did not negatively affect color, polyphenolic content, weight loss, and sensory properties; however, the levels of two individual phenolic responsible for phenylpropanoid synthesis were significantly increased after treatment with 2% LA + 8 ppm ozone.	Wang et al., 2021
			<i>Salmonella</i> Typhimurium				0.75–1.28 log CFU/g		
			Listeria monocytogenes				0.58 log CFU/g		
Gaseous ClO ₂ + 1- methylciclopropene (1-MCP)	Cold storage (4°C)	Sweet cherry	Fungi	ClO ₂ (30 μL/L) + 1-MCP (1 μL/L), 24 h, 4°C	Release from solid CIO ₂ + release from 1-MCP powder formulation	4 kg	11.7% decay incidence (more than 38.9% decrease)	Better improve the postharvest quality of sweet cherry fruit.	Zhao et al., 2021

December 2021 | Volume 12 | Article 782934

from the requirement of a tolerance when resulting from the application of gaseous chlorine dioxide as a fungicide, bactericide, and antimicrobial pesticide," which allows for the expanded use of gaseous ClO_2 on fresh produce. Other food commodities might be exempted with more data and scientific support in the future (U.S. Environmental Protection Agency [EPA], 2018).

Organic Production and Handling

The U.S. Department of Agriculture (USDA) has established a National Organic Program (NOP) rule to enforce organic production and handling requirements. The NOP provides the guidance of "The Use of Chlorine Materials in Organic Production and Handling" to state that approved chlorine materials may be utilized in direct contact with organic production according to label directions. Allowed chlorine materials in organic production are calcium hypochlorite, ClO₂, and sodium hypochlorite. Chlorine use must be immediately followed by a rinse sufficient to reduce chlorine levels on the product to potable water levels at the maximum residual disinfectant level of 4 mg/L for chlorine (as Cl₂) and 0.8 mg/L for ClO₂, which is currently established by the Environmental Protection Agency (EPA) at 40 CFR § § 141.2, 141.65 (U.S. Department of Agriculture [USDA], 2011; U.S. Environmental Protection Agency [EPA], 2011).

However, ClO_2 is currently allowed for use in liquid solution in crop production as a preharvest algicide, disinfectant, and sanitizer, including in irrigation system cleaning systems (7 CFR § 205.601(a)(2)(ii)); in organic livestock production for use in disinfecting and sanitizing facilities and equipment (7 CFR § 205.603 (a)(7)(ii)); and in organic handling for disinfecting and sanitizing food contact surfaces (7 CFR § 205.605(b)). For these uses, residual chlorine levels in the water cannot exceed the maximum residual disinfectant limit under the Safe Water Drinking Act. A petition was submitted to NOP to extend the use of ClO_2 in gaseous form for the antimicrobial treatment of products labeled "organic" or "made with organic [specified ingredients or food group(s)]" in 2015. This petition was transmitted to National Organic Standards Board (NOSB) in U.S. Department of Agriculture [USDA] (2018).

The current regulation status indicates that ClO_2 in its liquid form under the guidance has been considered organic production, whereas in its gaseous form has not yet been approved. More studies on gaseous ClO_2 and the demand for higher efficacy sanitation from the food industry may facilitate the approval of the petition.

 O_3 , as one of the approved chemicals for use in organic postharvest systems, is considered GRAS (Generally Recognized as Safe) for produce and equipment disinfection. Exposure limits for worker safety apply (U.S. Department of Agriculture [USDA], 2011). The Occupational Safety and Health Administration (OSHA) regulates employee exposure to O_3 gas through its Air Contaminants Standard, 29 CFR 1910.1000. The permissible exposure limit (PEL) is an 8-h, time-weighted average value of 0.1 part of O_3 per million parts of air (ppm) (Occupational Safety and Health Administration [OSHA], 1994).

CONCLUSION

During the postharvest packing process, a heat-based lethal treatment cannot be applied to fresh produce like apples. As a persistent and pathogenic microorganism, *L. monocytogenes* has caused high risk contamination in fresh produce packing facilities in previous outbreaks. The current packing process mostly relies on postharvest washing has been reported to be insufficient for produce decontamination. Additionally, the long-term CA cold storage of fresh apples provides optimal conditions for *Listeria* growth and persistence. Therefore, potential safety interventions to inactivate *L. monocytogenes* during cold storage are in great need.

Waterless safety intervention and hurdle technology can be future directions to help improve the apple decontamination efficiency. Water treatment has brought numerous problems like reacting with organic loads, cross-contamination, and abundant water usage. In comparison, waterless treatments may avoid the problems and increase the effectiveness of the antimicrobials. However, waterless interventions might have different problems like residue allowance, workers' safety concerns, etc. The related regulations are still undergoing review. Both water and waterless treatments lack methodological standards, making it hard to compare data from different studies.

The integration of gaseous ClO2 into industrial CA cold storage offers critical food safety benefits for fresh apples by reducing the risk of pathogen contamination during storage. But it is necessary to ensure that ClO_2 does not induce any lenticel breakdown nor bitter pit symptoms. Since the lenticels can harbor bacteria, thus protecting them from antimicrobial interventions, the gas interventions should inactivate pathogens without causing tissue damage. The overall fruit quality after gaseous ClO₂ treatment needs to be inspected for any negative impact. Dry media generation of ClO₂ avoids overdosing through control-released technology. However, there is a lack of knowledge with regards to the optimum initial dose to prevent any damage to the fruits. In addition, recent studies have concluded that a slow controlled release of ClO₂ using dry precursors resulted in undetectable amounts of chlorate and chlorite residues (Smith and Scapanski, 2020). The lack of chemical residue is very important in order to maintain industry standards. The new commercial-scale integration system could augment GMP safety plans by reinforcing critical control points that rely heavily on postharvest washing. Apple growers and processors can use this in a storage decontamination step as part of the hurdle technology safety plans, helping to secure food safety and reduce food waste and economic losses. Therefore, gaseous ClO₂ integrated into CA cold storage of fresh apples can potentially control L. monocytogenes.

Significant research is still greatly needed to develop effective methods to reduce microbial loads on fresh apples. Critical aspects, including surface characteristics of apples, commercial-scale validation of the intervention, intervention implementation/integration to the current existing apple packing process, and the impact of the interventions on final apple quality, should be taken into consideration.

AUTHOR CONTRIBUTIONS

JG contributed to the conceptualization and design, reviewed the literature, prepared the figures and tables, and wrote the original draft of the manuscript. AL contributed to the conceptualization and design, and wrote, reviewed, and edited the manuscript. BR and SS wrote, reviewed, and edited the manuscript. JT supervised the data and wrote, reviewed, and edited the manuscript. VW contributed to the conceptualization, supervised the data, carried out the project administration,

REFERENCES

- Alicea, C., Annous, B. A., Mendez, D. P., Burke, A., and Orellana, L. E. (2018). Evaluation of hot water, gaseous chlorine dioxide, and chlorine treatments in combination with an edible coating for enhancing safety, quality, and shelf life of fresh-cut cantaloupes. *J. Food Protect.* 81, 534–541. doi: 10.4315/0362-028X. JFP-17-392
- Angelo, K. M., Conrad, A. R., Saupe, A., Dragoo, H., West, N., Sorenson, A., et al. (2017). Multistate outbreak of *Listeria monocytogenes* infections linked to whole apples used in commercially produced, prepackaged caramel apples: United States, 2014-2015. *Epidemiol. Infect.* 145, 848–856. doi: 10.1017/ S0950268816003083
- Antos, P., Piechowicz, B., Gorzelany, J., Matłok, N., Migut, D., Józefczyk, R., et al. (2018). Effect of ozone on fruit quality and fungicide residue degradation in apples during cold storage. *Ozone Sci. Eng.* 40, 482–486. doi: 10.1080/01919512. 2018.1471389
- Arévalo Camargo, J., Murray, K., Warriner, K., and Lubitz, W. (2019). Characterization of efficacy and flow in a commercial scale forced air ozone reactor for decontamination of apples. *Lwt* 113:108325. doi: 10.1016/j.lwt.2019. 108325
- Artés, F., Gómez, P., Aguayo, E., Escalona, V., and Artés-Hernández, F. (2009). Sustainable sanitation techniques for keeping quality and safety of fresh-cut plant commodities. *Post. Biol. Technol.* 51, 287–296. doi: 10.1016/j.postharvbio. 2008.10.003
- Barrera, M. J., Blenkinsop, R., and Warriner, K. (2012). The effect of different processing parameters on the efficacy of commercial postharvest washing of minimally processed spinach and shredded lettuce. *Food Control* 25, 745–751. doi: 10.1016/j.foodcont.2011.12.013
- Beuchat, L. R., Nail, B. V., Adler, B. B., and Clavero, M. R. S. (1998). Efficacy of spray application of chlorinated water in killing pathogenic bacteria on raw apples, tomatoes, and lettuce. J. Food Protect. 61, 1305–1311. doi: 10.4315/0362-028X-61.10.1305
- Bridges, D. F., Rane, B., and Wu, V. C. H. (2018). The effectiveness of closedcirculation gaseous chlorine dioxide or ozone treatment against bacterial pathogens on produce. *Food Control* 91, 261–267. doi: 10.1016/j.foodcont.2018. 04.004
- Brodowska, A. J., Nowak, A., and Śmigielski, K. (2018). Ozone in the food industry: principles of ozone treatment, mechanisms of action, and applications: an overview. *Crit. Rev. Food Sci. Nutr.* 58, 2176–2201. doi: 10.1080/10408398.2017. 1308313
- Buchanan, R. L., and Phillips, J. G. (1990). Response surface model for predicting the effects of temperature pH, sodium chloride content, sodium nitrite concentration and atmosphere on the growth of *Listeria monocytogenes*. J. Food Protect. 53, 370–376. doi: 10.4315/0362-028x-53.5.370
- Chai, H. E., Hwang, C. A., Huang, L., Wu, V. C. H., and Sheen, L. Y. (2020). Feasibility and efficacy of using gaseous chlorine dioxide generated by sodium chlorite-acid reaction for decontamination of foodborne pathogens on produce. *Food Control* 108:106839. doi: 10.1016/j.foodcont.2019.106839
- Chen, X., Liu, B., Chen, Q., Liu, Y., and Duan, X. (2020). Application of combining ozone and UV-C sterilizations in the artificial drying of persimmon fruits. *Lwt* 134:110205. doi: 10.1016/j.lwt.2020.110205
- Connell, G. (1996). *The Chlorination/Chloramination Handbook*. Denver, CO: American Water Works Association.

funding acquisition, and resources, and wrote, reviewed, and edited the manuscript. All authors contributed to the article and approved the submitted version.

FUNDING

This work was supported by the United States Department of Agriculture National Institute of Food and Agriculture (USDA NIFA) Grant (grant number 2015-69003-32075).

- Deng, L. Z., Mujumdar, A. S., Pan, Z., Vidyarthi, S. K., Xu, J., Zielinska, M., et al. (2019). Emerging chemical and physical disinfection technologies of fruits and vegetables: a comprehensive review. *Crit. Rev. Food Sci. Nutr.* 60, 2481–2508. doi: 10.1080/10408398.2019.1649633
- Du, J., Han, Y., and Linton, R. H. (2002). Inactivation by chlorine dioxide gas (ClO₂) of *Listeria monocytogenes* spotted onto different apple surfaces. *Food Microbiol.* 19, 481–490. doi: 10.1006/fmic.2002.0501
- Du, J., Han, Y., and Linton, R. H. (2003). Efficacy of chlorine dioxide gas in reducing *Escherichia coli* O157:H7 on apple surfaces. *Food Microbiol*. 20, 583– 591. doi: 10.1016/S0740-0020(02)00129-6
- Dygico, L. K., Gahan, C. G. M., Grogan, H., and Burgess, C. M. (2020). The ability of *Listeria monocytogenes* to form biofilm on surfaces relevant to the mushroom production environment. *Int. J. Food Microbiol.* 317:108385. doi: 10.1016/j.ijfoodmicro.2019.108385
- European Commission [EC] (2020a). Maximum Levels of Perchlorate in Certain Foods. Available online at: https://eur-lex.europa.eu/legal-content/EN/TXT/ PDF/?uri=CELEX:32020R0685&qid=1591624227155&from=EN (accessed 24 July 2021).
- European Commission [EC] (2020b). Maximum Residue Levels for Chlorate in or on Certain Products. Available online at: https://eur-lex.europa. eu/legal-content/EN/TXT/PDF/?uri=CELEX:32020R0749&rid=1 (accessed 24 July 2021).
- Farber, J. M., and Peterkin, P. I. (1991). Listeria monocytogenes, a foodborne pathogen. Microbiol. Rev. 55, 476–511.
- Farber, J. N., Harris, L. J., Parish, M. E., Beuchat, L. R., Suslow, T. V., Gorney, J. R., et al. (2003). Microbiological safety of controlled and modified atmosphere packaging of fresh and fresh-cut produce. *Compreh. Rev. Food Sci. Food Safety* 2, 142–160. doi: 10.1111/j.1541-4337.2003.tb00032.x
- Galié, S., García-Gutiérrez, C., Miguélez, E. M., Villar, C. J., and Lombó, F. (2018). Biofilms in the food industry: health aspects and control methods. *Front. Microbiol.* 9:898. doi: 10.3389/fmicb.2018.00898
- Gombas, D., Luo, Y., Brennan, J., Shergill, G., Petran, R., Walsh, R., et al. (2017). Guidelines to validate control of cross-contamination during washing of freshcut leafy vegetables. *J. Food Protect.* 80, 312–330. doi: 10.4315/0362-028X.JFP-16-258
- Guan, J., Lacombe, A., Tang, J., Bridges, D. F., Sablani, S., Rane, B., et al. (2021). Use of mathematic models to describe the microbial inactivation on baby carrots by gaseous chlorine dioxide. *Food Control* 123:107832. doi: 10.1016/j.foodcont. 2020.107832
- Gurtler, J. B., Fan, X., Jin, T., and Niemira, B. A. (2019). Influence of antimicrobial agents on the thermal sensitivity of foodborne pathogens: a review. J. Food Protect. 82, 628–644. doi: 10.4315/0362-028X.JFP-18-441
- Hua, Z., Korany, A. M., El-Shinawy, S. H., and Zhu, M.-J. (2019). Comparative evaluation of different sanitizers against *Listeria monocytogenes* biofilms on major food-contact surfaces. *Front. Microbiol.* 10:2462. doi: 10.3389/fmicb. 2019.02462
- Kim, H. G., and Song, K. (2017). Combined treatment with chlorine dioxide gas, fumaric acid, and ultraviolet-C light for inactivating *Escherichia coli* O157:H7 and *Listeria monocytogenes* inoculated on plums. *Food Control* 71, 371–375. doi: 10.1016/j.foodcont.2016.07.022
- Lacombe, A., Antosch, J. G., and Wu, V. C. H. (2020). Scale-up model of forced air-integrated gaseous chlorine dioxide for the decontamination of lowbush blueberries. J. Food Safety 40:e12793. doi: 10.1111/jfs.12793

- Lee, S. Y., Dancer, G. I, Chang, S., Rhee, M. S., and Kang, D. H. (2006). Efficacy of chlorine dioxide gas against *Alicyclobacillus acidoterrestris* spores on apple surfaces. *Int. J. Food Microbiol.* 108, 364–368. doi: 10.1016/j.ijfoodmicro.2005. 11.023
- Leong, D., NicAogáin, K., Luque-Sastre, L., McManamon, O., Hunt, K., Alvarez-Ordóñez, A., et al. (2017). A 3-year multi-food study of the presence and persistence of *Listeria monocytogenes* in 54 small food businesses in Ireland. *Int. J. Food Microbiol.* 249, 18–26. doi: 10.1016/j.ijfoodmicro.2017.02.015
- Lum, G. B., DeEll, J. R., Hoover, G. J., Subedi, S., Shelp, B. J., and Bozzo, G. G. (2017). 1-Methylcylopropene and controlled atmosphere modulate oxidative stress metabolism and reduce senescence-related disorders in stored pear fruit. *Postharvest Biol. Technol.* 129, 52–63. doi: 10.1016/j.postharvbio.2017.03.008
- Ma, Y., Li, P., Watkins, C. B., Ye, N., Jing, N., Ma, H., et al. (2020). Chlorine dioxide and sodium diacetate treatments in controlled atmospheres retard mold incidence and maintain quality of fresh walnuts during cold storage. *Postharvest Biol. Technol.* 161:11063. doi: 10.1016/j.postharvbio.2019.111063
- Marik, C. M., Zuchel, J., Schaffner, D. W., and Strawn, L. K. (2020). Growth and survival of *Listeria monocytogenes* on intact fruit and vegetable surfaces during postharvest handling: a systematic literature review. *J. Food Protect.* 83, 108–128. doi: 10.4315/0362-028X.JFP-19-283
- Matereke, L. T., and Okoh, A. I. (2020). Listeria monocytogenes virulence, antimicrobial resistance and environmental persistence: a review. Pathogens 9:528. doi: 10.3390/pathogens9070528
- Mattheis, J. P., Rudell, D. R., and Hanrahan, I. (2017). Impacts of 1methylcyclopropene and controlled atmosphere established during conditioning on development of bitter pit in 'Honeycrisp' apples. *HortScience* 52, 132–137. doi: 10.21273/HORTSCI11368-16
- Menniti, A. M., Donati, I., and Gregori, R. (2006). Responses of 1-MCP application in plums stored under air and controlled atmospheres. *Postharvest Biol. Technol.* 39, 243–246. doi: 10.1016/j.postharvbio.2005.11.007
- Murray, K., Moyer, P., Wu, F., Goyette, J. B., and Warriner, K. (2018). Inactivation of *Listeria monocytogenes* on and within apples destined for caramel apple production by using sequential forced air ozone gas followed by a continuous advanced oxidative process treatment. *J. Food Protect.* 81, 357–364. doi: 10. 4315/0362-028X.JFP-17-306
- Murray, K., Wu, F., Shi, J., Jun Xue, S., and Warriner, K. (2017). Challenges in the microbiological food safety of fresh produce: limitations of postharvest washing and the need for alternative interventions. *Food Qual. Safety* 1, 289–301. doi: 10.1093/fqsafe/fyx027
- Neunlist, M. R., Federighi, M., Laroche, M., Sohier, D., Delattre, G., Jacquet, C., et al. (2005). Cellular lipid fatty acid pattern heterogeneity between reference and recent food isolates of *Listeria monocytogenes* as a response to cold stress. *Antonie Leeuwenhoek* 88, 199–206. doi: 10.1007/s10482-005-5412-7
- Occupational Safety and Health Administration [OSHA]. (1994). Occupational Safety and Health Administration's (OSHA) Regulations for Ozone. Available online at: https://www.osha.gov/laws-regs/standardinterpretations/1994-09-29-0 (accessed 25 July 2021).
- Park, H., Han, N., Kim, C. W., and Lee, U. (2019). Chlorine dioxide gas treatment improves the quality of hardy kiwifruit (*Actinidia arguta*) during storage. *For. Sci. Technol.* 15, 159–164. doi: 10.1080/21580103.2019.1636414
- Park, H., Kim, C. W., Han, N., Jeong, M., and Lee, U. (2020). Gaseous chlorine dioxide treatment suppresses decay and microbial growth in coldstored jujube fruit. *Hortic. Sci. Technol.* 38, 860–869. doi: 10.7235/HORT.20 200078
- Park, S. H., and Kang, D. H. (2015). Combination treatment of chlorine dioxide gas and aerosolized sanitizer for inactivating foodborne pathogens on spinach leaves and tomatoes. *Int. J. Food Microbiol.* 207, 103–108. doi: 10.1016/j. ijfoodmicro.2015.04.044
- Park, S. H., and Kang, D. H. (2017). Influence of surface properties of produce and food contact surfaces on the efficacy of chlorine dioxide gas for the inactivation of foodborne pathogens. *Food Control* 81, 88–95. doi: 10.1016/j.foodcont.2017. 05.015
- Park, S. H., Kang, J. W., and Kang, D. H. (2018). Inactivation of foodborne pathogens on fresh produce by combined treatment with UV-C radiation and chlorine dioxide gas, and mechanisms of synergistic inactivation. *Food Control* 92, 331–340. doi: 10.1016/j.foodcont.2018.04.059
- Pietrysiak, E., and Ganjyal, G. M. (2018). Apple peel morphology and attachment of *Listeria innocua* through aqueous environment as shown by scanning

electron microscopy. Food Control 92, 362-369. doi: 10.1016/j.foodcont.2018 .04.049

- Pietrysiak, E., Smith, S., and Ganjyal, G. M. (2019). Food safety interventions to control *Listeria monocytogenes* in the fresh apple packing industry: a review. *Compreh. Rev. Food Sci. Food Safety* 18, 1705–1726. doi: 10.1111/1541-4337. 12496
- Praeger, U., Herppich, W. B., and Hassenberg, K. (2018). Aqueous chlorine dioxide treatment of horticultural produce: effects on microbial safety and produce quality–A review. *Crit. Rev. Food Sci. Nutr.* 58, 318–333. doi: 10.1080/10408398. 2016.1169157
- Rane, B., Lacombe, A., Sablani, S., Bridges, D. F., Tang, J., Guan, J., et al. (2021). Effects of moisture content and mild heat on the ability of gaseous chlorine dioxide against Salmonella and Enterococcus faecium NRRL B-2354 on almonds. Food Control 123:107732. doi: 10.1016/j.foodcont.2020.107732
- Rodgers, S. L., Cash, J. N., Siddiq, M., and Ryser, E. T. (2004). A comparison of different chemical sanitizers for inactivating *Escherichia coli* O157:H7 and *Listeria monocytogenes* in solution and on apples, lettuce, strawberries, and cantaloupe. J. Food Protect. 67, 721–731. doi: 10.4315/0362-028X-67.4.721
- Ruiz-Llacsahuanga, B., Hamilton, A., Zaches, R., Hanrahan, I., and Critzera, F. (2021). Prevalence of *Listeria* species on food contact surfaces in Washington State Apple Packinghouses. *Appl. Environ. Microbiol.* 87:e02932-20. doi: 10. 1128/AEM.02932-20
- Selma, M. V., Ibáñez, A. M., Allende, A., Cantwell, M., and Suslow, T. (2008). Effect of gaseous ozone and hot water on microbial and sensory quality of cantaloupe and potential transference of *Escherichia coli* O157:H7 during cutting. *Food Microbiol.* 25, 162–168. doi: 10.1016/j.fm.2007.06.003
- Shen, C., Norris, P., Williams, O., Hagan, S., and Li, K. W. (2016). Generation of chlorine by-products in simulated wash water. *Food Chem.* 190, 97–102. doi: 10.1016/j.foodchem.2015.04.146
- Sheng, L., Edwards, K., Tsai, H. C., Hanrahan, I., and Zhu, M. J. (2017). Fate of Listeria monocytogenes on fresh apples under different storage temperatures. Front. Microbiol. 8:1396. doi: 10.3389/fmicb.2017.01396
- Sheng, L., Hanrahan, I., Sun, X., Taylor, M. H., Mendoza, M., and Zhu, M. J. (2018). Survival of *Listeria innocua* on Fuji apples under commercial cold storage with or without low dose continuous ozone gaseous. *Food Microbiol.* 76, 21–28. doi: 10.1016/j.fm.2018.04.006
- Sheng, L., Shen, X., and Zhu, M. J. (2020). Screening of non-pathogenic surrogates of *Listeria monocytogenes* applicable for chemical antimicrobial interventions of fresh apples. *Food Control* 110:106977. doi: 10.1016/j.foodcont.2019. 106977
- Singh, S., Maji, P. K., Lee, Y. S., and Gaikwad, K. K. (2021). Applications of gaseous chlorine dioxide for antimicrobial food packaging: a review. *Environ. Chem. Lett.* 19, 253–270. doi: 10.1007/s10311-020-01085-8
- Smilanick, J. L. (2003). "Use of ozone in storage and packing facilities," in Proceedings of the Washington Tree Fruit Postharvest Conference, Wenatche, WA, 1–10.
- Smith, A., Moorhouse, E., Monaghan, J., Taylor, C., and Singleton, I. (2018). Sources and survival of *Listeria monocytogenes* on fresh, leafy produce. *J. Appl. Microbiol.* 125, 930–942. doi: 10.1111/jam.14025
- Smith, D. J., and Scapanski, A. (2020). Distribution and chemical Fate of [36Cl]chlorine dioxide gas on avocados, eggs, onions, and sweet potatoes. J. Agric. Food Chem. 68, 5000–5008. doi: 10.1021/acs.jafc.0c01466
- Sun, X., Baldwin, E., and Bai, J. (2019). Applications of gaseous chlorine dioxide on postharvest handling and storage of fruits and vegetables–A review. *Food Control* 95, 18–26.
- Sy, K. V., McWatters, K. H., and Beuchat, L. R. (2005). Efficacy of gaseous chlorine dioxide as a sanitizer for killing *Salmonella*, yeasts, and molds on blueberries, strawberries, and raspberries. *J. Food Protect.* 68, 1165–1175. doi: 10.4315/0362-028X-68.6.1165
- Tree Top (2019). U.S. Apple Crop Forecast 2019/20. Available online at: https://foodingredients.treetop.com/fruit-ingredients-blog/Post/U.S.-Apple-Crop-Forecast-2019-2020/ (accessed 25 July 2021).
- U.S. Apple Association [USApple] (2021). *Industry at A Glance*. Available online at: https://usapple.org/industry-at-a-glance (accessed August 05, 2021).
- U.S. Centers for Disease Control and Prevention [CDC] (2011). Multistate Outbreak of Listeriosis Linked to Whole Cantaloupes from Jensen Farms, Colorado (FINAL UPDATE). Available online at: https://www.cdc.gov/listeria/ outbreaks/cantaloupes-jensen-farms/index.html (accessed 25 July 2021).

- U.S. Centers for Disease Control and Prevention [CDC] (2014). Multistate Outbreak of Listeriosis Linked to Commercially Produced, Prepackaged Caramel Apples Made from Bidart Bros. Apples (Final Update). Available online at: https: //www.cdc.gov/listeria/outbreaks/caramel-apples-12-14/index.html (accessed 11 July 2021).
- U.S. Centers for Disease Control and Prevention [CDC] (2021). *Listeria* (Listeriosis). Available online at: https://www.cdc.gov/listeria/index.html (accessed 25 July 2021).
- U.S. Department of Agriculture [USDA] (2011). National Organic Program (NOP) Guidance: The Use of Chlorine in Organic Production and Handling. Available online at: https://www.ams.usda.gov/sites/default/files/media/5026. pdf (accessed 24 July 2021).
- U.S. Department of Agriculture [USDA], (2018). National Organic Standards Board Handling Subcommittee Petitioned Material Proposal Sodium Chlorite, for the Generation of Chlorine Dioxide Gas. Available online at: https://www.ams.usda.gov/sites/default/files/media/ HSSodiumChloriteChlorineDioxideGasPropOct2018Web.pdf (accessed 24 July 2021).
- U.S. Environmental Protection Agency [EPA] (2011). 40 CFR part 141 National Primary Drinking Water Regulations. Available online at: https://www.epa.gov/sites/default/files/2015-11/documents/howepargulates_ cfr-2003-title40-vol20-part141_0.pdf (accessed 24 July 2021).
- U.S. Environmental Protection Agency [EPA] (2018). Chlorate; Pesticide Exemptions From Tolerance. Available online at: https://www.federalregister. gov/documents/2018/12/26/2018-27908/chlorate-pesticide-exemptions-fromtolerance (accessed 25 July 2021).
- U.S. Food and Drug Administration [FDA] (2008). COMPLIANCE POLICY GUIDE (CPG) Sec 555.320 Listeria monocytogenes. Available online at: https://www.fda.gov/regulatory-information/search-fda-guidancedocuments/cpg-sec-555320-listeria-monocytogenes#III_B (accessed 25 July 2021).
- U.S. Food and Drug Administration [FDA] (2011). *Food Safety Modernization Act* (*FSMA*). Available online at: https://www.fda.gov/food/guidance-regulation-food-and-dietary-supplements/food-safety-modernization-act-fsma (accessed 25 July 2021).
- U.S. Food and Drug Administration [FDA] (2014). Chapter V. Methods to Reduce/Eliminate Pathogens from Produce and Fresh-Cut Produce. Available online at: http://wayback.archive-it.org/7993/20170111183954/http: //www.fda.gov/Food/Food/ScienceResearch/SafePracticesforFoodProcesses/ ucm091363.htm (accessed 19 October 2020).
- U.S. Food and Drug Administration [FDA] (2016). FSMA Final Rule on Produce Safety. Available online at: https://www.fda.gov/food/food-safetymodernization-act-fsma/fsma-final-rule-produce-safety (accessed 25 July 2021).
- U.S. Food and Drug Administration [FDA] (2017a). Jack Brown Produce, Inc. Recalls Gala, Fuji, Honeycrisp and Golden Delicious Apples Due to Possible Health Risk. Available online at: https://www.fda.gov/safety/recallsmarket-withdrawals-safety-alerts/jack-brown-produce-inc-recalls-gala-fujihoneycrisp-and-golden-delicious-apples-due-possible-health (accessed 25 July 2021).
- U.S. Food and Drug Administration [FDA] (2017b). Control of Listeria monocytogenes in Ready-To-Eat Foods: Guidance for Industry Draft Guidance. Available online at: https://www.fda.gov/files/food/published/Draft-Guidancefor-Industry--Control-of-Listeria-monocytogenes-in-Ready-To-Eat-Foods-%28PDF%29.pdf (accessed 25 July 2021).

- U.S. Food and Drug Administration [FDA] (2019a). North Bay Produce Voluntarily Recalls Fresh Apples Because of Possible Health Risk. Available online at: https://www.fda.gov/safety/recalls-market-withdrawals-safety-alerts/northbay-produce-voluntarily-recalls-fresh-apples-because-possible-health-risk (accessed 25 July 2021).
- U.S. Food and Drug Administration [FDA] (2019b). Listeria (Listeriosis). Available online at: https://www.fda.gov/food/foodborne-pathogens/listerialisteriosis (accessed 25 July 2021).
- Walker, S. J., Archer, P., and Banks, J. G. (1990). Growth of *Listeria monocytogenes* at refrigeration temperatures. *J. Appl. Bacteriol.* 68, 157–162.
- Wang, J., Zhang, Y., Yu, Y., Wu, Z., and Wang, H. (2021). Combination of ozone and ultrasonic-assisted aerosolization sanitizer as a sanitizing process to disinfect fresh-cut lettuce. *Ultrason. Sonochem.* 76:105622. doi: 10.1016/j. ultsonch.2021.105622
- World Health Organization [WHO] (2000). Environmental Health Criteria 216 Disinfectants and Disinfectant By-Products. Available online at: http://apps.who.int/iris/bitstream/handle/10665/42274/WHO_EHC_216. pdf;jsessionid=B9CAC5ACDD3E141BC4A84A6FD48E9464?sequence=1 (accessed July 25, 2021).
- Wu, V. C. H., and Rioux, A. (2010). A simple instrument-free gaseous chlorine dioxide method for microbial decontamination of potatoes during storage. *Food Microbiol.* 27, 179–184.
- Zhang, L., Yan, Z., Hanson, E. J., and Ryser, E. T. (2015). Efficacy of chlorine dioxide gas and freezing rate on the microbiological quality of frozen blueberries. *Food Control* 47, 114–119. doi: 10.1016/j.foodcont.2014. 06.008
- Zhang, W., Cao, J., and Jiang, W. (2021). Application of electrolyzed water in postharvest fruits and vegetables storage: a review. *Trends Food Sci. Technol.* 114, 599–607. doi: 10.1016/j.tifs.2021. 06.005
- Zhao, H., Fu, M., Du, Y., Sun, F., Chen, Q., Jin, T., et al. (2021). Improvement of fruit quality and pedicel color of cold stored sweet cherry in response to pre-storage 1-methylciclopropene and chlorine dioxide treatments: combination treatment of 1-MCP plus ClO₂ improves postharvest quality of sweet cherry fruit. *Sci. Hortic.* 277:109806. doi: 10.1016/j.scienta.2020.1 09806

Conflict of Interest: The authors declare that the research was conducted in the absence of any commercial or financial relationships that could be construed as a potential conflict of interest.

Publisher's Note: All claims expressed in this article are solely those of the authors and do not necessarily represent those of their affiliated organizations, or those of the publisher, the editors and the reviewers. Any product that may be evaluated in this article, or claim that may be made by its manufacturer, is not guaranteed or endorsed by the publisher.

Copyright © 2021 Guan, Lacombe, Rane, Tang, Sablani and Wu. This is an openaccess article distributed under the terms of the Creative Commons Attribution License (CC BY). The use, distribution or reproduction in other forums is permitted, provided the original author(s) and the copyright owner(s) are credited and that the original publication in this journal is cited, in accordance with accepted academic practice. No use, distribution or reproduction is permitted which does not comply with these terms.