Published in final edited form as:

Genet Med. 2021 December; 23(12): 2324-2334. doi:10.1038/s41436-021-01268-w.

# The persistent lack of knowledge and misunderstanding of the Genetic Information Nondiscrimination Act (GINA) more than a decade after passage

Andrea Lenartz, MPH<sup>1</sup>, Aaron M. Scherer, PhD<sup>2</sup>, Wendy R. Uhlmann, MS, CGC<sup>3</sup>, Sonia M. Suter, JD, MS<sup>4</sup>, Colleen Anderson Hartley<sup>5</sup>, Anya E.R. Prince, JD, MPP<sup>\*,6</sup>

<sup>1</sup>University of Iowa College of Public Health

<sup>2</sup>Department of Internal Medicine, University of Iowa

<sup>3</sup>Department of Internal Medicine, Division of Genetic Medicine, Department of Human Genetics, Center for Bioethics and Social Sciences in Medicine, University of Michigan School of Medicine

<sup>4</sup>The George Washington University Law School

<sup>5</sup>University of Iowa College of Law

<sup>6</sup>University of Iowa College of Law

## **Abstract**

**Purpose:** More than a decade after the Genetic Information Nondiscrimination Act (GINA) was passed, there is a paucity of research on the general public's awareness of GINA. This study's objective was to assess knowledge of GINA and concerns of genetic discrimination.

**Methods:** A quota-based sample of U.S. adults (N=421) was recruited via Qualtrics Research Services to complete an online survey.

**Results:** Overall, participants had a mean age of 43.1 (SD=13.9), 51.8% identified as female, 63.1% identified as non-Hispanic White, and 38.4% had 4-year college degree. Respondents reported relatively low subjective knowledge of GINA (M=3.10, SD=1.98; 7-point Likert scale).

#### AUTHOR INFORMATION

Conceptualization: A.L., A.S., W.U., S.S., C.A., & A.P.; Formal analysis: A.S., A.P.; Funding acquisition: A.P.; Writing – original draft: A.L., C.A., A.P.; Writing – review & editing: A.L., A.S., W.U., S.S., C.A., & A.P.

Authors declare no conflict of interests.

#### DATA AVAILABILITY

The survey instrument is available in the supplementary materials and the survey data and Stata syntax is available upon request from the corresponding author.

### ETHICS DECLARATION

The survey received approval as an exempt study by the University of Iowa IRB. At the beginning of the survey respondents were informed of the voluntary nature of the study, assured that no personal information would be collected, and provided with contact information for the principal investigator and IRB. Consent was presumed for those who continued to complete the survey. Compensation of a cash honorarium was provided through Qualtrics to those who completed the entire survey.

Conflicts of Interest

The authors have no conflicts of interest to declare.

Users may view, print, copy, and download text and data-mine the content in such documents, for the purposes of academic research, subject always to the full Conditions of use:http://www.nature.com/authors/editorial\_policies/license.html#terms

<sup>\*</sup>Corresponding author: anya-prince@uiowa.edu, (319) 335-9060.

Among respondents reporting high subjective knowledge of GINA (16.2%), 92.6% incorrectly reported or did not know that GINA does not cover life, long-term care, and disability insurance, and this number was 82.4% for auto or property insurance. Respondents were relatively likely to decline genetic testing due to concerns about results being used to determine eligibility for employment (M=4.68, SD=1.89) or health insurance (M=4.94, SD=1.73). There were few consistent demographic associations with either subjective or objective knowledge of GINA.

**Conclusion:** This study highlights continued public concern of genetic discrimination and a lack of awareness and understanding of GINA and its scope of protections.

## INTRODUCTION

The Human Genome Project was intended to promote health through a greater understanding of genetics and increased access to genetic testing. However, there was public concern that results could be used to discriminate. Anecdotal evidence suggested that some discrimination by health insurers and employers was occurring and that some individuals were avoiding genetic testing and research out of fear of potential negative consequences. This was supported by empirical studies examining decision factors related to refusing genetic testing which indicated that individuals were worried about genetic discrimination 2,3,4 or confidentiality. Studies highlighted concerns about the use of genetic information across employment and different insurance types. 3,7

In response to those concerns, Congress passed the Genetic Information Nondiscrimination Act (GINA) in 2008.<sup>8</sup> The law recognized the importance and benefits of genetic testing and prohibited genetic discrimination in health insurance and employment.<sup>8</sup> Specifically, health insurers may not underwrite or set premiums based on genetic information.<sup>9</sup> For employers, the law prevents entities from making decisions, such as hiring or pay, based on genetic information.<sup>9</sup> GINA also limits the ability of covered health insurers and employers to collect genetic information, which includes genetic test results and family medical history—although use of this information is allowable in some situations where sharing of medical information is common and necessary, such as for insurance billing or family medical leave requests.

There are several important exceptions to GINA's scope. First, in employment, the act does not apply to employers with fewer than 15 employees and does not cover federal employees, although they have some protection through executive order. Second, GINA applies to health insurance, but long-term care (LTC), life, and disability insurances are not included. Finally, GINA does not apply to the military and associated health insurances (e.g. Tricare), although other laws and policy provide some relevant protections. 11

GINA defines genetic information broadly to include family members' medical history because this could be a proxy for one's own genetic predispositions; however, it draws a distinction between predictive information, which GINA protects, and manifested conditions (having symptoms), which GINA does not protect. In contrast, the Affordable Care Act (ACA) does address use of manifested conditions in health insurance. Thus, GINA and the ACA work together with GINA preventing health insurers from considering predictive genetic information and the ACA preventing them from taking into account preexisting

conditions, including genetic information and manifested conditions. <sup>10</sup> Relatedly, the Health Information Portability and Accountability Act (HIPAA) governs the privacy of health information in the healthcare setting. However, the law does little to fill in the gaps of GINA since individuals must often sign a waiver of HIPAA privacy rights when applying for insurances other than health.

Some studies have concluded that GINA may not be realizing its full intent due to the public's lack of knowledge about the law.<sup>12</sup> In the decade following GINA's passage, the few quantitative studies evaluating different groups' awareness of GINA show a lack of knowledge of the act and its scope among healthcare providers<sup>13,14,15</sup>, patients<sup>12,16,17</sup>, and subsets of the general population<sup>18,19</sup> (Table 1), with the latter having the lowest rates of knowledge of GINA. When surveys asked about specific provisions of GINA, few respondents in both provider and patient surveys could correctly identify the protections.<sup>17,18</sup> Perhaps because of this low knowledge of GINA, fear of genetic discrimination continues to serve as a barrier for many for utilizing genetic testing.<sup>17,20,21</sup> (Table 1) Healthcare providers also report concerns of genetic discrimination against patients.<sup>13,22,23,24,25</sup>

Previous studies on fear of genetic discrimination and knowledge of GINA have generally been limited because they have focused on specific patient or provider populations. A handful of studies have surveyed the general public but were limited either by not asking questions about objective GINA knowledge<sup>19</sup> or by not measuring or fully reporting sample demographics. <sup>18,19,26</sup> Thirteen years after GINA, this study was designed to assess current knowledge and understanding of GINA and concerns of genetic discrimination in the general population. We sought to include diverse respondents across age, gender, race, and education in order to assess whether both subjective and objective knowledge of the law, and concerns about genetic discrimination, varied across sub-populations.

#### **METHODS**

#### **Respondents and Procedures**

Quota-based sampling was used to recruit survey respondents through Qualtrics Research Services (n=421) between April 2–8, 2020. A sample size of 406 is needed to detect a mean difference of 0.50 between two groups with 80% power and alpha=0.05. Inclusion criteria were U.S. residence and aged 18 years. Quotas were created for gender, age, race, ethnicity, educational attainment, and total household income to ensure that respondent characteristics mirrored population rates. Out of 586 respondents, 96 did not reach the end of the survey and 69 were excluded for providing low quality responses, resulting in a final sample size of 421 respondents (71.8% completion rate). Respondents were compensated based on their panel agreement with Qualtrics.

#### Measures

The survey included validated survey measures identified from the literature review, as well as novel questions developed by our study team. It had 58 questions, including multiple choice and Likert scale questions and sub-questions. (Supplementary Materials).

**Demographics**—Demographics included gender, age, race/ethnicity, education, and income in addition to demographics we hypothesized may impact knowledge of GINA or concern of genetic discrimination (Supplementary Materials). Notably, in addition to the screening demographics, political identity [7-point Likert scale with scale anchors of *Extremely liberal* (1) and *Extremely conservative* (7)] and religiosity [7-point Likert scale with scale anchors of *Not at all religious* (1) to *Very religious* (7)] were included since greater political conservatism and religiosity are associated with increased concern about personal liberty, which we hypothesize could be linked to concern about how genetic test results are used.<sup>27</sup>

**Knowledge of GINA**—Several questions assessed knowledge of GINA. After asking respondents broadly if they are aware of any laws that protect against the use of genetic information (Y/N/IDK), we asked about familiarity with specific laws (ACA, GINA, HIPAA) to measure respondents' subjective knowledge [7-point Likert scale with scale anchors of *Not at all familiar* (1) and *Extremely familiar* (7)]. Respondents were also asked about which areas GINA provides protection in: health insurance, employment, life insurance, LTC insurance, disability insurance, auto insurance, and property insurance. They could answer with *No*, *Yes*, or *I don't know* to each of those categories. The survey did not display correct answers after responses were submitted. Additionally, a measure of genetics literacy (nine T/F items) was included as a covariate in multiple regression.<sup>28</sup>

**Fear of genetic discrimination**—We also included several questions to assess respondents' concerns of discrimination. We first measured *perceived likelihood of privacy violations* in multiple areas to help contextualize responses regarding concerns about use of genetic information relative to other forms of personal information. Three items assessing concern over the privacy of their financial, medical, and genetic information were adapted from Dorsey et al.<sup>17</sup> We also developed two items similar to the Dorsey items measuring concern over privacy of their information in general and family medical history [7-point Likert scale with scale anchors of *Not at all concerned* (1) and *Very concerned* (7)].

Fear of genetic discrimination was assessed by first asking if respondents believed it was important to have laws that prevent genetic test results from being used by entities outside of the medical field. Respondents answered using a 7-point Likert scale with scale anchors of Not at all important (1) and Extremely important (7). Respondents were also asked if they believed it was likely their genetic information could be used to determine employment status and insurance coverage (health, life, disability, LTC). Finally, they were asked the likelihood that they would decline testing based on concerns of genetic test results being used to make decisions about employment or each of the four insurance-types [7-point Likert scales were also used with scale anchors of Not at all likely (1) and Very likely (7)].

## **Data Analysis**

Descriptive statistics were calculated for all demographics and measures of interest. One-sample t-tests, paired-sample t-tests, and chi-squared analyses were used to test for group differences and multiple linear regression analyses were used to identify significant

associations with our key measures of interest. All analyses were conducted using Stata 14.2 (College Station, TX).

**Recoded Variables**—To identify respondents' subjective knowledge of GINA, answers to the familiarity of GINA question were recoded with Likert scores of 1–2 (1-low subjective knowledge), 3–5 (2-moderate subjective), and 6–7 (3-high subjective knowledge).

Respondents' objective knowledge of GINA was coded as '1' if they correctly recognized that GINA covers health insurance and employment but not life, LTC, disability, auto, or property insurance and '0' if indicating any incorrect coverage or that they did not know the protections. Separate measures were created to assess the accuracy of whether GINA covers *employment and health insurance* (2=correctly indicating that GINA covers both, 1=correctly indicating one of the two, and 0=not indicating either or that they didn't know); *life, LTC, and disability insurances* (3=correctly indicating that GINA does not cover all three, 2=incorrectly indicating that GINA covers one of these, 1=incorrectly indicating that GINA covers all three or that they didn't know); or auto and property insurance (2=correctly indicating that GINA does not cover both, 1=correctly indicating GINA covers one of these, and 0=incorrectly indicating that GINA does not cover both, 1=correctly indicating GINA covers one of these, and 0=incorrectly indicating that GINA covers both or that they didn't know).

## **RESULTS**

### **Demographics**

Respondents had a mean (M) age of 43.1 years (standard deviation (SD)=13.9), with 51.8% identifying as female, 36.6% as non-White, and 38.4% had a four-year college degree or more (Table 2). Approximately 40% of respondents reported a household income below \$50,000 (Table 2). Respondents had a mean political ideology of 4.17 (SD=1.60) and mean religiosity of 3.97 (SD=2.06); both average responses were close to the mid-points of the scales. When asked to rate their overall health, 23.7% of respondents indicated they had poor or fair health, 39.5% good health, and 36.8% very good or excellent health. Other personal characteristics (e.g., occupation and history of genetic testing) were collected but were excluded from analyses due to insufficient numbers of respondents in these groups to achieve satisfactory statistical power (Supplementary Materials).

## **Knowledge of GINA**

Overall, individuals reported higher familiarity with HIPAA (M=4.19, SD=1.97), t(420)=-10.44, p<.001, and the ACA (M=4.75, SD=1.53), t(420)=-15.55, p<.001, than with GINA (M=3.10, SD=1.98). Of the 421 respondents, 195 (46.3%) reported low subjective knowledge of GINA, 158 (37.5%) reported moderate subjective knowledge, and 68 (16.2%) reported high subjective knowledge. When asked about specific provisions of GINA, the majority of respondents failed to correctly identify the law's protections (Figure 1). Indeed the majority of respondents chose I don't know for employment (54.2%) and all types of insurance—health (59.6%), life (61.1%), LTC (64.1%), disability (62.7%), auto (55.1%), and property (54.4%). The distribution of correct responses on the genetic literacy measures were fewer than 4 (19%), 5–6 (42%), and 7 or more (39%) (Table 2).

Of those who reported high subjective knowledge of GINA, 54.4% correctly identified that the law covers both health and employment,  $\chi^2(4,421)$ =76.6, p<0.001. Over half of respondents with high subjective knowledge (60.3%) incorrectly reported or did not know that GINA covers life, LTC, and disability insurance while only 7.4% correctly responded that the law does not cover any of these areas,  $\chi^2(6,421)$ =43.8, p<.001. Also, of this group, over half (54.4%) incorrectly believed or did not know that GINA covers auto and property while only 17.6% correctly reported that the law does not cover either of these areas,  $\chi^2(4,421)$ =36.5, p<.001.

The multivariable regression analysis for subjective knowledge of GINA revealed very few significant associations. Older age was associated with lower subjective knowledge of GINA (regression coefficient (B)=-0.05, p<0.001), while increased religiosity (B=0.19, p<0.001) and better self-reported health (B=.22, p=0.04) were associated with increased subjective knowledge of GINA (Table 3). Subjective and objective knowledge of genetics had divergent associations with the subjective GINA knowledge: greater *subjective* genetic knowledge was associated with greater subjective GINA knowledge (B=0.33, p=0.001), while greater *objective* genetic knowledge was associated with less subjective GINA knowledge (B=-2.67) p<0.001). Subjective GINA knowledge was the only significant association with any of the forms of objective GINA knowledge measures. Greater subjective GINA knowledge was associated with greater objective knowledge of GINA in the areas of health and employment (B=0.65, p<0.001), and the areas of life, LTC, and disability insurance (B=0.27, 0.001).

## Fear of genetic discrimination

Respondents were fairly concerned about the privacy of their information in general (M=5.48, SD=1.46) and their financial (M=5.71, SD=1.46), medical (M=5.35, SD=1.52), genetic (M=4.91, SD=1.66), and family history (M=5.04, SD=1.67) information specifically. Paired t-test analysis showed that respondents were less concerned about the privacy of their genetic information than the privacy of their general personal information, t(420)=-8.48, p<.001, financial information, t(420)=-10.68, p<.001, medical information, t(420)=-6.94, p<.001, or family medical history, t(420)=-2.23, p=.013. Although respondents were less concerned about genetic privacy than other forms of privacy, when asked how important they thought it was to have a law that prevented genetic test results from being used outside of the medical field, 80% were above scale midpoint (Figure 2). No demographic characteristics were significantly associated with concern about the privacy of their genetic information.

Overall, respondents believed that genetic information would be used to determine health (M=4.91, SD=1.74), disability (M=5.00, SD=1.66), LTC (M=5.02, SD=1.61), and life (M=5.11, SD=1.67) insurance coverage (Figure 2), but not employment (M=4.06, SD=1.86). Survey respondents were more likely to think genetic information would be used for health insurance coverage than employment decisions, t(420)=9.56, p<0.001. Respondents were also less likely to think that genetic information would be used to determine health insurance coverage than life insurance coverage, t(420)=-2.90, p=0.002. Higher self-reported health (B=.28, p=0.007), being more politically conservative (B=.13, p=0.048), and greater subjective knowledge (B=0.23, p<0.001) were associated with an increased belief that genetic information would be used in health insurance determinations (Table 3).

In addition, many respondents indicated that they would be likely to decline genetic testing due to concerns about how the test results would be used in employment (M=4.68, SD=1.89) and for health (M=4.94, SD=1.73), life (M=4.86, SD=1.78), LTC (M=4.90, SD=1.74), and disability (M=4.78, SD=1.79) insurances (Figure 2). Respondents were more likely to decline hypothetical genetic testing based on concerns about the test results impacting health insurance coverage compared to the results impacting employment, t(420)=3.40, p<0.001 or disability insurance coverage, t(420)=2.24, p=0.013. Identifying as male (B=0.46, p=.044) and increased belief that health insurers would use genetic information in determining health insurance coverage (B=0.31, p<0.001) were associated with increased intentions to decline genetic testing based on concerns about the test results impacting health insurance coverage (Table 3).

## DISCUSSION

This article reports on a general population-based study of the knowledge of GINA and fear of discrimination more than a decade after the law's implementation. Below we discuss key aspects of our main findings regarding knowledge of GINA and fear of genetic discrimination.

## Knowledge of GINA

Our primary finding is that knowledge of GINA continues to be low across the general population. The mean subjective knowledge with GINA was below the scale midpoint and only 34% or less of respondents provided a correct response to each objective question. Our results are consistent with earlier studies completed in the months and years following GINA's passage that found low rates of knowledge of GINA. Additionally, while previous research in this area has generally focused on specific groups, our use of a national sample that was generally representative across race, ethnicity, gender, education, and income highlights the pervasiveness of this lack of knowledge among the U.S. public.

This lack of knowledge of GINA is not readily explained by demographic characteristics. Our multivariable analysis identified few consistent associations with knowledge of GINA, highlighting that GINA knowledge appears to be limited across groups. Interestingly, religiosity, self-reported health, and age were the only demographics we found to be statistically significantly associated with subjective knowledge of GINA.

Survey respondents reported greater familiarity with other health-related laws, such as the ACA and HIPAA, than with GINA. This discrepancy in knowledge of health privacy laws is perhaps not surprising given differences in media coverage and public discussion of the ACA, and even HIPAA, compared to GINA. Future studies should also interrogate how knowledge of GINA compares to understanding of the Americans with Disabilities Act (ADA) in the employment context.

Furthermore, over 80% of our respondents reported low or moderate subjective knowledge of GINA. These findings parallel previous GINA studies which found low awareness of GINA ranging from 8.8% awareness<sup>18</sup> to 20% awareness. <sup>16,19</sup> Additionally, even in studies

of patient groups with a genetic condition, knowledge of GINA was still lower than that of other privacy laws (Table 1).<sup>17</sup>

A hypothesis for the lack of continued awareness of GINA in the general population is that it has not often been utilized. In the employment context, GINA has had limited impact. <sup>29,30</sup> While some employment cases have been brought, the majority of cases have related to employers collecting family medical history rather than discriminating on the basis of an employee's genetic test result. <sup>29,30</sup> While individuals can sue employers for violations of GINA, there is no private right of action against insurers, so all the case examples are from employment. Furthermore, in health insurance, the ACA significantly diminished the impact of GINA. <sup>10</sup> While GINA prevents health insurers from using predictive genetic information in underwriting, the ACA prevents them from using all pre-existing conditions, including manifested genetic conditions—thus impacting a greater portion of the general public. This likely helps explain both why the public may have low awareness of GINA and why there is greater knowledge of the ACA than GINA.

An important secondary finding of the survey is that even when respondents reported high subjective knowledge of GINA, they frequently did not have an accurate or complete understanding of the specific provisions of the law. Respondents with high subjective knowledge of GINA believed that the law had broader protections than it actually does. For example, they thought that the law covered life, LTC, disability, and even auto and property insurances. This finding is also supported by past literature with specific populations. For example, one study found that, overall, the majority of individuals affected by Huntington's Disease failed to correctly identify the law's protections. <sup>17</sup> (Table 1)

Our results raise the possibility that there needs to be both an increase in knowledge of GINA, but also clearer messaging of what the law covers. However, knowledge of both GINA and its specific provisions raises the possibility of a catch-22. GINA was passed in part to minimize fears of genetic discrimination.<sup>31</sup> Raising awareness of the law could potentially help to assuage the continuing fear of genetic discrimination that has occurred since GINA was passed. Yet making individuals aware of both the existence of GINA and the limited scope of its protections may lead to lower rates of testing or participation in research in the absence of expansion of GINA's protections.<sup>32</sup> For example, our study found that as respondents' subjective knowledge of GINA increased, the more likely they believed (incorrectly) that the law provided protections in life, LTC, and disability insurance. Other studies found that after being educated about GINA and its specific provisions, some people had fewer concerns, while others had more concerns. 21,26,33 Recently Florida passed a law barring life, LTC, and disability insurers from using genetic test results in underwriting.<sup>34</sup> Such an expansion of GINA's protections provides an opportunity for future research to help understand whether awareness or knowledge of more comprehensive protections alleviates discrimination concerns.

#### Fear of genetic discrimination

The survey highlights that the general population continues to have concerns about participating in genetic testing given potential privacy and discrimination risks. Perhaps surprisingly, respondents were less concerned about genetic privacy than they were the

privacy of other types of information, such as financial, medical, and even family medical history. One potential reason for this may be that most respondents may have never undertaken genetic testing, making any concerns about privacy of genetic information hypothetical, whereas they may have more experience with the other information categories.

Despite this lower concern for genetic privacy, respondents indicated that they were still worried about genetic discrimination, as 80% were above scale midpoint for the question about how important they thought it was to have a law that prevented genetic test results from being used outside of the medical field (Figure 2). Additionally, respondents believed that it was likely that genetic test results would be used in insurance and, to a lesser extent, employment. Since we did not provide respondents with the correct answers to the objective GINA questions, their reported concerns about genetic discrimination could be based on lack of knowledge or misunderstanding of GINA's protections. We found those with better self-reported health and with more conservative political identity were significantly more likely to think that genetic information would be used in health insurance determination. We also found that those identifying as male were significantly more likely to decline genetic testing out of concern for this use.

Most notably, a majority of respondents indicated that they would be likely to decline genetic testing due to discrimination fears, with 60% of respondents indicating they would be likely to decline testing out of concern for how the results would be used for employment and insurance coverage determinations (Figure 2). Thus, simply raising awareness that insurers might find genetic information useful, and that GINA does not protect this information outside of health insurance and employment, could potentially lead to increased fear of discrimination. Similar to the knowledge of GINA results, there were few significant associations with the belief that genetic information would be used in health insurance or with the intentions to decline genetic testing out of concern of such use (Table 3).

This study has several limitations. Sample recruitment occurred through an opt-in panel. Thus, respondents needed an internet-connected device and may not be as representative as a probability-based sample. Yet, this option allowed for testing in the general population with purposeful sampling across sub-populations and the lack of differences across subgroups suggest that the relative differences between measures would not change dramatically with a probability-based sample. Additionally, we were unable to test other respondent characteristics such as insurance status, history of genetic testing, or personal and family medical history, due to lack of statistical power. However, in subsequent analysis we have been able to study these respondent characteristics by combining data from this survey with another subsequent survey.<sup>35</sup> Briefly, we found that while those who had been offered or taken a genetic test had higher subjective and objective knowledge of GINA than those not offered testing, knowledge of GINA was still incredibly low across all populations. Finally, one limitation of the study is that, when assessing concern of genetic discrimination, we asked about the likelihood of declining hypothetical genetic testing. Responses may be different with a hypothetical scenario than when faced with real-world trade-offs between the benefits and risks of genetic testing; however, studies have found that individuals do decline genetic testing based on discrimination concerns in non-hypothetical scenarios.<sup>21</sup>

This study, as with others that have come before it, highlights a continued lack of awareness of GINA, including persistently limited understanding or knowledge of the law's scope of protections. Currently, the public may only learn about GINA when they seek a genetic test or participate in research and read the informed consent. However, this study suggests the possibility that we may be losing people before they even get to the informed consent stage if they worry about discriminatory use of genetic information and are unaware of, or misunderstand, GINA's protections. Perhaps a silver lining is that this knowledge gap seems to be across the board, without one population sub-group being particularly advantaged or disadvantaged in their knowledge of GINA. Our results highlight that raising awareness at the time of informed consent has not done enough to move the needle on public knowledge of GINA more than a decade after its passage. Further research is needed to understand the most effective ways of communicating information about the protections of GINA in ways to avoid counter-productive reactions where increased knowledge of GINA can be associated with greater fear of discrimination.

## **Supplementary Material**

Refer to Web version on PubMed Central for supplementary material.

## **ACKNOWLEDGEMENTS**

Research reported in this publication was supported by the National Human Genome Research Institute of the National Institutes of Health under Award Number R00HG008819. The content is solely the responsibility of the authors and does not necessarily represent the official views of the National Institutes of Health. The authors would like to thank the Iowa Social Science Research Center for their survey support.

# Supplemental info about conflicts:

Andrea Lenartz

In the last three years, Andrea Lenartz has received compensation from the Council of State and Territorial Epidemiologists, University of Iowa College of Law, University of Iowa Graduate College, Iowa Cancer Registry, and the Midwest Public Health Training Center.

Aaron Scherer

In the last three years, Aaron Scherer has received compensation from the University of Iowa. His work has been funded by NIH, CDC, NSF, and VA.

Wendy Uhlmann

In the last three years, Wendy Uhlmann has received compensation from the University of Michigan. She also received payment from the Government & Public Advocacy Committee of the American Society of Human Genetics in relation to committee work in January 2020. Her work has been funded by NIH.

Sonia Suter

In the last three years, Sonia Suter has received compensation from The George Washington University School of Law and Oxford University Press. She has also received honoraria of \$2000 or less from Illumina (2020), University of Pittsburgh (2019), and Dana Farber (2018).

#### Colleen Anderson Hartley

In the last three years, Colleen Anderson Hartley has received compensation from LexisNexis, University of Iowa College of Law, and Davis Brown Law Firm

#### Anya Prince

In the last three years, Anya Prince has received compensation from the University of Iowa College of Law. She has received honoraria of \$1000 or less from NSGC (2018&2019), Actuarial Research Corporation (2019), Actex (2020), UC San Fransisco (2021), and Lurie Childrens (2021). In the near future she expects to receive honoraria from Mass Brigham General, University of Connecticut School of Law, and the International Insurance Society. Her research has been funded by NIH.

#### REFERENCES

- Faces of Genetic Discrimination How Genetic Discrimination Affects Real People. National Partnership for Women & Families on behalf of the Coalition for Genetic Fairness. (2004).
- 2. Hall MA, McEwen JE, Barton JC, et al. Concerns in a primary care population about genetic discrimination by insurers. Genet Med. (2005);7(5):311–16. [PubMed: 15915082]
- 3. Thompson HS, Valdimarsdottir HB, Duteau-Buck C, et al. Psychosocial predictors of BRCA counseling and testing decisions among urban African-American women. Cancer Epidemiol Biomarkers Prev. (2002);11(12):1579–85 [PubMed: 12496047]
- 4. Sterling R, Henderson GE, Corbie-Smith G. Public willingness to participate in and public opinions about genetic variation research: a review of the literature. Am J Public Health. (2006); 96(11): 1971–78. [PubMed: 17018829]
- Peterson EA, Milliron KJ, Lewis KE, et al. Health insurance and discrimination concerns and BRCA1/2 testing in a clinic population. Cancer Epidemiol Biomarkers Prev. (2002);11:79–87 [PubMed: 11815404]
- Sankar P, Wolpe PR, Jones NL, Cho M. How do women decide? Accepting or declining BRCA1/2 testing in a nationwide clinical sample in the United States. Community Genet. (2006);9:78–86.
   [PubMed: 16612057]
- 7. Armstrong K, Weber B, FitzGerald G, et al. Life insurance and breast cancer risk assessment: Adverse selection, genetic testing decisions, and discrimination. Am J Med Genet A. (2003);120A(3):359–64. [PubMed: 12838555]
- 8. The Genetic Information Non-Discrimination Act, Public Law 110–223, http://www.gpo.gov/fdsys/pkg/PLAW-110publ233/pdf/PLAW-110publ233.pdf (last accessed Nov. 8, 2019).
- 9. Discrimination Genetic. National Human Genome Research Institute. https://www.genome.gov/about-genomics/policy-issues/Genetic-Discrimination. Updated September 24, 2019. Accessed November 5, 2020.
- Prince AE, & Roche MI. Genetic information, non-discrimination, and privacy protections in genetic counseling practice. J Genet Couns. (2014);23(6):891–902. [PubMed: 25063358]
- 11. Baruch S, Hudson K. Civilian and military genetics: nondiscrimination policy in a post-GINA world. Am J Hum Genet. (2008);83(4):435–44. [PubMed: 18940308]
- Allain DC, Friedman S, Senter L. Consumer awareness and attitudes about insurance discrimination post enactment of the Genetic Information Nondiscrimination Act. Fam Cancer. (2012);11(4):637–44. [PubMed: 22890887]

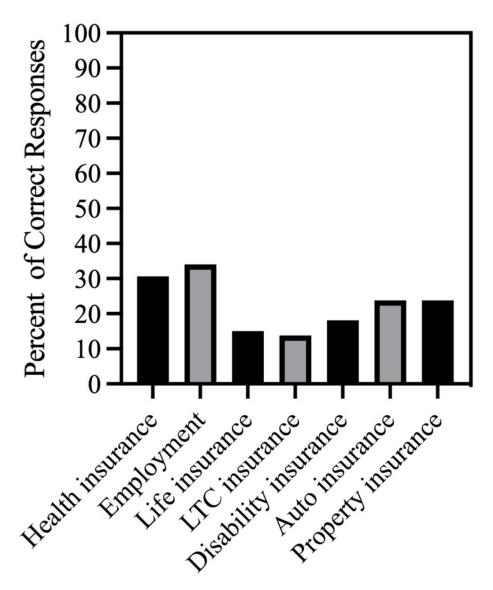
 Laedtke AL, O'Neill SM, Rubinstein WS, Vogel KJ. Family physicians' awareness and knowledge of the Genetic Information Non-Discrimination Act (GINA). J Genet Couns. (2012);21(2):345–52. [PubMed: 21927977]

- 14. Wilson Steck MB, Eggert JA, Parker VG, et al. Assessing awareness of the Genetic Information Nondiscrimination Act of 2008 (GINA) among nurse practitioners: a pilot study. Int Arch Nurs Health Care (2016);2(2):1–6.
- 15. Pamarti AK. Genetic Information Nondiscrimination Act (GINA) and its affect [sic] on genetic counseling practice: a survey of genetic counselors. Master Thesis, Brandeis University, 2011.
- 16. Cragun D, Weidner A, Kechik J, Pal T. Genetic testing across young Hispanic and non-Hispanic white breast cancer survivors: facilitators, barriers, and awareness of the Genetic Information Non-discrimination Act. Genet Test Mol Biomarkers. (2019);23(2):75–83. [PubMed: 30676117]
- 17. Dorsey ER, Darwin KC, Nichols PE, et al. Knowledge of the Genetic Information Nondiscrimination Act among individuals affected by Huntington disease. Clin Genet. (2013);84(3):251–57. [PubMed: 23167775]
- 18. Huang MY, Huston SA, Perri M. Awareness of the US Genetic Information Nondiscrimination Act of 2008: an online survey. J Pharm Health Serv Res. (2013);4(4):235–38.
- Parkman AA, Foland J, Anderson B, et al. Public awareness of genetic nondiscrimination laws in four states and perceived importance of life insurance protections. J Genet Couns. (2015);24(3):512–21. [PubMed: 25242499]
- 20. Amendola LM, Robinson JO, Hart R, et al. Why patients decline genomic sequencing studies: experiences from the CSER Consortium. J Genet Couns. (2018); 27(5):1220–27. [PubMed: 29497922]
- Robinson JO, Carroll TM, Feuerman LZ, et al. Respondents and Study Decliners' Perspectives About the Risks of Participating in a Clinical Trial of Whole Genome Sequencing. J Empir Res Hum Res Ethics. (2016); 11(1):21–30. [PubMed: 26928896]
- 22. Fusina L, Impact of GINA on physician referrals for genetic testing for cancer predisposition. Master Thesis, Mount Sinai School of Medicine of New York University, 2009.
- Huizenga CR, Lowstuter K, Banks KC, et al. Evolving perspectives on genetic discrimination in health insurance among health care providers. Fam Cancer. (2010); 9:253–60. [PubMed: 19967457]
- 24. Matloff ET, Bonadies DC, Moyer A, et al. Changes in specialists' perspectives on cancer genetic testing, prophylactic surgery and insurance discrimination: then and now. J Genet Couns. (2014);23:164–71. [PubMed: 23852268]
- Matloff ET, Shappell H, Brierley K, Bernhardt BA, McKinnon W, Peshkin BN. What would you do? Specialists' perspectives on cancer genetic testing, prophylactic surgery, and insurance discrimination. J of Clin Oncol. (2000);18(12):2484–92. [PubMed: 10856109]
- Green RC, Lautenbach D, & McGuire AL. GINA, Genetic Discrimination, and Genomic Medicine. New England Journal of Medicine, (2015); 372(5), 397–399.
- 27. Iyer R, Koleva S, Graham J, Ditto P, Haidt J. Understanding Libertarian Morality: The Psychological Dispositions of Self-Identified Libertarians. PLoS ONE (2012); 7(8): e42366. [PubMed: 22927928]
- 28. Gornick MC, Scherer AM, Sutton EJ, et al. Effect of Public Deliberation on Attitudes toward Return of Secondary Results in Genomic Sequencing. J Genet Counsel (2017); 26(1): 122–132.
- 29. Suter SM. GINA at 10 years: the battle over 'genetic information' continues in court. J Law Biosci. (2018);5(3): 495–526. [PubMed: 31143453]
- 30. Areheart BA & Roberts JL, GINA, Big Data, and the Future of Employee Privacy, Yale Law Journal, (2019); 128(3): 710–790
- 31. McGuire AL & Majumder MA. Two cheers for GINA?. Genome Med. (2009);1(1):6.1–6.3. [PubMed: 19348693]
- 32. Wauters A. & Hoyweghen IV. Global trends on fears and concerns of genetic discrimination: a systematic literature review. Am. J. Hum. Genet. (2016); 61(4): 275–82.
- Clayton EW, Halverson CM, Sathe NA, & Malin BA. A systematic literature review of individuals' perspectives on privacy and genetic information in the United States. PLoS One, (2018); 13(10), e0204417. [PubMed: 30379944]

34. Anderson J, Lewis ACF, & Prince AER. The Problems with Patchwork: State Approaches to Regulating Insurer Use of Genetic Information. DePaul Journal of Health Care Law, (2021); 22(1): 1–40.

- 35. Prince AER, Uhlmann WR, Suter SM, & Scherer AM, Genetic testing and insurance implications: Surveying the US general population about discrimination concerns and knowledge of the Genetic Information Nondiscrimination Act (GINA). Forthcoming
- 36. Henderson GE, Wolf SM, Kuczynski KJ, Joffe S, Sharp RR, Parsons DW, Appelbaum PS. The Challenge of Informed Consent and Return of Results in Translational Genomics: Empirical Analysis and Recommendations. Journal of Law, Medicine & Ethics (2014);, 42(3), 344–355.

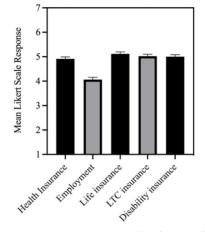
# To your knowledge, does GINA protect against genetic discrimination in the following areas?

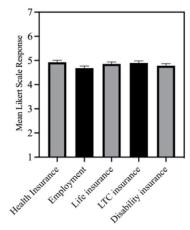


**Figure 1:** Objective Knowledge of GINA (*N*=421)

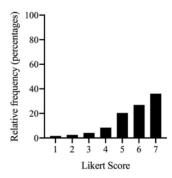
<sup>\*</sup>For health insurance and employment, the figure shows those who correctly responded 'yes'. For all other categories, the figure shows those who correctly responded 'no'.

If you were to have genetic testing done, how likely do you think it is that your genetic information would be used to determine the following? How likely would you be to decline genetic testing based on concerns about genetic test results impacting the following?





How important do you think it is to have laws that prevent genetic test results from being used by employers, schools, or other parties outside of the medical field?



**Figure 2:** Participant responses to questions about use of genetic information (*N*=421)

**Author Manuscript** 

Table 1:

**Author Manuscript** 

**Author Manuscript** 

Studies on awareness of the law and fear of genetic discrimination post-GINA

Article	Participant Population	Number of Respondents	Key Statistics	Overall <u>Findings</u>
Healthcare Provider Perspectives				
Impact of GINA on Physician Referrals For Genetic Testing for Cancer Predisposition Fusina (2009)	Physicians representing various practice areas (2474 emails reached their intended recipient)	56 physicians completed the survey: 17 primary care, 5 oncology, 6 gynecology, 2 surgery, and 28 other specialties	57.1% of respondents were unaware of GINA. 17.9% of respondents agreed or strongly agreed that there were concerns of employment discrimination, compared to 23.2% about concern of health insurance discrimination.	Concerns about genetic discrimination remain despite the passage of GINA. This represents an opportunity for raising awareness of these issues and the new federal protections.
Evolving Perspectives on Genetic Discrimination in Health Insurance Among Health Care Providers Huizenga et al (2010) **Data collected prior to GINA's passage	Primarily genetic counselors	153 qualified respondents. Not all respondents answered every item	36% of cancer genetics professionals agreed that patients are likely to decline testing because of fear of health insurance discrimination. The majority disagreed that genetic testing creates health insurance problems for patients with or without cancer (93 and 79% respectively). A significantly greater proportion (57%) of non-genetics clinicians thought that genetic testing causes health insurance problems for patients. High levels of respondents thought the risk of genetic discrimination was low or theoretical. (94%).	"As barometers of change, cancer genetics professionals show a migration in opinion over the past 8 years, with decreased fear of GD and greater knowledge of laws prohibiting GD compared to non-genetics clinicians. Better knowledge of GD and protective legislation, may facilitate non-genetics clinician utilization of genetics and personalized medicine."
GINA and Its Affect [sic] on Genetic Counseling Practice: A Survey of Genetic Counselors Pannari (2011)	Genetic counselors recruited from the National Society of Genetic Counselors (NSGC) and Cancer SIG listservs	Completed by 257 respondents.	Cancer genetic counselors discuss GINA with more clients (68%) than genetic counselors working in pediatric (28%), prenatal (11%) or other specialties (39%). Overall, 56% of respondents correctly answered questions about the general provisions of GINA. 99.3% correctly answered that GINA offers protections in health insurance, but were less likely to answer correctly about DTC testing and genetic conditions.	"Genetic counselors are knowledgeable about the major protections offered by GINA. However, there is still confusion about its protections for individuals pursuing direct-to-consumer testing and limitation regarding pre-existing genetic conditions."
Family Physicians' Awareness and Knowledge of the Genetic Information Non-Discrimination Act (GNA) Laedtke et al (2012)	Members of the American Academy of Physicians reporting direct patient care	1,500 contacted; 401 participated (26.9 response rate) 67.2% male; 96.2% primary carefamily medicine physicians; 70.4% reported 15+ years in medical	54.5% of respondents had no awareness of GINA; 35.2% were aware of GINA, but didn't know the specific protections provided; 10.3% were aware of GINA and claimed a basic understanding. Fewer physicians were aware of GINA's limitations regarding life insurance (53.7%) and long-term care insurance (58.8%). Notably, the level of concern for the risk of genetic discrimination <i>did not</i> correlate significantly with awareness of GINA.	Physician knowledge of GINA was still low 17 months since GINA was enacted; those aware of GINA still cited significant concerns for genetic discrimination. The study concluded that physicians need to be more educated on GINA and the protection it affords consumers.
Changes in Specialists' Perspectives on Cancer Genetic Testing, Prophylactic Surgery and Insurance Discrimination: Then and Now	Genetic counselors Half of 2012 responders reported working in a hospital setting, 35.6% at a University Medical Center	216 respondents completed the survey.	94.9% of respondents in 2012 would submit the charges for genetic testing to an insurance company and 3.2% would use an alias during testing. In 1998 only 26% would bill insurance and 27% would use an alias. In 2012, reason for billing insurance were confidence in legislation to protect against	Over the past 14 years there has been a major change in perspective amongst cancer genetic specialists regarding genetic testing, prophylactic surgery and insurance discrimination.

Page 16

**Author Manuscript** 

	Participant Population	Number of Respondents	Key Statistics	Overall Findings
	and 25.5% at a Public Hospital		discrimination (80.1%) and wanting prophylactic surgery later (81.5%).	
Assessing Awareness of GINA Among Nurse Practitioners: A Pilot Stady Steck et al (2016)	Nurse practitioner volunteers from two South Carolina nurse practitioner associations	239 NPs were invited to participate 65 NPs completed the survey	34% of nurse practitioners were aware of GINA. There was no statistically significant relationship between awareness of the law and clinical specialty area, years of practice, age, or academic preparation.	The majority respondents are not aware of GINA. Greater research among NPs should be conducted.
Consumer Awareness and Attitudes About Insurance Discrimination Post GINA Allain et al (2012)	Individuals who made contact with an advocacy group targeting individuals at risk or affected by Hereditary Breast and Ovarian Cancer Syndrome	1,699 individuals 81.2% were between the ages of 35-64 years and 97.2% were female	Respondents indicated that they were worried about health insurance discrimination (60.5%); employment discrimination (52.2%); disability insurance discrimination (52.2%); disability insurance discrimination (33.6%); and access to long term care (34.2%). 54.3% of respondents had not heard of GINA prior to taking the survey. 64.2% of individuals were worried about health insurance discrimination if they had prior knowledge of GINA; compared to 55.8% of individuals with no prior knowledge of GINA, compared to 55.8% of individuals with no prior knowledge of GINA, ut, of those who had no prior knowledge of GINA, reading about the law made 64.7 % feel less worried about discrimination.	Knowledge of GINA among consumers is still limited and public education may help promote reduction in fear of genetic discrimination.
Knowledge of GINA Among Individuals Affected by Huntington Disease Dorsey et al	4 Member categories:(1) individuals with clinically diagnosed HD: (2) presymptomatic individuals who carried an expanded allele, but were not clinically diagnosed: (3) first-degree or second-degree relatives; and (4) caregivers and spouses	776 identified as potential respondents; 410 respondents completed the survey (53% response rate)	Respondents were less familiar with GINA (41%) than with HIPAA (65%). Less than half of respondents familiar with GINA correctly identified the law's provisions in employment (46.2%), health insurance (43.2%), and participation in genetic research studies (32.0%). Correct identification of the lack of protection in other insurances was lower (in those familiar with the law): life insurance (14.8%), long-term care insurance (11.8%), and disability insurance (10.1%).	"The lack of knowledge of GINA was present among individuals affected by HD, who have historically either experienced or been at risk for genetic discrimination and are a proulation that the legislation seeks to prouect." The effectiveness of the legislation may be limited by this lack of knowledge."
Awareness of the US Genetic Information Nondiscrimination Act of 2008: An Online Hunry et al (2013)	General U.S. population of adults aged 18–64	295 respondents	8.8% of respondents had ever heard of GINA. Only 3.4% of those who had heard of GINA could correctly identify the law's protections in health insurance and employment.	"Three years after GINA 2008 was signed into US federal law, people's awareness of this law was found to be low. More effective dissemination of information related to this federal law may be required to improve protection against genetic discrimination."
Public Awareness of Genetic Nondiscrimination Laws in Four States and Perceived Importance of Life Insurance Protections Parkman	Obtained survey results from the Behavioral Risk Factor Surveillance System's 2010 telephone survey of noninstitutionalized residents aged 18 or older in CT, OH, MI, & OR.	Response rates: Connecticut: 47.5%; Michigan: 56.9%; Ohio: 52.8% Oregon: 39.1%	20% of respondents were aware of genetic discrimination laws. Lower education and in 3 states lower incomes were associated with lower knowledge. More than 2/3rds of respondents were concerned about life insurance discrimination.	"Results indicate a need for more public education to raise awareness of protections provided through current genetic nondiscrimination laws. The high rate of concern about life insurance discrimination indicates an additional need for continued dialogue regarding the extent of legal

Page 17

Page 18

Article	Participant Population	Number of Respondents	Key Statistics	Overall Findings
et al (2015) <sub>19</sub>				protections in genetic nondiscrimination laws."
Respondents and Study Decliners' Perspectives About the Risks of Participating in a Clinical Trial of Whole Genome Sequencing Robinson et al (2016)	Patients of 9 cardiologists and 11 primary care physicians	511	28% of active decliners cited insurance discrimination concerns and 33% discussed this during informed consent. Individuals mentioned concern for family member access to insurance.	"Given that we found that the potential for insurance discrimination and privacy were often cited ELSI-related risks by both respondents and active decliners, and despite laws designed to address these issues, lack of public knowledge surrounding these laws remains a problem."
Why Patients Decline Genomic Sequencing Studies: Experiences from the CSER Consortium Amendola et al (2018)	Participating projects from the CSER consortium	Not provided.	Study logistics was most frequently cited as reason for declining (35%), but concerns regarding privacy and discrimination was giving by 13%. Additionally, privacy was the only reason cited by potential respondents at each of the six CSER sites reporting on reasons for decline.	"Concerns across the six sites regarding privacy and insurance discrimination highlight the sensitivity of these issues. It is important to provide balanced education about the potential for discrimination to both providers and potential respondents
Genetic Testing Across Young Hispanic and Non-Hispanic White Breast Cancer Survivors: Facilitators, Barriers, and Awareness of GINA (2019)	Women diagnosed with BC 50 years or younger in 2009–2012 were recruited through the Florida State Cancer Registry	1,182 respondents 285 Hispanic and 895 NHW women	20% of respondents aware of GINA. 7% were concerned about misuse of genetic test results, including 19% who were aware of GINA. More of those who has undergone testing were aware of GINA (27%) than those untested (15%).	"Most respondents were unaware of GINA; awareness was lower among those who were untested, but was similar across ethnic groups."

Table 2

## Participant demographics (*N*=421<sup>^</sup>)

	n	%
Age (n=420)		
18–24	59	14.0%
25–34	69	16.4%
35–44	79	18.8%
45–54	67	16.0%
55–64	143	34.0%
65+	3	0.7%
Gender (n=413)		
Female	214	51.8%
Male	199	48.2%
Race/Ethnicity (n=421)		
White, Non-Hispanic	267	63.4%
Black, Non-Hispanic	55	13.1%
Hispanic	69	16.4%
Other	30	7.1%
Education (n=417)		
Less than high school	20	4.8%
High school/GED	147	35.3%
Some college	90	21.6%
4-Year college degree	103	24.7%
Graduate/professional degree	57	13.7%
Income (in dollars) (n=403)		
<19,999	64	15.9%
20,000–49,999	108	26.8%
50,000–74,999	82	20.4%
75,000–99,999	59	14.6%
>100,000	90	22.3%
Objective genetic knowledge (9 true/false questions)		
2 correct responses	6	1.4%
3–4 correct responses	74	17.6%
5–6 correct responses	177	42.0%
7–8 correct responses	136	32.3%
9 correct responses	28	6.7%

Missing values were either refused or other.

**Table 3:** Knowledge of GINA and fear of discrimination—multivariable analysis

Characteristic	Familiarity GINA Coefficient (95% CI)	Determine Health Ins. Coefficient (95% CI)	Decline Health Insurance Coefficient (95% CI)
Age	-0.05 (-0.06, -0.03)	-0.00 (-0.02, 0.01)	-0.01 (-0.03, -0.00)
Education	0.09 (-0.13, 0.31)	-0.09 (-0.30, 0.12)	0.08 (-0.13, 0.29)
Income	-0.06 (-0.16, 0.03)	-0.02 (-0.11, 0.07)	-0.02 (-0.11, 0.07)
Self-report Health	0.22 (0.01, 0.43)	0.28 (0.08, 0.48)	0.01 (-0.19, 0.20)
Political Identity	-0.04 (-0.17, 0.09)	0.13 (0.00, 0.25)	0.12 (-0.01, 0.24)
Religiosity	0.19 (0.09, 0.29)	0.02 (-0.07, 0.12)	0.04 (-0.06, 0.13)
Gender			
Female	ref	ref	ref
Male	0.33 (-0.14, 0.80)	0.41 (-0.04, 0.86)	0.46 (0.01, 0.90)
Race			
Non-Hispanic White	ref	ref	ref
Non-Hispanic Black	-0.25 (-0.88, 0.38)	0.13 (-0.46, 0.73)	-0.01 (-0.60, 0.58)
Hispanic	0.35 (-0.27, 0.98)	0.27 (-0.33, 0.87)	0.11 (-0.48, 0.71)
Other	-0.09 (-0.94, 0.75)	-0.08 (-0.89, 0.73)	0.66 (-0.14, 1.46)
Constant	3.77 (2.56, 4.98)	3.67 (2.51, 4.83)	4.51 (3.37, 5.66)
Characteristic	Familiarity GINA II Coefficient (95% CI)	Determine Health Ins, II Coefficient (95% CI)	Decline Health Insurance II Coefficient (95% CI)
Aware genetic law			
No	ref	ref	ref
Yes	1.37 (0.89, 1.86)	-0.05 (-0.60, 0.51)	0.33 (-0.20, 0.86)
<b>Determine Health</b>	-	-	0.31 (0.19, 0.42)
Subj. GINA Know.	-	0.23 (0.11, 0.36)	-0.06 (-0.18, 0.05)
Obj. GINA Know.			
Health/Employment	0.65 (0.41, 0.88)	-0.02 (-0.29, 0.25)	-
L, LTC, D	0.27 (0.06, 0.48)	0.00 (-0.23, 0.24)	-0.14 (-0.37, 0.09)
Auto/Prop	0.09 (-0.16, 0.34)	0.01 (-0.26, 0.28)	0.11 (-0.16, 0.38)
Subj. Genetic Know.	0.33 (0.14, 0.51)	0.23 (0.03, 0.44)	0.17 (-0.03, 0.37)
Obj. Genetic Know.	-2.67 (-3.71, -1.63)	0.53 (-0.65, 1.71)	-0.63 (-1.80, 0.54)
Constant	2.75 (1.82, 3.68)	3.09 2.03, 4.16)	3.42 (2.31, 4.52)

Note: Cells in grey indicate statistically significant at p<.05. Model fit statistics are R(10, 326) = 8.06, p<0.01,  $R^2=0.20$ , for Familiarity GINA, R(10, 326) = 1.81, p=0.06,  $R^2=0.05$  for Determine Health Insurance, and R(10, 326) = 1.47, p=0.15,  $R^2=0.04$  for Decline Health Insurance. Model fit statistics are R(6, 298) = 40.37, p<0.01,  $R^2=0.45$ , for Familiarity GINA II, R(7, 297) = 773, p<0.001,  $R^2=0.10$  for Determine Health Insurance II, and R(7, 297) = 5.83, p<0.01,  $R^2=0.12$  for Decline Health Insurance II.