Epidemiology and Psychiatric Sciences

cambridge.org/eps

Original Article

Cite this article: Provenzani U, Salazar de Pablo G, Arribas M, Pillmann F, Fusar-Poli P (2021). Clinical outcomes in brief psychotic episodes: a systematic review and metanalysis. *Epidemiology and Psychiatric Sciences* 30, e71, 1–10. https://doi.org/10.1017/S2045796021000548

Received: 6 May 2021 Revised: 23 September 2021 Accepted: 24 September 2021

Keywords:

ATPD; BPD; brief psychotic episode; psychosis

Author for correspondence:

Paolo Fusar-Poli,

E-mail: paolo.fusar-poli@kcl.ac.uk

© The Author(s), 2021. Published by Cambridge University Press. This is an Open Access article, distributed under the terms of the Creative Commons Attribution licence (http://creativecommons.org/licenses/by/4.0/), which permits unrestricted re-use, distribution and reproduction, provided the original article



is properly cited.

Clinical outcomes in brief psychotic episodes: a systematic review and meta-analysis

U. Provenzani¹, G. Salazar de Pablo², M. Arribas², F. Pillmann^{3,4} and P. Fusar-Poli^{1,2,5}

¹Department of Brain and Behavioural Sciences, University of Pavia, Pavia, Italy; ²Early Psychosis: Interventions and Clinical-detection (EPIC) Lab, Department of Psychosis Studies, Institute of Psychiatry, Psychology & Neuroscience, King's College London, London, UK; ³AWO Center of Psychatry, Halle, Germany; ⁴Martin Luther University Halle-Wittenberg, Halle, Germany and ⁵Outreach and Support in South London (OASIS) service, South London and Maudsley NHS Foundation Trust, London, UK

Abstract

Aims. Patients with brief psychotic episodes (BPE) have variable and fluctuating clinical outcomes which challenge psychiatric care. Our meta-analysis aims at providing a comprehensive summary of several clinical outcomes in this patient group.

Methods. A multistep systematic PRISMA/MOOSE-compliant literature search was performed for articles published from inception until 1st March 2021. Web of Science database was searched, complemented by manual search of original articles reporting relevant outcomes (psychotic recurrence, prospective diagnostic change or stability, remission, quality of life, functional status, mortality and their predictors) for patients diagnosed with acute and transient psychotic disorders (ATPD), brief psychotic disorders (BPD), brief intermittent psychotic symptoms (BIPS) and brief limited intermittent psychotic symptoms (BLIPS). Random-effects methods and Q-statistics were employed, quality assessment with Newcastle-Ottawa Scale, assessment of heterogeneity with I^2 index, sensitivity analyses (acute polymorphic psychotic disorders, APPD) and multiple meta-regressions, assessment of publication bias with funnel plot, Egger's test and meta-regression (psychotic recurrence and sample size).

Results. A total of 91 independent articles (n = 94 samples) encompassed 37 ATPD, 24 BPD, 19 BLIPS and 14 BIPS samples, totalling 15 729 individuals (mean age: 30.89 ± 7.33 years, mean female ratio: 60%, 59% conducted in Europe). Meta-analytical risk of psychotic recurrence for all BPE increased from 15% (95% confidence interval (CI) 12-18) at 6 months, 25% (95% CI 22-30) at 12 months, 30% (95% CI 27-33) at 24 months and 33% (95% CI 30-37) at ≥36 months follow-up, with no differences between ATPD, BPD, BLIPS and BIPS after 2 years of follow-up. Across all BPE, meta-analytical proportion of prospective diagnostic stability (average follow-up 47 months) was 49% (95% CI 42-56); meta-analytical proportion of diagnostic change (average follow-up 47 months) to schizophrenia spectrum psychoses was 19% (95% CI 16-23), affective spectrum psychoses 5% (95% CI 3-7), other psychotic disorders 7% (95% CI 5-9) and other (non-psychotic) mental disorders 14% (95% CI 11-17). Prospective diagnostic change within APPD without symptoms of schizophrenia was 34% (95% CI 24-46) at a mean follow-up of 51 months: 18% (95% CI 11-30) for schizophrenia spectrum psychoses and 17% (95% CI 10-26) for other (non-psychotic) mental disorders. Meta-analytical proportion of baseline employment was 48% (95% CI 38-58), whereas there were not enough data to explore the other outcomes. Heterogeneity was high; female ratio and study quality were negatively and positively associated with risk of psychotic recurrence, respectively. There were no consistent factor predicting clinical outcomes.

Conclusions. Short-lived psychotic episodes are associated with a high risk of psychotic recurrences, in particular schizophrenia spectrum disorders. Other clinical outcomes remain relatively underinvestigated. There are no consistent prognostic/predictive factors.

Introduction

Since the 19th century, brief psychotic episodes (BPE) have been characterised as a divergent and shifting nosographic concept, providing a major challenge both for clinical practice and classification. Historically, their fleeting and dynamical nature constituted an early anomaly within the Kraepelinian dichotomous concept of psychoses (dementia praecox ν . manic-depressive illness; Kraepelin, 1899). The historical development of operationalisations for BPE has been previously appraised (Fusar-Poli *et al.*, 2016a) by our group. Briefly, World Health Organization includes the concept of acute and transient psychotic disorders (ATPD) in ICD-10 within the group of 'schizophrenia, schizotypal and delusional disorders' (World Health Organization, 1992), with six subtypes, including disorders defined by acute

onset of frank psychotic symptoms (acute within 2 weeks; abrupt within 48 h) and complete recovery within 1-3 months even with antipsychotic treatment. However, the 11th edition of the ICD has narrowed the ATPD category to the subtype of acute polymorphic psychotic disorders (APPD) without the symptoms of schizophrenia (Castagnini and Foldager, 2014). DSM-5 includes brief psychotic disorder (BPD) within the 'schizophrenia spectrum and other psychotic disorders', defined by the presence of at least one across four of five core symptoms of schizophrenia (negative symptoms are not included): delusions, hallucinations, disorganised speech and grossly disorganised or catatonic behaviour (American Psychiatric Association, 2013). Duration of the episode must be less than 1 month and sudden onset and polymorphic and fluctuating nature of symptoms are not mandatory criteria (Gaebel, 2012). The paradigm of clinical high-risk states of psychosis (CHR-P) operationalised BPE not as frank psychotic disorder, but as a state of increased clinical risk for developing subsequent persistent psychotic disorders. Brief limited intermittent psychotic symptoms (BLIPS) (Yung et al., 1996) last less than 7 days and accommodate potential 'transdiagnostic' (Fusar-Poli, 2019; Fusar-Poli et al., 2019c) comorbidities. Brief intermittent psychotic symptoms (BIPS) exclude individuals with seriously disorganising and dangerous features (Miller et al., 2003) and extend the duration of brief psychotic symptoms up to 3 months.

Given these differences, in previous studies we employed meta-analyses to test the prognostic significance of these competing operationalisations. We found no difference in their risk of psychotic recurrence at any follow-up timepoint, but a lower risk of recurrence compared to first-episode remitting schizophrenia (Fusar-Poli et al., 2016a). We also demonstrated meta-analytically that, at 4.5 years follow-up, about 56% of patients with BPE retained their index diagnosis (prospective diagnostic stability) whereas 44% shifted to other diagnoses (prospective diagnostic change), schizophrenia being the most frequent one (21%, 95% confidence interval (CI) 16-25) (Fusar-Poli et al., 2016c). Other clinical outcomes such as remission, quality of life, vocational status and mortality have traditionally seen as more favourable than in schizophrenia (Pillmann and Marneros, 2005) but findings have been conflicting. Similarly, predictors of these outcomes appear patchy and inconsistent and require a systematic appraisal. These meta-analytic summaries had been completed more than 5 years ago, and several recent publications have emerged, which require periodical updates of the evidence. Our aim was to provide an updated systematic review and meta-analysis which comprehensively addresses for the first time multiple clinical outcomes in BPE encompassing psychotic recurrence, prospective diagnostic stability and change, remission, quality of life, functional/vocational status and mortality and systematically appraise the consistency of predictors of these outcomes.

Methods

This study (protocol registered on https://osf.io/5dw98) was conducted in accordance with the Preferred Reporting Items for Systematic reviews and Meta-Analyses (Moher *et al.*, 2009) and the Meta-analysis Of Observational Studies in Epidemiology (Stroup *et al.*, 2000) (online Supplementary eTables 1 and 2).

Search strategy and selection criteria

A multistep systematic PRISMA-compliant literature search was performed for articles published from inception until 1st March

2021 (see the details in online Supplementary eMethods 1). The references of systematic reviews or meta-analyses that were retrieved during the systematic literature search were manually searched. Articles identified were screened as abstracts. The remaining articles were assessed for inclusion eligibility against the inclusion and exclusion criteria and decisions were made regarding their final inclusion in the meta-analysis.

The inclusion criteria were: (a) original studies, published in English; (b) conducted in individuals meeting BIPS or BLIPS criteria according to Structured Interview for Psychosis-Risk Syndromes (SIPS any version) (McGlashan TH, 2010) or Comprehensive Assessment of At-Risk Mental States (CAARMS any version) (Yung *et al.*, 2006); ATPD according to ICD (any version) criteria (World Health Organization, 1992); or BPD according to DSM (any version) criteria (American Psychiatric Association, 2013) and (c) reporting on at least one of meta-analytic outcomes (see below).

The exclusion criteria were: (a) reviews, conference proceedings or pilot data sets; (b) unpublished data; (c) studies evaluating BPE but using criteria different from those established above; (d) studies that did not report specific information on the ATPD/BPD/BIPS/BLIPS group alone, but reported composite results including other subgroups (e.g. attenuated psychosis syndrome, APS and genetic risk and deterioration syndrome, GRD) and (e) studies with samples of individuals with other persisting psychotic disorders (e.g. schizophrenia). For the meta-analyses we additionally excluded studies with overlapping datasets, selecting the largest and most recent data set. Disagreements in selection criteria were resolved through discussion and consensus with a senior researcher.

Outcome measures and data extraction

Two independent researchers extracted data. The primary outcome was risk of psychotic recurrence after at least 3 months since the index BPE. Secondary outcomes were the prospective diagnostic stability (defined as the proportion of baseline patients retaining the same ICD/DSM psychotic diagnosis over time) (Fusar-Poli et al., 2016c) or diagnostic change to any other mental disorder (defined as the proportion of baseline patients shifting to other ICD/DSM diagnoses at follow-up) (Fusar-Poli et al., 2016c), remission (defined as indicated in each study), quality of life (defined as indicated in each study, at baseline and/or follow-up), functional/ vocational status (defined as indicated in each study at baseline and/or follow-up), mortality (number of patients deceased during the follow-up) or predictors of these outcomes (any regression models testing the association between factors and clinical outcomes, within longitudinal designs). When the predictors were not directly presented in the text, they were extracted from associated information (e.g. graphs); corresponding authors were also contacted to retrieve missing data. From each study, a predetermined set of variables characterising the study, outcomes or predictors was included (online Supplementary eMethods 2). Data were extracted closest to the follow-up time of interest. Disagreements in selection/extraction criteria were resolved through discussion and consensus with a senior researcher.

Quality assessment

The quality of the included studies was evaluated using a modified version of the Newcastle-Ottawa Scale (NOS) for cohort studies, which has been repeatedly used (Catalan *et al.*, 2020). Studies

were awarded a maximum of eight points on items related to the representativeness, exposure, outcomes, follow-up period and loss to follow-up.

Strategy for data synthesis

Meta-analyses were attempted when there were enough data for each outcome, otherwise outcomes were systematically described.

The primary meta-analytical outcome was risk of psychotic recurrence across BPE. This was estimated by extracting the raw counts of psychotic recurrence in individuals with an initial short BPE (defined according to the inclusion criteria (b)) at 6 months (including a 3-9 months range); 12 months (including a 10-18 months range); 24 months (including a 19-29 months range); 36 months (including ≥30 months) follow-up. The primary effect size was the meta-analytical proportion of psychotic recurrence. Because the studies were expected to be heterogenous, random-effects models were used. Heterogeneity among study point estimates was assessed with the Q-statistics, with the proportion of the total variability in the effect size estimates being evaluated with the I^2 index (Lipsey and Wilson, 2001) which does not depend upon the number of studies included. The meta-analysis was stratified by operationalisations of BPE: BIPS, BLIPS, ATPD or BPD. The four main operationalisations (BIPS, BLIPS, ATPD and BPD) were compared testing for between-group heterogeneity (Q). Sensitivity analyses, removing one study at a time, were conducted to test the robustness of results. Publication bias was assessed with funnel plot inspection, Egger's test and meta-regression between the main outcome (psychotic recurrence) as dependent variable and sample size as independent variable.

Planned meta-analyses on secondary outcomes included: (i) prospective diagnostic stability (effect size: proportion), (ii) prospective diagnostic change to any other mental disorder (effect size: proportion), (iii) remission (effect size: standardised mean difference), (iv) quality of life (effect size: standardised mean difference) at baseline and/or follow-up, (v) functional/vocational status (effect size: proportion) at baseline and/or follow-up and (vi) mortality (effect size: proportion). The analyses (i-ii) were not conducted for BLIPS/BIPS because these do not correspond to standard ICD/DSM diagnoses at baseline and were conducted pooling all available studies and estimating the average follow-up time. Within analyses (i-ii), we additionally clustered the individual ICD/DSM diagnoses across NICE-compliant diagnostic spectra (National Institute for Health and Care Excellence, 2014): schizophrenia spectrum psychoses (schizophrenia, schizophreniform disorder and schizoaffective disorder), affective spectrum psychoses (mania with psychosis and/or bipolar disorder with psychosis and/or depression with psychosis), other psychotic disorders and other (non-psychotic) mental disorders. For all outcomes (primary and secondary), we also sought to perform additional analyses restricted to the ATPD subtype which will be retained in the ICD-11 version (APPD without symptoms of schizophrenia). Sensitivity analyses were planned on the primary outcome, by excluding one study per time and rerunning the analyses. We performed multiple meta-regression analyses (i.e. employing two meta-regressor factors at the same time) of factors that were known to moderate transition risk when at least ten studies were available. The fixed meta-regressor factor was follow-up time, which was combined with: mean age, female ratio, publication year and study quality (NOS score). Comprehensive Meta-Analysis Software v3.0 was used for the analyses (Borenstein et al., 2013).

Results

Database

The systematic literature search (PRISMA flow-chart, Fig. 1) identified 91 independent articles, some of which contributed with more than one sample. The total number of samples (n=94) included 37 ATPD, 24 BPD, 19 BLIPS and 14 BIPS samples. Eight samples (1262 patients) comprising ATPD subjects also provided data for APPD without symptoms of schizophrenia subtype. The total database included 15 729 individuals, with a mean age of 30.89 ± 7.33 years and an average female ratio of 60.0% (range from 8.3 to 86.2%). In total, 59% of the studies were conducted in Europe, 28% in Asia, 7% in North America, 3% in Australia, 2% in Africa and 1% in South America. The characteristics of the studies included in the meta-analyses are illustrated in online Supplementary eTable 3.

Risk of psychotic recurrence of BPE

Ninety-one independent samples reported primary outcome data at different follow-up time points (Table 1 and Fig. 2). The meta-analytical risk of psychotic recurrence for all BPE was 15% (95% CI 12-18) at 6 months, 25% (95% CI 22-30) at 12 months, 30% (95% CI 27-33) at 24 months and 33% (95% CI 30-37) at ≥36 months follow-up. The meta-analytical risk of psychotic recurrence for ATPD was 10% (95% CI 7-15) at 6 months, 20% (95% CI 16-25) at 12 months, 28% (95% CI 25-31) at 24 months and 31% (95% CI 27-35) at ≥36 months follow-up; for BIPS, 24% (95% CI 16-34) at 6 months, 38% (95% CI 29-48) at 12 months, 38% (95% CI 29-48) at 24 months and 44% (95% CI 33-55) at ≥36 months follow-up; for BLIPS, 15% (95% CI 10-23) at 6 months, 29% (95% CI 18-43) at 12 months, 34% (95% CI 17-56) at 24 months and 33% (95% CI 26–40) at ≥36 months follow-up; for BPD, 10% (95% CI 1–57) at 6 months, 23% (95% CI 14-36) at 12 months, 37% (95% CI 27-49) at 24 months and 43% (95% CI 30-37) at ≥36 months follow-up. There were significant between-group differences at 6 months (p = 0.020) and 12 months (p = 0.003), mostly driven by the BIPS group, but not at 24 (p = 0.110) and at ≥ 36 (p =0.100) months (Table 1). The risk of psychotic recurrence in APPD without symptoms of schizophrenia was 21% (95% CI 14-31) at mean follow-up of 51 months (online Supplementary eFig. 1).

Proportion of prospective diagnostic stability and diagnostic change

Sixty-one independent samples (15 034 patients) reported prospective diagnostic stability or diagnostic change data at different follow-up time points (Table 2). The meta-analytical proportion of prospective diagnostic stability (average follow-up 47 months) was 49% (95% CI 42–56) for all BPE. It was 50% (95% CI 42–59) for ATPD and 46% (95% CI 34–59) for BPD (Table 2 and Fig. 3), with no significant between-group differences (p = 0.59).

The meta-analytical proportion of prospective diagnostic change (average follow-up 47 months) was 41% (95% CI 35–48) for all BPE: 37% (95% CI 29–45) for ATPD and 50% (95% CI 39–62) for BPD. There were no significant betweengroup differences (p=0.063). Specifically, the meta-analytical proportion of diagnostic change to schizophrenia spectrum psychoses was 19% (95% CI 16–23) for all BPE: 19% (95% CI 15–24) for ATPD, 20% (95% CI 14–28) for BPD

4 U. Provenzani et al.

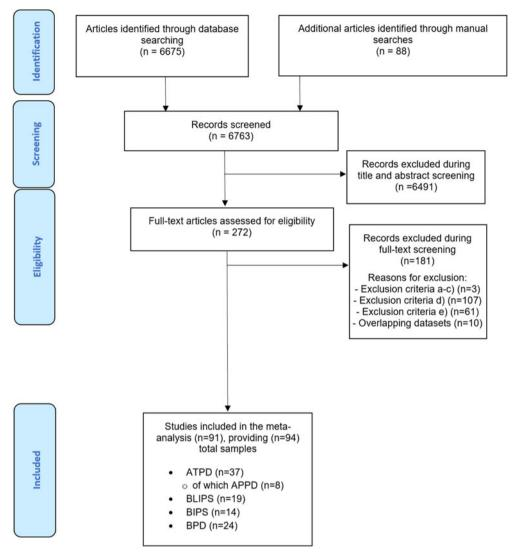


Fig. 1. PRISMA 2009 flow diagram.

Table 1. Meta-analysis of risk of psychotic recurrences in BPE

	Follow-up, months			
Characteristic	6	12	24	≽36
No. of samples	22	35	31	40
No. of patients analysed	3874	4559	4189	13 624
Risk of psychotic recurrence, mean (95% CI)				
ATPD	0.10 (0.07-0.15)	0.20 (0.16-0.25)	0.28 (0.25-0.31)	0.31 (0.27-0.35)
BIPS	0.24 (0.16-0.34)	0.38 (0.29-0.48)	0.38 (0.29-0.48)	0.44 (0.33-0.55)
BLIPS	0.15 (0.10-0.23)	0.29 (0.18-0.43)	0.34 (0.17-0.56)	0.33 (0.26-0.40)
BPD	0.10 (0.01-0.57)	0.23 (0.14-0.36)	0.37 (0.27-0.49)	0.43 (0.28-0.60)
BPE (pooled)	0.15 (0.12-0.18)	0.25 (0.22-0.30)	0.30 (0.27-0.33)	0.33 (0.30-0.37)
ATPD v. BIPS v. BLIPS v. BPD test for between-group heterogeneity (Q)	9.80	13.70	6.10	6.17
p value	0.02	<0.01	0.11	0.10
I ² (%)	67.78	66.67	43.81	84.55

ATPD, acute and transient psychotic disorder; BIPS, brief intermittent psychotic symptoms; BLIPS, brief limited intermittent psychotic symptoms; BPD, brief psychotic disorder; BPE, brief psychotic episodes.

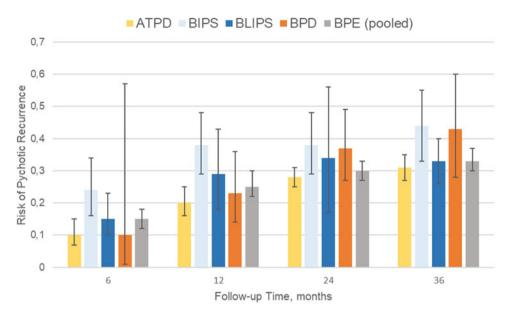


Fig. 2. Meta-analysis of risk of psychotic recurrences in BPE. ATPD, acute and transient psychotic disorder; BIPS, brief intermittent psychotic symptoms; BLIPS, brief limited intermittent psychotic symptoms; BPD, brief psychotic disorder.

(between-group difference p=0.770); to affective spectrum psychoses: 5% (95% CI 3–7) for all BPE, 1% (95% CI 0.6–2) for ATPD, 10% (95% CI 6–15) for BPD (between-group difference p<0.01); to other psychotic disorders: 7% (95% CI 5–9) for all BPE, 3% (95% CI 2–5) for ATPD, 12% (95% CI 8–16) for BPD (between-group difference p<0.010); to other (non-psychotic) mental disorders: 14% (95% CI 11–17) for all BPE, 14% (95% CI 12–18) for ATPD, 14% (95% CI 8–23) for BPD (between-group difference p=0.950).

The meta-analytical prospective diagnostic stability for APPD without symptoms of schizophrenia (average follow-up 51 months) was 56% (95% CI 46–66), prospective diagnostic change was 34% (95% CI 24–46), proportion of diagnostic change to schizophrenia spectrum psychoses was 18% (95% CI 11–30) and of other (non-psychotic) mental disorders was 17% (10–26%) (online Supplementary eFig. 1). There were not enough data to meta-analyse change from APPD to affective spectrum psychoses or to other psychotic disorders.

Remission

There were not enough data to meta-analyse this outcome. Four studies (two BPD and two ATPD samples) (Rahm and Cullberg, 2007; Castagnini *et al.*, 2008; Castro-Fornieles *et al.*, 2011; Bjorkenstam *et al.*, 2013) reported proportion of remitted patients, defined as not having any mental disorder at follow-up, ranging from 14 (Castagnini *et al.*, 2008) to 67% (Rahm and Cullberg, 2007).

Quality of life

There were not enough data to meta-analyse this outcome. Two studies reported outcomes related to quality of life. One study (Aadamsoo *et al.*, 2011) found that the World Health Organization Quality of Life scale (WHO-QoL) scores were not significantly different between ATPD and schizophrenia at baseline, but it became better in ATPD at follow-up. Another study

Table 2. Prospective diagnostic stability and change of BPE

	Proportion of prospective diagnostic stability, mean (95% CI)	Proportion of prospective diagnostic change, mean (95% CI)
ATPD	0.50 (0.42-0.59)	0.37 (0.29-0.45)
BPD	0.46 (0.34-0.59)	0.50 (0.39-0.62)
BPE (pooled)	0.49 (0.42-0.56)	0.41 (0.35-0.48)
ATPD v. BPD test for between-group heterogeneity (Q)	0.30	3.47
p value	0.59	0.06
l ²	97.33	97.17

ATPD, acute and transient psychotic disorder; BPD, brief psychotic disorder; BPE, brief psychotic episodes.

(Satghare et al., 2020) reported that BPD, but not schizophrenia, is positively correlated with WHO-QoL scores at baseline.

Functional/vocational status

Twelve samples (907 patients) (nine ATPD, two BLIPS, one BPD) reported the functional/vocational status. The meta-analytical proportion of patients with BPE who were employed at baseline was 48% (95% CI 38–58). There were not enough data to meta-analyse this outcome at follow-up.

Mortality

There were not enough data to meta-analyse this outcome. Three studies (Castagnini *et al.*, 2008, 2013a; Korner *et al.*, 2009), all including ATPD samples, independently reported a proportion of deaths of 17.0% at 60 months follow-up (Castagnini *et al.*, 2008), 5.6% at 84 months (Castagnini *et al.*, 2013a) and 33.5% at 96 months (Korner *et al.*, 2009).

U. Provenzani *et al.*

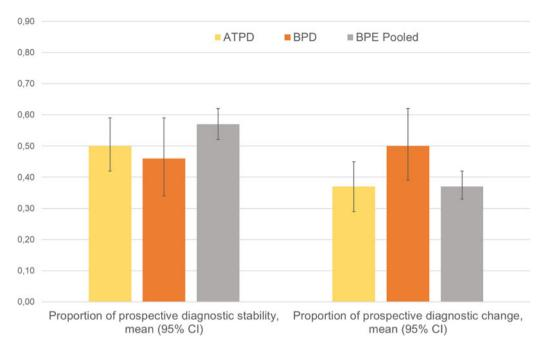


Fig. 3. Meta-analysis of prospective diagnostic stability and change of BPE. ATPD, acute and transient psychotic disorder; BPD, brief psychotic disorder Note: Diagnostic stability and diagnostic change values are not reciprocal, because they were calculated analysing different datasets.

Predictors of clinical outcomes

6

Ten studies reported predictors for psychotic recurrence in BPE (Table 3). No factor was consistently associated with psychotic recurrence. Predictors of diagnostic stability partially overlap (but not consistently) with predictors of recurrence, with studies suggesting that older age at onset (Aadamsoo et al., 2011; Queirazza et al., 2014; Poon and Leung, 2017; Wang et al., 2018), female gender (Singh et al., 2004; Castagnini et al., 2013b; Castagnini and Foldager, 2014; Queirazza et al., 2014; Wang et al., 2018), abrupt onset (Sajith et al., 2002; Rusaka and Rancans, 2014a), seriously disorganising or dangerous symptoms (Fusar-Poli et al., 2017a), polymorphic symptomatology and absence of schizophrenic features at onset (Sajith et al., 2002; Aadamsoo et al., 2011; Salvatore et al., 2011; Castagnini et al., 2013b; Rusaka and Rancans, 2014a, 2014b) predict higher diagnostic stability (Lopez-Diaz et al., 2020). One study suggested that female gender was associated with early remission (Esan and Fawole, 2014). There were no predictors of quality of life, functional/vocational status or mortality.

Sensitivity analyses

Excluding one study at a time at each follow-up point for primary outcome confirmed the robustness of the findings (sensitivity plots are presented in the online Supplementary eFigs 2a-d).

Heterogeneity and multiple meta-regression

Heterogeneity (I^2) ranged from 43.8% at 24 months to 84.6% at \geqslant 36 months for risk of psychotic recurrences (online Supplementary eResults 1). Significant multiple meta-regression analyses (online Supplementary eTable 4) associated the female ratio (β = 0.0040; f = 4.03, p = 0.022) with a lower proportion of recurrence; study quality (β = 0.0018; f = 3.47, p = 0.036) and with higher proportion of recurrence (scatterplots are depicted in online Supplementary eFigs 3 and 4).

Publication bias

Visual inspection of the funnel plot did not reveal publication bias. Egger's test for funnel plot asymmetry was not significant (p = 0.27). There was no meta-regression association between sample size and psychotic recurrence (online Supplementary eFigs 5a-c).

Discussion

To our best knowledge, this is the first systematic review and meta-analysis to have appraised multiple clinical outcomes across several operationalisations of BPE. We showed that these patients have a high risk of developing psychotic recurrences, in particular schizophrenia spectrum psychoses, and high proportion of baseline unemployment, while there were not enough data to explore remission, quality of life and mortality and no consistent factors predicting outcomes. As one in two patients presenting with short-lived psychotic episodes is at risk of recurrences, close monitoring and secondary preventive strategies should be systematically implemented for this vulnerable patient group.

This is the largest meta-analysis of BPE, which encompasses four operationalisations (ATPD, BPD, BLIPS and BIPS) over 91 independent articles and 15 729 individuals. Their mean age of about 31 years falls in the upper range of the 15–35-year window for highest risk of psychosis in the general population (Radua et al., 2018). A recent meta-analysis of epidemiological studies completed by our group confirmed that the peak age at onset is 18.5 years, and the median age of onset for ATPD is past 30 years (at 35 years), compared to 25 years for schizophrenia spectrum disorder (Solmi et al., 2021). Despite a variable pattern of course and outcome reported by the individual studies, reflected by the high levels of heterogeneity in our analyses, we found that about one-third of patients with BPE will develop a psychotic recurrence after 3 years. In the short term, the BIPS group showed a higher risk of psychotic recurrence. This finding is in line with

Table 3. Predictors of psychotic recurrence in BPE (ATPD/BPD/BLIPS/BIPS)

Predictor	Association with psychotic recurrence	
Acute onset	↓(Rusaka and Rancans, 2014b) ↔ (Rusaka and Rancans, 2014b; Fusar-Poli <i>et al.</i> , 2019a, 2019b, 2019c)	
Acute stress	↔(Fusar-Poli <i>et al.</i> , 2019a, 2019b, 2019c)	
Affective disturbances	↔(Rusaka and Rancans, 2014a, 2014b)	
Antipsychotic dosage	↑(Wang <i>et al.</i> , 2018)	
Anxiety	↑ (Rusaka and Rancans, 2014a); ↔(Suda <i>et al.</i> , 2005; Rusaka and Rancans, 2014b)	
Delusional ideation	↔(Suda <i>et al.</i> , 2005; Rusaka and Rancans, 2014a, 2014b)	
Depressed mood	↔(Suda <i>et al.</i> , 2005; Rusaka and Rancans, 2014a, 2014b)	
Duration of psychotic symptoms	↔(Fusar-Poli <i>et al.</i> , 2017a, 2019a, 2019b, 2019c; Wang <i>et al.</i> , 2018)	
Duration/number of hospitalisations over follow-up	↑(Aadamsoo <i>et al.</i> , 2011; Queirazza <i>et al.</i> , 2014; Poon and Leung, 2017; Wang <i>et al.</i> , 2018); ↔(Suda <i>et al.</i> , 2005; Rusaka and Rancans, 2014b)	
Employment	↔(Aadamsoo <i>et al.</i> , 2011; Fusar-Poli <i>et al.</i> , 2017a)	
Ethnicity	↔(Fusar-Poli <i>et al.</i> , 2017a)	
Family history of mental disorders	↑(Wang et al., 2018); ↔(Suda et al., 2005; Abe et al., 2006; Rusaka and Rancans, 2014b; Poon and Leung, 2017)	
Frequency of episodes over follow-up	↑(Fusar-Poli <i>et al.</i> , 2017a); ↔ (Suda <i>et al.</i> , 2005)	
Hallucinations	↑(Rusaka and Rancans, 2014a); ↔ (Suda <i>et al.</i> , 2005; Rusaka and Rancans, 2014b)	
Hazardousness	↔(Aadamsoo <i>et al.</i> , 2011)	
Illicit substances	↔(Fusar-Poli <i>et al.</i> , 2019a, 2019b, 2019c)	
Irritability or mood elation	↔(Suda et al., 2005)	
Level of functioning	↔(Aadamsoo <i>et al.</i> , 2011; Fusar-Poli <i>et al.</i> , 2017a)	
Life events	↔(Suda <i>et al.</i> , 2005; Abe <i>et al.</i> , 2006)	
Male gender	↑(Queirazza et al., 2014; Wang et al., 2018); ↔(Suda et al., 2005; Abe et al., 2006; Aadamsoo et al., 2011; Fusar-Poli et al., 2017a; Poon and Leung, 2017)	
Marital status	↔(Aadamsoo <i>et al.</i> , 2011; Fusar-Poli <i>et al.</i> , 2017a)	
Polymorphic symptomatology	↓(Rusaka and Rancans, 2014a); ↔(Suda <i>et al.</i> , 2005; Rusaka and Rancans, 2014b)	
Poor premorbid social functioning	↑(Suda et al., 2005); ↔(Suda et al., 2005; Rusaka and Rancans, 2014b)	
Quality of life	↔(Aadamsoo <i>et al.</i> , 2011)	

(Continued)

Table 3. (Continued.)

Predictor	Association with psychotic recurrence
Seriously disorganising or dangerous symptoms	↑(Fusar-Poli <i>et al.</i> , 2017a, 2019a, 2019b, 2019c)
Severity of psychotic symptoms	↔(Aadamsoo <i>et al.</i> , 2011; Fusar-Poli <i>et al.</i> , 2017a)
Sleep disturbances	↑ (Suda <i>et al.</i> , 2005); ↔(Suda <i>et al.</i> , 2005; Rusaka and Rancans, 2014a, 2014b)
Thought disorder	↑(Suda <i>et al.</i> , 2005); ↔(Suda <i>et al.</i> , 2005; Rusaka and Rancans, 2014a, 2014b)
Years of education	↔(Aadamsoo <i>et al.</i> , 2011)
Younger age	↑(Abe et al., 2006; Aadamsoo et al., 2011; Queirazza et al., 2014; Poon and Leung, 2017; Wang et al., 2018); ↔(Suda et al., 2005; Rusaka and Rancans, 2014b; Fusar-Poli et al., 2017a)

BPE, brief psychotic episodes.

1: predictor is associated with higher risk of psychotic recurrence.

previous evidence highlighting the substantial higher level of risk in BLIPS/BIPS subgroups compared to other CHR-P subgroups (APS and GRD) (Fusar-Poli et al., 2016b). The higher risk of recurrence in BIPS might be related to its 3-month duration criteria, compared to 7-days in BLIPS and 1 month in BPD and most ATPD subtypes. A longer duration of baseline psychotic symptoms is expected to increase the risk of recurrence (Aadamsoo et al., 2011; Queirazza et al., 2014; Poon and Leung, 2017; Wang et al., 2018). We also demonstrated that the presence of seriously disorganising or dangerous features within BLIPS/ BIPS is associated with an extreme risk of psychotic recurrence over time (90% at 5-years) (Fusar-Poli et al., 2017a). However, these differences of risk for psychotic recurrences across operationalisations were not maintained in the long term. Importantly, we observed that the risk of psychotic recurrence continues increasing up to 3 years, suggesting that these patients should be offered clinical monitoring and relapse prevention strategies for at least 3 years after their index episode (Fusar-Poli et al., 2017b, 2020; Rutigliano et al., 2018). Unfortunately, first-episode services tend to discharge patients who have spontaneously remitted from an initial episode of psychosis, whereas CHR-P services typically cap their care at 2 years only (the average duration of care in these teams is of 24 months; Salazar de Pablo et al., 2021). Consequently, patients with BPE have several unmet needs that are not addressed by current mental health services. For example, only 3% of BLIPS engage with the minimum effective dose of cognitive behavioural therapy, which is also of questionable efficacy for this patient population (Fusar-Poli et al., 2019a, 2019b, 2021a).

We also showed that about half of patients with BPE will retain the initial diagnoses, compared to 90% in schizophrenia (90%) (Fusar-Poli *et al.*, 2016c). About 19% of BPE is being rediagnosed as schizophrenia spectrum psychoses, 5% as affective spectrum psychoses (higher in BPD than ATPD), 7% as other psychotic disorders (higher in BPD than ATPD) and 14% other (non-psychotic) mental disorders. These findings corroborate the conceptual foundations of BPE, which are not static nosological

^{↔:} predictor is not associated with a change in psychotic recurrence.

^{1:} predictor is associated with lower risk of psychotic recurrence.

entities (Ey, 1954; Pillmann and Marneros, 2003), but have an intrinsically dynamic nature. Diagnostic changes are therefore to be expected, reflecting the natural trajectory of the disorders. This presents an unprecedented empirical prognostic and preventive opportunity for clinical practice, overcoming the sterile discussion about prospective instability of static diagnostic snapshots (Fusar-Poli *et al.*, 2018).

Notably, our sensitivity analyses provided useful data in view of the forthcoming ICD-11 revisions. The APPD without symptoms of schizophrenia showed a 21% meta-analytic risk of psychotic recurrence (at 51 months), a prospective diagnostic stability comparable to the whole ATPD group (56 ν . 49%), as well as a comparable proportion of diagnostic change to schizophrenia spectrum psychoses (18 ν . 19%) and of other (non-psychotic) mental disorders (17 ν . 14%). These findings do not align with the arguments made by the ICD-11 Panel that APPD is 'not indicative of schizophrenia' (Reed *et al.*, 2019). The ICD-11 field study also showed that the ICD-11 ATPD diagnostic reliability (moderate: kappa = 0.45) is lower than for the ICD-10 ATPD (Reed *et al.*, 2018). Some authors have argued that ICD-11 ATPD category is too narrow and may counter-productively reduce its clinical utility (Castagnini and Berrios, 2019).

We also uncovered gaps of knowledge because evidence relating to remission, functional status, quality of life and mortality in brief psychoses is still to sparse and insufficient. For example, most studies addressing quality of life focused on first-episode psychosis without distinguishing across short lived and persistent disorders (Sevilla-Llewellyn-Jones et al., 2019; Tan et al., 2019; Satghare et al., 2020). We were only able to meta-analyse the proportion of patients with brief psychoses who were employed at baseline (48%) and we uncovered no robust and replicated predictors of any outcomes in short-lived psychotic episodes. Our meta-regressions confirm previous findings underlining reduced risk for transition to schizophrenia in females (Queirazza et al., 2014; Radua et al., 2018; Wang et al., 2018). Overall, it is unlikely that single prognostic factors can be robustly associated with this complex and evolving condition. Some multivariable prognostic models that can forecast clinical outcomes in patients with BPE have been developed (Lopez-Diaz et al., 2020; Fusar-Poli, 2021). We have recently developed and internally validated (3018 individuals with short-lived psychotic episodes, up to 8 years of follow-up) an individualised clinical prediction model based on Electronic Health Records which adequately predicts the longterm risk of psychotic recurrence in this patient group (prognostic accuracy = 0.7, Damiani et al., 2021). This clinical prediction models retained adequate prognostic performance when tested in the context of the ICD-11 changes to this groups and could further be improved by incorporating a dynamic component (Lopez-Diaz et al., 2020; Studerus et al., 2020) which better captures the evolving nature of this condition.

Overall, based on the findings of this study best practice affords for patients with short-lived psychotic episodes would require repeated clinical monitoring bolstered by complementary relapse prevention strategies (Alvarez-Jimenez *et al.*, 2016) for at least 3 years follow-up, to align with the current early intervention recommendations (Chandra *et al.*, 2018). At a research level, larger prospective studies with a harmonised set of assessment and outcome measures are needed to further advance precision psychiatry efforts that are essential in this field. Future clinical and research perspective have been fully elaborated in an independent study (Fusar-Poli *et al.*, 2021b). The limitations are appended in the online Supplementary eLimitations.

Conclusions

Short-lived psychotic episodes are associated with a high risk of psychotic recurrences, in particular schizophrenia spectrum disorders. Other clinical outcomes remain relatively underinvestigated. There are no consistent prognostic/predictive factors.

Supplementary material. The supplementary material for this article can be found at https://doi.org/10.1017/S2045796021000548

Financial support. None.

Conflict of interest. PFP received honoraria or grant fees from Lundbeck, Angelini and Menarini in the past 36 months outside the current work.

Availability of data and materials. The authors give no permission to share raw data.

References

- Aadamsoo K, Saluveer E, Kueuenarpuu H, Vasar V and Maron E (2011) Diagnostic stability over 2 years in patients with acute and transient psychotic disorders. Nordic Journal of Psychiatry 65, 381–388.
- **Abe T, Otsuka K and Kato S** (2006) Long-term clinical course of patients with acute polymorphic psychotic disorder without symptoms of schizophrenia. *Psychiatry and Clinical Neurosciences* **60**, 452–457.
- Alvarez-Jimenez M, O'Donoghue B, Thompson A, Gleeson JF, Bendall S, Gonzalez-Blanch C, Killackey E, Wunderink L and McGorry PD (2016) Beyond clinical remission in first episode psychosis: thoughts on antipsychotic maintenance vs. guided discontinuation in the functional recovery era. CNS Drugs 30, 357–368.
- American Psychiatric Association (2013) Diagnostic and Statistical Manual of Mental Disorders: DSM-5. Arlington, VA: American Psychiatric Association.
- Bjorkenstam E, Bjorkenstam C, Hjern A, Reutfors J and Boden R (2013) A five year diagnostic follow-up of 1840 patients after a first episode non-schizophrenia and non-affective psychosis. Schizophrenia Research 150, 205–210.
- Borenstein M, Hedges L, Higgins J and Rothstein H (2013) Comprehensive Meta-Analysis Version 3. Englewood, NJ: Biostat.
- Castagnini A and Berrios GE (2019) Approach to refine ICD-11 acute and transient psychotic disorder (polymorphic psychotic disorder). Schizophrenia Research 212, 239–240.
- Castagnini A and Foldager L (2014) Epidemiology, course and outcome of acute polymorphic psychotic disorder: implications for ICD-11. *Psychopathology* 47, 202–206.
- Castagnini A, Bertelsen A and Berrios GE (2008) Incidence and diagnostic stability of ICD-10 acute and transient psychotic disorders. Comprehensive Psychiatry 49, 255–261.
- Castagnini A, Foldager L and Bertelsen A (2013a) Excess mortality of acute and transient psychotic disorders: comparison with bipolar affective disorder and schizophrenia. Acta Psychiatrica Scandinavica 128, 370–375.
- Castagnini A, Foldager L and Bertelsen A (2013b) Long-term stability of acute and transient psychotic disorders. Australian and New Zealand Journal of Psychiatry 47, 59–64.
- Castro-Fornieles J, Baeza I, de la Serna E, Gonzalez-Pinto A, Parellada M, Graell M, Moreno D, Otero S and Arango C (2011) Two-year diagnostic stability in early-onset first-episode psychosis. *Journal of Child Psychology and Psychiatry* 52, 1089–1098.
- Catalan A, Salazar de Pablo G, Vaquerizo Serrano J, Mosillo P, Baldwin H, Fernández-Rivas A, Moreno C, Arango C, Correll CU, Bonoldi I and Fusar-Poli P (2020) Annual research review: prevention of psychosis in adolescents systematic review and meta-analysis of advances in detection, prognosis and intervention. *Journal of Child Psychology and Psychiatry* 62, 657–673.
- Chandra A, Patterson E and Hodge S (2018) Standards for Early Intervention in Psychosis Services, 1st Edn., London: EPIN CCQI.
- Damiani A, Rutigliano G, Fazia T, Berzuini C, Bernardinelli LP and Fusar-Poli P (2021) Developing and validating an individualised clinical

- prediction model to forecast psychotic recurrence in acute and transient psychotic disorders: electronic health record cohort study. *Schizophrenia Bulletin* 47, 1695–1705.
- Esan O and Fawole OI (2014) Acute and transient psychotic disorder in a developing country. *International Journal of Social Psychiatry* 60, 442–448.
 Ey H (1954) Bouffées délirantes et psychoses hallucinatoires aiguës. *Études*
- Psychiatriques T III, étude 23, 201.
- Fusar-Poli P (2019) TRANSD recommendations: improving transdiagnostic research in psychiatry. World Psychiatry 18, 361.
- Fusar-Poli P (2021) New electronic health records screening tools to improve detection of emerging psychosis. *Frontiers in Psychiatry* **12**, 698406.
- Fusar-Poli P, Cappucciati M, Bonoldi I, Hui LM, Rutigliano G, Stahl DR, Borgwardt S, Politi P, Mishara AL, Lawrie SM, Carpenter Jr WT and McGuire PK (2016a) Prognosis of brief psychotic episodes: a meta-analysis. *JAMA Psychiatry* 73, 211–220.
- Fusar-Poli P, Cappucciati M, Borgwardt S, Woods SW, Addington J, Nelson B, Nieman DH, Stahl DR, Rutigliano G, Riecher-Rossler A, Simon AE, Mizuno M, Lee TY, Kwon JS, Lam ML, Perez J, Keri S, Amminger P, Metzler S, Kawohl W, Rossler W, Lee J, Labad J, Ziermans T, An SK, Liu CC, Woodberry KA, Braham A, Corcoran C, McGorry P, Yung AR and McGuire PK (2016b) Heterogeneity of psychosis risk within individuals at clinical high risk a meta-analytical stratification. JAMA Psychiatry 73, 113–120.
- Fusar-Poli P, Cappucciati M, Rutigliano G, Heslin M, Stahl D, Brittenden Z, Caverzasi E, McGuire P and Carpenter WT (2016c) Diagnostic stability of ICD/DSM first episode psychosis diagnoses: meta-analysis. *Schizophrenia Bulletin* 42, 1395–1406.
- Fusar-Poli P, Cappucciati M, De Micheli A, Rutigliano G, Bonoldi I, Tognin S, Ramella-Cravaro V, Castagnini A and McGuire PK (2017a) Diagnostic and prognostic significance of brief limited intermittent psychotic symptoms (BLIPS) in individuals at ultra high risk. *Schizophrenia Bulletin* 43, 48–56.
- Fusar-Poli P, Rutigliano G, Stahl D, Davies C, De Micheli A, Ramella-Cravaro V, Bonoldi I and McGuire P (2017b) Long-term validity of the at risk mental state (ARMS) for predicting psychotic and non-psychotic mental disorders. *European Psychiatry* 42, 49–54.
- Fusar-Poli P, Hijazi Z, Stahl D and Steyerberg EW (2018) The science of prognosis in psychiatry: a review. *JAMA Psychiatry* 75, 1289–1297.
- Fusar-Poli P, Davies C, Solmi M, Brondino N, De Micheli A, Kotlicka-Antczak M, Shin JI and Radua J (2019a) Preventive treatments for psychosis: umbrella review (just the evidence). Frontiers in Psychiatry 11, 764.
- Fusar-Poli P, De Micheli A, Chalambrides M, Singh A, Augusto C and McGuire P (2019b) Unmet needs for treatment in 102 individuals with brief and limited intermittent psychotic symptoms (BLIPS): implications for current clinical recommendations. *Epidemiology and Psychiatric Sciences* 29, e67–e67.
- Fusar-Poli P, Solmi M, Brondino N, Davies C, Chae C, Politi P, Borgwardt S, Lawrie SM, Parnas J and McGuire P (2019c) Transdiagnostic psychiatry: a systematic review. *World Psychiatry* 18, 192–207.
- Fusar-Poli P, De Micheli A, Signorini L, Baldwin H, Salazar de Pablo G and McGuire P (2020) Real-world long-term outcomes in individuals at clinical risk for psychosis: the case for extending duration of care. EClinicalMedicine 28, 100578
- Fusar-Poli P, Davies C and Jauhar S (2021a) Lack of robust meta-analytic evidence to favour cognitive behavioural therapy for prevention of psychosis. World Psychiatry 20, 443–444.
- Fusar-Poli P, Salazar de Pablo G, Rajkumar RP, Lopez-Diaz A, Malhotra S, Heckers S, Lawrie S and Pillmann F (2021b) Diagnosis, prognosis and treatment of brief psychotic episodes: a review and research agenda. *The Lancet. Psychiatry, in press.*
- Gaebel W (2012) Status of psychotic disorders in ICD-11. Schizophrenia Bulletin 38, 895–898.
- Korner A, Lopez AG, Lauritzen L, Andersen PK and Kessing LV (2009)

 Acute and transient psychosis in old age and the subsequent risk of dementia: a nationwide register-based study. Geriatrics & Gerontology International 9, 62–68.
- Kraepelin E (1899) Psychiatrie ein Lehrbuch für Studierende und Ärzte. Leipzig: Barth.

- **Lipsey MW and Wilson DB** (2001) *Practical Meta-Analysis*. Thousand Oaks: Sage Publications, Inc.
- Lopez-Diaz A, Fernandez-Gonzalez JL, Lara I and Ruiz-Veguilla M (2020)
 Predictors of diagnostic stability in acute and transient psychotic disorders:
 validation of previous findings and implications for ICD-11. European Archives of Psychiatry and Clinical Neuroscience 270, 291–299.
- McGlashan TH and Wood SJ (2010) The Psychosis-Risk Syndrome: Handbook for Diagnosis and Follow-up. New York, NY: Oxford University Press.
- Miller TJ, McGlashan TH, Rosen JL, Cadenhead K, Cannon T, Ventura J, McFarlane W, Perkins DO, Pearlson GD and Woods SW (2003) Prodromal assessment with the structured interview for prodromal syndromes and the scale of prodromal symptoms: predictive validity, interrater reliability, and training to reliability. Schizophrenia Bulletin 29, 703–715.
- Moher D, Liberati A, Tetzlaff J and Altman DG (2009) Preferred reporting items for systematic reviews and meta-analyses: the PRISMA statement. *PLoS Medicine* **6**, e1000097.
- National Institute for Health and Care Excellence (2014) Psychosis and schizophrenia in adults: prevention and management. NICE guidelines [CG178].
- Pillmann F and Marneros A (2003) Brief and acute psychoses: the development of concepts. History of Psychiatry 14, 161–177.
- Pillmann F and Marneros A (2005) Longitudinal follow-up in acute and transient psychotic disorders and schizophrenia. *British Journal of Psychiatry* 187, 286–287.
- **Poon JYK and Leung CM** (2017) Outcome of first-episode acute and transient psychotic disorder in Hong Kong Chinese: a 20-year retrospective follow-up study. *Nordic Journal of Psychiatry* 71, 139–144.
- Queirazza F, Semple DM and Lawrie SM (2014) Transition to schizophrenia in acute and transient psychotic disorders. *British Journal of Psychiatry* 204, 299–305
- Radua J, Ramella-Cravaro V, Ioannidis JPA, Reichenberg A, Phiphopthatsanee N, Amir T, Yenn Thoo H, Oliver D, Davies C, Morgan C, McGuire P, Murray RM and Fusar-Poli P (2018) What causes psychosis? An umbrella review of risk and protective factors. World Psychiatry 17, 49–66.
- Rahm C and Cullberg J (2007) Diagnostic stability over 3 years in a total group of first-episode psychosis patients. *Nordic Journal of Psychiatry* **61**, 189–193.
- Reed GM, Sharan P, Rebello TJ, Keeley JW, Elena Medina-Mora M, Gureje O, Luis Ayuso-Mateos J, Kanba S, Khoury B, Kogan CS, Krasnov VN, Maj M, de Jesus Mari J, Stein DJ, Zhao M, Akiyama T, Andrews HF, Asevedo E, Cheour M, Domínguez-Martínez T, El-Khoury J, Fiorillo A, Grenier J, Gupta N, Kola L, Kulygina M, Leal-Leturia I, Luciano M, Lusu B, Nicolas J, Martínez-López I, Matsumoto C, Umukoro Onofa L, Paterniti S, Purnima S, Robles R, Sahu MK, Sibeko G, Zhong N, First MB, Gaebel W, Lovell AM, Maruta T, Roberts MC and Pike KM (2018) The ICD-11 developmental field study of reliability of diagnoses of high-burden mental disorders: results among adult patients in mental health settings of 13 countries. World Psychiatry 17, 174–186.
- Reed GM, First MB, Kogan CS, Hyman SE, Gureje O, Gaebel W, Maj M, Stein DJ, Maercker A, Tyrer P, Claudino A, Garralda E, Salvador-Carulla L, Ray R, Saunders JB, Dua T, Poznyak V, Medina-Mora ME, Pike KM, Ayuso-Mateos JL, Kanba S, Keeley JW, Khoury B, Krasnov VN, Kulygina M, Lovell AM, de Jesus Mari J, Maruta T, Matsumoto C, Rebello TJ, Roberts MC, Robles R, Sharan P, Zhao M, Jablensky A, Udomratn P, Rahimi-Movaghar A, Rydelius PA, Bährer-Kohler S, Watts AD and Saxena S (2019) Innovations and changes in the ICD-11 classification of mental, behavioural and neurodevelopmental disorders. World Psychiatry 18, 3–19.
- Rusaka M and Rancans E (2014a) First-episode acute and transient psychotic disorder in Latvia: a 6-year follow-up study. Nordic Journal of Psychiatry 68, 24–29
- Rusaka M and Rancans E (2014b) A prospective follow-up study of first-episode acute transient psychotic disorder in Latvia. *Annals of General Psychiatry* 13, 4.
- Rutigliano G, Merlino S, Minichino A, Patel R, Davies C, Oliver D, De Micheli A, McGuire P and Fusar-Poli P (2018) Long term outcomes of

- acute and transient psychotic disorders: the missed opportunity of preventive interventions. *European Psychiatry* **52**, 126–133.
- Sajith SG, Chandrasekaran R, Unni KES and Sahai A (2002) Acute polymorphic psychotic disorder: diagnostic stability over 3 years. *Acta Psychiatrica Scandinavica* **105**, 104–109.
- Salazar de Pablo G, Estradé A, Cutroni M, Andlauer O and Fusar-Poli P (2021) Establishing a clinical service to prevent psychosis: what, how and when? Systematic review. *Translational Psychiatry* 11, 43.
- Salvatore P, Baldessarini RJ, Tohen M, Khalsa HM, Sanchez-Toledo JP, Zarate Jr CA, Vieta E and Maggini C (2011) McLean-Harvard international first-episode project: two-year stability of ICD-10 diagnoses in 500 first-episode psychotic disorder patients. *Journal of Clinical* Psychiatry 72, 183–193.
- Satghare P, Abdin E, Shahwan S, Chua BY, Poon LY, Chong SA and Subramaniam M (2020) Subjective quality of life and its associations among first episode psychosis patients in Singapore. *International Journal* of Environmental Research and Public Health 17, 260.
- Sevilla-Llewellyn-Jones J, Cano-Domínguez P, de-Luis-Matilla A, Espina-Eizaguirre A, Moreno-Kustner B and Ochoa S (2019) Subjective quality of life in recent onset of psychosis patients and its association with sociodemographic variables, psychotic symptoms and clinical personality traits. *Early Intervention in Psychiatry* 13, 525–531.
- Singh SP, Burns T, Amin S, Jones PB and Harrison G (2004) Acute and transient psychotic disorders: precursors, epidemiology, course and outcome. *British Journal of Psychiatry* 185, 452–459.
- Solmi M, Radua J, Olivola M, Croce E, Soardo L, Salazar de Pablo G, Shin J, Kirkbride PJ, Kim JH, Kim JY, Carvalho AF, Seeman MV, Correll CU and Fusar-Poli P (2021). Age at onset of mental disorders worldwide: large-scale meta-analysis of 192 epidemiological studies. *Molecular Psychiatry*. https://doi.org/10.1038/s41380-021-01161-7.

- Stroup DF, Berlin JA, Morton SC, Olkin I, Williamson GD, Rennie D, Moher D, Becker BJ, Sipe TA and Thacker SB (2000) Meta-analysis of observational studies in epidemiology: a proposal for reporting. Meta-analysis Of Observational Studies in Epidemiology (MOOSE) group. JAMA 283, 2008–2012.
- Studerus E, Beck K, Fusar-Poli P and Riecher-Rössler A (2020)
 Development and validation of a dynamic risk prediction model to forecast psychosis onset in patients at clinical high risk. Schizophrenia Bulletin 46, 252–260
- Suda K, Hayashi N and Hiraga M (2005) Predicting features of later development of schizophrenia among patients with acute and transient psychotic disorder. *Psychiatry and Clinical Neurosciences* 59, 146–150.
- Tan XW, Shahwan S, Satghare P, Chua BY, Verma S, Tang C, Chong SA and Subramaniam M (2019) Trends in subjective quality of life among patients with first episode psychosis a 1 year longitudinal study. Frontiers in Psychiatry 10, 53–53.
- Wang H-Y, Guo W-J, Li X-J, Tao Y-J, Meng Y-J, Wang Q, Deng W and Li T (2018) Higher required dosage of antipsychotics to relieve the symptoms of first-onset Acute and Transient Psychotic Disorder (ATPD) predicted the subsequent diagnostic transition to schizophrenia: a longitudinal study. *Schizophrenia Research* 193, 461–462.
- World Health Organization (1992) The ICD-10 Classification of Mental and Behavioural Disorders: Clinical Descriptions and Diagnostic Guidelines. Geneve, Switzerland: World Health Organization.
- Yung AR, McGorry PD, McFarlane CA, Jackson HJ, Patton GC and Rakkar A (1996) Monitoring and care of young people at incipient risk of psychosis. Schizophrenia Bulletin 22, 283–303.
- Yung AR PL, Yuen HP and McGorry PD (2006) Comprehensive Assessment of At-Risk Mental State. Parkville, Australia: PACE Clinic, ORYGEN Research Centre, Dept of Psychiatry, University of Melbourne.