



# Reproductive empowerment and contraceptive self-care: a systematic review

Holly M. Burke <sup>1</sup>, <sup>a</sup> Kathleen Ridgeway <sup>1</sup>, <sup>b</sup> Kate Murray <sup>1</sup>, <sup>c</sup> Alexandria Mickler <sup>1</sup>, <sup>d</sup> Reana Thomas, <sup>e</sup> Katie Williams <sup>1</sup>, <sup>f</sup>, <sup>g</sup>

- a Scientist, FHI 360, Reproductive, Maternal, Newborn, and Child Health division, Durham, NC, USA. Correspondence: hburke@fhi360.org
- b Research Associate, FHI 360, Health Services Research division, Durham, NC, USA
- c Research Associate, FHI 360, Reproductive, Maternal, Newborn, and Child Health division, Durham, NC, USA
- d Program Analyst, USAID/Public Health Institute, Office of Population and Reproductive Health, Washington, DC, USA
- e Technical Officer, FHI 360, Research Utilization division, Durham, NC, USA
- f MPH Candidate, Gillings School of Global Public Health, University of North Carolina at Chapel Hill, Chapel Hill, NC, USA
- g Fellow, FHI 360, Durham, NC, USA

**Abstract:** Contraceptive self-care interventions are a promising approach to improving reproductive health. Reproductive empowerment, the capacity of individuals to achieve their reproductive goals, is recognised as a component of self-care. An improved understanding of the relationship between self-care and empowerment is needed to advance the design, implementation and scale-up of self-care interventions. We conducted a systematic review of the peer-reviewed and grey literature published from 2010 through 2020 to assess the relationship between reproductive empowerment and access, acceptability, use or intention to use contraceptive self-care. Our review adheres to PRISMA guidelines and is registered in PROSPERO (ID CRD42020205235). A total of 3036 unique records were screened and 37 studies met our inclusion criteria. Most studies were conducted in high-income countries, were cross-sectional and had high risk of bias. Almost half included only women. Over 80% investigated male condoms. All but one study focused on use of selfcare. We found positive relationships between condom use self-efficacy and use of/intention to use condoms. We found similar evidence for other self-care contraceptive methods, but the low number of studies and quality of the evidence precludes drawing strong conclusions. Few studies assessed causal relationships between empowerment and self-care, indicating that further research is warranted. Other underexplored areas include research on power with influential groups besides sexual partners, methods other than condoms, and access and acceptability of contraceptive self-care. Research using validated empowerment measures should be conducted in diverse geographies and populations including adolescents and men. DOI: 10.1080/26410397.2022.2090057

Keywords: systematic review, self-care, family planning, reproductive empowerment, empowerment

### Introduction

The World Health Organization (WHO) considers self-care interventions one of the most promising approaches to improving health. In their guideline on self-care interventions, the WHO broadly defines self-care as "the ability of individuals, families, and communities to promote health,

This article was originally published with errors, which have now been corrected in the online version. Please see Correction (http://dx.doi.org/10.1080/26410397.2021.2124030)

prevent disease, maintain health, and cope with illness and disability with or without the support of the health provider." The guideline covers a range of voluntary family planning and reproductive health topics and makes recommendations on specific self-care interventions relevant to sexual and reproductive health. It also offers a framework for self-care based on a person-centred approach to health and well-being and includes key principles of human rights, ethics, and gender equality.

While work is ongoing to refine the definition of self-care, and contraceptive self-care interventions have only recently received heightened attention for their potentially transformative role in improving reproductive health, the family planning community has been working on different aspects of self-care for quite some time. Indeed, WHO notes in the guideline that recommendations already exist on several aspects of self-care and that one goal of the guideline was to bring together both new and existing WHO recommendations and good practice statements. Three new recommendations for self-care interventions for providing high-quality family planning services included self-administered injectable contraception, over-the-counter oral contraceptive pills (OCPs), and home-based ovulation predictor kits for fertility management. Several existing recommendations to provide high-quality family planning services were highlighted: (1) provision of a range of user-administered contraceptive methods as listed in the WHO Medical Eligibility Criteria for Contraceptive Use (MEC), including the combined contraceptive patch, combined contraceptive vaginal ring, progesterone-releasing vaginal ring, and barrier methods (e.g. male latex, male polyurethane, and female condoms: the diaphragm [with spermicide]; and the cervical cap); and (2) provision of up to a one-year supply of OCPs depending on the user's preference and intended use. The guideline also highlights existing guidance on task sharing or task shifting to include different health worker cadres, as well as the individual user, to improve access to family planning, and draws attention to the notion that self-care goes beyond method use.

Since The Programme of Action of the 1994 International Conference on Population and Development (ICPD), which highlighted family planning within a human rights framework, there has been increased recognition of the importance of empowerment. particularly women's empowerment, for a range of health and development outcomes.<sup>4–7</sup> More recently, the concept of reproductive empowerment has received growing attention as the dimension of empowerment that supports universal access to contraception and reproductive health care and facilitates the agency of individuals and couples to achieve their reproductive goals.8-10

Reproductive empowerment is a broad concept with many subcomponents and related constructs. Several frameworks have been developed

and focus on the various dimensions of reproductive empowerment, such as individual and structural power dynamics, as well as psychosocial processes, beginning with the existence of choice and progressing to the exercise and achievement of choice. While the terminology may vary, reproductive empowerment is generally conceptualised as the result of the interaction between individual and structural factors.

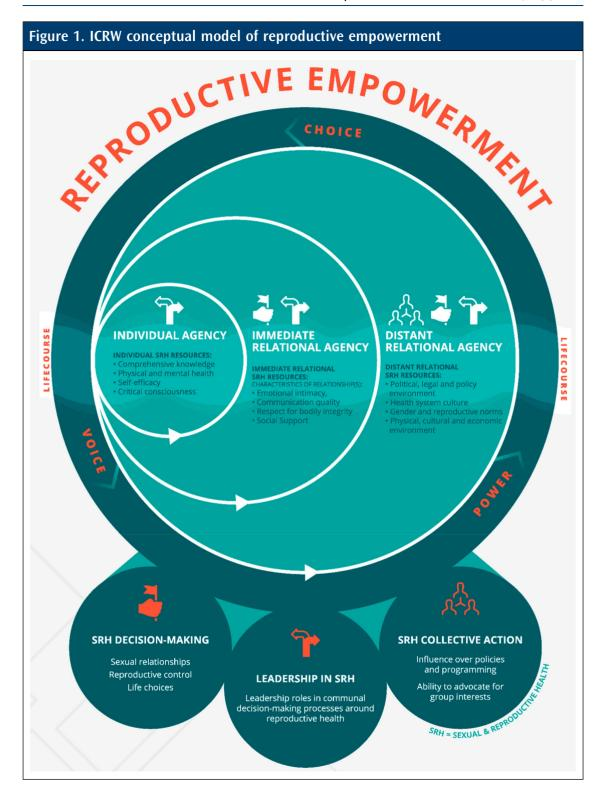
One such framework (Figure 1) developed by the International Center for Research on Women (ICRW) with funding from the US Agency for International Development (USAID) and in partnership with MEASURE Evaluation, defines reproductive empowerment as:

Both a transformative process and an outcome, whereby individuals expand their capacity to make informed decisions about their reproductive lives, amplify their ability to participate meaningfully in public and private discussions related to sexuality, reproductive health and fertility, and act on their preferences to achieve desired reproductive outcomes, free from violence, retribution or fear.<sup>8</sup>

At the core of this framework is "agency," defined as individuals' capacity to take deliberate actions to achieve their reproductive goals. We selected this framework because, unlike other models of empowerment, the ICRW framework focuses on agency within and across distinct individual, immediate relational and distant relational levels, and explicitly includes men. The authors of the framework further describe that,

within the context of specific social interactions at each of these levels, men and women express varying degrees of voice, choice and power, drawing on resources to enhance their agency, all of which are influenced by where they are in their reproductive life course. In the reproductive realm, this is expressed through the processes of decision-making, leadership, and collective action.<sup>8</sup>

Further, at each level, individuals draw on resources to enhance their agency within specific relationships. For example, resources that are relevant at the individual level include comprehensive sexual and reproductive health knowledge, self-efficacy, education, or employment. Resources at the immediate relational level include emotional intimacy, type of communication, or the presence of violence in the relationship. Examples at the distant relational level include gender norms, health system culture,



and political environment. When applying this framework to contraceptive self-care, we might hypothesise, for example, that individuals with greater agency in their health care decision-making will be more likely to find self-care contraceptive methods acceptable because they could enact more agency in fitting self-care methods into their lives. An example hypothesis of these relationships working in the opposite direction could be that the process of using self-care contraception could lead to a user having a stronger sense of autonomy of over their reproductive health.

The WHO guideline on self-care interventions also describes aspects of the individual (e.g. selfreliance, empowerment, autonomy, personal responsibility, and self-efficacy) as well as the larger community as fundamental principles of selfcare. While the guideline states that reproductive empowerment and related constructs elements of self-care, it also hypothesises that self-care may increase reproductive empowerment. For example, one of the research questions in the guideline is, "How might self-care interventions promote access, autonomy and empowerment without compromising safety and quality?" Further, we sought to investigate this relationship in the opposite direction, that is: Are self-care interventions more readily used by those who feel more empowered? This is important to assess to ensure self-care interventions are accessible to all who need or want these interventions. A better understanding of the relationship between selfcare and reproductive empowerment is needed to advance the design, implementation, and scale-up of self-care interventions.

There is an absence of systematic review evidence for contraceptive self-care interventions and reproductive empowerment. To fill this gap, we conducted a systematic review of studies published in the peer-reviewed and grev literature to understand this relationship. Our review draws upon the ICRW framework and focuses on proximal aspects of individual and immediate relational agency, the resources which affect agency at these two levels, decision-making ability, and related concepts such as reproductive autonomy. In alignment with the WHO guideline we conceptualised contraceptive self-care broadly to include access, acceptability, use of or intention to use self-care contraceptive methods as well as selfcare interventions using digital technology. Our objectives were to clarify the evidence base around the relationship between contraceptive self-care and reproductive empowerment, and to document existing definitions, measures, and use of reproductive empowerment outcomes in relation to contraceptive self-care. The findings from this review may increase our understanding of when and why self-care interventions work or do not work. Researchers may also use the findings to guide their selection of reproductive empowerment measures for the study of contraceptive self-care, informed by measures that have been previously validated. Stakeholders could apply evidence from this review to inform their decisions about which self-care interventions to implement within their family planning programmes.

### Methods

In conducting this systematic review, we adhered to the Preferred Reporting Items for Systematic Reviews and Meta-Analysis (PRISMA) guidelines<sup>13</sup> and registered the review with PROSPERO (ID CRD42020205235).

### Eligibility criteria

Studies were eligible for inclusion in the review if they were published between 1 January 2010 and 31 December 2020; were available in English; and reported primary quantitative or qualitative data on the relationship between access, acceptability, use, or intention to use contraceptive self-care and reproductive empowerment. We limited the review to the last 10 years to focus on the literature related to current discussions of contraceptive self-care. The populations, interventions, comparators, and outcomes (PICO) framework<sup>14</sup> we used to define the search strategies were:

- Population: Men and women of reproductive age; health care providers
- Intervention: Contraceptive self-care
- Comparison: Any or none
- Outcomes: Quantitative or qualitative data on the relationships between reproductive empowerment and contraceptive self-care access, acceptability, use, or intention to use

We excluded secondary data analyses only when the primary data analysis also met the inclusion criteria, as well as non-research documents such as opinion pieces.

We followed the WHO guideline on self-care interventions to define the types of contraceptive self-care eligible for inclusion<sup>1</sup>. Certain user-dependent methods were always considered self-

care for this review: oral contraceptive pills (OCP). emergency contraception (EC), contraceptive vaginal ring (VR), contraceptive patch, rhythm method, cycle beads, withdrawal, male condom. female/internal condom, diaphragm, cervical cap, sponge, lactational amenorrhoea method, and spermicide. Other methods were considered self-care in certain circumstances: contraceptive injectables (when self-injected), intrauterine device (when self-removed), traditional/herbal methods (when self-administered), fertility awareness including digital apps and ovulation predictor kits (when used for pregnancy prevention). and urine pregnancy tests (when used for initiating a contraceptive method). Client-facing digital technologies were considered self-care if they (1) were accessible by clients with or without a health care provider and if they (2) were created to provide individualised information, guidance, or self-management of contraception to enhance access, acceptability, use of and/or intention to use contraception. These technologies included short message service (SMS) reminders, telehealth, smartphone apps, interactive voice response systems, chatbots, and decision aids. We excluded studies that combined self-care and non-selfcare contraceptive methods (e.g. all contraception or modern methods) if they did not report results specifically for one or more of the self-care methods defined above. We also excluded studies which examined the use of male or female condoms solely for HIV prevention and did not study these methods as pregnancy prevention methods.

In defining reproductive empowerment, we focused on the two most proximal aspects of the ICRW Reproductive Empowerment framework. the individual level and the immediate relational levels, the constructs that the ICRW framework defined as "resources" that affect agency at these two levels, and related concepts such as reproductive autonomy. We used the following definition of reproductive autonomy offered by the authors of the Reproductive Autonomy Scale<sup>15</sup>: "having the power to decide about and control matters associated with contraceptive use, pregnancy, and childbearing," which we felt is consistent with the ICRW framework. Constructs eligible for inclusion included feeling empowered to make informed decisions about contraception, confidence in engaging in contraception method decision-making with a partner, and equitable power dynamics within a relationship. The

broad constructs of knowledge and physical/mental health were not included in the scope of this review to allow focus on constructs more unique to empowerment. Studies were also eligible if they reported data on the inverse of these constructs, such as disempowerment, reproductive coercion, and presence of emotional, physical, sexual, or economic violence within the relationship. Studies were eligible if they assessed reproductive empowerment and related constructs whether they used validated or standardised scales, single survey items, or explored these concepts in qualitative interviews. While we included self-efficacy as it pertains specifically to reproductive empowerment, such as self-efficacy to negotiate contraception use, self-efficacy to use contraception correctly was not included, as this relates to knowledge of product use.

### Information sources and search strategy

Our search strategy consisted of search terms related to the constructs of contraception, selfcare, and reproductive empowerment (Appendix 1). We ran the search strategy in PubMed. Web of Science, Global Health, PsychInfo, CINAHL, and Academic Search Premier. We also handsearched bibliographies of manuscripts and grev literature to identify eligible studies and conducted a web search to identify additional references for screening and selection. We included grev literature, including electronically available conference proceedings, materials available in the USAID Development Experience Clearinghouse, the Knowledge SUCCESS and Harvard Dataverse websites, and potentially relevant organisational websites (PSI, Ihpiego, PMA2020, Marie Stopes International, and WHO). Two researchers reviewed each title, abstract, and full text independently to determine eligibility and resolved discrepancies through discussion and involvement of a third researcher as needed.

### Data extraction and data items

One researcher, who served as the primary reviewer, conducted data extraction and risk of bias assessments using structured data extraction tables in the Covidence systematic review management and data extraction software. A second reviewer checked each entry for accuracy.

We collected study-specific data on country, study design, population and setting, and sample size; contraceptive method(s) and attributes; and sociodemographic factors, including age, marital

status, parity, socioeconomic status, and urban/ rural residence. In addition, we collected information on three main data items: access, acceptability, use, or intention to use contraceptive selfcare; reproductive empowerment construct, definition, and method of assessment (e.g. validated scale, single item); and relationships between the two constructs. We included results that were descriptive (e.g. observations of temporal trends or differences in proportions), statistical measures of association (e.g. cross-tabulations, regression analyses), and qualitative. We included data items that demonstrated findings on the relationships between access, acceptability, use or intention to use contraceptive self-care and reproductive empowerment as well as the inverse of these two constructs: that is, data items that assessed how the lack of contraceptive self-care access or acceptability, or self-care non-use may relate to reproductive *disempowerment* measures were also included.

### Risk of bias and quality assessments

We assessed the risk of bias for all studies reporting quantitative data using a standardised eightitem tool. <sup>16</sup> The presence or absence of the following was considered: a prospective cohort, a control or comparison group, pre/post-intervention data, random assignment of participants to the intervention, random selection of individuals for assessment, a follow-up rate of 80% or higher, equivalence of comparison groups based on sociodemographic measures, and equivalence of comparison groups at baseline for outcome measures. We considered studies to have low risk of bias if they possessed five or more of the eight items, and high risk of bias if they possessed four or fewer of the eight items.

For studies reporting qualitative data, we used a nine-item measure adapted from the Critical Appraisal Skills Programme (CASP) qualitative checklist, <sup>17</sup> to assess methodological quality according to the presence of a clear statement of research aims; the appropriateness of qualitative methodology, the research design for the research aims, and the recruitment strategy; whether data collection methods were appropriate to address the research topic, the relationship between research and participants had appropriately been considered, ethical issues had been adequately considered, and data analysis was sufficiently rigorous; and whether there was a clear statement of findings. We considered studies to

be of good methodological quality if they possessed seven or more of the nine items, and to be of poor methodological quality if they possessed six or fewer of the nine items. No studies were excluded based on risk of bias.

### Data synthesis

We summarised results by study type; whether access, acceptability, use, or intention to use contraceptive self-care was measured; and the direction of the relationship between self-care and reproductive empowerment. To create a narrative synthesis of quantitative and qualitative data from studies meeting the inclusion criteria, we summarised the evidence for relationships between reproductive empowerment constructs and contraceptive self-care and noted similarities or differences by geography, region, contraceptive self-care type, and other characteristics. In this review, we used WHO's definitions of adolescents as individuals 10-19 years and young people as 10–24 years. 18 We considered evidence for favourable effects to be those that most public health practitioners would consider promoting of health and well-being: for example, more reproductive empowerment associated with more contraceptive use, or the opposite, less empowerment associated with less contraceptive use. Similarly. we considered evidence for unfavourable effects to be those that most practitioners would consider detrimental or harmful: for example, more reproductive empowerment associated with less contraceptive use, or the opposite, less empowerment associated with more contraceptive use. Null effects are those relationships that are not statistically significant or where no qualitative relationship was reported between self-care and reproductive empowerment. We also summarised the measures used in the included studies to systematically assess reproductive empowerment. Due to substantial heterogeneity in outcomes and directionality, we did not perform a metaanalysis.

### Other considerations

We assessed selective reporting within studies according to standardised guidelines.<sup>19</sup> Because our objective was to synthesise evidence on multiple relationships between contraceptive selfcare and reproductive empowerment, we did not systematically assess confidence in the cumulative evidence. Instead, we took into account risk

of bias of individual studies when assessing the evidence.

### Results

Our search strategy identified a total of 3219 references; after removing 191 duplicates and adding 460 references identified through hand-searching, we screened a total of 3447 unique records (Figure 2). We excluded 3223 records during title and abstract review and assessed 224 records in full-text review. Thirty-seven studies published in the peer-reviewed (n = 36) and grey (n = 1) literature met our inclusion criteria. The most common reasons for exclusion were not reporting access, acceptability, use, or intention to use contraceptive self-care (n = 110); not assessing the relationship between contraceptive self-care and reproductive empowerment (n = 38); and not measuring reproductive empowerment (n = 30).

A summary of the 37 studies which met the inclusion criteria is shown in Table 1. Nearly 30% of studies (n = 11) were from the United States and 8% (n = 3) from the United Kingdom. Two studies included participants from multiple countries. When grouped by continent, 14% of studies were conducted in Africa, 24% in Asia, 19% in Europe, 35% in North America, 3% in South America, and 3% in Oceania.

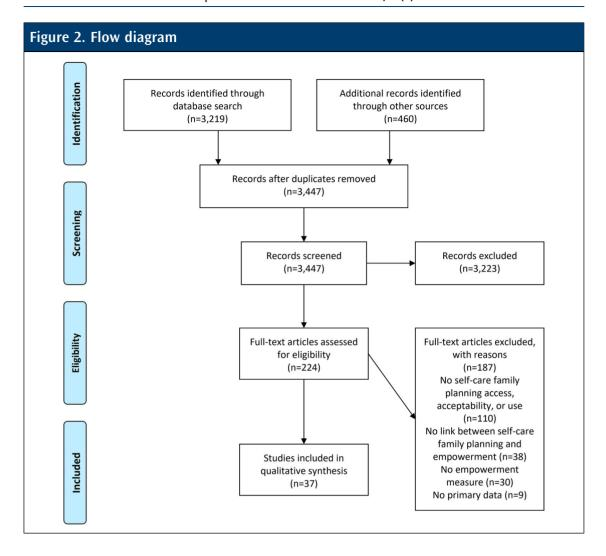
Almost half of the studies (n = 18) included women only, and 43% (n = 16) included both women and men. Only three studies were of men only. The average age of participants across the 23 studies that reported discrete age was 21.4 years. Nearly half of the studies included only adolescents or young people and 38% focused only on adults. Sixteen percent of the studies included university students where the authors did not specify the students' ages.

Regarding types of contraceptive self-care methods, most studies (81%; n = 30) investigated male condoms, four studies (10%) included client-facing digital technologies, four (10%) included OCPs, three (8%) included EC, and three (8%) included withdrawal. All other methods were only included in a single study that examined multiple methods. A total of five studies (14%) included more than one type of contraceptive self-care.

More than half of the studies (n = 21) employed cross-sectional research study designs, 19% used qualitative research designs, and 16% were randomised controlled trials. Three studies used

quasi-experimental study designs. Among the 31 studies with quantitative data. 73% (n = 27) had a high risk of bias (Appendix 2). The most common study characteristics that resulted in a high risk of bias determination were lack of a cohort design, having no control or comparison group, and lacking pre- and post-intervention data. Of the seven studies presenting qualitative data, 86% (n = 6) were determined to have good methodological quality (Appendix 2). The most common methodological flaw in these studies was an inadequate consideration of the relationship between the researcher and the participant. The results and characteristics of each included study are presented in Table 2 (additional information about the studies can be found in Appendix 3).

As described in the methods, we sought to understand the relationship between access, acceptability, use or intention to use contraceptive self-care and the individual and immediate relational agency aspects of the Reproductive Empowerment framework. Figure 3 provides a high-level summary of the studies by these selfcare and reproductive empowerment constructs (individual studies are identified by reference number printed within the circle). All but one study focused on use of contraceptive self-care and, therefore, we further divided these studies into those which measured intention to use (n =8) and those which measured actual use of contraceptive self-care (n = 28). Two studies measured both use and intention to use condoms.<sup>21,42</sup> Only one study measured access to contraceptive self-care and none of the studies measured acceptability. <sup>26</sup> Regarding reproductive empowerment, eight studies measured individual agency constructs. The majority (29 of the 37) of studies examined immediate relational agency constructs. After reviewing the specific measures used within the immediate relational agency studies, we thematically grouped the studies by whether their empowerment measure focused on agency pertaining to (1) negotiation about contraceptive method use with partners or sexual negotiation with partners (n = 22) or (2) intimate partner violence (n = 7). The remaining eight studies measured individual agency constructs; no studies reported results across more than one empowerment construct. In Figure 3, we represent each study that measured a specific type of contraceptive self-care with a circle; five studies have more than one circle because they measured more than one type.



Each colour of the circles in Figure 3 indicates whether the relationship reported in the studies was favourable, unfavourable or null. Dark blue indicates that a favourable relationship was reported between contraceptive self-care and reproductive empowerment (i.e. greater empowerment was associated with greater access/acceptability/use/intention to use self-care), whereas dark orange indicates that an unfavourable relationship was reported (i.e. greater empowerment was associated with lower access/acceptability/use/intention to use self-care). If the relationship between contraceptive self-care and reproductive empowerment was not significant, we indicate the null results with the lightest blue. Since some studies conducted more than one analysis of the relationship between selfcare and empowerment, they could have found mixed results. The middle shade of blue denotes studies that reported both null and favourable results. Yellow is used for studies that reported both null and unfavourable results. No studies reported a mix of favourable and unfavourable results.

### Individual agency

Eight studies measured reproductive empowerment constructs related to individual agency, three of which measured its relationship with condoms only, 20–22 and five measured a relationship with types of contraceptive self-care methods other than condoms. 23–26,57 This latter group

Table 1. Characteristics of included studies (n=37)	
	n (%) or Mean
Region	
North America (Canada, United States) Asia (Bangladesh, China, India, Nepal, Pakistan, Vietnam) Europe (Italy, Portugal, Spain, United Kingdom) Africa (Ghana, Namibia, Nigeria, South Africa, Uganda, Zambia) South America (Brazil) Oceania (Fiji) Global (Web survey, participants from 112 countries)	13 (35.1) 9 (24.3) 7 (18.9) 5 (13.5) 1 (2.7) 1 (2.7) 1 (2.7)
Gender	
Women only Men and women Men only	18 (48.6) 16 (43.2) 3 (8.1)
Age	
Mean age (n=23 studies) Adolescents (10–19 years) and youth (15–24 years)* Adults (25+ years) University students, age range not reported	21.4 17 (45.9) 14 (37.8) 6 (16.2)
Type of contraceptive self-care (Multiple responses possible)	
Male condoms Client-facing digital technology Oral contraceptives Withdrawal Emergency contraception Other**	30 (81.1) 4 (10.8) 4 (10.8) 3 (8.1) 3 (8.1) 3 (8.1)
Study design	
Cross-sectional study Qualitative research Randomized controlled trial (RCT) Single-group pre-test post-test study Nonrandomized experimental study	21 (56.8) 7 (18.9) 6 (16.2) 2 (5.4) 1 (2.7)
Risk of bias, studies with quantitative data (n=31)***	
High risk of bias Low risk of bias	27 (87.1) 4 (12.9)
Methodological quality, studies with qualitative data (n=7)***	
Good quality Poor quality	6 (85.7) 1 (14.3)

<sup>\*</sup>One study included young people 13–26 years, one study included young people 21–30 years, one study included young people 15–30 years, and one study included young people 18–26 years.

<sup>\*\*</sup>Other methods were the patch, vaginal ring, DMPA-SC self-injection, diaphragm, foam, jelly, lactational amenorrhea method (LAM), periodic abstinence, and rhythm method.

<sup>\*\*\*</sup>One study reported both quantitative and qualitative data and is represented in both sections. Studies reporting quantitative data were determined to have low risk of bias if they possessed five or more of the eight items. Studies reporting qualitative data were determined to have good methodological quality if they possessed seven or more of the nine items.

Table 2. Resu	ılts				
Study ID	Study Design; Population; Setting	Contraceptive Self-care Type; Contraceptive Self-care Outcome(s)	Reproductive Empowerment	Direction of Relationship; Data Type	Results
Individual Agenc	у				
Escribano, et al. <sup>20</sup>	RCT; Male and female youth ages 14– 16 living in Spain; High schools	Male condoms; (1) Intention to use condoms; (2) consistent condom use	General self-efficacy (General Self-Efficacy Scale with Spanish adolescents), 10-item measure with 10-point Likert-type response options assessing general self-efficacy with high internal consistency (α=0.90)	Crossec.; Quant.	Statistically significant positive direct effect within structural equation modeling of self-efficacy on intention to use condoms ( $\beta$ = .005, SE = 0.002, $p$ = 0.048, $n$ = 435), controlling for intervention effects; within this model, condom use intention significantly influenced consistent condom use ( $\beta$ = 1.70, SE = 0.33, $p$ < 0.001, $n$ = 435).
Espada, et al. <sup>21</sup>	Cross-sectional study; Male and female youth ages 13— 18 living in Spain; High schools	Male condoms; (1) Intention to use condoms: single item with five-point Likert-type response option indicating level of certainty of using condoms in the future; (2) Frequency of using condoms	Condom use self-efficacy (Condom use self-efficacy subscale from the HIV Attitudes Scale), three-item measure with four-point Likert-type response options assessing participant confidence to negotiate and use condoms with acceptable internal consistency ( $\alpha$ = 0.76)	Crossec.; Quant.	No statistically significant direct or indirect associations between condom use self-efficacy and intention to use condoms, nor between condom use self-efficacy and frequency of condom use (coefficients NR, $p > 0.05$ , $n = 410$ ).
Ghobadzadeh, et al. <sup>22</sup>	Cross-sectional study; Sexually active girls ages 13–17 living in the United States; Primary care clinics	Male condoms; Condom use consistency: proportion of months using condoms every or most of the time	Self-esteem: four-item measure adapted from Minnesota Student Survey with four-point Likert-type response options assessing self-esteem with good internal consistency (α=0.89)	Crossec.; Quant.	No statistically significant relationship between self-esteem and condom use consistency (OR = 1.09, $p = 0.5$ , $n = 253$ ).

Table 2. Con	Table 2. Continued							
Study ID	Study Design; Population; Setting	Contraceptive Self-care Type; Contraceptive Self-care Outcome(s)	Reproductive Empowerment	Direction of Relationship; Data Type	Results			
Appleton <sup>23</sup>	Qualitative research; Women ages 20– 40 living in India; Community- based	EC; Hypothetical use of emergency contraception	Bodily autonomy and empowerment	CSC→RE; Qual.	Participants described that EC pills could be a way for women to exact agency, gain control over their bodies, and feel empowered.			
Dehlendorf, et al. <sup>24</sup>	Cluster RCT; Women living in the United States ages 15–45 planning to start or change contraception method; Health care facilities	Client-facing digital technology*; Randomised to My Birth Control decision support tool vs. standard of care	Decision quality (Decisional Conflict Scale): 16-item measure with five subscales and five-point Likert-type response options assessing awareness of available options and perceived ability to make an informed choice, with lower scores indicating better satisfaction with making an informed decision (example items include "I am clear about which benefits matter most to me," "I am choosing without pressure from others," and "My decision shows what is important to me")	CSC→RE; Quant.	No statistically significant difference between intervention and control arms in odds of selecting best-informed response options for the total scale ( $OR = 1.18, 95\%$ CI $0.80-1.74, p = 0.41$ ). Intervention arm was statistically significantly more likely to select the best-informed response options for the Uncertainty subscale ( $vs$ control), indicating more decision certainty in the intervention arm ( $OR = 1.45, 95\%$ CI $1.03-2.05, p = 0.03$ ). No statistically significant differences within the Informed decision ( $OR 1.34, 95\%$ CI $1.00-1.80, p = 0.05$ ), Effective decision ( $OR = 1.13, 95\%$ CI $0.80-1.59, p = 0.50$ ), Values clarity ( $OR = 1.17, 95\%$ CI $0.86-1.59, p = 0.31$ ), and Support ( $OR = 1.06, 95\%$ CI $0.76-1.49, p = 0.41$ ) subscales.			
Stephenson, et al. <sup>25</sup>	RCT; Women 15–30 years living in the United Kingdom; Health facilities in urban area	Client-facing digital technology**; Randomised to Contraception Choices decision support tool vs. standard of care	(1) Feeling empowered to speak to health professionals; (2) feeling more prepared before clinic appointments	CSC→RE; Qual.	Intervention participants described feeling empowered to talk to providers about their preferred contraceptive method. Intervention participants also described that they felt more prepared to discuss contraception in these appointments.			

Table 2. Con	Table 2. Continued							
Study ID	Study Design; Population; Setting	Contraceptive Self-care Type; Contraceptive Self-care Outcome(s)	Reproductive Empowerment	Direction of Relationship; Data Type	Results			
Sundstrom <sup>26</sup>	Qualitative research; Women 18–44 years living in the United States; Community- based	OCPs; Hypothetical access to OCPs over the counter	Autonomy and control over fertility	Crossec.; Qual.	Participants described that having access to OCPs over the counter could improve their control over their fertility and their "bodily autonomy," noting that this would be critical to enable them to make appropriate and desired life choices, such as motherhood, without being at risk of unintended pregnancy.			
WHO <sup>27</sup>	Cross-sectional study; HCPs and LP from 112 countries; Global survey	OCPs, EC, patch, VR, DMPA-SC self-injection, diaphragm, client- facing digital technology; Hypothetical use	(1) Perceiving empowerment to be a top reason for using family planning method; (2) perceiving empowerment as a benefit of method	Crossec.; Quant.	Proportion HCPs and LP that felt empowerment was a top reason for using the method:  OCP: 31.3% HCP (n = 320), 24.9% LP (n = 193)  EC: 27.1% HCP (n = 292), 20.6% LP (n = 175)  Patch: 27.3% HCP (n = 267), 25.2% LP (n = 155)  VR: 24.2% HCP (n = 264), 23.7% LP (n = 156)  DMPA-SC SI: 23.5% HCP (n = 268), 27% LP (n = 152)  Diaphragm: 22.8% HCP (n = 254), 24.3% LP (n = 148)  Client-facing digital intervention (Internet): 31.2% HCP (n = 276), 24.4% LP (n = 156)  Client-facing digital intervention (App): 31.1% HCP (n = 355), 24.8% LP (n = 420)  Proportion of HCPs perceiving empowerment as a benefit of method: OCs: 49.8%, EC: 49.2%, patch: 46.5%, VR: 46.7%, DMPA-SC SI: 48.2%, diaphragm: 44.6%, client-facing digital intervention (Internet): 57.3%, client-facing digital intervention (Internet): 57.3%, client-facing digital intervention (app): 58.3%.			

Table 2. Cont	tinued				
Study ID	Study Design; Population; Setting	Contraceptive Self-care Type; Contraceptive Self-care Outcome(s)	Reproductive Empowerment	Direction of Relationship; Data Type	Results
Immediate Relati	ional Agency –Partı	ner Negotiation			
Asante, et al. <sup>28</sup>	Cross-sectional study; Male and female university students living in Ghana; Private university in urban area	Male condoms; Condom use at last sex	Condom use self-efficacy (CUSES): total score and assertive subscale	Crossec.; Quant.	Statistically significant positive relationships between total condom use self-efficacy score and condom use at last sex ( $\rho = 0.730$ , $p < 0.01$ , $n = 426$ ), and between Assertive subscale score and condom use at last sex ( $\rho = 0.550$ , $p < 0.01$ , $n = 426$ ).
Buston, et al. <sup>29</sup>	Qualitative research; Men ages 16–21 living in the United Kingdom at a young offender institution; Prison	Male condoms; Condom use Condom use	Contraceptive decision- making	RE→CSC; Qual.	Men with consistent condom use described feeling responsible for carrying condoms with them and would use condoms to protect themselves from their partners becoming pregnant. Men with infrequent condom use did not describe being in control of condom use and stated that their partners would ask for condoms to be used if needed.
Chirinda, et al. <sup>30</sup>	Cross-sectional study; Sexually active male and female youth ages 18— 24 living in South Africa; Population- based household survey	Male condoms; Inconsistent condom use with most recent sex partner	(1) Partner risk reduction self-efficacy: four-item measure with four-point Likert-type response options to assess perceived ability to change sex behaviour within partnership, such as "Would you be able to avoid sex any time you didn't want it?", with moderate internal consistency ( $\alpha = 0.73$ ); (2) relationship control:	Crossec.; Quant.	Among women, there was a statistically significant negative relationship between partner risk reduction self-efficacy and inconsistent condom use, adjusting for talking with partner about condoms, difficulty of getting condoms, lack of relationship control, sex with much older partner, ever having a transactional sex partner, and hazardous or harmful alcohol use (aOR = 0.74, 95% CI 0.61–0.97, $p < 0.05$ , $n = 1009$ ). No statistically significant relationship between lack of relationship control and inconsistent condom use (aOR = 1.05, 0.94–1.22, $p > 0.05$ , $n = 1009$ ), adjusting for partner risk reduction

Table 2. Continued							
Study ID	Study Design; Population; Setting	Contraceptive Self-care Type; Contraceptive Self-care Outcome(s)	Reproductive Empowerment	Direction of Relationship; Data Type	Results		
Chirinda, et al. <sup>30</sup>	Cross-sectional study; Sexually active male and female youth ages 18– 24 living in South Africa; Population- based household survey	Male condoms; Inconsistent condom use with most recent sex partner	four-item measure with four-point Likert-type response options to assess perceived control in relationship, such as "Your partner has more control than you do in important decisions that affect your relationship," with good internal consistency ( $\alpha = 0.81$ )	Crossec.; Quant.	self-efficacy, talking with partner about condoms, difficulty of getting condoms, sex with much older partner, ever having a transactional sex partner, and hazardous or harmful alcohol use.  Among men, there were no statistically significant relationships between partner risk reduction self-efficacy and inconsistent condom use (OR = 0.92, 95% CI 0.79–1.06, $p > 0.05$ , $n = 1129$ ) or between lack of relationship control and inconsistent condom use (OR = 1.01, 95% CI 0.88–1.17, $p > 0.05$ , $n = 1129$ ).		
Do, et al. <sup>31</sup>	Cross-sectional study; Married women living in Vietnam; Population- based survey	Male condoms; (1) Condom use at last sex; (2) consistent condom use in past 12 months	Condom and sex negotiation self-efficacy: two-item measure with dichotomous response options assessing perceived ability to refuse sex and ask partner to use a condom	Crossec.; Quant.	Statistically significant positive associations between condom and sex negation self-efficacy and odds of condom use at last sex $(OR = 1.60, p < 0.001, n = 4632)$ and consistent condom use $(OR = 1.56, p < 0.001, n = 4632)$ .		
Folayan, et al. <sup>32</sup>	Cross-sectional study; Adolescents ages 10–19 living in Nigeria at HIV treatment centres and youth centres; Geographically representative survey	Male condoms; Condom use at last sex	(1) Confidence in discussing condom use: single-item, yes/no question assessing confidence to discuss condom use; (2) confidence in negotiating condom use: single-item, yes/no question assessing confidence to negotiate condom use	Crossec.; Quant.	Statistically significant positive relationship between confidence in discussing condom use and odds of condom use at last sex (82.1% vs 7.9%, OR = 141.01, 95% CI 14.99–1326.36, $n=173$ ). No statistically significant relationships between confidence in negotiating condom use and condom use at last sex (91.3% vs. 8.7%, OR = 2.87, 95% CI 0.72–11.42, $p=0.14$ , $n=173$ ).		

Table 2. Con	tinued				
Study ID	Study Design; Population; Setting	Contraceptive Self-care Type; Contraceptive Self-care Outcome(s)	Reproductive Empowerment	Direction of Relationship; Data Type	Results
Gesselman, et al. <sup>33</sup>	Single group pre- test post-test study; Couples ages 18– 24 attending a university in the United States; University	Male condoms; Condom nonuse: proportion of times a couple engaged in unprotected sex in past month	Condom use self-efficacy (modified CUSES): four- item measure with five- point Likert-type response options measuring self-efficacy to use condoms	Crossec.; Quant.	Unprotected sex at Time 1 was statistically significantly negatively correlated with condom use self-efficacy at Time 1 but not at Time 2 (T1: $\rho = -0.47$ , $p < 0.01$ ; T2: $\rho = -0.32$ , $p > 0.05$ ). Unprotected sex at Time 2 was not statistically significantly correlated with condom use self-efficacy at either time point (T1: $\rho = -0.30$ , $p > 0.05$ ; T2: $\rho = -0.24$ , $p > 0.05$ ).
Krugu, et al. <sup>34</sup>	Qualitative research; Adolescent girls ages 14–19 living in Ghana; Community- based	Male condoms; Using condoms with sex partners	Negotiating condom use with partners	Crossec.; Qual.	All sexually active participants stated that they used condoms during sex and that they felt empowered to negotiate and insist upon condom use prior to sexual intercourse. Participants gave example phrases such as "No condoms, no sex" to ensure partners complied, and indicated strong self-efficacy towards negotiating condom use.
Long, et al. <sup>35</sup>	Cross-sectional study; Sexually active male and female college students living in China; Universities	Male condoms; Condom use at last sex	Contraceptive responsibility: single item asking, "During your most recent sexual intercourse, who ended up being responsible for 'taking care' of contraception?"; response options were "the man," "the woman," and "both the man and the woman"	Crossec.; Quant.	Among males with a casual partner, there was a statistically significant negative relationship between condom use at last sex and having the man alone or the woman alone be responsible for contraception, compared to the man and woman together (man took responsibility vs. both: aOR = 0.15, 95% CI 0.08–0.50, n = 114; woman took responsibility vs. both: aOR = 0.19, 95% CI 0.07–0.67, n = 114). Among females with a steady partner, there was a statistically significant negative relationship between condom use at last sex and having the man take responsibility for contraception at last sex, compared to the man and woman together (Man took responsibility vs. both:

Table 2. Con	Table 2. Continued						
Study ID	Study Design; Population; Setting	Contraceptive Self-care Type; Contraceptive Self-care Outcome(s)	Reproductive Empowerment	Direction of Relationship; Data Type	Results		
					aOR = 0.11, 95% CI 0.04–0.78, $n$ = 212), but not with having the woman take responsibility for contraception at last sex (woman took responsibility vs. both: aOR = 0.17, 95% CI 0.08–1.00, $n$ = 212). There were no statistically significant relationships among males with a steady partner (man took responsibility vs. both: aOR = 1.09, 95% CI 0.69–2.11, $n$ = 445; woman took responsibility vs. both: aOR = 0.87, 95% CI 0.50–2.22, $n$ = 445) nor among females who recently had sex with a casual partner (man took responsibility vs both: aOR = 0.77, 95% CI 0.25–2.66, $n$ = 55; woman took responsibility vs both: aOR = 0.07, 95% CI 0.01–2.39, $n$ = 55). All analyses adjusted for age, spending, and major.		
Ritchwood, et al. <sup>36</sup>	Cross-sectional study; Sexually active African American females ages 14–20 living in the United States; Sexual health clinics	Male condoms; (1) Condom use at last sex; (2) proportion of times condoms used in past six months	Partner communication self-efficacy: six-item measure with five-point Likert-type response options assessing perceived difficulty of talking with their male sexual partners about condom use and other sexual risk behaviours	Crossec.; Quant.	No statistically significant relationships between partner communication self-efficacy and condom use at last sex (OR = 0.95, $p = 0.66$ , $n = 546$ ) or with the proportion of times condoms were used in the past six months ( $\beta = 0.11$ , $p = 0.52$ , $n = 546$ ), adjusting for partner age, sex enjoyment, sexual sensation seeking, sexual happiness, and interaction terms.		
Santos, et al. <sup>37</sup>	Cross-sectional study; Undergraduate university students ages 18–29 living in Portugal; University	Male condoms; Condom use	Condom use self-efficacy (CUSES-R): Portuguese version of CUSES, 15-item measure with five-point Likert-type response options assessing self-efficacy in using condoms with good internal consistency ( $\alpha$ =0.86)	Crossec.; Quant.	Among both genders, condom use self-efficacy scores were statistically significantly higher among participants that used condoms vs. no contraception (48.90 vs. 46.56, $p < 0.001$ , $n = 1946$ ). This difference remained statistically significant among males (50.31 vs. 44.24, $p < 0.001$ , $n = 700$ ), but was not statistically significant among females (47.81 vs. 47.40, $p = 0.318$ , $n = 1246$ ).		

Study ID	Study Design; Population; Setting	Contraceptive Self-care Type; Contraceptive Self-care Outcome(s)	Reproductive Empowerment	Direction of Relationship; Data Type	Results
Shih, et al. <sup>38</sup>	Cross-sectional study; Sexually active women 14–45 years living in the United States; Health facilities	Male condoms; Inconsistent condom use: Number of unprotected sex acts	(1) Perceived control over condom use: single item asking who in the relationship has more say in condom use (response options: partner, participant, equal say, don't talk about it); (2) condom use self-efficacy: five-item Confidence in Safer Sex scale assessing confidence to successfully negotiate condom use with a partner	Crossec.; Quant.	Women in the lowest condom use self-efficacy quartiles had statistically significantly higher risk of having more unprotected sex acts (lowest quartile vs. highest quartile: aRR = 2.50, 95%CI 1.81–3.47, n = 2087; second-lowest quartile vs. highest quartile: aRR = 1.59, 95% CI 1.16, 2.17, n = 2087). There were no significant differences in risk of having more unprotected sex acts comparing women in the second highest to the highest self-efficacy quartiles (aRR = 1.17, 95%CI 0.84–1.63, n = 2087). No statistically significant associations between perceived control over condom use and number of unprotected sex acts (partner has more say vs. equal say: aRR = 1.16, 95% CI 0.73–1.85, n = 2087; woman has more say vs. equal say: aRR = 1.11, 95% CI 0.91–1.35, n = 2087; don't talk about it vs. equal say: aRR = 0.88, 95% CI 0.45–1.74 n = 2087). All analyses adjusted for race, ethnicity, age, marital status, education level, socioeconomic status, and sexual behaviours.
Smylie, et al. <sup>39</sup>	Cross-sectional study; Young men and women ages 16–24 living in Canada; Community organisations, youth service organisations, drop-in centres, health clinics, shopping malls, and universities	Male condoms; Condom use at last sex	Protection self-efficacy: eight-item measure with five-point Likert-type response options assessing confidence in ability to negotiate safer sex with a partner, with good internal consistency ( $\alpha$ = 0.883)	Crossec.; Quant.	Participants who used condoms in the pas 12 months had statistically significantly higher mean protection self-efficacy score vs. those who did not (mean score 24.00, SI NR $\nu$ s 22.13, SD NR, $p < 0.001$ , $n = 1185$ ).

Study ID	Study Design; Population; Setting	Contraceptive Self-care Type; Contraceptive Self-care Outcome(s)	Reproductive Empowerment	Direction of Relationship; Data Type	Results
Sousa, et al. <sup>40</sup>	Cross-sectional study; Adolescent and young adult students ages 13–26 living in Brazil; School affiliated with state education network	Male condoms; Condom use: Single item with 5-point Likert-type response option indicating frequency of using condom with a fixed partner	Condom use self-efficacy (Adapted CUSES in Portuguese) 14-item measure with three subscales, five-point Likert-type response options indicating self-efficacy to use condoms. Communication subscale assessed self-efficacy in discussing condom use with a partner (e.g. "I could talk about using condoms with any sexual partner" and "I could say no to sex if my partner refused to use a condom."	Crossec.; Quant.	Statistically significant differences in overall condom use self-efficacy score by frequency of using condoms with a fixed partner (mean [SD] score by condom use frequency: never 57.1 [25.2], hardly 67.5 [21.3], sometimes 64.1 [22.1], in most relations 72.2 [19.5], in all relations 75.2 [17.3], $p = 0.036$ , $n = 123$ ). No statistically significant differences in mean communication domain scores by frequency of using condoms with a fixed partner (mean [SD] score by condom use frequency: never 66.6 [28.3], hardly 66.2 [23.9], sometimes 69.8 [20.6], in most relations 74.2 [27.1], in all relations 82.6 [19.8]; $p = 0.077$ , $n = 123$ ).
Tafuri, et al. <sup>41</sup>	Cross-sectional study; Freshman university students living in Italy; University	Male condoms; Condom use at last sex	Items in the Condom Use Skill Measure, a 13-item measure assessing attitudes, self-efficacy, and skills related to condom use with three-point Likert-type response options. No aggregate score reported. Relevant items are: "If I suggest to my partner we use a condom he/she might end the relationship,"	Crossec.; Quant.	Statistically significantly higher odds of condom nonuse among participants responding affirmatively to the question, "If I suggest to my partner we use a condor he/she might end the relationship," compared to those who did not $(OR = 3.0 95\% \text{ Cl } 1.1-8.8, p < 0.05, n = 1091)$ ; responding affirmatively to the question, "If I suggested we use a condom my partner would think I do not trust him/her," compared to those who did not $(OR = 4.95\% \text{ Cl } 2.3-11.1, p < 0.0001, n = 1091)$ ; responding affirmatively to the question, "If I suggested we use a condom my partner would think I am accusing him/her of cheating,"

Table 2. Cont	Table 2. Continued							
Study ID	Study Design; Population; Setting	Contraceptive Self-care Type; Contraceptive Self-care Outcome(s)	Reproductive Empowerment	Direction of Relationship; Data Type	Results			
			"If I suggested we use a condom my partner would think I do not trust him/her," "If I suggested we use a condom my partner would think I am accusing him/her of cheating," "If I suggested we use a condom my partner might think I am cheating on him/her." Other items included attitudes toward condoms, perceptions of condom comfort, and perceived need for condoms.		compared to those who did not (OR = 2.5, 95% CI 0.9–7.3, $p = 0.06$ , $n = 1091$ ); and responding affirmatively to the question, "If I suggested we use a condom my partner might think I am cheating on him/her," compared to those who did not (OR = 4.9, 95% CI 1.5–17.2, $p < 0.001$ , $n = 1091$ ).			
Thomas, et al. <sup>42</sup>	Cross-sectional study; Community- based sample living in the United Kingdom; Health facilities and condom trial participants	Male condoms; (1) Mostly/usually used condoms in past 3 mo.; (2) Intention to mostly/ usually use condoms in future	Condom use self-efficacy (CUSES): Assertiveness subscale; total score NR	Crossec.; Quant.	No statistically significant differences in mean assertiveness scores between participants who mostly or usually used condoms vs. those who did not (13.7 $\nu$ s 13.3, $p = 0.16$ ) and comparing participants who intended to mostly or usually use condoms in the future vs. those who did not (13.6 vs. 13.4, $p = 0.53$ ).			
Tingey, et al. <sup>43</sup>	Cluster RCT; American Indian adolescents ages 13–19 living in the United States; Day camp	Male condoms; Intention to use condoms: Single question asking if participants would use a condom if they had sex in the next six	(1) Condom use self- efficacy: single item with five-point response option, lower score indicating greater self- efficacy; (2) partner negotiation self-efficacy:	Crossec.; Quant.	Decreasing condom use self-efficacy associated with statistically significant decrease in condom use intention (aIRR = 0.82, 95% CI 0.73–0.92, $n = 251$ ), adjusting for age, HIV knowledge, general self-efficacy, response efficacy, extrinsic reward, severity, and sex in the past six months.			

Table 2. Cont	Table 2. Continued							
Study ID	Study Design; Population; Setting	Contraceptive Self-care Type; Contraceptive Self-care Outcome(s)	Reproductive Empowerment	Direction of Relationship; Data Type	Results			
		months (response options: Yes, maybe, don't know, probably not, no)	single item with five- point response option, lower scores indicating greater self-efficacy		No statistically significant differences in partner negotiation self-efficacy comparing those who intended to use condoms vs. those who did not (Mean [SD]: 2.56 [0.10] vs. 2.41 [0.11]; AMD = 0.14, $p = 0.285$ , $n = 240$ ).			
Tsay, et al. <sup>44</sup>	Single-group pre-test post-test study; Adolescents ages 13–18 living in the United States in youth detention centres; Juvenile detention facilities	Male condoms; Intention to use condoms after leaving detention centre	Condom self-efficacy: 15- item unidimensional measure with five-point Likert-type response options, similar in structure to Brafford and Beck Condom Use Self- Efficacy Scale (mechanics and assertive sub-scales) with good internal consistency (α=0.84)	Crossec.; Quant.	Statistically significant positive relationship between intention to use condoms and condom use self-efficacy ( $\beta=0.655, p<0.001, n=662$ ), controlling for HVI/STI knowledge and condom use knowledge. Unclear if these were pre- or post-intervention data.			
Xiao <sup>45</sup>	Cross-sectional study; Unmarried junior and senior college students ages 18 + living in China; University	Male condoms; Condom use: assessed as a latent construct using two indicators: condom use at last sex (yes/no) and frequency of using condoms in past 12 months (five- point Likert-type response options, higher scores indicating higher frequency)	Partner communication about condom use: single question assessing frequency of telling partner they wanted to use a condom during sex in past three months with five-point Likert-type response option, higher scores indicate higher frequency	Crossec.; Quant.	Statistically significant positive relationship between partner communication and condom use ( $\beta = 0.317$ , SE = 0.038, $p < 0.001$ ) in a structural equation model accounting for peer communication, self-efficacy to use condoms in various situations, subjective norms, and attitudes towards condoms.			

Table 2. Cor	ntinued				
Study ID	Study Design; Population; Setting	Contraceptive Self-care Type; Contraceptive Self-care Outcome(s)	Reproductive Empowerment	Direction of Relationship; Data Type	Results
Agha <sup>46</sup>	Cross-sectional study; Men living in Pakistan married to women ages 15–49; Nationally representative survey	Male condoms, withdrawal; (1) Intention to use withdrawal in next 12 months; (2) intention to use condoms in next 12 months	Inability to discuss family planning with spouse or convince spouse to use family planning (single item)	Crossec.; Quant.	Statistically significant negative relationship between reported inability to discuss family planning with spouse or convince them to use family planning and intention to use condoms (OR = 0.82, 95% CI 0.70–0.96, $p$ < 0.05, $n$ = 1805), and statistically significantly positive relationship with intention to use withdrawal (OR = 1.51, 95% CI 1.23, 1.84).
Bui, et al. <sup>47</sup>	Cross-sectional study; Third-year female undergraduate students living in Vietnam; Universities	Male condoms, emergency contraception, withdrawal, rhythm method; (1) Using contraception at first sex; (2) using condoms at first sex	Sexual communication self-efficacy: five-item unidimensional scale assessing confidence in starting conversations with partner about safer sex, contraception, and negotiating condom use with moderate internal consistency ( $\alpha$ =0.68)	Crossec.; Quant.	Statistically significant positive relationship between sexual communication self-efficacy and using contraception at first sex (OR = 1.13, $p = 0.039$ , $n = 111$ ). Contraception methods used at first sex were condoms, EC, withdrawal, and rhythm method. No statistically significant relationship between safer sex communication self-efficacy and using condoms vs. other contraception methods (EC, withdrawal, rhythm method) at first sex (OR = 1.15, $p = 0.092$ , $n = 71$ ).
Do, et al. <sup>48</sup>	Cross-sectional study; Women ages 15–49 currently married or cohabitating with a partner living in Namibia, Zambia, Ghana, or Uganda; Nationally representative surveys	Male condoms, withdrawal, diaphragm, foam, jelly, LAM, periodic abstinence, female condom; Use of couple methods (male and female condoms, diaphragm, foam, jelly, withdrawal, LAM, and periodic abstinence)	(1) Economic empowerment: five-item index with three-point Likert-type response options to assess decision-making balance in how income would be used between a woman and her husband, with higher scores indicating greater empowerment; (2) sociocultural activities: single-item	Crossec.; Quant.	In Namibia, higher aggregated empowerment scores were associated with greater likelihood of using couple contraception methods vs. no contraception (aRR = 1.24, SE = 0.05, $p < 0.001$ , $n = 3235$ ). There were no statistically significant associations between the following empowerment measures and use of couple contraceptive methods vs.no contraceptive methods: economic empowerment (aRRR = 1.05, SE = 0.06, $p > 0.05$ , $n = 3235$ ), sociocultural activity decision-making (aRRR = 0.96,

Table 2. Cont	inued				
Study ID	Study Design; Population; Setting	Contraceptive Self-care Type; Contraceptive Self-care Outcome(s)	Reproductive Empowerment	Direction of Relationship; Data Type	Results
			measure asking who decided whether women could visit their family and relatives (woman alone or joint decision vs. other); (3) health-seeking behaviour: single-item measure asking who made decisions about the woman's health care (woman alone or joint decision vs. other); (4) agreement on fertility preferences: single-item measure asking whether the woman and her partner wanted the same number of children (yes vs. no or don't know); (5) sexual activity negotiation: six-item index with dichotomous response options to assess woman's ability to negotiate sexual activity (such as refuse sex, ask partner to use condoms), higher scores indicating higher negotiation power among women		SE = 0.18, $p > 0.05$ , $n = 3235$ ), health-seeking behaviour decision-making (aRRR = 0.89, SE = 0.19, $p > 0.05$ , $n = 3235$ ), agreement on fertility preference (ARRR = 1.02, SE = 0.15, $p > 0.05$ , $n = 3235$ ), and sexual activity negotiation (aRRR = 1.02, SE = 0.05, $p > 0.05$ , $n = 3235$ ). In Zambia, there were statistically significant positive associations between agreement on fertility preferences and use of couple contraceptive methods vs. no contraceptive methods (aRR = 1.31, SE = 0.15, $p < 0.05$ , $n = 4241$ ); and between sexual activity negotiation and use of couple contraceptive methods vs. no contraceptive methods (aRR = 1.08, SE = 0.03, $p < 0.05$ , $n = 4241$ ). There were no statistically significant relationships between the following empowerment measures and use of couple contraceptive methods: economic empowerment (ARR = 1.02, SE = 0.03, $p > 0.05$ , $n = 4241$ ), sociocultural activity decision-making (ARR = 0.97, SE = 0.12, $p > 0.05$ , $n = 4241$ ), and health-seeking behaviour decision-making (ARR = 0.95, SE = 0.11, $p > 0.05$ , $n = 4241$ ). In Ghana, there were statistically significant positive associations between sexual activity negotiation and use of couple contraceptive methods (aRRR = 1.13, SE = 0.05, $p < 0.05$ , $n = 2902$ ). There were no statistically significant relationships between the following empowerment measures and use of couple contraceptive methods vs. no contraceptive methods vs. no contraceptive methods empowerment measures and use of couple contraceptive methods vs. no contraceptive methods empowerment (aRRR = 1.02, SE = 0.09, $p > 0.05$ , $n = 2902$ ).

Table 2. Con	tinued				
Study ID	Study Design; Population; Setting	Contraceptive Self-care Type; Contraceptive Self-care Outcome(s)	Reproductive Empowerment	Direction of Relationship; Data Type	Results
					sociocultural activity decision-making (aRRR = 0.97, SE = 0.18, $p > 0.05$ , $n = 2902$ ), health-seeking behaviour decision-making (aRRR = 0.82, SE = 0.15, $p > 0.05$ , $n = 2902$ ), and agreement on fertility preferences (aRRR = 1.06, SE = 0.14, $p > 0.05$ , $n = 2902$ ). In Uganda, there were statistically significant positive associations between economic empowerment and use of couple contraceptive methods vs. no contraceptive methods (aRRR = 1.09, SE = 0.04, $p < 0.05$ , $n = 5193$ ) and between agreement on fertility preferences and use of couple contraceptive methods vs. no contraceptive methods (aRRR = 1.60, SE = 0.18, $p < 0.001$ , $n = 5193$ ). There were no statistically significant relationships between the following empowerment measures and use of couple contraceptive methods: sociocultural activity decision-making (aRRR = 1.11, SE = 0.17, $p > 0.05$ , $n = 5193$ ), health-seeking behaviour decision-making (ARRR = 1.13, SE = 0.16, $p > 0.05$ , $n = 5193$ ), and sexual activity negotiation (ARRR = 1.02, SE = 0.05, $p > 0.05$ , $n = 5193$ ). All analyses adjusted for age, education, household wealth, religion, number of living children, exposure to family planning messages in mass media, number of living children, exposure to family planning messages in mass media, number of methods known, and rural or urban community. Aggregate measures not reported for Zambia, Ghana, and Uganda because they were not statistically significant in unadjusted analyses.

Table 2. Cont	tinued				
Study ID	Study Design; Population; Setting	Contraceptive Self-care Type; Contraceptive Self-care Outcome(s)	Reproductive Empowerment	Direction of Relationship; Data Type	Results
Nelson, et al. <sup>49</sup>	Nonrandomised experimental study; Women ages 18–40 living in the United States selected from a health insurance cohort to participate in an RCT, using OCPs as primary contraceptive method; Insurance coverage cohort	OCPs; (1) Self-reported adherence in past three months: single item asking number of days missed a dose of OCPs in past three months; results categorised as high (three or fewer missed days) or low (more than three missed days); (2) Proportion of days covered in past 90 days: used pharmacy claims data to calculate proportion of days covered in past 90 days	Contraceptive self-efficacy: eight-item scale (response structure NR) assessing confidence in preventing pregnancy and talking to partners about contraception with moderate internal consistency ( $\alpha = 0.71$ ). For analysis, scores were dichotomised at the mean into high or low self-efficacy.	Crossec.; Quant.	Participants with high contraceptive self-efficacy were statistically significantly more likely to have high adherence to OCPs by self-report compared to those with low contraceptive self-efficacy (aOR = 1.99, 95% CI 1.18–3.37, <i>n</i> = 281), adjusting for age, relationship status, education level, household income, race/ethnicity, religion, future pregnancy intention, self-reported importance of avoiding pregnancy, and length of pill supply.  Participants with high contraceptive self-efficacy were statistically significantly more likely to have high adherence to OCPs by self-report and pharmacy claims data together, compared to those with low contraceptive self-efficacy (aOR = 1.63, 95% CI 1.03–2.58, <i>n</i> = 202), adjusting for age, relationship status, education level, household income, race/ethnicity, religion, future pregnancy intention, self-reported importance of avoiding pregnancy, and length of pill supply.  There were no statistically significant differences in OCP adherence by contraceptive self-efficacy score when measuring adherence using pharmacy claims data alone (aOR = 1.16, 95% CI 0.72–1.87, <i>n</i> = 253), adjusting for age, relationship status, education level, household income, race/ethnicity, religion, future pregnancy intention, self-reported importance of avoiding pregnancy, and length of pill supply.

Table 2. Cont	tinued				
Study ID	Study Design; Population; Setting	Contraceptive Self-care Type; Contraceptive Self-care Outcome(s)	Reproductive Empowerment	Direction of Relationship; Data Type	Results
Immediate Relat	ional Agency – Inti	mate Partner Violence	,		
Chiodo, et al. <sup>50</sup>	RCT; Ninth grade adolescent girls living in Canada who participated in a school- based cluster RCT and reported having a partner in the past 12 months at follow-up; High schools	Male condoms; Condom use at last sex	Actual and threatened physical dating violence (none, victim only, perpetrator only, mutually violent)	Crossec.; Quant.	Girls in different dating violence profiles had statistically significantly different proportions of condom nonuse (proportion of participants with condom nonuse by violence profile: 34.2% no violence ( $n = 367$ ), 37.0% victim only ( $n = 39$ ), 33.3% perpetrator only ( $n = 32$ ), 60.7% mutual ( $n = 81$ ); $\chi_{3 \text{ df}}^2 = 13.28$ , $p < 0.01$ ).
Davis <sup>51</sup>	Cross-sectional study; Men 21–30 years living in the United States interested in sexual activity with women and had 1 or more instances of unprotected sex with a woman in past 12 mo.; Urban area	Male condoms; Nonconsensual condom removal: Number of times since age 14 obtained condomless sex when female sex partner wanted to use a condom	(1) Sexual aggression severity (adapted from Sexual Experiences Survey): number of items and scoring NR, assessed frequency of attempted and completed sexual assault; (2) condom use self-efficacy (CUSES)	Crossec.; Quant.	zStatistically significant positive association with sexual aggression severity and nonconsensual condom removal (aOR = $1.063$ , 95% CI $1.032$ – $1.095$ , $p < 0.001$ , $n = 626$ ), adjusting for age and condom use self-efficacy. No statistically significant relationship between condom use self-efficacy and nonconsensual condom removal (OR = $0.931$ , 95% CI $0.509$ – $1.703$ , $p = 0.817$ , $n = 626$ ).
Mitchell, et al. <sup>52</sup>	Qualitative research; Female university students ages 18–26 living in Fiji; University	Male condoms; Condom use	Reproductive coercion	RE→CSC; Qual.	Almost half of participants described experiencing reproductive coercion in the form of being "pressured, manipulated, or deceived" into having condomless sex. Male partners coerced participants into having sex without a condom through questioning participants' love, trust, or commitment to the relationship, making statements such as, "If you love me, if you like me, then don't use a condom."

Study ID	Study Design; Population; Setting	Contraceptive Self-care Type; Contraceptive Self-care Outcome(s)	Reproductive Empowerment	Direction of Relationship; Data Type	Results
Sharma, et al. <sup>53</sup>	Qualitative research; Women living in India who recently injected drugs or used drugs through non-injecting routes; Community-based drop in centres	Male condoms; Condom use	Fear of partners and power dynamics within paid partnerships	Crossec.; Qual.	Within paid partnerships, women reported not using condoms due to fear of violence from paying partners and due to the power dynamics involved in transactional sex.
Yamamoto, et al. <sup>54</sup>	Cross-sectional study; Married women ages 15–49 living in Nepal using contraception; Nationally representative survey	Male condoms; Currently using condoms	Fear of partner: single item asking whether women were afraid of their partner with three-point Likert-type response options indicating, most of the time, some of the time, or never	Crossec.; Quant.	40% of pill users and 33.3% of condom users reported fear of their partner (no statistical test conducted, $n=336$ ). Women who feared their partner were statistically significantly less likely to use condoms vs. female sterilisation (Marginal effect: $-0.070$ , SE: $0.288$ , $p < 0.05$ , $n=616$ ), adjusting for years of schooling, age, literacy, husband's education, wealth quintile, and region.
Reiss, et al. <sup>55</sup>	RCT; Women ages 18– 49 living in Bangladesh receiving a menstrual regulation procedure; Public and private health clinics	Client-facing digital technology;*** Receiving client-facing digital technology intervention	Experiencing intimate partner violence	CSC→RE; Quant.	Participants randomised to the client-facing digital technology intervention had statistically significantly higher odds of experiencing physical intimate partner violence as a result of being in the study (aOR = 1.97, 95% CI 1.12–3.46) but no higher odds of experiencing sexual intimate partner violence (12% intervention vs. 10% control, OR NR). Adjusted for age, socioeconomic status, experiences of violence during the study period not due to study participation, and experiences of violence before the study.

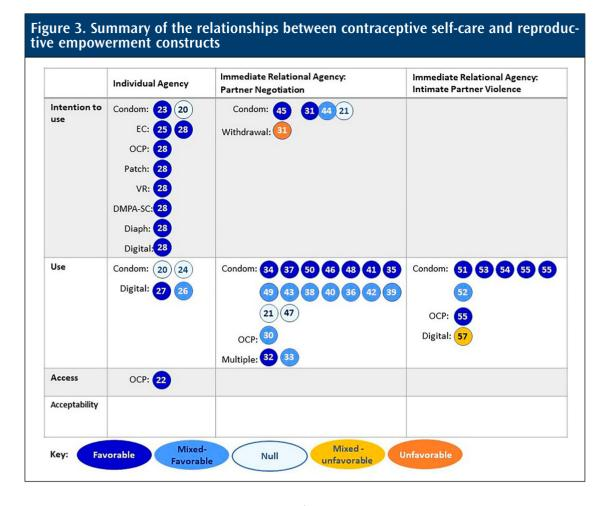
Table 2. Cont	inued				
Study ID	Study Design; Population; Setting	Contraceptive Self-care Type; Contraceptive Self-care Outcome(s)	Reproductive Empowerment	Direction of Relationship; Data Type	Results
Thiel de Bocanegra, et al. <sup>56</sup>	Qualitative research; Women ages 18 and older living in the United States at participating domestic violence shelters; Domestic violence shelters in urban area	OCPs, male condoms; (1) Use of oral contraceptives; (2) use of male condoms	Experiencing abuse within a relationship	RE→CSC; Quant.	19% of women described that their abusive partners prevented them from using oral contraception by barring them from getting refills. 87% of women reported consistently using condoms with their abusive partner, with about half of these participants reporting that their partner refused to use a condom when asked.

Note: Crossec. = Cross-sectional; CSC = Contraceptive self-care; EC = Emergency contraception pills; OCP = Oral contraception pills; RE = Reproductive Empowerment.

<sup>\*</sup>My Birth Control, tablet-based interactive decision support tool to provide contraceptive education, elicit preferences for contraception attributes, and provide recommendations for methods matching patient preferences. Tool provider printout with patient preferences and questions to be shared with provider during visit.

<sup>\*\*&</sup>quot;Contraception Choices" website provides information about contraception and an interactive decision tool that queries women's priorities for a contraceptive method and provides a list of the three methods that most closely fit women's preferences.

<sup>\*\*\*</sup>Interactive voice-recorded messages providing tailored information about contraception and linking participants to a counsellor at a call centre for additional information.



included two studies of different client-facing digital technologies offering interactive decision support tools to provide contraceptive education and elicit users' preferences for contraception.<sup>24,25</sup> Two other studies in this group examined the relationship between individual agency empowerment constructs and OCPs<sup>26</sup> and EC.<sup>23</sup> The final study in this group, an online global values, and preferences survey conducted by WHO in 2019,<sup>57</sup> measured the perceptions of health care providers and "lay people" on whether empowerment is a top reason for using a variety of family planning methods, as well as their perceptions of whether empowerment is a benefit of using family planning. Respondents were asked about the following types of contraceptive self-care: OCPs, EC, patch, vaginal ring, self-injection of subcutaneous depot medroxyprogesterone acetate

(DMPA-SC), diaphragm, and client-facing digital technologies.

Half of the studies measured intention to use contraceptive self-care. Three studies, including both studies of digital technologies, measured contraception use. <sup>22,24,25</sup> One study measured access to contraceptive self-care, though it measured hypothetical access to over-the-counter OCPs. <sup>26</sup>

The individual agency empowerment constructs measured across the studies varied (Table 3). Three studies included multi-itemed scales with high internal consistency measuring general self-efficacy, 20 self-esteem, 22 and condom use self-efficacy. 21 One study 24 measured decision quality using the multi-item Decisional Conflict Scale. 58 Three qualitative studies reported respondents' single- or double-item empowerment statements such as feeling "empowered," "in control,"

Table 3. Mo	easures of reprod	uctive empowermen	t and rela	ted constructs			
Measure	Description	Number of Items (Number and Names of Subscales)	Response Options	Example Item	Internal Consistency*	Studies	Reference for Original Measure
Condom Use Self-Efficacy Scale (CUSES)	Asses self-efficacy to use condoms and negotiate condom use with partners	Original: 14 (4: Assertiveness, Partner's Disapproval, Mechanics, Intoxicants) Gesselman, et al. abbreviated version: 4, unidimensional Sousa, et al. adaptation for Brazilian context: 14 (3: Communication, Consistent Use, Correct Use) Santos, et al. adaptation for Brazilian context: 15 (NR)	Five-point Likert-type	"If I were unsure of my partner's feelings about using condoms, I would not suggest using one."	Original scale: Excellent for overall scale (Thomas, et al.: $\alpha$ = 0.90); excellent to good for each subscale (Asante: $\alpha$ = 0.81–0.90) Adaptations for Brazilian context: Good (Santos, et al.: $\alpha$ = 0.86; Sousa, et al: $\alpha$ = 0.85)	Original version: Thomas et al. <sup>42</sup> ; Davis <sup>51</sup> ; Asante et al. <sup>28</sup> . Adaptations for Brazilian context: Santos, et al. <sup>37</sup> ; Sousa, et al. <sup>40</sup> Abbreviated version: Gesselman, et al. <sup>33</sup>	59
Decisional Conflict Scale	Assesses awareness of available options and perceived ability to make an informed choice	16 (5: Informed Decision, Uncertainty, Effective Decision, Values Clarity, Support)	Five-point Likert-type	"I am clear about which benefits matter most to me."	NR	Dehlendorf, et al. <sup>24</sup>	58
Condom Self- Efficacy	Assess confidence in using condoms, similar to CUSES Mechanics and Assertiveness subscales	15	Five-point Likert-type	NR	Good ( $\alpha = 0.84$ )	Tsay, et al. <sup>44</sup>	NA
Partner Risk Reduction Self-Efficacy	Assess perceived ability to change sex behaviour within relationship	4	Five-point Likert-type	"Would you be able to avoid sex any time you didn't want it?"	Acceptable ( $\alpha = 0.73$ )	Chirinda, et al. <sup>30</sup>	60

Table 3. Continu	ed						
Measure	Description	Number of Items (Number and Names of Subscales)	Response Options	Example Item	Internal Consistency*	Studies	Reference for Original Measure
Relationship Control	Assess perceived control in relationship	4	Four-point Likert-type	"Your partner has more control than you do in important decisions that affect your relationship."	Good (α = 0.81)	Chirinda, et al. <sup>30</sup>	61
HIV Attitudes Scale, condom use self- efficacy subscale	Assess confidence to negotiate and use condoms	Three-item subscale	Four-point Likert-type response	"If my partner would want to have sex without a condom, I would try to convince her/him to use it."	Acceptable ( $\alpha$ = 0.76)	Espada, et al. <sup>21</sup>	62
Minnesota Student Survey, self-esteem subscale	Assess self-esteem	Four-item subscale	Four-point Likert-type	"I usually feel good about myself."	Good (α = 0.89)	Ghobadzadeh, et al. <sup>22</sup>	NA
Partner Communication Self- Efficacy	Assess perceived difficulty of talking with sexual partner about condom use and other risk behaviours	6	Five-point Likert-type	"How hard is it for you to refuse to have sex if he won't wear a condom?"	Good (α = 0.82)	Ritchwood, et al. <sup>36</sup>	63
General Self-Efficacy Scale	Assess general self- efficacy among adolescents	10	10-point Likert-type	"I am confident that I could handle unexpected events effectively."	Excellent ( $\alpha = 0.90$ )	Escribano, et al. <sup>20</sup>	64
Confidence in Safer Sex Scale (Adapted)	Assess confidence to successfully negotiate condom use with a partner	5	Five-point Likert-type	"How sure are you that you would use condoms when your partner gets annoyed about using condoms?"	NR	Shih, et al. <sup>38</sup>	65

Table 3. Continued	F						
Measure	Description	Number of Items (Number and Names of Subscales)	Response Options	Example Item	Internal Consistency*	Studies	Reference for Original Measure
Sexual Communication Self-efficacy (adapted discussing safer sex, and abbreviated) contraception, and negotiating condom with partner	Assess confidence in discussing safer sex, contraception, and negotiating condom use with partner	5	Eight-point Likert-type	"I can easily initiate and conduct a conversation $\alpha = 0.68$ ) about safer sex with my boyfriend."		Bui, et al. <sup>47</sup>	NA
Contraceptive Self- Efficacy	Assess confidence in preventing pregnancy and talking to partner about contraception	8	NR	NR	Acceptable ( $\alpha$ = 0.71)	Nelson, et al. <sup>49</sup>	NA, influenced by existing measure <sup>66</sup>
*Excellent: $\alpha \ge 0.9$ , Good	*Excellent: $\alpha \ge 0.9$ , Good: $0.8 \le \alpha < 0.9$ ; Acceptable: $0.7 \le \alpha < 0.8$ ; Questionable: $0.6 \le \alpha < 0.7$ .	$0.7 \le \alpha < 0.8$ ; Ques	tionable: 0.6 <u>&lt;</u>	$\leq \alpha < 0.7$ .			

or "prepared."<sup>23,25,26</sup> WHO's 2019 online survey measured respondents' perceptions on family planning methods and empowerment by asking respondents two questions about potential method attributes using response options such as "access," "convenience," "privacy and confidentiality," and "empowerment."<sup>57</sup>

Only two studies<sup>20,21</sup> included both males and females (14–16 years and 13–18 years, respectively). Five studies focused on women with ages ranging from 13 to 45 years, including: girls 13–17 years,<sup>22</sup> women 15–30 years,<sup>25</sup> women 15–45 years,<sup>24</sup> women 18–44 years,<sup>26</sup> and women 20–40 years.<sup>23</sup> Respondents to the WHO 2019 survey included people from across the gender spectrum and ranged from 18 to 70 years. The WHO survey was the only study which included health care providers and met our inclusion criteria.

Five studies, including all three qualitative studies, found favourable relationships between individual agency empowerment and contraceptive self-care. 20,23,25,26,57 In one study, women 15-30 years were randomised to Contraception Choices, a digital decision support tool, or the standard of care: participants qualitatively described feeling empowered to talk to providers about their preferred contraceptive method and feeling more prepared for their appointments to discuss contraception.<sup>25</sup> Additionally, the study by Escribano et al. found a statistically significant positive effect of self-efficacy on intention to use condoms in structural equation modelling.<sup>20</sup> Two studies did not find a statistically significant relationship between their measures of empowerment (condom use self-efficacy<sup>21</sup> or self-esteem<sup>22</sup>), and condom use. The study of the other digital decision tool had a significant effect based on one subscale of the Decisional Conflict Scale, where women 15-45 years randomised to the My Birth Control decision support tool had more decision certainty compared to those randomised to standard care. However, a significant effect was not found for the total scale.<sup>24</sup>

# Immediate relational agency: negotiation with partners

Twenty-two studies measured empowerment constructs related to immediate relational agency, specifically pertaining to negotiation about contraceptive method use with partners or sexual negotiation with partners. All but one study in this category measured condom use (n = 17) or intention to use condoms (n = 3) or both (n = 1).

Nelson et al. measured adherence to OCPs with a single item asking the number of days women missed a dose of OCPs in the past three months.<sup>49</sup> In addition to measuring intention to use condoms, Agha also measured married men's intention to use withdrawal.<sup>46</sup> Bui et al. measured third-year female undergraduate students' use of contraception (defined as male condoms, EC, withdrawal, or rhythm method) at first sex as well as use of condoms only at first sex.<sup>47</sup> Do et al. 2012 examined use of what they defined as "couple methods," which consisted of the following self-care methods: male and female condoms, diaphragm, foam, jelly, withdrawal, lactational amenorrhoea method, and periodic abstinence.<sup>48</sup>

The reproductive empowerment measures used in most studies in this category examined condom use self-efficacy using either multiple item scales or single items. While the topics of the questions were similar (e.g. measuring respondent's confidence in discussing and negotiating condom use with a partner), most studies used different measures and questions. The primary exception was the Condom Use Self-Efficacy Scale (CUSES), which was used in five studies. Two studies used the full CUSES, one used an abbreviated version of the CUSES, one used only the Assertive subscale, and the study by Asante et al. examined both the total score of the CUSES and the Assertive subscale separately.<sup>28</sup> Slightly different from other studies. Xiao used a single item measuring the frequency of the respondent telling their partner they wanted to use a condom during sex over the past three months.<sup>45</sup> In addition to measuring condom use self-efficacy, Shih et al. used a single item asking who in the relationship had more say in condom use (response options: partner, participant, equal say, don't talk about it).<sup>38</sup> Two studies, one qualitative and one quantitative, explored constructs of respondents feeling "responsible" for carrying condoms<sup>29</sup> or for "taking care" of contraception.<sup>35</sup> Do et al. measured five different constructs of empowerment consisting of a five-item economic index, six-item index assessing woman's ability to negotiate sexual activity (such as refuse sex, ask partner to use condoms), and single-item (separate) measures asking who (woman alone or joint decision vs. other) decided whether women could visit their family and relatives, who made decisions about the woman's health care, and whether the woman and her partner wanted the same number of children.48

Six of the 22 studies included both male and female university students. 28,33,35,37,41,45 Two other studies included students: a study by Sousa et al. included adolescent and young adult students 13-26 years, 40 and the study by Bui et al. included only female university students.<sup>47</sup> Eight other studies included adolescents or young people ranging in ages, including those as young as 10 years ( $n = 1^{32}$ , 13 years ( $n = 2^{43,44}$ , 14 years ( $n = 3^{34,36,38}$ , 16 years ( $n = 1^{39}$ , and 18– 24 years ( $n = 1^{30}$ ). Do et al. 2012 included women 15-49 years currently married or cohabitating with a partner, <sup>48</sup> and a study by Nelson et al. included women 18-40 years selected from a health insurance cohort.<sup>49</sup> A qualitative study by Buston et al. included young men 16-21 at an institution for young offenders, 29 and another study that used quantitative methods studied married men 15-49 years. 46 Finally, two studies did not specify the ages of the respondents but included married women and what the authors described as a "community-based sample."<sup>29</sup>

Ten studies found favourable relationships<sup>28,29,31,34,39,41,44–47</sup>, and 10 studies found mixed favourable relationships<sup>30,32,33,35,37</sup>, 38,40,43,48,49 (i.e. favourable and null effects) relationships<sup>30,32,33,35,37,</sup> between reproductive empowerment (agency pertaining to negotiation with partners) and contraceptive self-care. For example, in a large study of university students, Santos et al. found that condom use self-efficacy scores using the Portuguese version of the CUSES were significantly higher among participants who reported using condoms vs. no contraception.<sup>37</sup> However, when examining differences by gender, the difference in condom use self-efficacy scores remained significant among males but was not statistically significant for females. Do et al.'s four-country study of five reproductive empowerment measures and their association with use of "couple methods," also found a mix of positive and null results that varied by country. 48 In Namibia, although none of the individual measures of reproductive empowerment were found to be statistically associated with use of "couple methods," an aggregated measure of empowerment was found to be significantly and positively associated with use of couple methods.<sup>48</sup> Statistically significant, positive associations were observed for sexual activity negotiation and use of couple methods in Zambia and Ghana, but significant results were not observed between these two constructs in

Namibia and Uganda. Significant positive relationships between agreement on fertility preferences and use of couple methods were only observed in Zambia and Uganda. Lastly, a significant positive relationship between economic empowerment and use of "couple methods" was only observed in Uganda. Significant positive relationship between economic empowerment and use of "couple methods" was only observed in Uganda.

Two studies found no evidence of associations (i.e. null effect). 36,42 For example, a study of sexually active African American females ages 14-20 years, found no statistically significant relationships between partner communication self-efficacy and condom use at last sex, or partner communication self-efficacy and the proportion of times condoms were used in the past six months, after adjusting for potential confounders.<sup>36</sup> The researchers used a reproductive empowerment measure containing six items with five-point Likert-type response options to assess perceived difficulty of talking with their male sexual partners about condom use and other sexual risk behaviours. Thomas et al. used the Assertiveness subscale of the CUSES and found no statistically significant differences in average assertiveness scores between participants who mostly or usually used condoms vs. those who did not use condoms, nor when comparing participants who intended to mostly or usually use condoms in the future vs. those who did not use condoms.42

Only one study, by Agha, found a statistically significant negative association between married men's reported ability to discuss family planning or ability to convince their spouse to use family planning (measured using a single item) and their intention to use withdrawal. However, this same study also found a significant positive association between men's ability to discuss family planning/convince spouse to use family planning and intention to use condoms.

All but one study examined the relationship between empowerment (agency pertaining to negotiation with partners) and contraceptive self-care using cross-sectional methods. The exception was a qualitative study by Buston et al., which found that young men 16–21 years at an institution for young offenders who reported consistent condom use described feeling responsible for carrying condoms with them and said they would use condoms to protect themselves from their partners becoming pregnant.<sup>29</sup> In contrast, men with infrequent condom use did not describe being in control of condom use and

stated that their partners would ask for condoms to be used if needed.

# Immediate relational agency: intimate partner violence

Seven studies measured reproductive empowerment constructs related to intimate partner violence (IPV), six of which measured condom use. <sup>50–54,56</sup> In addition to measuring consistent condom use, Thiel de Bocanegra et al. also measured OCP use. <sup>56</sup> The final study tested a client-facing digital technology that included interactive voice-recorded messages providing tailored information about contraception and linking participants to a counsellor at a call centre for additional information. <sup>55</sup>

The reproductive empowerment measures used in five studies included actual, threatened, or fear of physical violence from a partner. <sup>50,53–56</sup> One study used multi-item measures of sexual aggression and the CUSES. <sup>51</sup> Another study measured reproductive coercion in the form of being "pressured, manipulated, or deceived" into having sex without a condom. <sup>52</sup>

Five of the seven studies included women ranging from 15 to 49 years. The five studies individually focused on women with a history of drug use, <sup>53</sup> women at domestic violence shelters, <sup>56</sup> women who received menstrual regulation procedures, <sup>55</sup> married women using contraception, <sup>54</sup> and women attending university. <sup>52</sup> Only one study focused on adolescents – the study by Chiodo et al. included ninth-grade girls, <sup>50</sup> and only one study included young men. <sup>51</sup>

Five studies found relationships in the expected direction between experiences of actual, threatened, or fear of physical violence from a partner and the lack of use of contraceptive self-care. 50,52-<sup>54,56</sup> All five studies observed this relationship with condom use. The study by Thiel de Bocanegra et al. also reported that women in domestic violence shelters described that their abusive partthem from prevented using contraception by barring them from getting refills.<sup>56</sup> Similarly, in a qualitative study of female university students, almost half of participants described their male partners coercing them into having sex without a condom by questioning participants' love, trust, or commitment to the relationship.<sup>52</sup> The remaining two studies included more than one analysis of the relationbetween reproductive empowerment measures and contraceptive self-care use, and

both found mixed results. 51,55 For example, Davis found a statistically significant association between men's sexual aggression severity and non-consensual condom removal but no significant association between condom use self-efficacy and non-consensual condom removal. Reiss et al. found that women randomised to the client-facing digital technology intervention had statistically significantly higher odds of experiencing physical IPV because of being in the study but no higher odds of experiencing sexual IPV. 55

# Assessments of reproductive empowerment and related constructs

We also collected information on the measures used to assess reproductive empowerment and related constructs in each of the included studies. A summary of validated and adapted empowerment measures is presented in Table 3. The vast majority of studies that used an existing measure were assessing factors related to condom use and assessed condom use self-efficacy with the CUSES or similar measures. Some studies assessed partner dynamics through measures of partner risk reduction self-efficacy, relationship control, and partner communication self-efficacy. 24,30,47 couple of studies measured general self-efficacy<sup>20</sup> or self-esteem.<sup>22</sup> Notably, only one study used a more general measure of contraceptive self-efficacy, but this was not a validated measure and instead was a new scale the authors developed with influence from an existing scale. 49,66 Although some studies reported that these scales had good to excellent internal consistency (Cronbach's  $\alpha > 0.80$ ), few considered other aspects of the validity of these measures such as content validity and criterion validity.

### Discussion

We conducted a systematic literature review to clarify the evidence base around the relationship between access, acceptability, use, and intention to use contraceptive self-care and reproductive empowerment. We also documented existing definitions, measures, and use of reproductive empowerment outcomes in relation to contraceptive self-care. Thirty-seven studies published from 2010 through 2020 met our inclusion criteria.

Given the broad and multi-dimensional nature of reproductive empowerment, we focused on the relationship between self-care and the individual and immediate relational agency aspects of the ICRW Reproductive Empowerment framework. Most studies used immediate relational agency empowerment measures, especially condom use self-efficacy. Moreover, within immediate relational agency, we found that most studies focused on negotiation about contraceptive method use with partners or sexual negotiation with partners, while some related to IPV. Further, while immediate relational agency is the largest group, it only focuses on power with sexual partners; notably absent are measures on power with other family members and with health care providers. The WHO survey included health care providers, but measured individual-level agency empowerment.

Due to the lack of research in the areas of selfcare for methods that are not typically considered user-dependent (e.g. injectables, IUDs), most of the evidence in our review is about the relationship between reproductive empowerment and user-dependent contraceptive methods. Male condoms were the most studied type of contraceptive self-care. Just a few studies focused on OCPs, only three dealt with digital health interventions, and three included a range of contraceptive self-care types. Except for one study that asked about a wide range of methods, notably absent were studies measuring the relationship between empowerment and self-administered injectable contraception, despite this practice often being described as having the potential to empower women. 67-69 This will likely change as more research is conducted as the practice of self-injection expands. Also missing from the evidence base were studies of fertility awareness methods. More research is needed on the relationship between these understudied types of contraceptive selfcare and reproductive empowerment. Further, when possible, studies should include multiple types of contraceptive self-care because there may be differences in reproductive empowerment constructs across different types of contraceptive self-care; some types may encourage more feelings of empowerment or be more readily used by those who feel more empowered, compared to other types. Such a relationship was observed in the study conducted by Agha, that found a negative relationship between married men's reported ability to discuss family planning or convince their spouse to use family planning and intention to use withdrawal, but a positive relationship with intention to use condoms.<sup>46</sup>

Use or intention to use were the most measured aspects of contraceptive self-care (specifically condoms), with only one study on access and no studies on acceptability in our review. A better understanding of acceptability and access could lead to effective interventions for increasing contraceptive use and would have an important role in building the evidence base for the relationship between reproductive empowerment and contraceptive self-care. Furthermore, it is important to note that use of a contraceptive method does not necessarily mean that the method is acceptable to users or meets their needs. Research on acceptability is particularly important because self-care relies on individuals' acceptability of accessing and using self-care interventions without providers and/or outside of facility settings. In addition, increased understanding about the relationship between reproductive empowerment and acceptability of contraceptive self-care might help answer downstream questions about access and use. Research on access to contraceptive self-care and reproductive empowerment is needed to know whether self-care interventions are being equitably implemented. WHO describes equity as a key consideration for self-care to ensure that social and economic costs of accessing care do not shift to users, which would render access to self-care interventions out of reach for many who need or want these interventions. 1,70

Most of the evidence available supports favourable relationships between condom use self-efficacy (being able to discuss and negotiate condom use with a sexual partner) and use of or intention to use condoms as a contraceptive method. This favourable relationship is further supported by five studies which found relationships in the expected direction between experiences of actual, threatened, or fear of physical violence from a partner and the lack of condom use. This relationship appears to extend to the limited evidence for types of contraceptive selfcare other than condoms, but the low number of studies and low quality of the current evidence makes it challenging to draw strong conclusions. Further, the direction of the relationship between reproductive empowerment measures and access, acceptability, use and intention to use contraceptive self-care has been infrequently studied, and when explored, has been primarily studied using qualitative methods. However, the findings suggest a favourable relationship between the constructs and indicate that more investment in research to discern the direction of the relationship is warranted. In addition to understanding if self-care leads to empowerment, an understanding of the direction of the relationship between reproductive empowerment and contraceptive self-care will allow us to know also if those who feel more empowered are more likely to access contraceptive self-care interventions, and to further increase efforts to promote equitable access to these interventions.

Overall, the quality of the quantitative evidence was low. Most studies employed cross-sectional designs, which limits the evidence base for the presence or absence of causal relationships between contraceptive self-care and reproductive empowerment. Moreover, many studies used nonvalidated measures and frequently just one or two items to measure empowerment. When validated scales were used, they mainly focused on measuring self-efficacy to use methods, especially to use condoms. Several other validated measures of empowerment exist which measure constructs other than self-efficacy, for example, the Reproductive Autonomy Scale and the Reproductive Empowerment Scale. 15,71 However, studies that have used these scales did not meet our inclusion criteria. These measures should be considered for future studies on self-care. In addition to the lack of consistency in the reproductive empowerment measures used, the study populations, designs, and analysis approaches varied, making comparisons across studies challenging.

The populations who met the inclusion criteria for the studies included in the review were not diverse in terms of geography or gender. Most studies were conducted in high-income countries, and most included only women. Few of the studies included men, who were notably absent in the studies exploring IPV empowerment measures. This is particularly concerning because studies of power should include both those with and without power. 72,73 However, men were included in more studies examining contraceptive method and sexual negotiation with partners. This category also included more studies that focused on adolescents. Overall, nearly half of the studies included adolescents or young people, which is welcome given the high unmet need for family planning among young people. 74,75 However. many of the studies that included adolescents and young people did not report age-disaggregated results, which is recommended for studies examining power dynamics. 76,77

### Limitations

To keep the scope of the review manageable. knowledge, physical/mental health, societal factors, and norms related to empowerment were not included by design. Though these aspects of empowerment are important, our analysis of two aspects of the ICRW Reproductive Empowerment framework revealed many important gaps at both the individual and immediate relational levels in the field of family planning and reproductive health. Another limitation of this review is that we excluded studies which lumped methods together (e.g. all contraception or modern methods) if they did not report results specifically for the self-care contraceptive methods defined in the inclusion criteria. We also did not further examine the frequency or timing of use of contraceptive self-care. For example, some studies measured condom use during first sex while others measured condom use during most recent sex which may relate differently to empowerment. It was also beyond the scope of this review to examine whether the use or non-use of contraceptive self-care was an informed choice though this should be examined in future.

## Conclusions and next steps

While recent research and family planning programmes focused on promoting "self-care" emphasise the potential for methods like injectables and others that have received recent attention, there is a dearth of research on how these approaches relate to reproductive empowerment. We found positive relationships between condom use self-efficacy and use of/intention to use condoms. We found similar evidence for other selfcare contraceptive methods, but the low number of studies and quality of the evidence precludes drawing strong conclusions. However, given that the evidence is not causal, we cannot draw conclusions on whether contraceptive self-care interventions empower users and if so how. This area needs further research. This review has shown that there are several unexplored and underexplored areas of reproductive empowerment and contraceptive self-care that need to be studied. These include more research in the areas of individual agency and immediate relational agency, especially regarding power with other influential groups beyond partners. Likewise, we need to expand research on self-care contraceptive methods beyond condoms and extend self-care measures beyond use and intention to use to also include measures of access and acceptability. Researchers should also strive to use validated measures of reproductive empowerment and employ robust study designs that can elucidate the direction of effects between reproductive empowerment and contraceptive self-care. Finally, it is important that researchers generate information from additional geographies, and for specific subgroups such as adolescents and men, to ensure that everyone can benefit from the promise of contraceptive self-care interventions.

### Acknowledgements

The authors are grateful to Carol Manion (FHI 360) who performed the search and Milenka Jean-Baptiste (UNC-CH FHI 360 fellow) who helped the team review abstracts. We appreciate Aurélie Brunie and Trinity Zan, both of FHI 360, for their review of the manuscript.

### Disclosure statement

No potential conflict of interest was reported by the author(s).

#### **Funding**

Support for this research was made possible by the American People through the United States Agency for International Development (USAID) [7200AA19CA00041]. Research for Scalable Solutions (R4S) is a global project funded by USAID and led by FHI 360 in partnership with Evidence for Sustainable Human Development Systems in Africa (EVIHDAF), Makerere University School of Public Health in Uganda (MakSPH), Population Services International (PSI), and Save the Children (STC). The information provided does not necessarily reflect the views of USAID or the United States Government.

### Supplemental data

Supplemental data for this article can be accessed online at https://doi.org/10.1080/26410397.2022. 2090057.

#### ORCID

Holly M. Burke http://orcid.org/0000-0002-5538-5628

Kathleen Ridgeway http://orcid.org/0000-0003-0839-2830

Kate Murray http://orcid.org/0000-0002-5990-0594

Alexandria Mickler http://orcid.org/0000-0003-4800-3465

Katie Williams http://orcid.org/0000-0001-7643-5383

### References

- World Health Organization. WHO guideline on self-care interventions for health and well-being. Geneva: World Health Organization: 2021.
- World Health Organization. Medical eligibility criteria for contraceptive use. 5th ed. Geneva: World Health Organization; 2015.
- United Nations. Report of the International conference on population and development. New York: United Nations; 1995.
- Kabeer N. Resources, agency, achievements: reflections on the measurement of women's empowerment. Dev Change. 1999;30(3):435–464.
- Malhotra A, Schuler SR, Boender C, editors. Measuring women's empowerment as a variable in international development. Background paper prepared for the World Bank Workshop on Poverty and Gender: New Perspectives; 2002.
- United Nations Department of Economic and Social Affairs.
   Goal 5: Achieve gender equality and empower all women and girls New York, NY: United Nations; 2021 [cited 2021 February 2]. Available from: https://sdqs.un.org/goals/goal5.
- United States Agency of International Development. Gender equality and women's empowerment: 2020 policy. Washington (DC): United States Agency of International Development, 2020 2020. Report No.
- Edmeades J, Hinson L, Sebany M, et al. A conceptual framework for reproductive empowerment: empowering individuals and couples to improve their health. Washington DC: International Center for Research on Women; 2018.
- Karp C, Wood SN, Galadanci H, et al. "I am the master key that opens and locks": presentation and application of a conceptual framework for women's and girls' empowerment in reproductive health. Soc Sci Med. 2020:258:113086.
- Moreau C, Karp C, Wood SN, et al. Reconceptualizing women's and girls' empowerment: a cross-cultural index for measuring progress toward improved sexual and reproductive health. Int Perspect Sexual Reproductive Health. 2020;46:187–198.
- Paul M, Mejia CM, Muyunda B, et al. Developing measures of reproductive empowerment: a qualitative study in Zambia. Chapel Hill (NC): MEASURE Evaluation; 2017.

- 12. Wood SN, Karp C, Tsui A, et al. A sexual and reproductive empowerment framework to explore volitional sex in sub-Saharan Africa. Cult Health Sex. 2020;23:1–18.
- Moher D, Liberati A, Tetzlaff J, et al. Preferred reporting items for systematic reviews and meta-analyses: the PRISMA statement. PLoS Med. 2009;6(7):e1000097.
- Schardt C, Adams MB, Owens T, et al. Utilization of the PICO framework to improve searching PubMed for clinical questions. BMC Med Inform Decis Mak. 2007;7:16.
- 15. Upadhyay UD, Dworkin SL, Weitz TA, et al. Development and validation of a reproductive autonomy scale. Stud Fam Plann. 2014;45(1):19–41.
- Kennedy CE, Fonner VA, Armstrong KA, et al. The evidence project risk of bias tool: assessing study rigor for both randomized and non-randomized intervention studies. Syst Rev. 2019;8(1):1–10.
- Critical Appraisal Skills Programme. CASP Qualitative Research Checklist 2017 [cited 2021 February 1]. Available from: http://docs.wixstatic.com/ugd/dded87\_ 25658615020e427da194a325e7773d42.pdf.
- World Health Organization. Adolescence: a period needing special attention. Health for the World's Adolescents: A second chance in the second decade. 2014.
- Catalogue of Bias Collaboration, Thomas ET, Heneghan C.
   Outcome reporting bias. In: Catalogue of Biases 2017 2017
   [cited 2021 February 1]. Available from: https://catalogofbias.org/biases/outcome-reporting-bias/.
- Escribano S, Espada J, Morales A, et al. Mediation analysis
  of an effective sexual health promotion intervention for
  Spanish adolescents. AIDS Behav. 2015;19(10):1850–1859.
- Espada JP, Morales A, Guillén-Riquelme A, et al. Predicting condom use in adolescents: a test of three socio-cognitive models using a structural equation modeling approach. BMC Public Health. 2016;16:35.
- Ghobadzadeh M, Sieving RE, Gloppen K. Positive youth development and contraceptive use consistency. J pediatr health care: Off publ Natl Assoc Pediatr Nurse Assoc Pract. 2016;30(4):308–316.
- Appleton NS. Critical ethnographic respect: womens' narratives, material conditions, and emergency contraception in India. Anthropol Med. 2020;29:1–19.
- 24. Dehlendorf C, Fitzpatrick J, Fox E, et al. Cluster randomized trial of a patient-centered contraceptive decision support

- tool, My Birth Control. Am J Obstet Gynecol. 2019;220 (6):565.e1–56.e12.
- Stephenson J, Bailey JV, Gubijev A, et al. An interactive website for informed contraception choice: randomised evaluation of contraception choices. Digital Health. 2020;6:2055207620936435.
- Sundstrom B, Smith E, Vyge K, et al. Moving oral contraceptives over the counter: theory-based formative research to design communication strategy. J Health Commun. 2020;25(4):313–322.
- 27. World Health Organization. WHO consolidated guideline on self-care interventions for health: sexual and reproductive health and rights web supplement: global values and preferences survey report. Geneva: World Health Organization; 2019.
- 28. Asante KO, Doku PN. Cultural adaptation of the Condom Use Self Efficacy Scale (CUSES) in Ghana. BMC Public Health. 2010;10(1):227–233.
- Buston K, Parkes A, Wight D. High and low contraceptive use amongst young male offenders: a qualitative interview study. J Fam Plann Reprod Health Care. 2014;40 (4):248–253.
- Chirinda W, Peltzer K. Correlates of inconsistent condom use among youth aged 18–24 years in South Africa. J Child Adolesc Mental Health. 2014;26(1):75–82.
- 31. Do M, Fu H. Is women's self-efficacy in negotiating sexual decisionmaking associated with condom use in marital relationships in Vietnam? Stud Fam Plann. 2011;42 (4):273–282.
- 32. Folayan MO, Odetoyinbo M, Harrison A. Differences in use of contraception by age, sex and HIV status of 10-19-year-old adolescents in Nigeria. Int J Adolesc Med Health. 2015;29(4):20150059.
- Gesselman AN, Ryan R, Yarber WL, et al. An exploratory test of a couples-based condom-use intervention designed to promote pleasurable and safer penile—vaginal sex among university students. J Am Coll Health. 2020:1—8.
- 34. Krugu JK, Mevissen FE, Prinsen A, et al. Who's that girl? A qualitative analysis of adolescent girls' views on factors associated with teenage pregnancies in Bolgatanga, Ghana. Reprod Health. 2016;13:39.
- Long L, Han Y, Tong L, et al. Association between condom use and perspectives on contraceptive responsibility in different sexual relationships among sexually active college students in China: a cross-sectional study. Medicine. 2019;98(1):e13879—e.
- Ritchwood TD, Penn DC, DiClemente RJ, et al. Influence of sexual sensation-seeking on factors associated with risky sexual behaviour among African-American female adolescents. Sex Health. 2014;11(6):540–546.
- Santos MJO, Ferreira EMS, Ferreira M. Contraceptive behavior of Portuguese higher education students. Rev Bras Enferm. 2018;71(suppl 4):1706–1713.

- Shih SL, Kebodeaux CA, Secura GM, et al. Baseline correlates of inconsistent and incorrect condom use among sexually active women in the contraceptive CHOICE project. Sex Transm Dis. 2011;38 (11):1012–1019.
- Smylie L, Clarke B, Doherty M, et al. The development and validation of sexual health indicators of Canadians aged 16-24 years. Public Health Rep (Washington, DC: 1974). 2013;128 Suppl 1(Suppl 1):53–61.
- Sousa CSP, Castro R, Pinheiro AKB, et al. Cross-cultural adaptation and validation of the condom self-efficacy scale: application to Brazilian adolescents and young adults. Rev Lat Am Enfermagem. 2018;25: e2991.
- 41. Tafuri S, Martinelli D, Germinario C, et al. Determining factors for condom use: a survey of young Italian adults. Eur J Contracept Reprod Health Care: Off J Eur Soc Contracept. 2010;15(1):24–30.
- Thomas J, Shiels C, Gabbay MB. Modelling condom use: does the theory of planned behaviour explain condom use in a low risk, community sample? Psychol Health Med. 2014;19(4):463–472.
- 43. Tingey L, Chambers R, Rosenstock S, et al. The impact of a sexual and reproductive health intervention for American Indian adolescents on predictors of condom use intention. JAdolesc Health: Off Publ Soc Adolesc Med. 2017;60 (3):284–291.
- 44. Tsay S, Childs G, Cook-Heard D, et al. Correlates of condom self-efficacy in an incarcerated juvenile population. J Correct Health Care: Off J Natl Comm Correct Health Care. 2013;19(1):27–35.
- Xiao Z. Correlates of condom use among Chinese college students in Hunan province. AIDS Educ Prev: Off Publ Int Soc AIDS Educ. 2012;24(5):469–482.
- Agha S. Intentions to use contraceptives in Pakistan: implications for behavior change campaigns. BMC Public Health. 2010;10:450.
- 47. Bui TC, Markham CM, Ross MW, et al. Perceived gender inequality, sexual communication self-efficacy, and sexual behaviour among female undergraduate students in the Mekong delta of Vietnam. Sex Health. 2012;9 (4):314–322.
- Do M, Kurimoto N. Women's empowerment and choice of contraceptive methods in selected African countries. Int Perspect Sex Reprod Health. 2012;38 (1):23–33.
- 49. Nelson HN, Borrero S, Lehman E, et al. Measuring oral contraceptive adherence using self-report versus pharmacy claims data. Contraception. 2017;96 (6):453–459.
- Chiodo D, Crooks CV, Wolfe DA, et al. Longitudinal prediction and concurrent functioning of adolescent girls demonstrating various profiles of dating violence and

- victimization. Prev Sci: Off J Soc Prev Res. 2012;13 (4):350–359.
- Davis KC. "Stealthing": factors associated with young men's nonconsensual condom removal. Health Psychol: Off J Div Health Psychol, Am Psychol Assoc. 2019;38 (11):997–1000.
- 52. Mitchell E, Bennett LR. Pressure and persuasion: young Fijian women's experiences of sexual and reproductive coercion in romantic relationships. Violence Against Women. 2020;26(12–13):1555–1573.
- Sharma V, Sarna A, Tun W, et al. Women and substance use: a qualitative study on sexual and reproductive health of women who use drugs in Delhi, India. BMJ Open. 2017;7 (11):e018530.
- 54. Yamamoto Y, Matsumoto K. Choice of contraceptive methods by women's status: evidence from large-scale microdata in Nepal. Sex Reprod Healthc: Off J Swed Assoc Midwives. 2017;14:48–54.
- 55. Reiss K, Andersen K, Pearson E, et al. Unintended consequences of mHealth interactive voice messages promoting contraceptive use after menstrual regulation in Bangladesh: intimate partner violence results from a randomized controlled trial. Glob Health: Sci Pract. 2019;7 (3):386–403.
- 56. Thiel de Bocanegra H, Rostovtseva DP, Khera S, et al. Birth control sabotage and forced sex: experiences reported by women in domestic violence shelters. Violence Against Women. 2010;16(5):601–612.
- 57. World Health Organization. WHO consolidated guideline on self-care interventions for health: sexual and reproductive health and rights web supplement: global values and preferences survey report. Geneva: World Health Organization; 2017.
- 58. O'Connor AM. Validation of a decisional conflict scale. Med Decis Making. 1995;15(1):25–30.
- Brafford LJ, Beck KH. Development and validation of a condom self-efficacy scale for college students. J Am Coll Health. 1991;39(5):219–225.
- 60. Hanna KM. An adolescent and young adult condom self-efficacy scale. J Pediatr Nurs. 1999;14(1):59–66.
- Pulerwitz J, Gortmaker SL, DeJong W. Measuring sexual relationship power in HIV/STD research. Sex Roles. 2000;42 (7):637–660.
- 62. Espada JP, Ballester R, Huedo-Medina T, et al. Development of a new instrument to assess AIDS-related attitudes among Spanish Youngsters. Anales de Psicología/ Annals of Psychology. 2013;29(1):83–89.
- Wingood GM, DiClemente RJ. Partner influences and gender-related factors associated with noncondom use among young adult African American women. Am J Community Psychol. 1998;26(1):29–51.

- 64. Espada JP, Gonzálvez MT, Orgilés M, et al. Validación de la Escala de Autoeficacia General con adolescentes españoles. Electron J Res Educ Psychol. 2017;10 (26):355–370.
- 65. Fedding CA, Rossi JS. Testing a model of situational self-efficacy for safer sex among college students: stage of change and gender-based diffewnces. Psychol Health. 1999;14(3):467–486.
- 66. Longmore MA, Manning WD, Giordano PC, et al. Contraceptive self-efficacy: does it influence adolescents' contraceptive use? J Health Soc Behav. 2003;44:45–60.
- 67. Wynne L, Fischer S. Malawi's self-care success story: rapid introduction of self-injectable contraception. Baltimore (MD): Johns Hopkins Center for Communication Programs; 2020; [cited 2021 February 2]. Available from: https://knowledgesuccess.org/2020/07/22/malawis-self-care-success-story-rapid-introduction-of-self-injectable-contraception/.
- Ministere de la Sante et de l'Action Sociale, JSI, PATH.
   Second DMPA-SC Evidence to Practice Meeting. Seattle,
   WA: PATH, 2019.
- Association for Reproductive and Family Health.
   Empowering women for a healthier future in Lagos State.
   Ibadan: Association for Reproductive and Family Health;
   2019.
- Remme M, Narasimhan M, Wilson D, et al. Self care interventions for sexual and reproductive health and rights: costs, benefits, and financing. Br Med J. 2019;365.
- 71. Upadhyay UD, Danza PY, Neilands TB, et al. Development and validation of the sexual and reproductive empowerment scale for adolescents and young adults.

  Journal of Adolescent Health. 2021;68(1):86–94.
- Blanc AK. The effect of power in sexual relationships on sexual and reproductive health: an examination of the evidence. Stud Fam Plann. 2001;32(3):189–213.
- 73. McCarthy KJ, Mehta R, Haberland NA. Gender, power, and violence: a systematic review of measures and their association with male perpetration of IPV. PLoS One. 2018;13(11):e0207091.
- Sully E, Biddlecom A, Darroch JE, et al. Adding it up: investing in sexual and reproductive health 2019.
   New York: Guttmacher Institute; 2019.
- 75. UNFPA. Facing the facts: adolescent girls and contraception. New York: United Nations Population Fund, 2015 2016. Report No.
- 76. Morgan R, George A, Ssali S, et al. How to do (or not to do) ... gender analysis in health systems research. Health Policy Plan. 2016;31(8):1069–1078.
- 77. Upadhyay UD, Gipson JD, Withers M, et al. Women's empowerment and fertility: a review of the literature. Soc Sci Med. 2014;115:111–120.

### **Appendices**

### Appendix 1. Search strategy

Global Health, Academic Search Premier, CINAHL Plus with Full Text, APA PsycInfo

(contraception OR contraceptive OR contraceptive agents OR contraceptive devices OR "family planning" OR family planning services OR "contraception behavior" OR fertility OR "sexual health" OR "sexual wellness" OR "reproductive health" OR "reproductive behavior" OR miscarriage OR "post abortion care" OR "post-abortion care" OR (aftercare AND abortion) OR "Billings method" OR "CycleBeads" OR "Couple Beads" OR "rhythm method" OR "cycle beads" OR contraceptives, oral or "oral contraceptives" OR ("DMPA-SC" AND ("self-injection" OR "self-inject")) OR Sayana Press OR ((intrauterine devices OR IUD OR IUDs) AND "self-removal") OR (("contraceptive ring" OR "contraceptive rings" OR ((vaginal ring" OR "intravaginal ring" OR "v-ring" OR "vaginal rings" OR "intravaginal rings" OR "v-rings" OR "progesterone-releasing vaginal ring") AND contracept\*) OR NuvaRing OR Ornibel OR Annovera) AND (annual OR yearly OR "once a year")) OR withdrawal OR ((condoms OR condom OR "male condom" OR "male condoms") AND (contracept\* OR "family planning")) OR ((condoms OR condom OR "male condom" OR "male condoms") NOT (HIV OR "sexually transmitted diseases" OR "sexually transmitted infections" OR STDs OR STIs)) OR ((condoms, female OR "female condom" OR "female condoms") AND (contracept\* OR "family planning")) OR ((condoms, female OR "female condom" OR "female condoms") NOT (HIV OR "sexutransmitted diseases" OR transmitted infections" OR STDs OR STIs)) OR "vaginal diaphragm" OR "contraceptive diaphragm" OR "cervical cap" OR "vaginal sponge" OR "contraceptive sponge" OR "lactational amenorrhoea" OR "spermatocidal agents" OR spermicide OR spermicides OR "traditional contraceptive methods" OR "herbal contraceptives" OR (herbs AND contracept\*) OR ((pregnancy tests AND (home OR self OR "over the counter")) OR "home pregnancy test" OR "home pregnancy tests") OR "spermatocidal agents" OR spermicide OR spermicides OR "postcoital contraception" OR "postcoital contraceptives" OR "emergency contraception" OR EC OR "traditional contraceptive methods" OR "herbal contraceptives" OR (("pregnancy test" OR "pregnancy tests") AND (home OR self OR "over the counter"))

OR "home pregnancy test" OR "home pregnancy tests") OR ("ovulation detection" OR "ovulation prediction" OR "ovulation test" OR "ovulation testing") AND (contracept\* OR "family planning")

OR SMS OR "short message service" OR "text messages" OR "fertility app" OR "digital app" OR "counseling application" OR "counseling app" OR "decision-making application" OR "decision-making app" OR "decision aid" OR "decision-making algorithm" OR "mobile-phone based" OR "interactive voice response" OR IVR OR "interactive voice message" OR "interactive response"

OR "mHealth" OR "eHealth" OR "mobile health" OR telemedicine OR "digital health"

OR "mobile technology")

AND

("self administration" OR "self-administration" OR "self administered" OR self medication OR "extended refill" OR "advanced provision" OR "over the counter" OR "without a prescription"

OR "multi-dosing" OR resupply OR "drug shop" OR "drug shops" OR ((pharmacy OR pharmacies) AND ("over the counter" OR "without a prescription")) OR "community distribution" OR "community-based distribution" OR "self-injection" OR "self-injection" OR "self-testing" OR "self- referral" OR "self removal" OR self care OR "self-care" OR "self management" OR "self-management" OR "self concept" OR "self determination" OR "self efficacy" OR "self-efficacy"

OR "patient participation") AND

(empowerment OR empower OR "personal autonomy" OR autonomy OR "autonomous behavior" OR "autonomous choice" OR "autonomous decision making" OR "personal agency" OR "selfagency" OR "self agency" OR "self-determining" OR "self-determination" OR "self determination" OR decision making OR "decision making" OR "decision-making" OR "decision making, shared" OR "empowered decision making" OR freedom OR "freedom of movement" OR "personal freedom" OR "freedom of choice" OR choice behavior OR independence OR "personal independence" OR "independent choice" OR "independent behavior" OR power OR "personal power" OR "patient participation" OR gender based violence OR "gender-based violence" OR intimate partner violence OR "intimate partner violence" OR "power dynamics" OR "gender dynamics" OR "family relations" OR "family dynamics" OR "interpersonal relations" OR "reproductive autonomy" OR "self efficacy" OR "self-efficacy" OR paternalism OR "free will"

OR "power over self") Limited to 2010–2020 Limited to English

#### **PubMed**

(contraception[Mesh] OR contraception[tiab] OR contraceptive[tiab] OR contraceptive agents[Mesh] OR contraceptive devices[Mesh] OR "family planning"[tiab] OR contraception behavior[Mesh] OR "contraception behavior"[tiab] OR fertility[Mesh] OR fertility[tiab] OR sexual health[Mesh] OR "sexual health"[tiab] OR "sexual wellness"[tiab] OR reproductive health[Mesh] OR "reproductive health"[-OR reproductive behavior[Mesh] "reproductive behavior"[tiab] OR "post abortion care"[tiab] OR "post-abortion care"[tiab] OR (Aftercare[Mesh] AND abortion[tiab]) OR "Billings method"[tiab] OR "CycleBeads" OR "Couple Beads" OR "cycle beads" OR "rhythm method" [tiab] OR (contraceptives, postcoital[Mesh] OR "emergency contraception"[tiab] OR "emergency contraceptives"[tiab]) OR contraceptives, [Mesh] or "oral contraceptives" [tiab] OR ("DMPA-SC"[tiab] AND ("self-injection" OR "self-inject")) OR "Sayana Press" OR ((intrauterine devices OR IUD OR IUDs) AND "self-removal") OR (("contraceptive ring"[tiab] OR "contraceptive rings"[tiab] OR (("vaginal ring"[tiab] OR "intravaginal ring"[tiab] OR "vring"[tiab] OR "vaginal rings"[tiab] OR "intravaginal rings"[tiab] OR "v-rings"[tiab] OR "progesteronereleasing vaginal ring"[tiab]) AND contracept\*) OR NuvaRing OR Ornibel OR Annovera) AND (annual [tiab] OR yearly[tiab] OR "once a year"[tiab])) OR "rhythm method"[tiab] OR withdrawal[tiab] OR ((condoms[Mesh] OR condom[tiab] OR condoms [tiab] OR "male condom" [tiab] OR "male condoms"[tiab]) AND (contracept\* OR "family planning"[tiab])) OR ((condoms[Mesh] OR condom[tiab] OR condoms[tiab] OR "male condom"[tiab] OR "male condoms"[tiab]) NOT (HIV OR sexually transmitted diseases[Mesh] OR "sexually transmitted infections"[tiab])) OR ((condoms, female[Mesh] OR "female condom"[tiab] OR "female condoms"[tiab]) AND (contracept\* OR "family planning"[tiab])) OR ((condoms, female OR "female condom" OR "female condoms") NOT (HIV OR "sexually transmitted diseases" OR "sexually transmitted infections" OR STDs OR STIs)) OR "vaginal diaphragm"[tiab] OR "contraceptive diaphragm"[tiab] OR "cervical cap"[tiab] OR "vaginal sponge"[tiab] OR "contraceptive sponge"[tiab] OR "lactational amenorrhea"[tiab] OR spermatocidal agents[Mesh] OR spermicide [tiab] OR spermicides[tiab] OR (contraceptives, postcoital [Mesh] OR "emergency contraception"[tiab] OR "emergency contraceptives" [tiab]) OR "traditional contraceptive methods"[tiab] OR "herbal contraceptives" OR (herbs[tiab] AND contracept\*) OR ((pregnancy tests[Mesh] AND (home[tiab] OR self[tiab] OR "over the counter"[tiab])) OR "home pregnancy test"[tiab] OR "home pregnancy tests"[tiab]) OR ((ovulation detection[Mesh] OR ovulation prediction[Mesh] OR "ovulation test"[tiab] OR "ovulation testing"[tiab]) AND contracept\*)) AND (self administration[Mesh] OR se'f administration[tiab] OR "self-administration" OR "self administered" OR self medication OR "extended refill" OR "advanced provision" OR "over the counter" OR "without a prescription" OR "drug shop" [tiab] OR "drug shops"[tiab] OR ((pharmacy[tiab] OR pharmacies[tiab]) AND ("over the counter" OR "without a prescription")) OR "community distribution" OR "community-based distribution" OR "multi-dosing" OR resupply OR "self-injection" OR "self-inject" OR "self-testing" OR "self- referral" OR "self removal" OR self care OR "self-care" OR self management OR "self-management" OR "self concept" OR "self determination" OR "self efficacy" OR "self-efficacy" OR "patient participation") AND (empowerment OR empower OR "personal autonomy" OR autonomy OR "autonomous behavior" "autonomous choice" OR "autonomous decision making" OR "personal agency" OR "selfagency" OR "self agency" OR "self-determining" OR "self-determination" OR "self determination" OR decision making OR "decision making" OR "decision-making" OR "decision making, shared" OR freedom OR "freedom of movement" OR "personal freedom" OR "freedom of choice" OR choice behavior OR independence OR "personal independence" OR "independent choice" OR "independent behavior" OR power OR "personal power" OR "patient participation" OR "empowered decision making" OR gender based violence OR "genderbased violence" OR intimate partner violence OR "intimate partner violence" OR "power dynamics" OR "gender dynamics" OR "family relations" OR "family dynamics" OR "interpersonal relations" OR "reproductive autonomy" OR "self efficacy" OR "self-efficacy" OR paternalism OR "free will" OR "power over self") NOT animal

Limited to 2010–2020, English

## Appendix 2. Risk of bias and quality assessments assessment

Risk of Bias Assessment, Studies with Quantitative Data

ID	Cohort Design	Control or Comparison Group	Pre/post Intervention Data	Random Assignment of Participants to the Intervention	Random Selection of Participants for Assessment	Follow- up Rate of 80% or More	Comparison Groups Equivalent on Socio- demographics	Comparison Groups Equivalent at Baseline on Outcome Measures	Other Issues
Agha <sup>46</sup>	No	No	No	NA	Yes	NA	NA	NA	
Asante, et al. <sup>28</sup>	No	No	No	NA	No	Yes	NA	NA	
Bui, et al. <sup>47</sup>	No	No	No	NA	No	NA	NA	NA	
Chiodo, et al. <sup>50</sup>	No	Yes	Yes	Yes	No	Yes	NR	NR	
Chirinda, et al. <sup>30</sup>	No	No	No	NA	Yes	NA	NA	NA	
Davis <sup>51</sup>	No	No	No	NA	No	NA	NA	NA	
Dehlendorf, et al., <sup>24</sup>	No	Yes	Yes	Yes	No	Yes	Yes	Yes	
Do, et al. <sup>31</sup>	No	No	No	NA	Yes	NA	NA	NA	
Do, et al. <sup>48</sup>	No	No	No	NA	No	NA	NA	NA	
Escribano, et al. <sup>20</sup>	No	Yes	Yes	Yes	No	No	No	No	

## Appendix 2. Continued

Risk of Bias Assessment, Studies with Quantitative Data

ID	Cohort Design	Control or Comparison Group	Pre/post Intervention Data	Random Assignment of Participants to the Intervention	Random Selection of Participants for Assessment	Follow- up Rate of 80% or More	Comparison Groups Equivalent on Socio- demographics	Comparison Groups Equivalent at Baseline on Outcome Measures	Other Issues
Espada, et al. <sup>21</sup>	No	No	No	NA	Yes	NA	NA	NA	Statistical power not discussed, but potentially small sample size for structural equation modeling
Folayan, et al., <sup>32</sup>	No	No	No	NA	No	NA	NA	NA	Imprecise estimates due to large standard errors
Gesselman, et al. <sup>33</sup>	No	No	No	NA	No	NR	NA	NA	
Ghobadzadeh, et al. <sup>22</sup>	No	Yes	Yes	Yes	No	NR	NR	NR	
Long, et al. <sup>35</sup>	No	No	No	NA	Yes	NA	NA	NA	
Nelson, et al. <sup>49</sup>	No	Yes	No	Yes	No	NR	NR	NR	
Reiss, et al. <sup>55</sup>	No	Yes	Yes	Yes	No	Yes	Yes	Yes	
Ritchwood, et al. <sup>36</sup>	No	No	No	NA	No	NA	NA	NA	
Santos, et al. <sup>37</sup>	No	No	No	NA	Yes	NA	NA	NA	

# Appendix 2. Continued

Risk of Bias Assessment, Studies with Quantitative Data

ID	Cohort Design	Control or Comparison Group	Pre/post Intervention Data	Random Assignment of Participants to the Intervention	Random Selection of Participants for Assessment	Follow- up Rate of 80% or More	Comparison Groups Equivalent on Socio- demographics	Comparison Groups Equivalent at Baseline on Outcome Measures	Other Issues
Shih, et al. <sup>38</sup>	No	No	No	NA	No	NA	NA	NA	
Smylie, et al. <sup>39</sup>	No	No	No	NA	No	NA	NA	NA	
Sousa, et al. <sup>40</sup>	No	No	No	NA	No	NA	NA	NA	
Stephenson, et al. <sup>25</sup>	No	Yes	Yes	Yes	No	No	Yes	Yes	
Tafuri, et al. <sup>41</sup>	No	No	No	NA	No	NA	NA	NA	
Thiel de Bocanegra, et al., <sup>56</sup>	No	No	No	NA	No	NA	NA	NA	Methodology unclear, no statistical testing conducted
Thomas, et al. <sup>42</sup>	No	No	No	NA	No	NA	NA	NA	
Tingey, et al. <sup>43</sup>	No	Yes	Yes	Yes	No	Yes	NR	Yes	
Tsay, et al.44	No	No	Yes	No	No	NR	NA	NA	
WHO <sup>27</sup>	No	No	NA	NR	NA	NA	NA	NA	
Xiao <sup>45</sup>	No	No	No	NA	Yes	No	NA	NA	
Yamamoto, et al. <sup>54</sup>	No	No	No	NA	Yes	NA	NA	NA	

Appendix 2	Appendix 2. Continued										
Risk of Bias A	Risk of Bias Assessment, Studies with Quantitative Data										
ID	Cohort Design	Control or Comparison Group	Pre/post Intervention Data	Random Assignment of Participants to the Intervention	Random Selection of Participants for Assessment	Follow-up Rate of 80% or More	Comparison Groups Equivalent on Socio- demographics	Comparison Groups Equivalent at Baseline on Outcome Measures	Other Issues		
Quality assess	ment, studies	with qualitative	data								
ID	Clear Statement of Research Aims	Qualitative Methodology Appropriate	Research Design Appropriate to Address Aims of the Research	Recruitment Strategy Appropriate for Aims of the Research	Data Collected in a Way That Addressed Research Issue	Relationship Between Researcher and Participant Adequately Considered	Ethical Issues Taken into Consideration	Data Analysis Sufficiently Rigorous	Clear Statement of Findings		
Appleton <sup>23</sup>	Yes	Yes	Yes	Yes	Yes	No	Yes	Yes	Yes		
Buston et al. <sup>29</sup>	Yes	Yes	Yes	Yes	Yes	Yes	Yes	Yes	Yes		
Krugu, et al. <sup>34</sup>	Yes	Yes	Yes	Yes	Yes	Yes	Yes	No	Yes		
Mitchell, et al. <sup>52</sup>	Yes	Yes	Yes	Yes	Yes	No	Yes	Yes	Yes		
Sharma, et al. <sup>53</sup>	Yes	Yes	Yes	Yes	Yes	Yes	Yes	Yes	Yes		
Stephenson, et al. <sup>25</sup>	Yes	Yes	Yes	Yes	No	No	Yes	No	Yes		
Sundstrom, et al. <sup>26</sup>	Yes	Yes	Yes	Yes	Yes	No	Yes	Yes	Yes		

Appendix 3. Additional information about studies included in the review								
ID	Aim	Study years	Population description	Demographics				
Individual Agency	y							
Escribano, et al. <sup>20</sup>	Describe relationship between consistent condom use among sexual and reproductive health intervention recipients	2012– 2014	Male and female youth ages 14–16 (n = 1121)	Mean (SD) age: 14.8 (0.8); SES: 33.4% low, 58.4% middle, 8.2% high				
Espada, et al. <sup>21</sup>	Assess factors associated with condom use frequency	2012	Male and female youth ages 13–18 (n = 410)	Mean (SD) age: 15.6 (NR) SES: 3.2% low, 54.9% middle, 41.9% high				
Ghobadzadeh, et al. <sup>22</sup>	Examine associations between protective factors and consistent family planning use	2007– 2008	Sexually active girls ages 13–17 ( <i>n</i> = 253)	Mean (SD) age: 15.6 (NR)				
Appleton <sup>23</sup>	Explore perceptions of emergency contraception (EC)	2008– 2011	Women ages 20–40 ( <i>n</i> = 15)	NR				
Dehlendorf, et al. <sup>24</sup>	Evaluate effects of tablet-based contraception decision support tool on family planning continuation, decision quality, and experiences with family planning care	2014– 2016	Women ages 15–45 planning to start or change contraceptive method ( <i>n</i> = 758)	32% parous				
Stephenson, et al. <sup>25</sup>	Assess efficacy of "Contraception Choices" website on women's informed choice of family planning	2017– 2018	Women ages 15–30 ( <i>n</i> = 927)	Mean (SD) age: 24 (NR)				
Sundstrom, et al. <sup>26</sup>	Assess attitudes toward availability of OCPs without a prescription	2015	Women 18–44 years (n = 52)	Mean (SD) age: 33.2 (7.9); low household income: 56%; 100% rural				
WHO <sup>27</sup>	Explore values and preferences of health care providers (HCPs) and laypeople (LP) around self- care	2018	HCPs and LP ages 18–70+ (n = 837; 360 HCPs, 465 LP)	NR				
Immediate Relati	Immediate Relational Agency –Partner Negotiation							
Asante, et al. <sup>28</sup>	Assess psychometric properties of Condom Use Self-Efficacy Scale	NR	Male and female university students (n = 511)	Mean (SD) age: 21.6 (NR); 88% married; 60% living in affluent area				
Buston, et al. <sup>29</sup>	Explore attitudes and experiences with contraception and sexual and reproductive health (SRH)	2008	Males ages 16–21 at a young offender institution ( $n = 31$ )	Mean (SD) age: 18.3 (NR)				

Appendix 3	3. Continued			
ID	Aim	Study years	Population description	Demographics
Chirinda, et al. <sup>30</sup>	Identify factors associated with inconsistent condom use	NR	Sexually active male and female youth ages 18–24 ( <i>n</i> = 2138)	Poverty index (SD), range 6-22: 8.1 (NR)
Do, et al. <sup>31</sup>	Examine relationships between demographics, self- efficacy, and condom use	2005	Married women (n = 4632)	Household wealth: 38.6% low, 40.7% middle, 20.7% high; 80.9% rural, 19.1% urban
Folayan, et al. <sup>32</sup>	Assess factors related to contraceptive knowledge and condom use	2012	Male and female adolescents ages 10–19 at HIV treatment centres and youth centres (n = 1555)	62.7% could afford three meals/day, 22.8% could afford two, 6.7% could afford one, 7.8% NR
Gesselman, et al. <sup>33</sup>	Assess feasibility and acceptability of a condom promotion intervention	NR	Couples ages 18–24 attending university ( <i>n</i> = 118, 59 couples)	0% married
Krugu, et al. <sup>34</sup>	Assess factors related to sexual decision-making among adolescent girls	NR	Adolescent girls ages 14–19 (n = 20)	Mean (SD) age: 17.3 (1.6); 0% married; mean (SD) parity: 0 (0)
Long, et al. <sup>35</sup>	Explore perceptions related to who should be responsible for family planning	2016	Sexually active male and female college students ( <i>n</i> = 826)	Mean (SD) age: 20.9 (1.5)
Ritchwood, et al. <sup>36</sup>	Assess relationships between sexual sensation seeking and antecedents of unprotected sex and number of sex partners	2005– 2007	Sexually active African American women ages 14– 20 (n = 701)	Mean (SD) age: 17.6 (1.7)
Santos, et al. <sup>37</sup>	Explore factors contributing to family planning use	2012– 2013	Undergraduate university students ages 18–29 ( <i>n</i> = 1946)	Mean (SD) age: 20.7 (2.3); 57% low-income; 40% urban, 60% rural
Shih, et al. <sup>38</sup>	Assess factors related to inconsistent and incorrect condom use	2007– 2009	Sexually active women ages 14–45 (n = 2087)	32% married
Smylie, et al. <sup>39</sup>	Develop and validate sexual health indicators	2010	Young men and women ages 16–24 (n = 1185)	Mean (SD) age: 19.7 (NR); 68.4% urban, 27.6% rural
Sousa, et al. <sup>40</sup>	Assess an adapted measure of condom use self-efficacy and relationship with associated factors	2014	Male and female students ages 13–26 (n = 209)	NR
Tafuri, et al. <sup>41</sup>	Assess factors related to condom use	2008	Freshman university students (n = 1,091)	Mean (SD) age: 19.6 (1.7)

Appendi	x 3. Continued			
ID	Aim	Study years	Population description	Demographics
Thomas, et al. <sup>42</sup>	Assess determinants of condom use	NR	Community-based sample (n = 311)	Mean (SD) age: 27.0 (8.6)
Tingey, et al. <sup>43</sup>	Evaluate impact of an SRH intervention on predictors of condom use intentions	2011– 2012	Male and female American Indian adolescents ages 13–19 (n = 267)	Mean (SD) age: 15.1 (1.7)
Tsay, et al. <sup>44</sup>	Implement and evaluate an HIV/STI prevention programme		Male and female adolescents ages 13–18 in youth detention centres (n = 662)	Mean (SD) age: 15.6 (NR)
Xiao <sup>45</sup>	Assess a theoretical framework for condom use	2007	Unmarried male and female college students ages 18+ (n = 1875)	Median age: 20
Agha <sup>46</sup>	Identify factors motivating and deterring uptake of family planning	2007	Men married to women ages 15–49 ( <i>n</i> = 4062; 1788 women, 1805 men)	32.9% urban residence (women), 34.4% urban residence (men)
Bui, et al. <sup>47</sup>	Assess relationships between relationship inequality, sexual communication, and family planning use	2009	Female undergraduate students (n = 1181)	Mean (SD) age: 21.6 (1.0); 66.1% rural, 26.3% urban
Do, et al. <sup>48</sup>	Examine relationships between women's empowerment and use of female-only or couple family planning	2006– 2008	Women ages 15–49 currently married or cohabitating (n = 15,571; 3235 Namibia, 4241 Zambia, 2902 Ghana, 5193 Uganda)	SES: Poorest: 33.1% Namibia, 40.9% Zambia, 31.9% Ghana, 35.7% Uganda Middle: 30.4% Namibia, 31.5% Zambia, 34.0% Ghana, 36.9% Uganda Richest: 36.5% Namibia, 27.6% Zambia, 34.0% Ghana, 27.4% Uganda Rural: 52.1% Namibia, 65.6% Zambia, 57.9% Ghana, 87.0% Uganda Urban: 47.9% Namibia, 34.4% Zambia, 42.2% Ghana, 13% Uganda

Appendix 3.	Appendix 3. Continued							
ID	Aim	Study years	Population description	Demographics				
Nelson, et al. <sup>49</sup>	Compare prescription claims data to self-report to assess oral contraceptive pill (OCP) adherence	2014	Women ages 18–40 using OCPs ( <i>n</i> = 384)	Household income: 16% lowest, 23% second lowest, 27% second highest, 34% highest				
Immediate Rela	ational Agency – Intimate Part	ner Violence						
Chiodo, et al. <sup>50</sup>	Assess risk factors for dating violence	2004– 2007	Ninth grade adolescent girls (n = 519)	Mean (SD) age: 13.8 (0.5)				
Davis <sup>51</sup>	Assess rates of nonconsensual condom removal and related predictors and risk factors	Not reported (NR)	Men ages 21–30 (n = 626)	Mean (SD) age 25.5 (3.5); 100% urban				
Mitchell, et al. <sup>52</sup>	Explore experiences of reproductive coercion	2011– 2012	Female university students ages 18–26 (n = 17)	0% married				
Sharma, et al. <sup>53</sup>	Assess factors related to sexual and reproductive health outcomes specific to women who use drugs	NR	Women with history of drug use $(n = 48)$	100% low-income, 100% urban				
Yamamoto, et al. <sup>54</sup>	Assess relationships between demographic factors and family planning method choice	2011	Married women ages 15–49 (n = 4172)	Mean (SD) age: 33.8 (7.8); 100% married				
Reiss, et al. <sup>55</sup>	Assess impact of automated interactive voice messages on family planning use	2015– 2016	Women ages 18–49 receiving a menstrual regulation procedure ( <i>n</i> = 969; 485 intervention, 484 control)	Mean (SD) age: 28 (6); 99% married (intervention), 98% married (control)				
Thiel de Bocanegra, et al. <sup>56</sup>	Describe experiences of birth control sabotage and forced sex	2007	Women ages 18 + in domestic violence shelters (n = 53)	Mean (SD) age: 33.7 (NR)				

### Résumé

Les interventions contraceptives autogérées sont une approche prometteuse pour améliorer la santé reproductive. L'autonomisation reproductive, la capacité des individus à réaliser leurs objectifs de procréation, est reconnue comme un élément de l'auto-prise en charge. Une meilleure compréhension de la relation entre l'autoprise en charge et l'autonomisation est nécessaire pour faire progresser la conception, la mise en œuvre et l'élargissement des interventions auto-Nous gérées. avons mené un examen

### Resumen

Las intervenciones de autocuidado anticonceptivo son un enfoque prometedor para mejorar la salud reproductiva. El empoderamiento reproductivo, la capacidad de las personas para alcanzar sus metas reproductivas, es reconocido como un componente del autocuidado. Se necesita mejor comprensión de la relación entre el autocuidado y el empoderamiento para promover el diseño, la ejecución y la ampliación de intervenciones de autocuidado. Realizamos una revisión sistemática de la literatura revisada por pares y la literatura

systématique des articles à comité de lecture et de la littérature grise publiés de 2010 à 2020 pour évaluer le lien entre l'autonomisation reproductive et l'accès à l'auto-prise en charge contraceptive, son acceptabilité, son utilisation ou l'intention de l'utiliser. Notre étude respecte les directives PRISMA et est enregistrée dans PROS-PERO (ID CRD42020205235). Au total, 3036 fichiers uniques ont été examinés et 37 études ont réuni nos critères d'inclusion. La plupart des études avaient été menées dans des pays à revenu élevé, étaient transversales et couraient un risque élevé de partialité. Presque la moitié incluaient uniquement les femmes. Plus de 80% portaient sur les préservatifs masculins. Toutes les études sauf une se centraient sur le recours à l'autoprise en charge. Nous avons trouvé des relations positives entre l'efficacité personnelle dans l'emploi de préservatifs et l'emploi/l'intention d'employer des préservatifs. Nous avons observé des données similaires pour d'autres méthodes contraceptives autogérées, mais le faible nombre d'études et la qualité des données empêchent de tirer des conclusions solides. Rares sont les études à avoir évalué les relations causales entre l'autonomisation et l'auto-prise en charge, ce aui indique que des recherches supplémentaires sont nécessaires. Parmi d'autres domaines inexplorés, il convient de citer la recherche sur le pouvoir de groupes influents autres que les partenaires sexuels, les méthodes différentes des préservatifs, ainsi que l'accès à l'auto-prise en charge contraceptive et son acceptabilité. Des recherches utilisant des mesures d'autonomisation validées devraient être réalisées dans diverses régions géographiques et groupes de population. notamment les adolescents et les hommes.

gris publicadas del 2010 al 2020 inclusive, con el fin de evaluar la relación entre el empoderamiento reproductivo y la accesibilidad, aceptabilidad, uso o intención de utilizar autocuidado anticonceptivo. Nuestra revisión cumple con las directrices de PRISMA v está registrada en PROS-PERO (ID CRD42020205235). Se examinó un total de 3036 registros únicos v 37 estudios reunieron nuestros criterios de inclusión. La mavoría de los estudios fueron realizados en países de altos ingresos, eran transversales y tenían alto riesgo de sesgo. Casi la mitad incluía solo a mujeres. Más del 80% investigó el condón masculino. Todos salvo un estudio se centraron en el uso del autocuidado. Encontramos relaciones positivas entre la autoeficacia para el uso del condón v el uso o la intención de usar condones. Encontramos evidencia similar para el autocuidado con otros métodos anticonceptivos, pero la poca cantidad de estudios y baia calidad de la evidencia nos impide sacar conclusiones firmes. Pocos estudios evaluaron las relaciones causales entre el empoderamiento y el autocuidado, lo cual indica que es necesario realizar más investigaciones. Otras áreas poco exploradas son: investigación sobre el poder con grupos influventes además de pareias sexuales, métodos además de condones, y accesibilidad y aceptabilidad del autocuiobsb anticonceptivo. Se dehe realizar investigaciones utilizando medidas de empoderamiento validado en diversas regiones geográficas y poblaciones, tales como adolescentes y hombres.