

Prospective study of Type 2 diabetes mellitus, anti-diabetic drugs and risk of prostate cancer

Christel Häggström^{1,2,3}, Mieke Van Hemelrijck^{4,5}, Björn Zethelius^{6,7}, David Robinson¹, Birgitta Grundmark⁷, Lars Holmberg^{4,8}, Soffia Gudbjörnsdottir⁹, Hans Garmo^{4,8} and Pär Stattin^{1,2}

¹Department of Surgical and Perioperative Sciences, Urology and Andrology, Umeå University, Umeå, Sweden

⁴ Division of Cancer Studies, King's College London, Faculty of Life Sciences and Medicine, London, United Kingdom

⁵ Institute of Environmental Medicine, Karolinska Institute, Stockholm, Sweden

- ⁶ Department of Public Health and Caring Sciences/Geriatrics, Uppsala University, Uppsala, Sweden
- ⁷ Department of Scientific Support, Medical Products Agency, Uppsala, Sweden
- ⁸ Department of Surgical Sciences, Regional Cancer Centre Uppsala/Örebro, Uppsala, Sweden

⁹ Department of Medicine, Sahlgrenska University Hospital, Gothenburg University, Göteborg, Sweden

Type 2 diabetes mellitus (T2DM) has consistently been associated with decreased risk of prostate cancer; however, if this decrease is related to the use of anti-diabetic drugs is unknown. We prospectively studied men in the comparison cohort in the Prostate Cancer data Base Sweden 3.0, with data on T2DM, use of metformin, sulfonylurea and insulin retrieved from national health care registers and demographic databases. Cox proportional hazards regression models were used to compute hazard ratios (HR) and 95% confidence intervals (CI) of prostate cancer, adjusted for confounders. The study consisted of 612,846 men, mean age 72 years (standard deviation; SD = 9 years), out of whom 25,882 men were diagnosed with prostate cancer during follow up, mean time of 5 years (SD = 3 years). Men with more than 1 year's duration of T2DM had a decreased risk of prostate cancer compared to men without T2DM (HR = 0.85, 95% CI = 0.82–0.88) but among men with T2DM, those on metformin had no decrease (HR = 0.96, 95% CI = 0.77– 1.19), whereas men on insulin (89%) or sulfonylurea (11%) had a decreased risk (HR = 0.73, 95% CI = 0.55–0.98), compared to men with T2DM not on anti-diabetic drugs. Men with less than 1 year's duration of T2DM had no decrease in prostate cancer risk (HR = 1.11, 95% CI = 0.95–1.31). Our results gave no support to the hypothesis that metformin protects against prostate cancer as recently proposed. However, our data gave some support to an inverse association between T2DM severity and prostate cancer risk.

Type 2 diabetes mellitus (T2DM) has consistently been associated with decreased risk of prostate cancer¹⁻⁶ and recent data have suggested that the decrease in risk is related to the use of anti-diabetic drugs.⁷ In particular metformin, currently one of the most commonly prescribed anti-diabetic drugs, has been recently investigated with inconsistent results; some studies have found a decreased risk of prostate cancer among metformin users,⁸⁻¹⁰ while others have found no association.^{11–14} However, several of these studies have not included data on diabetes mellitus type, duration, or severity, which is essential to distinguish the effect of the T2DM diagnosis *per se* from use of anti-diabetic drugs. Furthermore, detailed data on the date of onset of T2DM, anti-diabetic drug use and prostate cancer are necessary to investigate potential detection bias,^{15,16} and other time-related biases^{17,18} that could influence the association.

```
Key words: prostate cancer, Type 2 diabetes mellitus, metformin, cohort study, survival analysis
```

Abbreviations: ATC: anatomical therapeutic chemical; BPH: benign prostatic hyperplasia; CCI: Charlson comorbidity index; CI: confidence interval; HR: hazard ratio; PCBaSe: prostate cancer data base Sweden; PSA: prostate-specific antigen; SD: standard deviation; T1DM: Type 1 diabetes mellitus; T2DM: Type 2 diabetes mellitus

Additional Supporting Information may be found in the online version of this article.

Grant sponsor: Swedish Research Council; Grant number: 825-2012-5047; Grant sponsor: Swedish Cancer Society; Grant number: 2009/941,

11 0471; Grant sponsor: Lion's Cancer Research Foundation at Umeå University; Grant number: LP 14-2060; Grant sponsor: Västerbotten County Council; and the Swiss Bridge Foundation

DOI: 10.1002/ijc.30480

This is an open access article under the terms of the Creative Commons Attribution License, which permits use, distribution and reproduction in any medium, provided the original work is properly cited.

History: Received 7 June 2016; Accepted 6 Oct 2016; Online 22 Oct 2016

Correspondence to: Christel Häggström, Department of Biobank Research, Umeå University, 901 85 Umeå, Sweden, Tel.: [46-90-785-28-38], Fax: +[46-90-785-26-42], E-mail: christel.haggstrom@umu.se

Int. J. Cancer: 140, 611–617 (2017) © 2016 The Authors International Journal of Cancer published by John Wiley & Sons Ltd on behalf of UICC

² Department of Surgical Sciences, Uppsala University, Uppsala, Sweden

³ Department of Biobank Research, Umeå University, Umeå, Sweden

What's new?

Although Type 2 diabetes mellitus (T2DM) increases the risk of several cancers, multiple studies point toward a significantly inverse relationship between T2DM and prostate cancer risk in men. Use of the anti-diabetic drug metformin is suspected of underlying the association. In this prospective study in Sweden, however, metformin failed to decrease the risk of prostate cancer. By comparison, risk was decreased in association with the use of insulin or sulfonylurea. These findings add some support to an inverse association between T2DM severity and prostate cancer risk.

The aim of study was to assess the risk of prostate cancer for men with T2DM in a large population-based cohort study, taking duration of T2DM, use and duration of anti-diabetic drugs, prostate cancer risk categories, comorbidity and socioeconomic status into account. To investigate the role of T2DM and possible detection bias related to diagnostic activity related to lower urinary tract symptoms, we also assessed the risk of benign prostatic hyperplasia for men with T2DM.

Material and Methods Comparison cohort in the prostate cancer data base Sweden 3.0

Our study was designed as a prospective study in the comparison cohort in the Prostate Cancer data Base Sweden (PCBaSe) 3.0, which consists of men free from prostate cancer selected from the Swedish population.¹⁹ For each man with prostate cancer in the National Prostate Cancer Register (NPCR) of Sweden, five prostate cancer-free men were selected into the comparison cohort, matched on birth year and county of residence. Using the Swedish 10-digit personal identity number men with prostate cancer and prostate cancer-free men were linked to other national health care registers and demographic databases.

We retrieved data from the National Patient Register on discharge diagnoses from hospital admissions up to 10 years prior to the date of inclusion in the comparison cohort and these data were used to calculate Charlson Comorbidity Index (CCI) as previously described.^{20,21} CCI was categorized into four groups: CCI 0 = no comorbidity, and CCI 1, 2 and \geq 3. Data on educational level were retrieved from the Longitudinal Integration Database for Health Insurance and Labor Market Studies at Statistics Sweden and categorized into three groups: \leq 9 years, 10–12 years, and \geq 13 years.²² Date and cause of death were obtained from the Cause of Death Register.

Start of study period was January 1, 2006, and end of study period was date of prostate cancer diagnosis, death, or December 31, 2013, whichever came first. To get a broader understanding of the association between T2DM and prostatic diseases, we also investigated the risk of a diagnosis of benign prostatic hyperplasia (BPH, International Classification of Diseases, 10th revision, code N409) obtained from the National Patient Register as a proxy for diagnostic activity related to lower urinary tract symptoms.

Identification of men with T2DM

The National Diabetes Register of Sweden, initiated in 1996, has steadily increased its coverage and included 92% of the

estimated number of prevalent cases of diabetes mellitus in 2013.²³ Men registered in the National Diabetes Register have recorded details of diabetes mellitus including year of onset and type and were thus considered to have complete data on diabetes mellitus for the purpose of our study.²⁴ Men with a registered diagnosis of T2DM (International Classification of Diseases, 10th revision, code E11.0-11.9) in the National Patient Register or in the Cause of Death Register, or men with at least two filled prescriptions of an anti-diabetic drug in the Prescribed Drug Register were considered to have a diagnosis of diabetes mellitus, but with unknown onset year and type. We imputed data on onset year and type of diabetes for these men by use of multiple imputation based on predicted mean matching with five imputed datasets.²⁵ Educational level, CCI, date of filled anti-diabetic drug prescriptions and first registered date of T2DM diagnosis, or date of death due to T2DM, were used as independent variables for the imputation. After the imputation all men with diabetes mellitus were considered as complete cases with data on onset year and type. For men with T2DM, date of onset was set as July 1 of the registered or imputed onset year, first date of filled anti-diabetic drug prescription or date of T2DM as registered in the National Patient Register, whichever event came first.

Subgroup study of men with T2DM

To study risk of prostate cancer for men treated with antidiabetic drugs, we analyzed a subgroup of men with a T2DM onset after the start of the study period. This group of men had detailed information on anti-diabetic drug prescriptions from the Prescribed Drug Register specifically on metformin (Anatomical Therapeutic Chemical; ATC code A10BA or A10BD), insulin (ATC code A10A) and sulfonylurea (ATC code A10BB). We categorized men with T2DM into three ordered groups: no anti-diabetic drugs, metformin and insulin/sulfonylurea. These groups were based on the assumption that men who had filled a prescription for one or several anti-diabetic drugs had continued to fill prescriptions for these drugs. Men in the metformin group had filled prescriptions metformin only, while men in the insulin/sulfonylurea group could also have filled prescriptions for metformin. The start date was defined as the date of the first filled prescription of each anti-diabetic drug.

Endpoints

Data on prostate cancer diagnosis were obtained from NPCR that includes information on date of diagnosis, age at diagnosis, tumor stage, Gleason score, serum levels of prostate-specific antigen (PSA) at time of diagnosis and primary

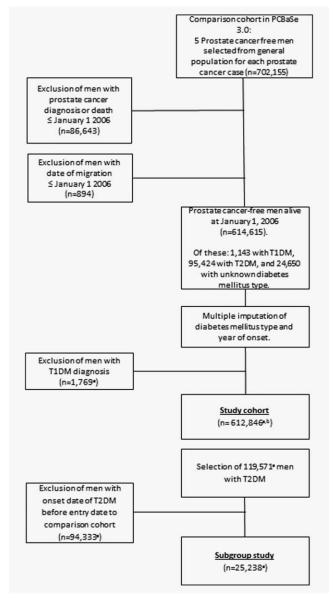


Figure 1. Selection of study population from the comparison cohort in the Prostate Cancer data Base Sweden 3.0^{a} Mean of five imputations^b Men with registered date of anti-diabetic drug prescription (n = 2) or date of prostate cancer diagnosis (n = 1) after date of death were excluded.

treatment.¹⁹ Prostate cancer risk categories were defined according to a modification of the National Comprehensive Cancer Network Guideline as previously described²⁶: Low-risk: T1-2, Gleason score 2–6 and PSA < 10 ng/ml; intermediate-risk: T1-2, Gleason score 7 and/or PSA 10–20 ng/ml; high-risk: T3 and/or Gleason score 8–10 and/or PSA 20–50 ng/ml; metastatic disease: T4 and/or N1 and/or PSA 50–100 ng/ml (regional metastases) or M1 and/or PSA > 100 ng/ml (distant metastases).¹⁹

Statistical analysis

Risk of prostate cancer was calculated by use of hazard ratios (HR) in time-updated Cox proportional hazard regression models with age as time-scale, adjusted for educational level and CCI **Table 1.** Baseline characteristics of study population in Prostate Cancer data Base Sweden (PCBaSe), based on mean values of five imputations

		Subgroup of men
	Study cohort ¹	with T2DM
	N (%)	N (%)
Study population	612,846	25,238
Age at start of study		
\leq 59 years	60,552 (10)	1,273 (5)
60-64 years	91,557 (15)	3,221 (13)
65-69 years	115,846 (19)	5,385 (21)
70-74 years	109,449 (18)	5,592 (22)
75-79 years	99,901 (16)	4,935 (20)
\geq 80 years	135,541 (22)	4,836 (19)
Educational level ²		
\leq 9 years	275,724 (45)	11,826 (47)
10-12 years	218,070 (36)	9,215 (37)
\geq 13 years	119,052 (19)	4,201 (17)
Charlson comorbity index		
No comorbidity	456,085 (74)	19,888 (79)
1	82,521 (13)	3,373 (13)
2	44,358 (7)	1,405 (6)
≥3	29,882 (5)	576 (2)
Mean years in follow up (SD)	5(3)	4(2)

¹The maximum difference between the imputed dataset was 38 men. ²Educational level missing for 10,691 men (2%); these men were included in the group with \leq 9 years. Abbreviations: Standard deviation (SD).

and stratified within the model for county of residence. Onset date of T2DM was used as a time-updated covariate when evaluating the effect of T2DM on prostate cancer risk, whereas in the subgroup analysis of men with T2DM date of first prescription of metformin or insulin/sulfonylurea was used as a timeupdated covariate. The assumption of proportional hazards was tested with Schoenfeld residuals and found valid.

In the full study cohort, risk of prostate cancer was calculated for men with T2DM *versus* men without T2DM. To investigate a possible detection bias close to date of T2DM onset, we calculated risk of prostate cancer during the first year after T2DM onset, and more than 1 year after T2DM onset. Risk of prostate cancer in different risk categories was calculated similarly. We investigated the association between T2DM and BPH in a Cox model with the same adjustments and stratifications as described above.

In the subgroup of men with T2DM, risk of prostate cancer was calculated for men treated with metformin or insulin/sulfonylurea compared to men not treated with antidiabetic drugs. To distinguish between the association between duration of T2DM and anti-diabetic drug use to prostate cancer risk, we calculated risk of prostate cancer during the first year and for more than 1 year after T2DM onset, and for less than or more than 1 year duration of anti-

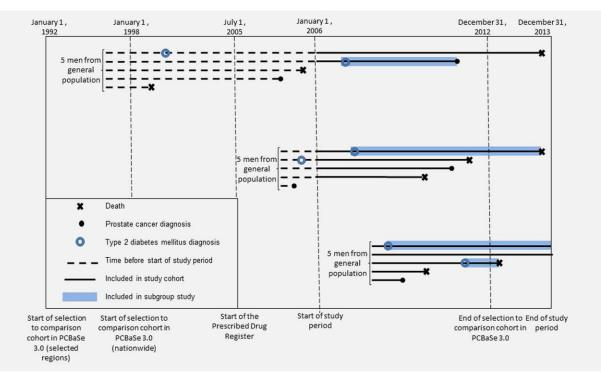


Figure 2. Timeline of recruitment of study population from the comparison cohort in the Prostate Cancer data Base Sweden 3.0. [Color figure can be viewed at wileyonlinelibrary.com]

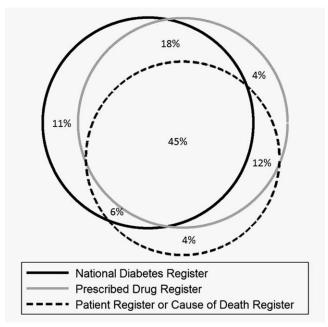


Figure 3. Proportion of men identified with Type 2 diabetes mellitus (T2DM) diagnosis in National Registers.

diabetic drugs. Risk of prostate cancer classified into risk categories was analyzed similarly, but due to the limited size of the study population these risk categories were merged into two groups: favorable cancer that consisted of low-risk and intermediate-risk, and aggressive cancer that consisted of high-risk and metastatic disease. Table 2. Hazard ratios (HR) and 95% confidence intervals of prostate cancer for men with Type 2 diabetes mellitus (T2DM)

	Person-years	# Cases	HR (95% CI)		
No T2DM	2,552,690	21,931	1.00 (ref)		
T2DM	525,210	3,951	0.86 (0.83-0.90)		
T2DM duration <1 year	26,971	259	1.11 (0.95–1.31)		
T2DM duration > 1 year	498,240	3,691	0.85 (0.82–0.88)		

Cox regression models were based on time-updated data of T2DM onset and adjusted for educational level, CCI and stratified for county. The hazard ratios are mean values based on regression models from five imputations.

All analyses were performed with STATA MP/2 version 14.0 (StataCorp LP, College Station, TX). The study was approved by The Research Ethics Board at Umeå University, Sweden.

Results

In the full study cohort of 612,846 men, a total of 119,571 men were diagnosed with T2DM during a mean follow-up time of 5 years (SD = 3 years), 25,882 men were diagnosed with prostate cancer (Fig. 1 and Table 1). A timeline with dates used in the study is shown in Figure 2. Men with T2DM were identified in one or several of the registers as shown in Figure 3. Men with a duration of T2DM of more than 1 year had a decreased risk of prostate cancer compared to men without T2DM (HR = 0.85, 95% CI = 0.82–0.88)

614

	T2DM duration < 1 year		T2DM duration > 1 year			
	Person-years	# Cases	HR (95% CI)	Person-years	# Cases	HR (95% CI)
No anti-diabetic drugs	15,410	148	1.21 (0.93–1.58)	29,802	257	1.00 (ref)
Metformin < 1 year	6,136	67	1.49 (1.11–1.99)	4,138	27	0.84 (0.55–1.27)
Insulin/sulfonylurea < 1 year	2,215	27	1.51 (0.99–2.30)	2,529	11	0.54 (0.29–0.99)
Metformin > 1 year	NA	NA	NA	20,558	157	0.96 (0.77–1.19)
Insulin/sulfonylurea >1 year	NA	NA	NA	10,320	65	0.73 (0.55–0.98)

Table 3. Hazard ratios (HR) and 95% confidence intervals of prostate cancer according to anti-diabetic drug usage in the subgroup of men with Type 2 diabetes mellitus (T2DM)

Cox regression models were based on time-updated data of anti-diabetic drugs and adjusted for educational level, CCI and stratified for county. The hazard ratios are mean values based on regression models from five imputations.

(Table 2). The risk was decreased for low-risk, intermediaterisk and metastatic prostate cancer (Supporting Information Table S1). Men with a duration of T2DM of less than 1 year had no decreased risk (HR = 1.11, 95% CI = 0.95-1.31). Risk of BPH was increased in men with a duration of T2DM of less than 1 year (HR = 1.39, 95% CI = 1.28-1.52), whereas men with more than 1 year duration had a smaller increase in risk of BPH (HR = 1.04, 95% CI = 1.01-1.06).

In the subgroup of 25,238 men with T2DM and detailed information on anti-diabetic drug use, 759 men were diagnosed with prostate cancer during a mean follow-up time of 4 years (SD = 2 years). Compared to men not treated with anti-diabetic drugs, men on metformin had no increased risk of prostate cancer (HR = 0.96, 95% CI = 0.77-1.19), whereas men on insulin (89%) or sulfonylurea (11%) had a decreased risk (HR = 0.73, 95% CI = 0.55-0.98) (Table 3). Men with a duration of T2DM of less than 1 year who were on metformin had an increased risk (HR = 1.49, 95% CI = 1.11-1.99), and in an analysis of prostate cancer risk categories, these men had a particularly increased risk of favorable cancer (HR = 1.76, 95% CI = 1.17-2.66) (Supporting Information Table S2A), whereas risk of aggressive cancer was not associated with any of the combinations of anti-diabetic drugs or duration of T2DM (Supporting Information Table S2B).

Discussion

In this large population-based cohort study with comprehensive data on T2DM, anti-diabetic drug use, prostate cancer risk categories and putative confounders, we found no decrease in risk of prostate cancer for men on metformin compared to men with T2DM not treated with anti-diabetic drugs. In contrast, we found a decreased risk of prostate cancer for men on insulin or sulfonylurea.

Strengths of our study include access to several highquality, nationwide, population-based registers with detailed data on T2DM, anti-diabetic drug prescriptions, prostate cancer characteristics and confounding factors including comorbidity and socioeconomic factors.^{19,23} We investigated several aspects of time-related associations: age, time-updated analysis of date of T2DM onset and anti-diabetic drug use and duration of T2DM. Furthermore, duration of T2DM was

analyzed to investigate detection bias or reverse causation.^{15,16} To further assess if there was detection bias we used data on BPH as a proxy for diagnostic activity for lower urinary tract symptoms that can be present at the onset of diabetes. To distinguish between the association between T2DM and prostate cancer risk and anti-diabetic drugs and prostate cancer risk, we investigated a subgroup of men with onset date of T2DM after the start date of the Prescribed Drug Register. Limitations of our study included a relatively short follow-up time and a high mean age of the study population; however, there was a wide range in age from 50 to 101 years and we found no evidence that the association between T2DM and prostate cancer differed according to age. Other limitations of the study were the lack of data of risk factors of prostate cancer, for example, family history and body mass index, and this may have resulted in residual confounding.

Our overall risk estimates for prostate cancer for men with T2DM are in accordance with previous reports.^{1,4,5,27-30} In line with previous studies, shorter duration of T2DM was not associated with decreased risk of prostate cancer, whereas longer duration of T2DM was associated with a decreased risk.^{1,8,15-17,29,31,32} For men with long T2DM duration, we found a decreased risk of both favorable and aggressive cancer, essentially in accordance with previous studies that have reported a decreased risk of localized prostate cancer^{28,30,32,33} and all prostate cancer.^{1,34,35} Furthermore, men with T2DM in our study had an increased risk of BPH in accordance with previous studies,^{36,37} and this risk was higher during the first year after T2DM onset, speculatively caused by detection bias due to investigation of urinary tract symptoms. To the best of our knowledge, no previous study has investigated risk of BPH taking duration of T2DM into account. We speculate that increase in diagnostic work-up of lower urinary tract symptoms including PSA testing and subsequent biopsies, sometimes initiated due to glucosuria in men with newly diagnosed T2DM, will increase the probability of prostate cancer detection.^{38,39}

In the subgroup of men with T2DM with more than 1 year disease duration, we found no decrease in risk of prostate cancer for men on metformin and a weak decrease in risk for men on insulin/sulfonylurea compared to men with T2DM not on anti-diabetic drugs. These results are in line with previous studies on metformin in a similar setting.^{11,40}

Other studies of men with T2DM have investigated the association between metformin and risk of prostate cancer with other referents than used in our study. One study investigated metformin versus sulfonylurea,14 one study compared ever-users with never-users of metformin⁴¹ and three metaanalyses looked at metformin versus all other therapies combined.⁴²⁻⁴⁴ In brief, all these reports showed no difference between groups for overall prostate cancer risk. In addition, one study of insulin versus no insulin found a decreased risk of prostate cancer in insulin users, but no difference in risk when analyzing insulin versus other anti-diabetic drugs;¹³ another study of insulin versus other glucose-lowering agents found no difference in risk.¹² In contrast, other observational studies found that men on metformin^{7,8,10} and insulin,^{1,7,8,31} versus men not treated with these anti-diabetic drugs, irrespective of T2DM status, had a decreased risk of prostate cancer.

Putative mechanisms for the decreased risk of prostate cancer for men with long duration of T2DM include low levels of androgens,⁴⁵ a genetic profile with increased risk of T2DM and decreased risk of prostate cancer,⁴⁶ high all-cause mortality and low PSA levels but large prostate thereby decreasing the probability of biopsy and detection of small indolent cancers.^{47,48} Our results can be generalized to populations with similar prostate cancer incidences and background mortality, that is, westernized countries.

In Sweden, metformin is the drug of choice for men with incident T2DM in need of pharmacotherapy, and with disease progression other anti-diabetic drugs may be added at a later stage. Thus, a majority of men with a newly diagnosed T2DM will be prescribed metformin, as shown in our study. In line with this, the National Diabetes Register reported that men on insulin had a longer duration of T2DM and higher levels of glycated hemoglobin compared to men on metformin⁴⁹ and men not on anti-diabetic drugs. High levels of glycated hemoglobin and also insulin resistance have been associated with decreased prostate cancer risk suggesting that severe metabolic aberrations associated with poor T2DM control are associated with a decreased risk of prostate cancer.⁵⁰

In conclusion, men with T2DM had a decreased risk of prostate cancer and but there was no association between metformin use and risk as previously proposed. More data are needed to elucidate if there is an inverse association between T2DM severity and prostate cancer risk.

Acknowledgements

The authors thank all regional National Diabetes Register coordinators, contributing nurses, physicians and patients. The patient organization Swedish Diabetes Association, and the Swedish Society of Diabetology support the National Diabetes Register. This project was made possible by the continuous work of the National Prostate Cancer Register of Sweden steering group: Pär Stattin (chair), Camilla Thellenberg Karlsson, Ove Andrén, Ann-Sofi Fransson, Magnus Törnblom, Stefan Carlsson, Marie Hjälm-Eriksson, David Robinson, Mats Andén, Jonas Hugosson, Ingela Franck Lissbrant, Johan Stranne, Maria Nyberg, Göran Ahlgren, René Blom, Lars Egevad, Fredrik Sandin and Karin Hellström.

References

- Fall K, Garmo H, Gudbjornsdottir S, et al. Diabetes mellitus and prostate cancer risk: a nationwide case-control study within PCBaSe Sweden. *Cancer Epidemiol Biomarkers Prev* 2013;22:1102– 09.
- Bonovas S, Filioussi K, Tsantes A. Diabetes mellitus and risk of prostate cancer: a meta-analysis. *Diabetologia* 2004;47:1071–78.
- Kasper J, Giovannucci E. A meta-analysis of diabetes mellitus and the risk of prostate cancer. Cancer Epidemiol Biomarkers Prev 2006;15:2056
- Atchison EA, Gridley G, Carreon JD, et al. Risk of cancer in a large cohort of U.S. veterans with diabetes. *Int J Cancer* 2011;128:635–43.
- Walker JJ, Brewster DH, Colhoun HM, et al. Type 2 diabetes, socioeconomic status and risk of cancer in Scotland 2001-2007. *Diabetologia* 2013; 56:1712–5.
- Tsilidis KK, Kasimis JC, Lopez DS, et al. Type 2 diabetes and cancer: umbrella review of metaanalyses of observational studies. *BMJ* 2015;350: g7607
- Murtola TJ, Tammela TL, Lahtela J, et al. Antidiabetic medication and prostate cancer risk: a population-based case-control study. Am J Epidemiol 2008;168:925–31.
- Preston MA, Riis AH, Ehrenstein V, et al. Metformin use and prostate cancer risk. *Eur Urol* 2014;66:1012–20.

- Tseng CH. Metformin significantly reduces incident prostate cancer risk in Taiwanese men with type 2 diabetes mellitus. *Eur J Cancer* 2014;50: 2831–37.
- Wright JL, Stanford JL. Metformin use and prostate cancer in Caucasian men: results from a population-based case-control study. *Cancer Cause Control* 2009;20:1617–22.
- Margel D, Urbach D, Lipscombe LL, et al. Association between metformin use and risk of prostate cancer and its grade. *J Natl Cancer Inst* 2013; 105:1123–31.
- Chen YB, Chen Q, Wang Z, et al. Insulin therapy and risk of prostate cancer: a systematic review and meta-analysis of observational studies. *PLoS One* 2013;8:
- Karlstad O, Starup-Linde J, Vestergaard P, et al. Use of insulin and insulin analogs and risk of cancer—systematic review and meta-analysis of observational studies. *Curr Drug Safety* 2013;8: 333–48.
- Tsilidis KK, Capothanassi D, Allen NE, et al. Metformin does not affect cancer risk: a cohort study in the UK clinical practice research datalink analyzed like an intention-to-treat trial. *Diabetes Care* 2014;37:2522–32.
- Harding JL, Shaw JE, Peeters A, et al. Cancer risk among people with type 1 and type 2 diabetes: disentangling true associations, detection bias,

and reverse causation (vol 38, pg 264, 2015). *Diabetes Care* 2015;38:734–34.

- Johnson JA, Bowker SL, Richardson K, et al. Time-varying incidence of cancer after the onset of type 2 diabetes: evidence of potential detection bias. *Diabetologia* 2011;54:2263–71.
- Johnson JA, Carstensen B, Witte D, et al. Diabetes and cancer (1): evaluating the temporal relationship between type 2 diabetes and cancer incidence. *Diabetologia* 2012;55:1607–18.
- Suissa S, Azoulay L. Metformin and the risk of cancer: time-related biases in observational studies. *Diabetes Care* 2012;35:2665–73.
- Van Hemelrijck M, Wigertz A, Sandin F, et al. Cohort profile: The National Prostate Cancer Register of Sweden and Prostate Cancer data Base Sweden 2.0. *Int J Epidemiol* 2013;42:956–67.
- Charlson ME, Pompei P, Ales KL, et al. A new method of classifying prognostic co-morbidity in longitudinal-studies—development and validation. *J Chron Dis* 1987;40:373–83.
- Berglund A, Garmo H, Tishelman C, et al. Comorbidity, treatment and mortality: a population based cohort study of prostate cancer in PCBaSe Sweden. J Urol 2011;185:833–9.
- Statistics Sweden, Longitudinal integration database for health insurance and labour market studies (LISA by Swedish acronym), http://www. scb.se/lisa-en/Accessed May 5, 2016.

- The Swedish National Diabetes Register (NDR), Annual report, 2014 https://www.ndr.nu/pdfs/ Arsrapport_NDR_2014.pdf Accessed May 5, 2016.
- Gudbjornsdottir S, Cederholm J, Nilsson PM, et al. The National Diabetes Register in Sweden: an implementation of the St. Vincent Declaration for Quality Improvement in Diabetes Care. *Diabetes Care* 2003;26:1270–6.
- White IR, Royston P, Wood AM. Multiple imputation using chained equations: issues and guidance for practice. *Stat Med* 2011;30:377–99.
- National Comprehensive Cancer Network, NCCN Guidelines, 2012, http://www.nccn.org/ professionals/physician_gls/pdf/prostate.pdf Accessed May 5, 2016
- Jian GP, Mo L, Lu Y, et al. Diabetes mellitus and the risk of prostate cancer: an update and cumulative meta-analysis. *Endocr Res* 2014;1–8.
- Waters KM, Henderson BE, Stram DO, et al. Association of diabetes with prostate cancer risk in the multiethnic cohort. *Am J Epidemiol* 2009; 169:937–45.
- Kasper JS, Liu Y, Giovannucci E. Diabetes mellitus and risk of prostate cancer in the health professionals follow-up study. *Int J Cancer* 2009;124: 1398–403.
- Leitzmann MF, Ahn J, Albanes D, et al. Diabetes mellitus and prostate cancer risk in the prostate, lung, colorectal, and ovarian cancer screening trial. *Cancer Causes Control* 2008;19:1267–76.
- Carstensen B, Witte DR, Friis S. Cancer occurrence in Danish diabetic patients: duration and insulin effects. *Diabetologia* 2012;55:948–58.
- 32. Rodriguez C, Patel AV, Mondul AM, et al. Diabetes and risk of prostate cancer in a prospective cohort of US men. *Am J Epidemiol* 2005;161:147–52.

- Tsilidis KK, Allen N, Travis R, et al. Diabetes mellitus and risk of prostate cancer in the European prospective investigation into cancer and nutrition. *Int J Cancer* 2015;136:372–81
- Xu H, Jiang HW, Ding GX, et al. Diabetes mellitus and prostate cancer risk of different grade or stage: a systematic review and meta-analysis. *Diabetes Res Clin Pract* 2013;99:241–49.
- Calton BA, Chang SC, Wright ME, et al. History of diabetes mellitus and subsequent prostate cancer risk in the NIH-AARP Diet and Health Study. *Cancer Cause Control* 2007;18:493–503.
- Sarma AV, Parsons JK, McVary K, et al. Diabetes and benign prostatic hyperplasia/lower urinary tract symptoms-what do we know?. J Urol 2009; 182:S32–S37.
- Parsons JK. Benign prostatic hyperplasia and male lower urinary tract symptoms: epidemiology and risk factors. *Curr Bladder Dysfunct Rep* 2010; 5:212–18.
- Barry MJ, Fowler FJ, Jr, O'Leary MP, et al. The American Urological Association symptom index for benign prostatic hyperplasia. The Measurement Committee of the American Urological Association. J Urol 1992;148:1549–57.
- Rohrmann S, Smit E, Giovannucci E, et al. Association between markers of the metabolic syndrome and lower urinary tract symptoms in the Third National Health and Nutrition Examination Survey (NHANES III). Int J Obes (Lond) 2005;29:310–16.
- Feng T, Sun X, Howard LE, et al. Metformin use and risk of prostate cancer: results from the REDUCE study. *Cancer Prev Res (Phila)* 2015;8: 1055–60.
- 41. Azoulay L, Dell'Aniello S, Gagnon B, et al. Metformin and the incidence of prostate cancer in

patients with type 2 diabetes. *Cancer Epidemiol Biomarkers Prev* 2011;20:337–44.

- Noto H, Goto A, Tsujimoto T, et al. Cancer risk in diabetic patients treated with metformin: a systematic review and meta-analysis. *PLoS One* 2012;7:e33411
- Franciosi M, Lucisano G, Lapice E, et al. Metformin therapy and risk of cancer in patients with type 2 diabetes: systematic review. PLoS One 2013;8:e71583
- Soranna D, Scotti L, Zambon BC, et al. Cancer risk associated with use of metformin and sulfonylurea in type 2 diabetes: a meta-analysis. Oncologist 2012;17:813–22.
- Rastmanesh R, Hejazi J, Marotta F, et al. Type 2 diabetes: a protective factor for prostate cancer? An overview of proposed mechanisms. *Clin Genitourin Cancer* 2014;12:143–8.
- Pierce BL, Ahsan H. Genetic susceptibility to type 2 diabetes is associated with reduced prostate cancer risk. *Hum Hered* 2010:69:193–201.
- Pierce BL. Why are diabetics at reduced risk for prostate cancer? A review of the epidemiologic evidence. Urol Oncol 2012;30:735–43.
- Carstensen B, Jorgensen ME, Friis S. The epidemiology of diabetes and cancer. *Curr Diab Rep* 2014;14:535
- 49. Ekstrom N, Miftaraj M, Svensson AM, et al. Glucose-lowering treatment and clinical results in 163 121 patients with type 2 diabetes: an observational study from the Swedish national diabetes register. *Diabetes Obes Metab* 2012;14: 717–26.
- Stocks T, Lukanova A, Rinaldi S, et al. Insulin resistance is inversely related to prostate cancer: a prospective study in Northern Sweden. *Int J Cancer* 2007; 120:2678–86.

Cancer Epidemiology