## Electrolysis

## **Tuning Redox Active Polyoxometalates for Efficient** Electron-Coupled Proton-Buffer-Mediated Water Splitting

Jie Lei,<sup>[a]</sup> Jun-Jie Yang,<sup>[a]</sup> Ting Liu,<sup>[a]</sup> Ru-Ming Yuan,<sup>[a]</sup> Ding-Rong Deng,<sup>[b]</sup> Ming-Sen Zheng,<sup>[a]</sup> Jia-Jia Chen,\*<sup>[a]</sup> Leroy Cronin,\*<sup>[a, c]</sup> and Quan-Feng Dong\*<sup>[a]</sup>

Abstract: We present strategies to tune the redox properties of polyoxometalate clusters to enhance the electroncoupled proton-buffer-mediated water splitting process, in which the evolution of hydrogen and oxygen can occur in different forms and is separated in time and space. By substituting the heteroatom template in the Keggin-type polyoxometalate cluster, H<sub>6</sub>ZnW<sub>12</sub>O<sub>40</sub>, it is possible to double the number of electrons and protonation in the redox reactions (from two to four). This increase can be achieved with better matching of the energy levels as indicated by the redox potentials, compared to the ones of well-studied H<sub>3</sub>PW<sub>12</sub>O<sub>40</sub> and H<sub>4</sub>SiW<sub>12</sub>O<sub>40</sub>. This means that H<sub>6</sub>ZnW<sub>12</sub>O<sub>40</sub> can act as a high-performance redox mediator in an electrolytic cell for the on-demand generation of hydrogen with a high decoupling efficiency of 95.5% and an electrochemical energy efficiency of 83.3%. Furthermore, the H<sub>6</sub>ZnW<sub>12</sub>O<sub>40</sub> cluster also exhibits an excellent cycling behaviour and redox reversibility with almost 100% H<sub>2</sub>mediated capacity retention during 200 cycles and a high coulombic efficiency > 92% each cycle at 30 mA cm<sup>-2</sup>.

Water splitting is a promising process that could provide a route to a clean and inexhaustible renewable energy, but significant issues remain for establishing scalable systems and

[a] J. Lei, J.-J. Yang, T. Liu, R.-M. Yuan, Prof. Dr. M.-S. Zheng, Prof. Dr. J.-J. Chen, Prof. Dr. L. Cronin, Prof. Dr. Q.-F. Dong State Key Laboratory for Physical Chemistry of Solid Surfaces Department of Chemistry, College of Chemistry and Chemical Engineering iChem (Collaborative Innovation Center of Chemistry for Energy Materials) Xiamen University, Xiamen, Fujian, 361005 (P. R. China) E-mail: jiajia.chen@xmu.edu.cn qfdong@xmu.edu.cn [b] D.-R. Dena College of Mechanical and Energy Engineering Jimei University, Xiamen, Fujian, 361005 (P. R. China) [c] Prof. Dr. L. Cronin School of Chemistry, University of Glasgow, Glasgow (UK) E-mail: lee.cronin@glasgow.ac.uk Supporting information and the ORCID identification number(s) for the author(s) of this article can be found under: https://doi.org/10.1002/chem.201903142. © 2019 The Authors. Published by Wiley-VCH Verlag GmbH & Co. KGaA. This is an open access article under the terms of the Creative Commons At-

tribution-NonCommercial-NoDerivs License, which permits use and distribution in any medium, provided the original work is properly cited, the use is non-commercial and no modifications or adaptations are made.

also coping with intermittent power.<sup>[1]</sup> In this regard proton exchange membrane electrolysis (PEME) is a prime candidate to achieve this transformation but gas crossover through the membrane is both a safety concern and affects the purity of  $H_{2}$ , as well as degrading the membrane.<sup>[2,3]</sup> Thus, it is highly important to develop new strategies to coordinate the intermittent renewable power sources that meet the requirements of H<sub>2</sub> large-scale production, transportation and storage simultaneously with safe and economic approaches.

Previously, we introduced the electron-coupled-protonbuffer (ECPB) to separate the process of water splitting in time and space.<sup>[4-7]</sup> In this way, the hydrogen evolution reaction (HER) is no longer coupled with the rate-limiting step of the oxygen evolution reaction (OER). Electric energy can be stored in a soluble H<sub>2</sub>-mediated redox couple, which can be chemically or electrochemically converted into gaseous H<sub>2</sub> on-demand. Such a system is ideal as a flexible and scalable option to mitigate the intermittent output of renewably generated energy. It will also prevent the crossover issue of O<sub>2</sub>/H<sub>2</sub> gas through the membrane. Similarly, Xia et al. decoupled the hydrogen and oxygen production system in a membrane-free electrolyser based on the reversible solid-state Ni(OH)<sub>2</sub> and polytriphenylamine redox mediator.<sup>[8,9]</sup> Integrated battery-electrolysers have also been constructed to decouple hydrogen production driven by the electrochemical energy storage system, such as an all-vanadium dual circuit redox flow battery or a nickel-iron battery.<sup>[10,11]</sup> Furthermore, such hydrogen-mediated redox species also show potential applications in high-purity H<sub>2</sub> storage and generation on demand. Hydrogen could be spontaneously evolved from the reduced-ECPB on a conventional HER-catalyst if its redox potential is more negative than the HER onset potential of the catalyst.<sup>[12, 13]</sup> By exploiting the overpotentials related to hydrogen evolution on carbon, an ECPB can be reduced past the point of the normal hydrogen electrode (NHE) without any H<sub>2</sub> evolution. Once the reduced ECPB encounters the HER catalyst, it can then be oxidized with concomitant high-purity H<sub>2</sub> release—that is, without any additional energy input.

Soluble redox mediators with the ability to buffer protons are the cornerstone of the promising applications described above, but the electron-storage capacity of the mediators considered hitherto are limited to only 1-2 electrons per molecule. Thus, there is a great need to develop new redox mediators that can store as many electrons per molecule as possible. Polyoxometalates (POMs) show tremendous promise in this regard, due to their ability to perform reversible multielectron

Chem. Eur. J. 2019, 25, 11432 - 11436

Wiley Online Library



A European Journal Communication

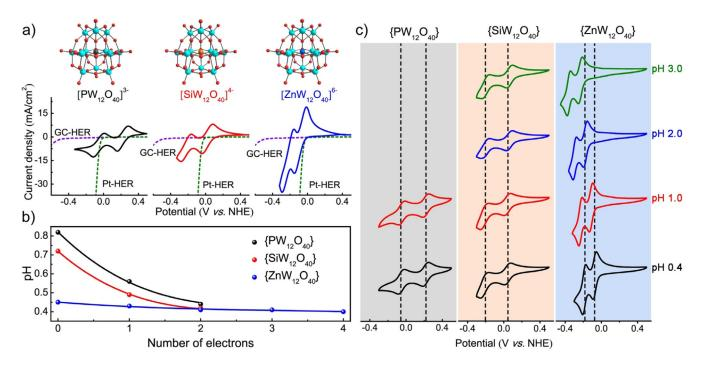
reactions with high structural stability in aqueous media.<sup>14]</sup> Despite many successful demonstrations of polyoxometalates in solid-state energy storage systems<sup>[15-21]</sup> and redox flow batteries,<sup>[22,23]</sup> it is still difficult to develop strategies to modify the POMs' structure to tune the number of reversible electrons in aqueous states, and thus to increase the volumetric capacities for the applications in ECPB water splitting and hydrogenmediated redox couples for aqueous energy storage. Moreover, the energetic inputs required for ECPB-based water splitting depends on the redox species' electrochemical potential. For example, silicotungstic acid, can undergo a 2-electron redox reaction, but only one of the two electrons can be decoupled to release H<sub>2</sub> spontaneously by exposure over Pt/C catalysts, leading to a low H<sub>2</sub> decoupling efficiency around 67% and an electrochemical energy efficiency of 79.3%.<sup>[7]</sup> Thus, it is important to increase the electron storage capacity and to modify the redox potential to improve energy efficiency in the overall water splitting.

Herein, we successfully illustrate the strategies to tune redox properties of Keggin-type tungsten POMs with different central heteroatoms. The number of reversible electrons with protonation could be doubled by changing the heteroatom from P<sup>5+</sup> or Si<sup>4+</sup> to Zn<sup>2+</sup>. The desired redox potentials of H<sub>6</sub>ZnW<sub>12</sub>O<sub>40</sub> enhance its ECPB performance for on-demand storage and generation of H<sub>2</sub> with a high decoupling efficiency of 95.5% and an electrochemical energy efficiency of 83.3%.

The molecular structure in this work is based on the typical Keggin-type heteropolyoxotungstates  $\{XW_{12}O_{40}\}$ . As shown in the CV results in Figure 1 a,  $\{XW_{12}O_{40}\}$  exhibits distinguished differences of redox chemistry by changing their central heteroatoms ( $X = P^{5+}$ , Si<sup>4+</sup>, and Zn<sup>2+</sup>) within the voltage range of HER

onset potentials between glassy carbon electrode and Pt electrode. This allows  $\{XW_{12}O_{40}\}$  to be reduced firstly on carbon without any competing H<sub>2</sub> evolution and then evolve H<sub>2</sub> spontaneously through simple exposure to Pt later. H<sub>3</sub>PW<sub>12</sub>O<sub>40</sub> undergoes two redox steps at the potentials +0.222 and -0.052 V vs. NHE. While the redox potentials of H<sub>4</sub>SiW<sub>12</sub>O<sub>40</sub> shift negatively to +0.019 and -0.212 V vs. NHE compared to those of H<sub>3</sub>PW<sub>12</sub>O<sub>40</sub>. These two separated redox peaks in both  $H_3PW_{12}O_{40}$  and  $H_4SiW_{12}O_{40}$  have been confirmed to be two one-electron redox processes.<sup>[24]</sup> Intriguingly, due to the prominent effect of ionic charge on the pristine anion clusters, the midpoint potential of the first redox wave shift negatively when the central heteroatom changes from  $\mathsf{P}^{5+}$  or  $\mathsf{Si}^{4+}$  to  $Zn^{2+}$ . H<sub>6</sub>ZnW<sub>12</sub>O<sub>40</sub> (prepared by following the modified literature method,<sup>[25]</sup> see the Supporting Information, Section SI-2 and Figures S1 and S2) exhibits the redox potentials of -0.078 and -0.198 V vs. NHE under the same conditions. This results are consistent with previous studies of the energy levels.<sup>[26-30]</sup> Moreover, the number of electrons stored by  $H_6ZnW_{12}O_{40}$  at each redox potential was increased to 2, respectively.

Changing the heteroatom type inside the  $\{XW_{12}O_{40}\}$  also leads to a significant difference in ability of the cluster to buffer under reducing conditions. Bulk electrolysis in an airtight H-cell was performed to electrochemically reduce  $\{XW_{12}O_{40}\}$  with different equivalents of electrons per cluster (see the details in the Supporting Information, Section SI-5). As shown in Figure 1 b, a continuous decrease of pH could be observed when 100 mm H<sub>3</sub>PW<sub>12</sub>O<sub>40</sub> and H<sub>4</sub>SiW<sub>12</sub>O<sub>40</sub> solution are reduced to two electrons per cluster, while 100 mm H<sub>6</sub>ZnW<sub>12</sub>O<sub>40</sub> solution has a negligible pH change up to four electron reductions per cluster. This can be ascribed to the en-



**Figure 1.** a) Crystal structure of  $\{XW_{12}O_{40}\}$  (phosphorous, grey; silicon, orange; zinc, blue; tungsten, cerulean; oxygen, red) and the corresponding cyclic voltammograms (CVs) of 100 mM H<sub>n</sub>XW<sub>12</sub>O<sub>40</sub> (X = P<sup>5+</sup>, Si<sup>4+</sup>, and Zn<sup>2+</sup>) solution on glassy carbon electrode at a scan rate of 50 mV s<sup>-1</sup>. b) pH changing during the reduction process of 100 mM H<sub>n</sub>XW<sub>12</sub>O<sub>40</sub> (X = P<sup>5+</sup>, Si<sup>4+</sup>, and Zn<sup>2+</sup>) solution. c) CVs of a 1 mM H<sub>n</sub>XW<sub>12</sub>O<sub>40</sub> (X = P<sup>5+</sup>, Si<sup>4+</sup>, and Zn<sup>2+</sup>) under different pH buffer solutions at a scan rate of 50 mV s<sup>-1</sup>. For more details, see the Supporting Information, Sections SI-3, SI-4, and SI-5.

Chem. Eur. J. 2019, 25, 11432 - 11436

www.chemeurj.org

11433 © 2019 The Authors. Published by Wiley-VCH Verlag GmbH & Co. KGaA, Weinheim



hanced protonation ability of {ZnW<sub>12</sub>O<sub>40</sub>} that accompany reduction in acid solution, keeping the overall ionic charge of the reduced Keggin {XW<sub>12</sub>O<sub>40</sub>} cluster constant at -6.<sup>[31-33]</sup> This is also confirmed by the CV investigation under different pH values. As shown in Figure 1 c, the redox potential of H<sub>6</sub>ZnW<sub>12</sub>O<sub>40</sub> has a dependence on the pH of the solution, which means that protons are involved in the electrochemical redox reaction of H<sub>6</sub>ZnW<sub>12</sub>O<sub>40</sub> according to the Nernst equation. However, the redox potential of H<sub>3</sub>PW<sub>12</sub>O<sub>40</sub> and H<sub>4</sub>SiW<sub>12</sub>O<sub>40</sub> has no dependence on pH. The CVs of H<sub>3</sub>PW<sub>12</sub>O<sub>40</sub> at pH 2.0 and 3.0 cannot be obtained because of its instability in the solution with pH > 1.5.<sup>[32]</sup>

Four-electron redox reactions of  $H_6ZnW_{12}O_{40}$  were further proved by passing charge equivalents to different numbers of electrons per cluster at a current density of 5 mA cm<sup>-2</sup> and measuring the coulombic efficiency between the reduction and reoxidation process. As shown in Figure 2, the coulombic

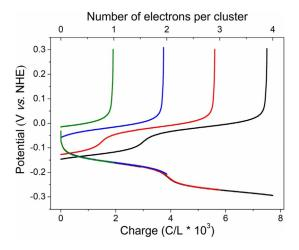
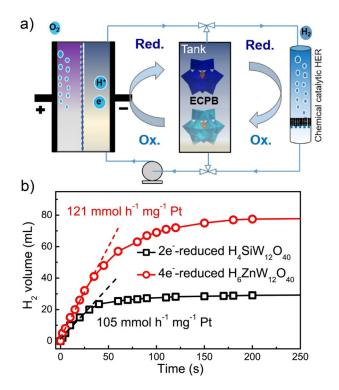


Figure 2. Reduction and reoxidation of a 20 mM  $H_6ZnW_{12}O_{40}$  solution with a constant current density of 5 mA cm $^{-2}$  with different equivalents of electrons per cluster.

efficiency remains above 94% even up to a reduction level of four electrons per cluster molecule. But more than four electrons, reduction of H<sub>6</sub>ZnW<sub>12</sub>O<sub>40</sub> produces a brown solution, which indicates that some irreversible reactions have occurred (Figure S5, Supporting Information). XPS of the W in the {ZnW<sub>12</sub>O<sub>40</sub>} cluster under the various reduced states are displayed in Figure S6 (see more details of sample preparation in the Supportin Information, Section SI-7). The peaks at 34.1 and 36.28 eV are assigned to  $W^{V}$   $4f_{7/2}$  and  $W^{V}$   $4f_{5/2},$  whereas the peaks in 35.39 and 37.57 eV belong to  $W^{VI}$   $4f_{7/2}$  and  $W^{VI}$   $4f_{5/2}.^{^{[34]}}$ The content of  $W^{V}$  increases obviously with the number of reduction electrons, while the peaks of Zn  $2p_{\rm 3/2}$  and Zn  $2p_{\rm 1/2}$  at 1021.82 and 1044.88 eV, respectively remain unchanged (Supporting Information, Figure S7), indicating that the negative charges are mainly localized around tungsten sites. Thus, taken all together, H<sub>6</sub>ZnW<sub>12</sub>O<sub>40</sub> could exhibit a four-electron redox reaction with accompanying protons and the detailed electrochemical reactions that can occur are presented in the Supporting Information (Section SI-6). Moreover, the modulated redox potentials make it suitable as an ECPB for high-performance water splitting.

Regarding the hypothesis of application for on-demand  $H_2$  storage and generation, the spontaneous  $H_2$  evolution experiments were carried out to test the hydrogen-mediated capacity of  $H_6ZnW_{12}O_{40}$ . The schematic of this ECPB-mediated watersplitting system was illustrated in Figure 3 a. At the anode,  $H_2O$ 



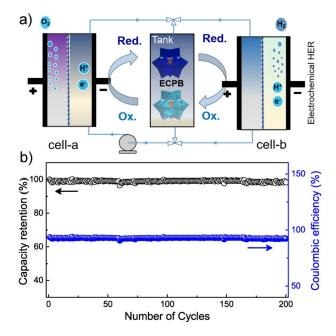
**Figure 3.** a) Schematic of the ECPB-mediated water-splitting system and the spontaneous hydrogen evolution system. b) Spontaneous H<sub>2</sub> evolution from a 20 mL sample of 100 mM 4 e<sup>-</sup>-reduced H<sub>6</sub>ZnW<sub>12</sub>O<sub>40</sub> or 2 e<sup>-</sup>-reduced H<sub>4</sub>SiW<sub>12</sub>O<sub>40</sub> over 5 mg 20% Pt/C.

is split into O<sub>2</sub>, protons, and electrons, whereas the mediator is reversibly reduced and protonated at the cathode in preference to direct production of H<sub>2</sub>. In other words, the electrons were stored in the H<sub>6</sub>ZnW<sub>12</sub>O<sub>40</sub> by means of electron-coupled protons rather than direct H<sub>2</sub> evolution at the cathode. The reduced ECPB is then transferred to a separate chamber for  $\rm H_{2}$ evolution over a suitable catalyst. According to their CVs in Figure 1a, H<sub>6</sub>ZnW<sub>12</sub>O<sub>40</sub> will be reduced by four electrons and then couple with four protons at the constant potential of -0.36 V vs. NHE. Silicotungstic acid was used as the control experiment. The theoretical H<sub>2</sub> volume stored in the 2 e<sup>-</sup>-reduced  $H_4SiW_{12}O_{40}\ \text{or}\ 4\ \text{e}^-\text{reduced}\ H_6ZnW_{12}O_{40}\ \text{solution}\ \text{could}\ \text{be}\ \text{cal-}$ culated to 44.8 and 89.6 mL by the charge passed in the firststep electroreduction process (the calculated equation is given in the Supporting Information, Section SI-9). As shown in Figure 3 b, about 30 mL  $H_2$ , 67 % of the theoretical  $H_2$  volume, can be collected by physically mixing the  $2 e^{-}$ -reduced  $H_4SiW_{12}O_{40}$ solution with 5 mg 20% Pt/C, which is consistent with previous reported result.<sup>[7]</sup> The incomplete release of hydrogen stored is caused by the first redox potential of H<sub>4</sub>SiW<sub>12</sub>O<sub>40</sub> being more



positive than the HER onset potential of Pt/C catalyst (Figure 1a). Nevertheless, 95.5% of the theoretical H<sub>2</sub> volume stored could be released in the H<sub>6</sub>ZnW<sub>12</sub>O<sub>40</sub>-mediated system (see movie S1) and the H<sub>2</sub> initial decoupling rate could reach a value of 121 mmol h<sup>-1</sup> mg<sup>-1</sup> Pt, which is much higher than that of the 2 e<sup>-</sup>-reduced H<sub>4</sub>SiW<sub>12</sub>O<sub>40</sub>. The filtered H<sub>6</sub>ZnW<sub>12</sub>O<sub>40</sub> solution after hydrogen release shows the same UV/Vis spectrum as the initial solution (Supporting Information, Figure S9), which indicates the structural stability of the H<sub>6</sub>ZnW<sub>12</sub>O<sub>40</sub> mediator. Moreover, the H<sub>6</sub>ZnW<sub>12</sub>O<sub>40</sub>-mediated system has a higher electrochemical energy efficiency of 83.3% than the H<sub>4</sub>SiW<sub>12</sub>O<sub>40</sub>-mediated system due to its modulated redox potentials and redox electron number (for the detailed calculation process see the Supporting Information, Section SI-8).

Another potential application of this ECPB in the production of  $H_2$  and  $O_2$  at separated time and space were evaluated by the flow cells system (Figure 4a). In this system, water is oxi-



**Figure 4.** a) Schematic of the flow cells system for long-term separated time and space water electrolysis. b) Long-term electrochemical reduction and reoxidation cycling of a 20 mm  $H_6ZnW_{12}O_{40}$  solution at a current density of 30 mA cm<sup>-2</sup> under Ar atmosphere.

dized to produce  $O_2$  on the anode in cell-a with an iridium oxide catalyst. The concomitant electrons and protons would be applied to reduce and protonate the  $H_6ZnW_{12}O_{40}$  solution on a carbon cathode (12.96 cm<sup>2</sup> of geometric area) in cell-a. Once a full 4-electron reduction per  $H_6ZnW_{12}O_{40}$  cluster has been reached by passing corresponding amount of charge, the 4 e<sup>-</sup>-reduced  $H_6ZnW_{12}O_{40}$  solution would be then pumped to a carbon anode in cell-b to be reoxidized electrochemically and  $H_2$  is produced on the cathode in cell-b with a Pt/C catalyst at the same time. The charge passed in the reoxidation process is denoted as practical ECPB storage capacity and the coulombic efficiency could be gauged by comparing it with the charge initially used to reduce  $H_6ZnW_{12}O_{40}$  solution. As a result,  $H_6ZnW_{12}O_{40}$  exhibits excellent ECPB cycling behaviors and redox reversibility. Under a constant electrolysis current density of 30 mA cm<sup>-2</sup>, it delivers an almost 100%  $H_2$ -mediated capacity retention during 200 cycles with a high coulombic efficiency >92% each cycle (Figure 4b).

In summary, this work shows the strategies to tune the properties of H<sub>2</sub>-mediated redox couples by the adjustment of Keggin-type tungsten polyoxometalates' molecular structure with different heteroatoms. When the central heteroatom changes from  $P^{5+}$  or  $Si^{4+}$  to  $Zn^{2+}$ ,  $H_6ZnW_{12}O_{40}$  exhibits an increased number of reversible electrons with enhanced protonation ability and more favorable redox potentials. As an ECPB for H<sub>2</sub> storage and generation, it also delivers a high decoupling efficiency of 95.5% and an electrochemical energy efficiency of 83.3% for on-demand catalytic H<sub>2</sub> evolution and an excellent long-term time and space separated, water electrolysis. This work illustrates how to optimize practical application issues by using fundamental approaches, and we believe this will lead to new flexible and safe H<sub>2</sub> production, storage and transportation systems to mitigate the challenges inherent in present renewable energy systems.

## Acknowledgements

We greatfully acknowledge the financial support from the National 973 Program (2015CB251102), the Key Project of NSFC (U1805254, 21673196, 21621091, 21703186), and the Fundamental Research Funds for the Central Universities (20720150042, 20720170101, 20720190035). Dr. JiaJia Chen also thanks the support from Nanqiang Young Top-notch Talent Fellowship in Xiamen University.

## **Conflict of interest**

The authors declare no conflict of interest.

**Keywords:** electron-coupled proton buffer  $\cdot$  H<sub>2</sub> storage and transportation  $\cdot$  polyoxometalates  $\cdot$  water splitting

- [1] J.-S. Lee, C. Lee, J.-Y. Lee, J. Ryu, W.-H. Ryu, ACS Catal. 2018, 8, 7213– 7221.
- [2] H. Ito, N. Miyazaki, M. Ishida. A. Nakano, Int. J. Hydrogen Energy 2016, 41, 20439–20446.
- [3] M. Schalenbach, M. Carmo, D. L. Fritz, J. Mergel, D. Stolten, Int. J. Hydrogen Energy 2013, 38, 14921–14933.
- [4] M. D. Symes, L. Cronin, Nat. Chem. 2013, 5, 403-409.
- [5] B. Rausch, M. D. Symes, L. Cronin, J. Am. Chem. Soc. 2013, 135, 13656– 13659.
- [6] L. G. Bloor, R. Solarska, K. Bienkowski, P. J. Kulesza, J. Augustynski, M. D. Symes, L. Cronin, J. Am. Chem. Soc. 2016, 138, 6707–6710.
- [7] B. Rausch, M. D. Symes, G. Chisholm, L. Cronin, Science 2014, 345, 1326–1330.
- [8] L. Chen, X. Dong, Y. Wang, Y. Xia, Nat. Commun. 2016, 7, 11741.
- [9] Y. Ma, X. Dong, Y. Wang, Y. Xia, Angew. Chem. Int. Ed. 2018, 57, 2904– 2908; Angew. Chem. 2018, 130, 2954–2958.
- [10] P. Peljo, H. Vrubel, V. Amstutz, J. Pandard, J. Morgado, A. Santasalo-Aarnio, D. Lloyd, F. Gumy, C. R. Dennison, K. E. Toghill, H. H. Girault, *Green Chem.* 2016, 18, 1785–1797.

11435 © 2019 The Authors. Published by Wiley-VCH Verlag GmbH & Co. KGaA, Weinheim





- [11] F. M. Mulder, B. M. H. Weninger, J. Middelkoop, F. G. B. Ooms, H. Schreuders, Energy Environ. Sci. 2017, 10, 756–764.
- [12] V. Amstutz, K. E. Toghill, F. Powlesland, H. Vrubel, C. Comninellis, X. Hu, H. H. Girault, *Energy Environ. Sci.* 2014, 7, 2350-2358.
- [13] J. J. Chen, M. D. Symes, L. Cronin, Nat. Chem. 2018, 10, 1042-1047.
- [14] H. N. Miras, J. Yan, D. L. Long, L. Cronin, Chem. Soc. Rev. 2012, 41, 7403 7430.
- [15] H. Wang, S. Hamanaka, Y. Nishimoto, S. Irle, T. Yokoyama, H. Yoshikawa, K. Awaga, J. Am. Chem. Soc. 2012, 134, 4918–4924.
- [16] J. Hu, Y. Ji, W. Chen, C. Streb, Y.-F. Song, Energy Environ. Sci. 2016, 9, 1095-1101.
- [17] J. J. Chen, M. D. Symes, S. C. Fan, M. S. Zheng, H. N. Miras, Q. F. Dong, L. Cronin, Adv. Mater. 2015, 27, 4649–4654.
- [18] J. Liu, Z. Chen, S. Chen, B. Zhang, J. Wang, H. Wang, B. Tian, M. Chen, X. Fan, Y. Huang, T. C. Sum, J. Lin, Z. X. Shen, ACS Nano 2017, 11, 6911–6920.
- [19] S. Hartung, N. Bucher, H.-Y. Chen, R. Al-Oweini, S. Sreejith, P. Borah, Z. Yanli, U. Kortz, U. Stimming, H. E. Hoster, M. Srinivasan, J. Power Sources 2015, 288, 270–277.
- [20] J. C. Ye, J. J. Chen, R. M. Yuan, D. R. Deng, M. S. Zheng, L. Cronin, Q. F. Dong, J. Am. Chem. Soc. 2018, 140, 3134–3138.
- [21] J.-S. Lee, C. Lee, J.-Y. Lee, J. Ryu, W.-H. Ryu, ACS Catal. 2018.
- [22] Y. Liu, S. Lu, H. Wang, C. Yang, X. Su, Y. Xiang, Adv. Energy Mater. 2016, 6, 1601224.

- [23] J. Friedl, M. V. Holland-Cunz, F. Cording, F. L. Pfanschilling, C. Wills, W. McFarlane, B. Schricker, R. Fleck, H. Wolfschmidt, U. Stimming, *Energy Environ. Sci.* 2018, *11*, 3010–3018.
- [24] B. Keita, L. Nadjo, J. Electroanal. Chem. 1987, 227, 77-98.
- [25] D. H. Brown, J. A. Mair, J. Chem. Soc. 1958, 2597-2599.
- [26] I. L.-M. Mbomekallé, X. López, J. M. Poblet, F. Sécheresse, B. Keita, L. Nadjo, *Inorg. Chem.* 2010, 49, 7001–7006.
- [27] K. Nakajima, K. Eda, S. Himeno, Inorg. Chem. 2010, 49, 5212-5215.
- [28] K. Eda, T. Osakai, Inorg. Chem. 2015, 54, 2793-2801.
- [29] J. H. Choi, T. H. Kang, J. H. Song, Y. Bang, I. K. Song, Catal. Commun. 2014, 43, 155–158.
- [30] K. Maeda, H. Katano, T. Osakai, S. Himeno, A. Saito, J. Electroanal. Chem. 1995, 389, 167–173.
- [31] M. T. Pope, G. M. Varga, Inorg. Chem. **1966**, 5, 1249–1254.
- [32] M. T. Pope, E. Papaconstantinou, Inorg. Chem. 1967, 6, 1147-1152.
- [33] E. Papaconstantinou, M. T. Pope, Inorg. Chem. 1967, 6, 1152–1155.
- [34] S. Y. Jing, J. J. Lu, G. T. Yu, S. B. Yin, L. Luo, Z. S. Zhang, Y. F. Ma, W. Chen, P. K. Shen, Adv. Mater. 2018, 30, 1705979.

Manuscript received: July 9, 2019 Accepted manuscript online: July 16, 2019 Version of record online: August 8, 2019