RESEARCH ARTICLE

BMC Cancer

Open Access

5α-reductase inhibitors impact prognosis of urothelial carcinoma



Chien-Sheng Wang¹, Ching-Chia Li^{1,2}, Yung-Shun Juan^{1,2,3}, Wen-Jeng Wu^{1,2,4} and Hsiang-Ying Lee^{1,2,3,5*}

Abstract

Background: 5α-reductase inhibitors (5-ARIs) inhibit the pathway of converting the testosterone to dihydrotestosterone and are widely used in benign prostatic hyperplasia patients. Since androgen receptor activation may play a role in urothelial tumorigenesis, we conducted this retrospective cohort study to determine whether 5α-reductase inhibitors (5-ARIs) administration is associated with bladder cancer mortality, bladder cancer recurrence and upper tract urothelial carcinoma mortality, using the Taiwan National Health Insurance database.

Methods: The data of this retrospective cohort study were sourced from the Longitudinal Health Insurance Database of Taiwan, compiled by the Taiwan National Health Insurance database from 1996 to 2010. It consists of 18,530 men with bladder cancer, of whom 474 were 5-ARIs recipients and 4384 men with upper tract urothelial carcinoma, of whom 109 were 5-ARIs recipients. Propensity Score Matching on the age and geographic data was done at the ratio of 1:10. We analyzed the odds ratios (OR) and 95% confidence interval (CI) of the risk of bladder cancer death, bladder cancer recurrence rate and upper tract urothelial carcinoma related death by the 5-ARIs administration.

Results: Those who received 5-ARIs showed a lower risk of bladder cancer related death compared to nonusers in multivariable adjusted analysis (OR 0.835, 95% CI 0.71–0.98). However, there was no significant difference in the bladder cancer recurrence rate (OR 0.956, 95% CI 0.82–1.11) and upper tract urothelial carcinoma related mortality in multivariable adjusted analysis (OR 0.814, 95% CI 0.6–1.1).

Conclusions: Patients who receive 5-ARIs have lower bladder cancer related mortality compared to those who don't. 5-ARIs may prove to be a viable strategy to improve bladder cancer outcomes.

Keywords: 5α-reductase inhibitors (5-ARIs), Bladder cancer, Upper tract urothelial carcinoma, Androgen receptor (AR), Finasteride, Dutasteride

Background

Bladder cancer is the ninth most common cancer type in the world [1]. Most of the bladder cancers are superficial and can be treated with transurethral resection of bladder tumor (TURBT) often combined with intravesical

BMC

instillation of hemotherapeutic agents or bacillus Calmette–Guérin (BCG). Approximately 25% of bladder cancer infiltrates the muscle layer of the bladder wall and in these cases, radical cystectomy combined with chemotherapy are often needed [2]. Although the 5 years survival rate of non-muscle invasive bladder cancer (NMIBC) is more than 88%, up to 70% of NMIBC recur after initial treatment and 10–20% may progress into muscle-invasive bladder cancer [3]. The high recurrence rate and the need for lifelong surveillance make it a considerable burden on public health insurance.

© The Author(s). 2020 **Open Access** This article is licensed under a Creative Commons Attribution 4.0 International License, which permits use, sharing, adaptation, distribution and reproduction in any medium or format, as long as you give appropriate credit to the original author(s) and the source, provide a link to the Creative Commons licence, and indicate if changes were made. The images or other third party material in this article are included in the article's Creative Commons licence, unless indicated otherwise in a credit line to the material. If material is not included in the article's Creative Commons licence and your intended use is not permitted by statutory regulation or exceeds the permitted use, you will need to obtain permission directly from the copyright holder. To view a copy of this licence, visit http://creativecommons.org/licenses/by/4.0/. The Creative Commons Public Domain Dedication waiver (http://creativecommons.org/publicdomain/zero/1.0/) applies to the data made available in this article, unless otherwise stated in a credit line to the data.

^{*} Correspondence: ashum1009@hotmail.com

¹Department of Urology, Kaohsiung Medical University Hospital, Kaohsiung, Taiwan

²Department of Urology, School of Medicine, College of Medicine, Kaohsiung Medical University, No.100, Shiquan 1st Rd., Sanmin Dist, Kaohsiung City 807, Taiwan

Full list of author information is available at the end of the article

Unlike bladder cancer, upper urinary tract carcinoma (UTUC), including renal pelvis and ureter diseases, are uncommon and account for only 5-10% of urothelial carcinoma (UC) in Western countries [4] but account for 10-25% of all UC in Taiwan. The standard therapy for UTUC is Nephroureterectomy with bladder cuff excision (radical nephroureterectomy). Patients with high-stage disease often have poor prognosis. The 5-year survival rate is < 50\% for tumor (T) stage T2/3 and < 10\% for patients with T4 UTUC [5].

The major risk factors for bladder cancer include exposure to cigarette and industrial chemicals, which could explain why bladder cancer is more common in men than in women. However, a previous study has shown that gender remained a significant risk factor with exposure to smoking and industrial chemicals as control variables [6].

An animal model conducted by Okajima et al. has proposed that androgen receptor (AR) signals may be related to bladder cancer development. They discovered that by blocking the androgen pathway with androgen deprivation therapy may reduce the risk of bladder cancer [7]. Izumi et al. has reported that androgen deprivation therapy (ADT) may have a inhibitory effect on the intravesical recurrence of bladder cancer [8]. As a result, androgen receptor activation may play a role in urothelial tumorigenesis and progression, which makes androgen receptor inactivation a potentially viable urothelial cancer treatment [9].

The enzyme 5 α -reductase, which is mainly expressed in the prostate, converts the testosterone to dihydrotestosterone, the main activator of androgen signaling. 5α reductase inhibitors (5-ARIs) such as Finasteride and Dutasteride inhibit the pathway and therefore are widely used in benign prostatic hyperplasia patients. Since androgen receptor activation may play a role in urothelial tumorigenesis, we can presume that 5-ARIs would be beneficial to patients with bladder cancer. The Prostate, Lung, Colon, and Ovarian (PLCO) trial, a large population-based randomized trial designed and sponsored by the National Cancer Institute (NCI), has shown that patients who received the finasteride or dutasteride may have a reduced incidence of bladder cancer compared to nonusers [10]. Similarly, a few studies have also described how 5-ARIs may affect the bladder cancer prognosis [11–13]. However, by comparing groups between placebo, doxazosin, finasteride, or combination of both treatments, Niranjan et al. discovered a controversial finding that there was no observable relationship between finasteride and bladder cancer incidence [14].

In this study, we performed a population based retrospective cohort study to determine whether 5-ARIs usage affects bladder cancer incidence and recurrence, using the Taiwan National Health Insurance (NHI) database. We've also compared the effect on Upper Tract Urothelial Carcinoma and presumed that the prognosis would be better among men who received 5-ARIs compared to nonusers.

Methods

Study design and data source

This study was approved by our institutional review board (KMUHIRB-EXEMPT(I)-20180044) in Kaohsiung Medical University Chung-Ho Memorial Hospital, Taiwan. Our data were collected from the Longitudinal Health Insurance Database of Taiwan, during the time period of 1998 to 2010. The Longitudinal Health Insurance Database of Taiwan contains diagnoses and procedures recorded at hospital contacts at Taiwan health care units. Since 98% of all patients are covered by our insurance system, the database was presumed to include most of the outpatients and admission medical records in Taiwan. Because 5-ARIs are available only by prescription in Taiwan, they are comprehensively recorded by the database. This study was supervised by the review board of Kaohsiung Medical University Hospital, Kaohsiung, Taiwan.

Study population

This is a retrospective design study. Patients with cancer are defined as (1) male patients (2) aged over 18 years old (3) assigned by urologists (4) the ICD-9-CM (The International Classification of Diseases, Ninth Revision, Clinical Modification) diagnostic code 189 for bladder cancer and ICD-9-CM diagnostic code 188 for Upper tract urothelial carcinoma. Patients younger than 18 years old, cases with incomplete demographic data, female patients, and those who were ever diagnosed of other cancer before index time were excluded. Available data included date of cancer diagnosis, primary and secondary treatment (surgery vs other), and the date and cause of death. Information on medication exposure to 5-ARIs was also obtained from the Longitudinal Health Insurance Database of Taiwan under the Anatomical Therapeutic Chemical code G04CB01. Those who have exposure dose equal to and greater than 28 defined daily dose (DDD) were included. Surgical procedures were identified by procedure codes 78008C for transurethral resection of the bladder tumor; 78010C for partial cystectomy; 78011B, 78039B, 78040B, 78012B, 78013B, 78014B, 78041B, 78042B, 78043B, 78044B, 78045B, 78046B for Radical cystectomy. Propensity Score Matching on the age and geographic data was applied at the ratio of 1:10. The comorbidities were defined by ICD-9 diagnostic codes, including diabetes mellitus (ICD-9 diagnostic codes 250), hypertension (401-405), chronic kidney disease (585), and hyperlipidemia (272.0-272.4).

Statistical analysis

x2 or Fisher's exact test were used to assess the differences between categorical parameters. We used propensity score matching to reduce the bias of confounding variables. We analyzed the odds ratios (OR) and 95% confidence interval (CI) of the risk of bladder cancer death, recurrence rate, and upper tract urothelial carcinoma death among the use of 5-ARIs using Cox regression adjusted for age, and comorbidities including diabetes mellitus, hypertension, chronic kidney disease and hyperlipidemia. Follow up continued until death, emigration or the common closing date of December 31, 2010, whichever came first. All reported ORs in this article are multivariable adjusted, unless otherwise stated. Statistical significance was set at P < 0.05. SPSS 20.0 (SPSS Inc., Chicago, IL) was used for all statistical analyses.

Results

Among the study population of 18,530 men with bladder cancer, 474 were 5-ARIs recipients. Propensity Score Matching on the age and geographic data was applied at the ratio of 1:10 (Table 1). The number of deaths caused by bladder cancer in the 5-ARIs group was 163 (34.39%), and 1873 (39.51%) in the control group. 185 (44.90%) participants in the 5-ARIs group experienced tumor recurrence, in contrast with the 1851 (44.93%) in the control group.

| Table 1 Basic characteristics between 5-ARIs User and | |
|--|--|
| comparison groups with Bladder Cancer ($n = 5214$) | |

| Toup. | | | | | | | |
|----------|----|-----------|-------|-----|----------|--------|--|
| Compared | to | nonusers, | those | who | received | 5-ARIs | |
| | | . 1 | 1 | 1 | | 1 | |

showed a lower risk of bladder cancer death in multivariable adjusted analysis (OR 0.835, 95% CI 0.71-0.98, Table 3 & Fig. 1). However, there was no significant difference between men who received 5-ARIs and nonusers in bladder cancer recurrence rate (OR 0.956, 95% CI 0.82-1.11, Table 4 & Fig. 2). As for the upper tract urothelial carcinoma group, there was no significant difference between men who received 5-ARIs and nonusers in mortality rate in multivariable adjusted analysis (OR 0.814, 95% CI 0.6-1.1, Table 3 & Fig. 3).

Among the study population of 4384 men with upper

tract urothelial carcinoma, 109 were 5-ARIs recipients. Propensity Score Matching was applied to the age and

geographic data at the ratio of 1:10 (Table 2). The num-

ber of deaths caused by bladder cancer was 47 (43.12%)

in the 5-ARIs group and 525 (48.17%) in the control

Discussion

group.

Our report is to clarify the association between 5-ARIs and the survival of bladder cancer and upper tract urothelial carcinoma. The mortality rate related to the bladder cancer in the 5-ARIs group (34.39%) was significantly lower compared to the control group (39.51%). (Fig. 1) The data from this study were collected from nationwide databases which provided large case number and accurate information on cancer diagnosis, drug

| comparison groups with Bladder Cancer ($n = 5214$) | | | | | | |
|--|-----------------------|---------------------|---------|--|--|--|
| | 5-ARIs User, n (%) | None User, n (%) | P-value | | | |
| Case No. | 474 | 4740 | | | | |
| Variables | | | | | | |
| Age (Mean ± SD) | 76.47 (±7.90) | 76.60 (±8.51) | 0.733 | | | |
| Age category (n, %) | | | | | | |
| < 65 | 42 (8.86) | 466 (9.83) | | | | |
| 65–74 | 153 (32.28) | 1387 (29.26) | | | | |
| > 75 | 279 (58.86) | 2887 (60.91) | | | | |
| CCI score (Mean \pm SD) | 4.23 (±2.18) | 4.22 (±2.22) | 0.959 | | | |
| CCI score category | | | | | | |
| 0~3 | 220 (46.41) | 2203 (46.48) | | | | |
| 4~7 | 202 (42.62) | 2037 (42.97) | | | | |
| 8+ | 52 (10.97) | 500 (10.55) | | | | |
| Comorbidity | | | | | | |
| Hypertension | 258 (54.43) | 2546 (53.71) | 0.765 | | | |
| Hyperlipidemia | 88 (18.57) | 842 (17.76) | 0.664 | | | |
| Diabetes mellitus | 114 (24.05) | 1121 (23.65) | 0.845 | | | |
| Chronic Kidney Disease | 36 (7.59) | 378 (7.97) | 0.771 | | | |

CCI Charlson Comorbidity Index

 Table 2 Basic characteristics between 5-ARIs User and comparison
groups with Upper Tract Urothelial Carcinoma (n = 1199)

| | 5-ARIs User, n (%) | None User, n (%) | P-value | |
|---------------------------|-----------------------|---------------------|---------|--|
| Case No. | 109 | 1090 | | |
| Variables | | | | |
| Age (Mean ± SD) | 75.42 (±7.56) | 75.75 (±7.62) | 0.668 | |
| Age category (n, %) | | | | |
| < 65 | 5 (4.59) | 87 (7.98) | | |
| 65–74 | 44 (40.37) | 366 (33.58) | | |
| > 75 | 60 (55.05) | 637 (58.44) | | |
| CCI score (Mean \pm SD) | 4.84 (±2.55) | 4.68 (±2.40) | 0.501 | |
| CCI score category | | | | |
| 0~3 | 38 (34.86) | 390 (35.78) | | |
| 4~7 | 55 (50.46) | 547 (50.18) | | |
| 8+ | 16 (14.68) | 153 (14.04) | | |
| Comorbidity | | | | |
| Hypertension | 57 (52.29) | 553 (50.73) | 0.756 | |
| Hyperlipidemia | 24 (22.02) | 227 (20.83) | 0.770 | |
| Diabetes mellitus | 31 (28.44) | 292 (26.79) | 0.711 | |
| Chronic Kidney Disease | 17 (15.60) | 169 (15.50) | 0.980 | |

CCI Charlson Comorbidity Index

| Characteristics | Crude | | | Adjusted | | | |
|-----------------|-------|----------|---------|----------|-----------|-----------------|--|
| | OR | 95%Cl | P-value | OR | 95%Cl | <i>P</i> -value | |
| 5-ARIs | | | | | | | |
| Bladder Cancer | 0.826 | 0.7–0.97 | 0.018 | 0.835 | 0.71–0.98 | 0.019 | |
| UTUC | 0.817 | 0.61-1.1 | 0.179 | 0.814 | 0.6-1.1 | 0.182 | |

Table 3 Conditional logistic regression measured odds ratio and 95% confidence intervals of mortality rate

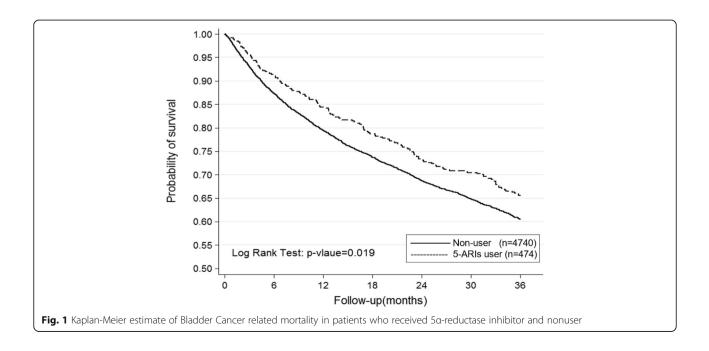
5-ARIs 5a-reductase inhibitors, UTUC Upper Tract Urothelial Carcinoma, OR odds ratio, CI confidence interval, Adjusted OR Adjusted for age and comorbidities

purchases and cancer related deaths. The exact drug use history enabled us to evaluate the relationship between medication use and cancer related death.

5-ARIs are widely used in patient with benign prostate hyperplasia since it can reduce prostate volume and improve urinary outflow obstruction. But they can also lower the serum prostate-specific antigen (PSA) value by approximately 50%, which may lead to a delay in the diagnosis of prostate cancer [15]. Some animal studies confirmed that 5a-reductase is also expressed in urothelial cancer cells and dihydrotestosterone may affect the growth of those cells [7–9]. As a result, 5-ARIs may be beneficial to patients with urothelial cell cancer.

As shown in our study, men using 5-ARIs have lower bladder cancer mortality rate compared to nonusers. Researches regarding the molecular mechanisms of bladder cancer carcinogenesis has outlined the potential role the androgen receptor (AR) plays [16]. The exact mechanism remains unclear, but some studies have suggested that AR signaling is associated with deoxyribonucleic acid (DNA) breaks, chromosomal rearrangements, and the suppression of the Uridine 5'-diphospho-glucuronosyltransferase, which play a role in carcinogens elimination [17, 18]. Studies involved mouse models have demonstrated that androgen deprivation therapy seems to decrease the incidence of tumorigenesis [19]. Ding et al. has also suggested that the activation of androgen receptor (AR) may promote bladder cancer cell proliferation and migration [20]. Therefore, using these findings to prevent bladder cancer seems promising.

Finasteride, a 5-ARIs widely used for benign prostate hyperplasia, was proposed to be associated with a decreased risk of developing bladder cancer (hazard ratio: 0.634; 95% confidence interval, 0.493–0.816; p = 0.0004), controlling for age and smoking, in the Prostate, Lung, Colorectal, and Ovarian cancer screening (PLCO) trial [10]. However, it is a retrospective, observational study and the use of finasteride was self-reported, not confirmed by pill counts or prescription analysis; the results should be interpreted with caution.



| Characteristics | Crude | | | Adjusted | | |
|-----------------|-------|-----------|---------|----------|-----------|---------|
| | OR | 95%Cl | P-value | OR | 95%Cl | P-value |
| 5-ARIs | | | | | | |
| Bladder Cancer | 0.960 | 0.83-1.12 | 0.109 | 0.956 | 0.82-1.11 | 0.105 |

Table 4 Conditional logistic regression measured odds ratio and 95% confidence intervals of recurrence rate

5-ARIs 5α-reductase inhibitors, OR odds ratio, CI confidence interval, Adjusted OR Adjusted for age and comorbidities

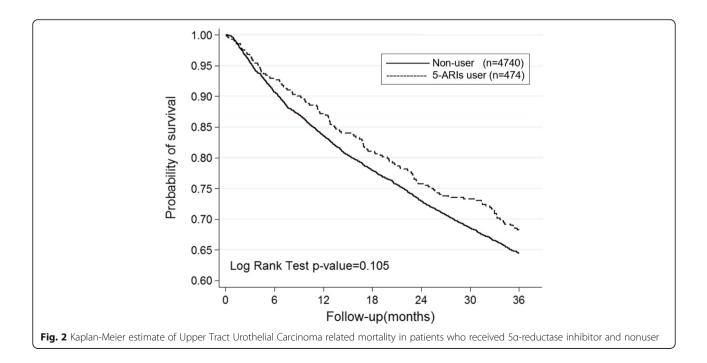
Similar results were also obtained in two other casecontrol studies. Chen et al. found that 5α -reductase genomic alternations were observed in 29% of bladder cancer patients and they discovered that Finasteride has a direct inhibition effect on bladder cancer cell growth [13]. Shiota et al. conducted a cohort study involving 228 Japanese under 5-ARIs or androgen deprivation therapy and suggested that these men were at a lower risk of intravesical recurrence and progression to muscle invasive bladder cancer [21]. These studies suggest that 5-ARIs may have a potential therapeutic effect in preventing or even treating bladder cancer.

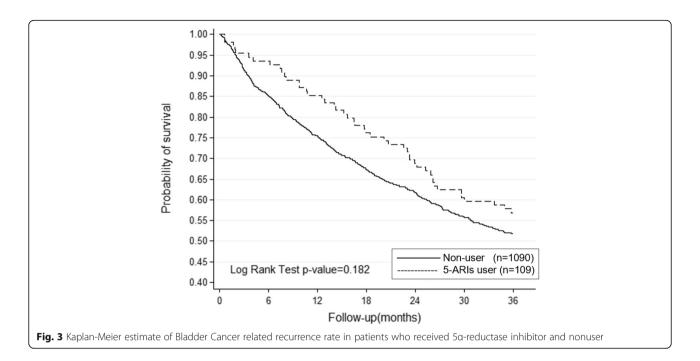
In our country, 5-ARIs is mainly prescribed to those with benign prostate hyperplasia with lower urinary tract symptoms. These patients tend to receive abdominal echo or cystoscopy more often, which increases bladder tumor detection rate and may generate a lead time bias. However, a study conducted by Ville et al. has compared the bladder cancer specific mortality rate between 5-ARIs and α -blockers, a drug group that may also be affected by the same lead time bias with different medication mechanism. The risk reduction was only discovered

in the 5-ARIs group, which indicated that lead time bias could not fully explain the decreased mortality rate [22].

Contrary to the bladder cancer group, there was no significant difference in the mortality rate of patients with upper tract urothelial carcinoma who received 5-ARIs to nonusers. But since the case number was relatively small compared to the bladder cancer group, further research is required to understand the true therapeutic implications.

The main limitation of the study is its retrospective nature and the 5-ARIs use was not randomized. These needs comprehensive in vitro, in vivo and clinical study in the future for further verification and confirmation of these findings. The demographic data available in our study was analyzed with permitted propensity score, which may improve our study strength. However, we did not collect the data of other risk factors for urothelial cancer, such as smoking status, workers exposed to arylamines and dye industries, or other medication exposure such as Chinese herbal supplements. Therefore, it was impossible to adjust for these factors in our analysis.





Conclusion

Our study aims to evaluate the role of 5-ARIs in the mortality and recurrence rate of bladder cancer and upper tract urothelial carcinoma. Based on our study, 5-ARIs could potentially reduce the mortality of bladder cancer, which also supports the theory that androgens may suppress bladder cancer progression. Such risk reduction was not observed in men with upper tract urothelial carcinoma. Although these findings are limited by the study's retrospective design and a lack of data on confounders such as smoking history, administering 5-ARIs may still prove to be a possible strategy to improve bladder cancer outcomes.

Abbreviations

5-ARIs: 5α-reductase inhibitors; OR: Odds ratios; CI: Confidence interval; AR: Androgen receptor; TURBT: Transurethral resection of bladder tumor; ADT: Androgen deprivation therapy; NCI: National Cancer Institute; ICD-9-CM: The International Classification of Diseases, Ninth Revision, Clinical Modification; PSA: Prostate-specific antigen; DNA: Deoxyribonucleic acid; UTUC: Upper Tract Urothelial Carcinoma; CCI: Charlson Comorbidity Index; NMIBC: Non-muscle invasive bladder cancer; UC: Urothelial carcinoma

Acknowledgements

Not applicable.

Authors' contributions

All authors have read and approved the manuscript, and ensure that this is the case. CSW: Project development, Data Collection, Data analysis, Manuscript writing. CCL: Project development. YSJ: Project development. WJW: Project development. HYL: Project development, Data Collection, Data analysis.

Funding

Not applicable.

Availability of data and materials

The datasets used and/or analysed during the current study are available from the corresponding author on reasonable request.

Ethics approval and consent to participate

This study was approved by our institutional review board (KMUHIRB-EXEMPT(I)-20180044) in Kaohsiung Medical University Chung-Ho Memorial Hospital, Taiwan.

Consent for publication

Not applicable.

Competing interests

The authors declare that they have no competing interests.

Author details

¹Department of Urology, Kaohsiung Medical University Hospital, Kaohsiung, Taiwan. ²Department of Urology, School of Medicine, College of Medicine, Kaohsiung Medical University, No.100, Shiquan 1st Rd., Sanmin Dist, Kaohsiung City 807, Taiwan. ³Kaohsiung Municipal Ta-Tung Hospital, Kaohsiung, Taiwan. ⁴Regenerative Medicine and Cell Therapy Research Center, Kaohsiung Medical University, Kaohsiung, Taiwan. ⁵Graduate Institute of Clinical Medicine, College of Medicine, Kaohsiung Medical University, Kaohsiunq, Taiwan.

Received: 10 April 2020 Accepted: 1 September 2020 Published online: 11 September 2020

References

- GLOBOCAN. Estimated Cancer Incidence, Mortality and Prevalence Worldwide in 2012. 2012. Available at: http://www.globocan.iarc.fr/Default.aspx.
- Pashos CL, Botteman MF, Laskin BL, Redaelli A. Bladder cancer: epidemiology, diagnosis, and management. Cancer Pract. 2002;10(6):311–22.
- Kaufman DS, Shipley WU, Feldman AS, Jemal A, Siegal R, Ward E, et al. Bladder cancer. Lancet (London, England). 2009;374:239–49. https://doi.org/ 10.1016/S0140-6736(09)60491-8.
- Siegel RL, Miller KD, Jemal A. Cancer statistics, 2017. CA Cancer J Clin. 2017; 67:7–30.
- Lughezzani G, Burger M, Margulis V, et al. Prognostic factors in upper urinary tract urothelial carcinomas: a comprehensive review of the current literature. Eur Urol. 2012;62:100–14.

- Hartge P, Harvey EB, Linehan WM, et al. Unexplained excess risk of bladder cancer in men. J Natl Cancer Inst. 1990;82:1636–40.
- Okajima E, Hiramatsu T, Iriya K, et al. Effects of sex hormones on development of urinary bladder tumours in rats induced by N-butyl-N-(4hydroxybutyl) nitrosamine. Urol Res. 1975;3:73–9.
- Izumi K, Taguri M, Miyamoto H, et al. Androgen deprivation therapy prevents bladder cancer recurrence. Oncotarget. 2014;5:12665.
- Kawahara T, Shareef HK, Aljarah AK, et al. ELK1 is up-regulated by androgen in bladder cancer cells and promotes tumor progression. Onco- target. 2015;6:29860.
- Buys SS, Partridge E, Black A, Johnson CC, Lamerato L, Isaacs C, et al. Effect of screening on ovarian cancer mortality: the Prostate, Lung, Colorectal and Ovarian (PLCO) cancer screening randomized controlled trial. JAMA. 2011; 305:2295–303.
- 11. Morales EE, Grill S, Svatek RS, et al. Finasteride reduces risk of bladder cancer in a large pro- spective screening study. Eur Urol. 2016;69:407.
- Hata S, Ise K, Azmahani A, Konosu-Fukaya S, et al. Expression of AR, 5aR1 and 5aR2 in bladder urothelial carcinoma and relationship to clinicopathological factors. Life Sci. 2017;190:15.
- Chen CC, Huang CP, Tsai YT, et al. The genomic alterations of 5a-reductases and their inhibitor finasteride's effect in bladder cancer. Anticancer Res. 2017;37:6893.
- Sathianathen NJ, Fan Y, Jarosek SL, et al. Finas-teride does not prevent bladder cancer: a secondary analysis of the Medical Therapy for Prostatic Symptoms Study. Urol Oncol. 2018;36:338.e13.
- Sarkar RR, Parsons JK, Bryant AK, Ryan ST, Kader AK, McKay RR, et al. Association of treatment with 5α-reductase inhibitors with time to diagnosis and mortality in prostate cancer. JAMA Intern Med. 2019;179:812–9.
- Hsu JW, Hsu I, Xu D, Miyamoto H, Liang L, Wu XR, et al. Decreased tumorigenesis and mortality from bladder cancer in mice lacking urothelial androgen receptor. Am J Pathol. 2013;182:1811–20.
- Lin C, Yang L, Tanasa B, et al. Nuclear receptor-induced chromosomal proximity and DNA breaks underlie specific translocations in cancer. Cell. 2009;139:1069.
- Izumi K, Zheng Y, Hsu JW, et al. Androgen receptor signals regulate UDPglucuronosyltransferases in the urinary bladder: a potential mechanism of androgen-induced bladder carcinogenesis. Mol Carcinog. 2013;52:94.
- Pour PM, Stepan K. Induction of prostatic carcinomas and lower urinary tract neoplasms by combined treatment of intact and castrated rats with testosterone propionate and N-nitrosobis (2-oxopropyl) amine. Cancer Res. 1987;47:5699–706.
- Ding G, Yu S, Cheng S, Li G, Yu Y. Androgen receptor (AR) promotes male bladder cancer cell proliferation and migration via regulating CD24 and VEGF. Am J Transl Res. 2016;8:578–87.
- Shiota M, Kiyoshima K, Yokomizo A, et al. Suppressed recurrent bladder cancer after androgen suppression with androgen deprivation therapy or 5α-reductase inhibitor. J Urol. 2017;197:308.
- 22. Ville J, Andres K, et al. Bladder cancer survival in men receiving 5a-reductase inhibitors. J Urol. 2018;200:743.

Publisher's Note

Springer Nature remains neutral with regard to jurisdictional claims in published maps and institutional affiliations.

Ready to submit your research? Choose BMC and benefit from:

- fast, convenient online submission
- thorough peer review by experienced researchers in your field
- rapid publication on acceptance
- support for research data, including large and complex data types
- gold Open Access which fosters wider collaboration and increased citations
- maximum visibility for your research: over 100M website views per year

At BMC, research is always in progress.

Learn more biomedcentral.com/submissions

