# Full-length Isoform Sequencing for Resolving the Molecular Basis of Charcot-Marie-Tooth 2A

Andrew B. Stergachis, MD, PhD,\* Elizabeth E. Blue, PhD,\* Madelyn A. Gillentine, PhD, Lee-Kai Wang, PhD, Ulrike Schwarze, MD, Adriana Sedeño Cortés, MS, Jane Ranchalis, BS, Aimee Allworth, MS, Austin E. Bland, MS, Sirisak Chanprasert, MD, Jingheng Chen, MPH, BS, Daniel Doherty, MD, PhD, Andrew B. Folta, BA, Ian Glass, MD, Martha Horike-Pyne, MPH, Alden Y. Huang, PhD, Alyna T. Khan, BA, Kathleen A. Leppig, MD, Danny E. Miller, MD, PhD, Ghayda Mirzaa, MD, Azma Parhin, MD, Wendy H. Raskind, MD, PhD, Elisabeth A. Rosenthal, PhD, Sam Sheppeard, BS, Samuel Strohbehn, BS, Virginia P. Sybert, MD, Thao T. Tran, BS, Mark H. Wener, MD, for University of Washington Center for Mendelian Genomics (UW-CMG), and Undiagnosed Diseases Network (UDN), Peter H. H. Byers, MD, Stanley F. Nelson, MD, Michael J. Bamshad, MD, Katrina M. Dipple, MD, PhD, Gail P. Jarvik, MD, PhD, Suzanne Hoppins, PhD, and Fuki M. Hisama, MD

Neurol Genet 2023;9:e200090. doi:10.1212/NXG.0000000000200090

#### Abstract

#### **Objectives**

Transcript sequencing of patient-derived samples has been shown to improve the diagnostic yield for solving cases of suspected Mendelian conditions, yet the added benefit of full-length long-read transcript sequencing is largely unexplored.

#### Methods

We applied short-read and full-length transcript sequencing and mitochondrial functional studies to a patient-derived fibroblast cell line from an individual with neuropathy that previously lacked a molecular diagnosis.

#### Results

We identified an intronic homozygous *MFN2* c.600-31T>G variant that disrupts the branch point critical for intron 6 splicing. Full-length long-read isoform complementary DNA (cDNA) sequencing after treatment with a nonsense-mediated mRNA decay (NMD) inhibitor revealed that this variant creates 5 distinct altered splicing transcripts. All 5 altered splicing transcripts have disrupted open reading frames and are subject to NMD. Furthermore, a patient-derived fibroblast line demonstrated abnormal lipid droplet formation, consistent with MFN2 dysfunction. Although correctly spliced full-length *MFN2* transcripts are still produced, this branch point variant results in deficient MFN2 levels and autosomal recessive Charcot-Marie-Tooth disease, axonal, type 2A (CMT2A).

#### Discussion

This case highlights the utility of full-length isoform sequencing for characterizing the molecular mechanism of undiagnosed rare diseases and expands our understanding of the genetic basis for CMT2A.

University of Washington Center for Mendelian Genomics (UW-CMG) Undiagnosed Diseases Network (UDN) coinvestigators are listed in the appendix at the end of the article.

Correspondence Dr. Stergachis absterga@uw.edu

<sup>\*</sup>These authors contributed equally to this work.

From the Department of Medicine (A.B.S., E.E.B., A.S.C., J.R., A.A., A.E.B., S.C., A.B.F., M.H.-P., A.P., W.H.R., E.A.R., S. Sheppeard, S. Strohbehn, V.P.S., P.H.H.B., G.P.J., F.M.H.), Genome Sciences (A.B.S., G.P.J.), University of Washington School of Medicine; Brotman Baty Institute for Precision Medicine (A.B.S., E.E.B., D.D., I.G., D.E.M., G.M., M.J.B., K.M.D., G.P.J., F.M.H.); University of Washington (E.E.B., J.C., A.T.K.), Institute of Public Health Genetics; Department of Laboratories (M.A.G.), Seattle Children's Hospital, WA; Institute for Precision Health (L-K.W., A.Y.H., S.F.N.), David Geffen School of Medicine; University of California Los Angeles; Department of Laboratory Medicine and Pathology (U.S., D.E.M., T.T.T., M.H.W., P.H.H.B.), University of Washington School of Medicine; Department of Pediatrics (D.D., I.G., D.E.M., G.M., M.J.B., K.M.D.), Department of Biostatistics (A.T.K.), University of Washington; Group Health Cooperative (K.A.L.), Kaiser Permanente Washington; Seattle Children's Research Institute (G.M.), Center for Integrative Brain Research; and Department of Biochemistry (S.H.), University of Washington School of Medicine, WA.

Go to Neurology.org/NG for full disclosures. Funding information is provided at the end of the article.

The Article Processing charge was funded by the authors.

This is an open access article distributed under the terms of the Creative Commons Attribution-NonCommercial-NoDerivatives License 4.0 (CC BY-NC-ND), which permits downloading and sharing the work provided it is properly cited. The work cannot be changed in any way or used commercially without permission from the journal.

### Glossary

**CMT2A** = Charcot-Marie-Tooth 2A; **LOF** = loss of function; **MFN2** = mitofusin 2; **NMD** = nonsense-mediated mRNA decay; **UDN** = Undiagnosed Diseases Network; **UPD**[1] = uniparental isodisomy of chromosome 1.

#### Introduction

Transcript sequencing is emerging as a powerful clinical tool and has been reported to increase diagnostic yield by 2%–24% vs DNA sequencing alone when evaluating cases of suspected Mendelian conditions.<sup>1-5</sup> These studies have used short-read sequencing to infer the identity of full-length transcripts.<sup>6</sup> However, exon skipping and alternative splice site usage within multi-intronic genes can limit the ability of short-read sequencing to accurately predict the coding impact of aberrantly spliced full-length transcripts. Distinguishing among potential full-length transcript outcomes is important for appropriately evaluating conditions whereby distinct phenotypes and inheritance patterns are associated with dominantnegative or loss-of-function (LOF) variants in the same gene.

Charcot-Marie-Tooth 2A (CMT2A) is an axonal peripheral nerve disorder characterized by motor, sensory, or autonomic neuropathy. Approximately 90% of individuals with CMT2A have monoallelic variants associated with a dominant-negative mode of action in mitofusin 2 (*MFN2*)<sup>7</sup> and a dominant mode of inheritance. By contrast, autosomal recessive inheritance is associated with biallelic LOF *MFN2* variants, which typically do not result in a clinical phenotype in the heterozygous state. Splicing variants in *MFN2* can cause both dominant and recessive forms of CMT2A,<sup>8-10</sup> indicating the need to accurately identify the effect of novel splicing variants. We report a patient found via short-read and full-length transcript sequencing to have a homozygous branch point variant in *MFN2* that causes MFN2 deficiency via the creation of 5 altered transcripts, all subject to nonsense-mediated mRNA decay (NMD).

### Methods

#### **Exome Sequencing and Analysis**

Quad exome sequencing (proband, unaffected mother, unaffected brother, unaffected paternal half brother) was performed through the Undiagnosed Diseases Network (UDN) (Baylor College of Medicine).

#### **Short-read Transcript Sequencing and Analysis**

RNA extraction, library preparation, and short-read sequencing were performed on cultured skin fibroblasts from the proband, as previously described.<sup>5</sup> A control data set of short-read transcript/ RNA sequencing from 236 skin fibroblast samples was used to identify RNA expression outliers and aberrant splicing products using OUTRIDER<sup>11</sup> and IRFinder,<sup>12</sup> respectively.

#### Full-length Transcript Sequencing and Analysis

Cultured fibroblasts were incubated with or without cycloheximide (100  $\mu g/mL$ , Sigma-Aldrich) for 6 hours before

RNA extraction (RNeasy Mini kit—Qiagen). cDNA synthesis was performed following the ISO-Seq protocol and sequenced using a Sequel II (PacBio, Menlo Park, CA). Iso-Seq data were processed using the Iso-Seq3 pipeline, mapped to GRCh38, and visualized using IGV.

#### **Sanger Validation**

cDNA was synthesized with random hexamers and Super-Script III reverse transcriptase (Invitrogen). The *MFN2* region of interest was PCR amplified for 35 rounds with an exon 5 sense primer (5'-GCCATGAGGCCTTTCTCCTT) and an exon 8 antisense primer (5'-AGACGCTCACTCACC-TTGTG). PCR products were separated using 7% polyacrylamide, and then DNA bands were excised and incubated in water overnight to elute DNA, which was amplified using the primers mentioned earlier and subjected to Sanger sequencing.

#### **Lipid Droplet Analysis**

Fibroblasts from the proband and a patient not harboring MFN2 variants were separately plated and grown on glass bottom dishes and then incubated with 0.1 µg/mL Mitotracker Red CMX Ros (Molecular Probes), 5 mM BODIPY 493/503 (Invitrogen), and 3 drops of NucBlue (Invitrogen) for 15 minutes at 37°C with 5% CO<sub>2</sub>. Cells were moved into complete media for ≥45 minutes and then imaged using a Z-series step size of 0.3 µm on a Nikon Ti-E widefield microscope with a 63X NA 1.4 oil objective (Nikon), solid-state light source (Spectra X, Lumencor), and an sCMOS camera (Zyla 5.5 megapixel). Each line was imaged on 3 separate occasions (n > 100 cells/ experiment). Images were deconvolved using 7 iterations of 3D Landweber deconvolution. For each image, 13-34 cells were captured and analyzed together. The number and fluorescence intensity of lipid droplets was quantified using the automated Spot Detection Analysis after removing background signal (Nikon Elements). Detection was set to detect "bright spots" of different sizes (typical diameter 0.54  $\mu$ m) with a contrast of 10.1. Function "detect all objects" was selected. Using the ROI statistics function, the number of spots detected and pixel intensity were quantified. Maximum intensity projections were generated using ImageJ (NIH). All quantification was performed by an experimenter blinded to sample identity.

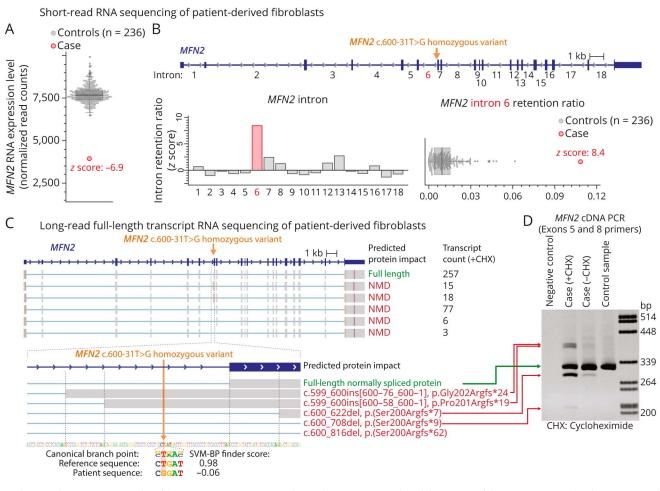
# Standard Protocol Approvals, Registrations, and Patient Consents

This study was approved by the National Institutes of Health Institutional Review Board (IRB) (IRB # 15HG0130), and written informed consent was obtained from all participants in the study.

#### **Data Availability**

Sequencing data generated through the UDN are available at dbGaP Study Accession phs001232.v5.p2.





(A) Short-read RNA sequencing identified *MFN2* as an expression outlier in this patient's sample, exhibiting 51% of the RNA expression level seen in control fibroblast samples. (B) Genetic testing of *MFN2* identified a deep intronic homozygous variant in intron 6 of *MFN2*. Short-read RNA sequencing identified that the intron retention ratio of intron 6 of *MFN2* was significantly abnormal compared with that in controls. (C) Long-read full-length transcript sequencing (ISO-Seq) of this patient's sample after treatment with the nonsense-mediated decay (NMD) inhibitor cycloheximide (CHX) identified 6 major *MFN2* transcript stat differ in their splicing patterns for intron 6. The predicted protein impact and transcript count of each are indicated to the right. Inset below shows the alternative splice acceptor sites used for each transcript, as well as the sequence context of the patient's variant relative to the canonical branch point sequence. (D) Polyacrylamide gel electrophoresis showing altered spliced products with and without CHX treatment affecting exon 7 of *MFN2* in cells from the patient and the normal splicing of *MFN2* in cells from a control spliced products with and without CHX treatment affecting exon 7 of *MFN2* in cells from the

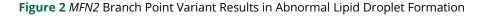
#### Results

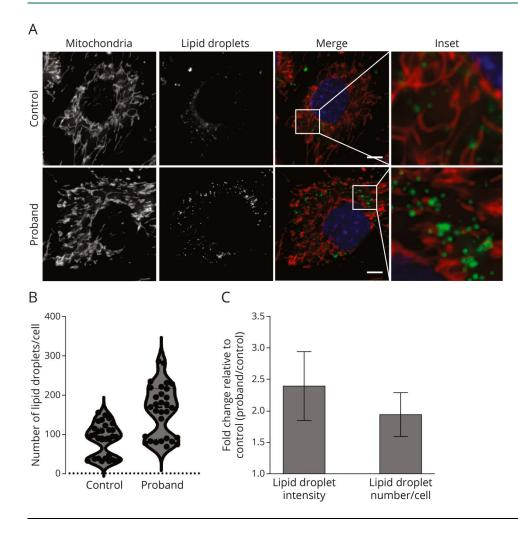
#### **Clinical Phenotype**

We evaluated a 42-year-old woman who initially presented with abnormal "foot-slapping" gait at 1 year of age that progressed into distal leg weakness requiring a wheelchair for mobility by age 8 years (eTable 1, links.lww.com/NXG/ A621). She underwent spinal fusion and Harrington rod placement for scoliosis in her teens and developed respiratory involvement in her thirties. She had normal cognitive development and no family history of neuromuscular disease. EMG and nerve conduction velocity studies at age 2 years revealed distal motor and sensory polyneuropathy, with positive waves and fibrillation. Nerve and muscle biopsy revealed marked denervation atrophy. Neurologic examination at age 42 years showed normal facial strength, hypophonia, severe muscle wasting of arms and legs, and 1–2/5 proximal and 0/5 distal motor strength. Sensation was present but reduced to all modalities distally, and reflexes were absent throughout.

#### Identification of a Deep Intronic MFN2 Variant

Initial genetic evaluation revealed paternal uniparental isodisomy of chromosome 1 (UPD[1]), while panel testing for neuromuscular disorder–associated genes was nondiagnostic. She was enrolled into the UDN, and initial exome analysis was nondiagnostic. Short-read transcript sequencing of patientderived fibroblasts identified *MFN2*, located on chromosome 1, as an expression outlier with expression approximately half that of control fibroblasts (Z score –6.9) (Figure 1A) In addition, *MFN2* exhibited increased retention of intron 6 (Z score 8.6) (Figure 1B). Reanalysis of exome data identified a homozygous *MFN2* c.600-31T>G variant within intron 6 that is absent from population databases and is predicted to





(A) Representative images of control and proband fibroblast cells. Mitochondria were labeled with Mitotracker CMXRos, lipid droplets with Bodipy 493/503, and nuclei with NucBlue. Images represent maximum intensity projections. Scale bar = 5 µm. (B) Violin and swarm plots showing the number of lipid droplets per cell from 3 independent biological replicates where the number of lipid droplets per cell was quantified in 10 distinct fields each containing 13-34 cells. The median is indicated with a thick dashed line and quartiles with fine dashed lines. (C) Fold increase in lipid droplet fluorescence intensity and number in proband compared with that in control.

disrupt the U nucleotide in a yUnAy consensus branch point sequence<sup>13</sup> (Figure 1C).

# Characterizing the Transcript Impact of an *MFN2* Branch Point Variant

Because branch point variants can induce complex splicing alterations,<sup>14</sup> we performed full-length isoform sequencing (ISO-Seq) to determine the identity of all full-length *MFN2* transcripts. ISO-Seq of patient-derived fibroblasts treated with the NMD inhibitor cycloheximide revealed 5 altered *MFN2* transcripts that each use a distinct splice acceptor site in lieu of the canonical exon 7 splice acceptor (Figure 1C). Notably, all 5 altered transcripts have disrupted open reading frames that make them subject to NMD, and none of them are present within control fibroblasts (Figure 1D).

#### MFN2 Branch Point Variant Causes MFN2 Deficiency

To determine whether this branch point variant causes MFN2 deficiency, we analyzed patient-derived fibroblasts for hallmarks of *MFN2* dysfunction. Pathogenic *MFN2* variants are associated with diverse mitochondrial phenotypes, including increased lipid

droplet formation.<sup>15</sup> We found that patient-derived fibroblast cells had both increased number and intensity of lipid droplets compared with control cells (Figure 2), consistent with this branch point variant causing MFN2 deficiency.

#### Discussion

We describe a pathogenic *MFN2* intronic branch point variant that causes autosomal recessive CMT2A—expanding our understanding of the molecular basis of CMT2A. Full-length transcript sequencing revealed that all altered transcripts induced by this variant are subject to NMD, consistent with an LOF mechanism for disease. Notably, the proband's asymptomatic father is presumed to be heterozygous for this variant, consistent with prior observations that LOF *MFN2* variants only cause disease in the recessive state.

Recent advances in long-read full-length transcript sequencing have the potential to transform clinical workflows for evaluating patients with suspected Mendelian conditions. This study provides a proof-of-concept for the utility of fulllength transcriptome data to identify disease-associated variants and to characterize the mechanism by which these variants cause disease. Further studies are needed to fully evaluate the utility of full-length transcript data in clinical practice.

#### **Study Funding**

A.B. Stergachis holds a Career Award for Medical Scientists from the Burroughs Wellcome Fund and is a Pew Biomedical Scholar. This study was supported by NIH grants 1U01HG010233, 1DP5OD029630, R01GM118509, and U01HG007703, in addition to funds from the Collagen Diagnostic Laboratory, University of Washington. Fibroblast data and analysis were partially supported by the California Center for Rare Diseases within the UCLA Institute of Precision Health. Sequence data analysis was supported by the University of Washington Center for Mendelian Genomics (UW-CMG), which was funded by NHGRI grant UM1 HG006493. The content is solely the responsibility of the authors and does not necessarily represent the official views of the NIH.

#### Disclosure

The authors report no relevant disclosures. Go to Neurology.org/NG for full disclosures.

#### **Publication History**

Previously published on bioRxiv (doi.org/10.1101/2023.02.07.526487). Received by *Neurology: Genetics* February 3, 2023. Accepted in final form June 5, 2023. Submitted and externally peer reviewed. The handling editor was Margherita Milone, MD, PhD.

#### Appendix 1 Authors

Name	Location	Contribution
Andrew B. Stergachis, MD, PhD	Department of Medicine, Genome Sciences, University of Washington School of Medicine; Brotman Baty Institute for Precision Medicine, Seattle, WA	Drafting/revision of the article for content, including medical writing for content; major role in the acquisition of data; study concept or design; and analysis or interpretation of data
Elizabeth E. Blue, PhD	Department of Medicine, University of Washington School of Medicine; Brotman Baty Institute for Precision Medicine; University of Washington, Institute of Public Health Genetics, Seattle, WA	Drafting/revision of the article for content, including medical writing for content; major role in the acquisition of data; study concept or design; and analysis or interpretation of data
Madelyn A. Gillentine, PhD	Department of Laboratories, Seattle Children's Hospital, Seattle, WA	Drafting/revision of the article for content, including medical writing for content; analysis or interpretation of data
Lee-Kai Wang, PhD	Institute for Precision Health, David Geffen School of Medicine, University of California Los Angeles	Major role in the acquisition of data; study concept or design; and analysis or interpretation of data
Ulrike Schwarze, MD	Department of Laboratory Medicine and Pathology, University of Washington School of Medicine, Seattle, WA	Major role in the acquisition of data; study concept or design; and analysis or interpretation of data

Appendix 1	(continued)	
Name	Location	Contribution
Adriana Sedeño Cortés, MS	Department of Medicine, University of Washington School of Medicine, Seattle, WA	Analysis or interpretation of data
Jane Ranchalis, BS	Department of Medicine, University of Washington School of Medicine, Seattle, WA	Major role in the acquisition of data; analysis or interpretation of data
Aimee Allworth, MS	Department of Medicine, University of Washington School of Medicine, Seattle, WA	Major role in the acquisition of data
Austin E. Bland, MS	Department of Medicine, University of Washington School of Medicine, Seattle, WA	Analysis or interpretation of data
Sirisak Chanprasert, MD	Department of Medicine, University of Washington School of Medicine, Seattle, WA	Analysis or interpretation of data
Jingheng Chen, MPH, BS	University of Washington, Institute of Public Health Genetics, Seattle, WA	Analysis or interpretation of data
Daniel Doherty, MD, PhD	Brotman Baty Institute for Precision Medicine; Department of Pediatrics, University of Washington, Seattle, WA	Analysis or interpretation of data
Andrew B. Folta, BA	Department of Medicine, University of Washington School of Medicine, Seattle, WA	Analysis or interpretation of data
lan Glass, MD	Brotman Baty Institute for Precision Medicine; Department of Pediatrics, University of Washington, Seattle, WA	Analysis or interpretation of data
Martha Horike-Pyne, MPH	Department of Medicine, University of Washington School of Medicine, Seattle, WA	Analysis or interpretation of data
Alden Y. Huang, PhD	Institute for Precision Health, David Geffen School of Medicine, University of California Los Angeles	Major role in the acquisition of data; analysis or interpretation of data
Alyna T. Khan, BA	University of Washington, Institute of Public Health Genetics; Department of Biostatistics, University of Washington, Seattle, WA	Analysis or interpretation of data
Kathleen A. Leppig, MD	Group Health Cooperative, Kaiser Permanente Washington, Seattle, WA	Analysis or interpretation of data
Danny E. Miller, MD, PhD	Brotman Baty Institute for Precision Medicine; Department of Laboratory Medicine and Pathology University of Washington School of Medicine; Department of Pediatrics, University of Washington, Seattle, WA	Major role in the acquisition of data; analysis or interpretation of data

Continued

#### Appendix 1 (continued)

Appendix 1	(continued)	
Name	Location	Contribution
Ghayda Mirzaa, MD	Brotman Baty Institute for Precision Medicine; Department of Pediatrics, University of Washington; Seattle Children's Research Institute, Center for Integrative Brain Research, Seattle, WA	Analysis or interpretation o data
Azma Parhin, MD	Department of Medicine, University of Washington School of Medicine, Seattle, WA	Analysis or interpretation o data
Wendy H. Raskind, MD, PhD	Department of Medicine, University of Washington School of Medicine, Seattle, WA	Analysis or interpretation or data
Elisabeth A. Rosenthal, PhD	Department of Medicine, University of Washington School of Medicine, Seattle, WA	Analysis or interpretation o data
Sam Sheppeard, BS	Department of Medicine, University of Washington School of Medicine, Seattle, WA	Analysis or interpretation or data
Samuel Strohbehn, BS	Department of Medicine, University of Washington School of Medicine, Seattle, WA	Analysis or interpretation of data
Virginia P. Sybert, MD	Department of Medicine, University of Washington School of Medicine, Seattle, WA	Analysis or interpretation of data
Thao T. Tran, BD	Department of Laboratory Medicine and Pathology, University of Washington School of Medicine, Seattle, WA	Major role in the acquisitior of data; analysis or interpretation of data
Mark H. Wener, MD	Department of Laboratory Medicine and Pathology, University of Washington School of Medicine, Seattle, WA	Analysis or interpretation or data
Peter H.H. Byers, MD	Department of Medicine, Department of Laboratory Medicine and Pathology, University of Washington School of Medicine, Seattle, WA	Drafting/revision of the article for content, including medical writing for content; major role in the acquisitior of data; study concept or design; and analysis or interpretation of data
Stanley F. Nelson, MD	Institute for Precision Health, David Geffen School of Medicine, University of California Los Angeles	Major role in the acquisitior of data; study concept or design; and analysis or interpretation of data
Michael J. Bamshad, MD	Brotman Baty Institute for Precision Medicine; Department of Pediatrics, University of Washington, Seattle, WA	Study concept or design; analysis or interpretation of data
Katrina M. Dipple, MD, PhD	Brotman Baty Institute for Precision Medicine; Department of Pediatrics, University of Washington, Seattle, WA	Study concept or design; analysis or interpretation of data

Name	Location	Contribution
Gail P. Jarvik, MD, PhD	Department of Medicine, Genome Sciences, University of Washington School of Medicine; Brotman Baty Institute for Precision Medicine, Seattle, WA	Study concept or design; analysis or interpretation of data
Suzanne Hoppins, PhD	Department of Biochemistry, University of Washington School of Medicine, Seattle, WA	Drafting/revision of the article for content, including medical writing for content; major role in the acquisition of data; study concept or design; and analysis or interpretation of data
Fuki M. Hisama, MD	Department of Medicine, University of Washington School of Medicine; Brotman Baty Institute for Precision Medicine, Seattle, WA	Drafting/revision of the article for content, including medical writing for content; major role in the acquisition of data; study concept or design; and analysis or interpretation of data

#### Appendix 2 Coinvestigators

Location	Role	Contribution
NHGRI, Bethesda, Maryland	UDN Investigator	UDN MD
Seattle Children's Hospital, Seattle	UDN Investigator	UDN MD
NHGRI, Bethesda, Maryland	UDN Investigator	UDN Pl and Co-Director
Stanford University, Stanford	UDN Investigator	UDN Research Coordinator
University of Utah, Salt Lake City	UDN Investigator	UDN MD
Seattle, Washington	UDN Investigator	Genetic Counselor
University of Washington	UW-CMG investigator	UW-CMG scientist
University of Utah, Salt Lake City	UDN Investigator	UDN NP
Stanford University, Stanford	UDN Investigator	UDN MD
Texas Children's Hospital, Houston	UDN Investigator	UDN Co-Pl
University of Washington	UW-CMG investigator	UW-CMG scientist
	NHGRI, Bethesda, Maryland Seattle Children's Hospital, Seattle NHGRI, Bethesda, Maryland Stanford University, Stanford Utah, Salt Lake City Seattle, Washington University of Utah, Salt Lake City Stanford University of Utah, Salt Lake City Stanford Utah, Salt Lake City Stanford Utah, Salt Lake City Stanford Utah, Salt Lake City Stanford University, Stanford University, Stanford University, Stanford University, Stanford University, Stanford University, Stanford University of University of	IterationIterationNHGRI, Bethesda, MarylandUDN InvestigatorSeattleUDN InvestigatorChildren's Hospital, SeattleUDN InvestigatorNHGRI, Bethesda, MarylandUDN InvestigatorStanford University, StanfordUDN InvestigatorUniversity of Utah, Salt Lake CityUDN InvestigatorUniversity of Utah, Salt Lake CityUDN InvestigatorUniversity of Utah, Salt Lake CityUDN InvestigatorUniversity of Utah, Salt Lake CityUDN InvestigatorUniversity of Utah, Salt Lake CityUDN InvestigatorUniversity, Stanford University, Stanford University, StanfordUDN InvestigatorTexas Children's Hospital, HoustonUDN UN-CMGUniversity of University, StanfordUDN Investigator

Appendix 2 (cont	inued)		
Name	Location	Role	Contribution
Guney Bademci, MD, FACMG	University of Miami, Miami	UDN Investigator	UDN MD
Ashok Balasubramanyam, MD	Baylor College of Medicine, Houston	UDN Investigator	UDN MD
Dustin Baldridge	Washington University of St. Louis, St. Louis	UDN Investigator	UDN Model Organism Lead
Jim Bale	University of Utah, Salt Lake City	UDN Investigator	UDN MD
Deborah Barbouth, MD	University of Miami, Miami	UDN Investigator	UDN MD
Pinar Bayrak- Toydemir, MD, PhD, FACMG	University of Utah, Salt Lake City	UDN Investigator	UDN MD
Anita Beck, MD	Seattle Children's Hospital, Seattle	UDN Investigator	UDN MD
Alan H. Beggs, PhD	Harvard Medical School, Boston	UDN Investigator	UDN PI
Edward Behrens, MD	Children's Hospital of Philadelphia, Philadelphia	UDN Investigator	UDN MD
Gill Bejerano, BS	Stanford University, Stanford	UDN Investigator	UDN Researcher
Hugo J. Bellen, DVM, PhD	Baylor College of Medicine, Houston	UDN Investigator	UDN Model Organism Lead
Jimmy Bennett, MD	Seattle Children's Hosptial, Seattle	UW-CMG Investigator	UDN MD
Beverly Berg-Rood, BS	University of Washington	UDN Investigator	UDN PNW Administrative Lead
Jonathan A. Bernstein, MD PhD	Stanford University, Stanford	UDN Investigator	UDN MD
Gerard T. Berry, MD	Harvard Medical School, Boston	UDN Investigator	UDN MD
Anna Bican, BA	Vanderbilt University, Nashville	UDN Investigator	UDN Research Coordinator
Stephanie Bivona, MS	University of Miami, Miami	UDN Investigator	UDN Genetic Counselor
John Bohnsack	University of Utah, Salt Lake City	UDN Investigator	UDN MD
Devon Bonner, MS, CGC	Stanford University, Stanford	UDN Investigator	UDN Genetic Counselor

Name	Location	Role	Contribution
Lorenzo Botto, MD	University of Utah, Salt Lake City	UDN Investigator	UDN MD
Brenna Boyd, MS	University of Washington, Seattle	UDN Investigator	UDN Research Coordinator
Lauren C. Briere, MS, CGC	Harvard Medical School, Boston	UDN Investigator	UDN Genetic Counselor
Katherine Brower	University of Washington	UW-CMG investigator	UW-CMG scientist
Gabrielle Brown, BS	University of California, Los Angeles	UDN Investigator	UDN Research Coordinator
Kati J. Buckingham	University of Washington	UW-CMG investigator	UW-CMG scientist
Elizabeth A. Burke, MD	NHGRI, Bethesda, Maryland	UDN Investigator	UDN Scientist
Lindsay C. Burrage, MD, PhD	Baylor College of Medicine, Houston	UDN Investigator	UDN MD
Manish J. Butte, MD, PhD	University of California, Los Angeles	UDN Investigator	UDN MD
William E. Byrd, BS	University of Alabama, Birmingham	UDN Investigator	UDN Scientist
John Carey, MD, MPH	University of Utah, Salt Lake City	UDN Investigator	UDN MD
Olveen Carrasquillo, MD, MPH	University of Miami, Miami	UDN Investigator	UDN MDN
Thomas Cassini, MD	NHGRI, Bethesda, Maryland	UDN Investigator	UDN MD
Ta Chen Peter Chang, MD	University of Miami, Miami	UDN Investigator	UDN MD
Hsiao-Tuan Chao, MD, PhD	Baylor College of Medicine, Houston	UDN Investigator	UDN MD
Jessica X. Chong	University of Washington	UW-CMG investigator	UW-CMG scientist
Gary D. Clark, MD	Baylor College of Medicine, Houston	UDN Investigator	UDN MD
Terra R. Coakley, MD	Stanford University, Stanford	UDN Investigator	UDN MD
Laurel A. Cobban, BS	Harvard Medical School, Boston	UDN Investigator	UDN Research Coordinator

Name	Location	Role	Contribution
Joy D. Cogan, PhD	Vanderbilt University,	UDN Investigator	UDN Scientist
Matthew Coggins	Nashville Harvard Medical	UDN Investigator	UDN MD
F. Sessions Cole, MD	School, Boston Washington University of St. Louis, St. Louis	UDN Investigator	UDN PI
Heather A. Colley, MS	NHGRI, Bethesda	UDN Investigator	UDN Program Director
Heidi Cope, MS, CGC	Duke University, Durham	UDN Investigator	UDN Genetic Counselor
Diana Cornejo Sánchez	Columbia	UW-CMG investigator	UW-CMG scientist
William J. Craigen, MD, PhD	Baylor College of Medicine, Houston	UDN Investigator	UDN MD
Andrew B. Crouse, PhD	University of Alabama, Birmingham	UDN Investigator	UDN Site Research Director
Michael Cunningham, MD, PhD	Seattle Children's Hospital, Seattle	UW-CMG Investigator	UDN MD
Precilla D'Souza, DNP	NIH UDP, Bethesda	UDN Investigator	UDN Nurse Practitioner
Hongzheng Dai, PhD	Baylor College of Medicine, Houston	UDN Investigator	UDN Sequencing
Surendra Dasari, PhD	Mayo Clinic, Rochester	UDN Investigator	UDN MD
Colleen P. Davis	University of Washington	UW-CMG investigator	UW-CMG scientist
Chayna J. Davis	University of Washington	UW-CMG investigator	UW-CMG scientist
Joie Davis, DNP	NHGRI, Bethesda	UDN Investigator	UDN Nurse Practitioner
Jyoti G. Dayal	NIH, Bethesda	UDN Investigator	UDN Program Director
Esteban C. Dell'Angelica, PhD	University of California, Los Angeles	UDN Investigator	UDN MD
Naghmeh Dorrani, MS, CGC	University of California, Los Angeles	UDN Investigator	UDN Genetic Counselor and Site Coordinator
Argenia L. Doss, PhD	NIH, Bethesda	UDN Investigator	UDN Project Manager
Emilie D. Douine	University of California, Los Angeles	UDN Investigator	UDN Research Assistant

Name	Location	Role	Contribution
Dawn Earl, ARNP	Seattle Children's Hospital, Seattle	UDN Investigator	UDN MD
David J. Eckstein, PhD	NIH, Bethesda	UDN Investigator	UDN Senior Health Scientist Administrator
Lisa T. Emrick, MD	Baylor College of Medicine, Houston	UDN Investigator	UDN MD
Christine M. Eng, MD	Baylor College of Medicine, Houston	UDN Investigator	UDN PI
Marni Falk, MD	Children's Hospital of Philadelphia, Philadelphia	UDN Investigator	UDN MD
Elizabeth L. Fieg, MS, CGC	Harvard Medical School, Boston	UDN Investigator	UDN Genetic Counselor and Site Coordinator
Paul G. Fisher, MD	Stanford University, Stanford	UDN Investigator	UDN PI
Brent L. Fogel, MD, PhD	University of California, Los Angeles	UDN Investigator	UDN MD
Irman Forghani, MD	University of Miami, Miami	UDN Investigator	UDN MD
Christian D. Frazar	University of Washington	UW-CMG investigator	UW-CMG scientist
William A. Gahl, MD, PhD	NHGRI, Bethesda	UDN Investigator	UDN PI, Clinical Director
Bernadette Gochuico, MD	NIH, Bethesda	UDN Investigator	UDN MD
Page C. Goddard, MS	Stanford University, Stanford	UDN Investigator	UDN Research Assistant
Rena A. Godfrey, PA	NIH UDP, Bethesda	UDN Investigator	UDN PA
Katie Golden-Grant, MS, CGC	Seattle, Washington	UDN Investigator	Genetic Counselor
Katherine Gomeztagle- Burgess	University of Washington	UW-CMG investigator	UW-CMG scientist
William W. Gordon	University of Washington	UW-CMG investigator	UW-CMG scientist
Alana Grajewski, MD	University of Miami, Miami	UDN Investigator	UDN MD
Don Hadley, MS, CGC	NHGRI, Bethesda	UDN Investigator	UDN Genetic Counselor
Sihoun Hahn, MD, PhD	Seattle Children's Hospital, Seattle	UDN Investigator	UDN MD

Appendix 2 (cont	inued)		
Name	Location	Role	Contribution
Meghan C. Halley, PhD, MPH	Stanford University, Stanford	UDN Investigator	UDN Bioethics Advisor
Rizwan Hamid, MD, PhD, FAAP	Vanderbilt University, Nashville	UDN Investigator	UDN MD
Kelly Hassey, MSN, CRNP	Children's Hospital of Philadelphia, Philadelphia	UDN Investigator	UDN Research Coordinator
Nichole Hayes, BS	Washington University of St. Louis, St. Louis	UDN Investigator	UDN Site Coordinator
Frances High, MD, PhD	Harvard Medical School, Boston	UDN Investigator	UDN MD
Anne Hing, MD	Seattle Children's Hospital, Seattle	UDN Investigator	UDN MD
Ingrid A. Holm, MD, MPH	Harvard Medical School, Boston	UDN Investigator	UDN MD
Jason Hom, MD	Stanford University, Stanford	UDN Investigator	UDN MD
Alden Huang, PhD	University of California, Los Angeles	UDN Investigator	UDN Sequencing
Jameson R. Hurless	University of Washington	UW-CMG investigator	UW-CMG scientist
Sarah Hutchison, BS	NHGRI, Bethesda	UDN Investigator	UDN Program Analyst
Wendy Introne, MD	NIH, Bethesda	UDN Investigator	UDN MD
Rosario Isasi, JD, MPH	University of Miami, Miami	UDN Investigator	UDN Bioethics Advisor
Kosuke Izumi, MD, PhD	Children's Hospital of Philadelphia, Philadelphia	UDN Investigator	UDN MD
Fariha Jamal, MD	Baylor College of Medicine, Houston	UDN Investigator	UDN MD
Jeffrey Jarvik, MD, MPH	University of Washington, Seattle	UDN Investigator	UDN MD
Suman Jayadev, MD	University of Washington, Seattle	UDN Investigator	UDN MD
Orpa Jean-Marie, MSN	NIH, Bethesda	UDN Investigator	UDN Research Coordinator
Vaidehi Jobanputra, PhD, FACMG	Columbia University Irving Medical Center, New York	UDN Investigator	UDN MD

#### Appendix 2 (continued) Location Contribution Name Role UW-CMG UW-CMG scientist Eric Johanson University of Washington investigator Lefkothea Karaviti, UDN Baylor College UDN MD MD, PhD of Medicine, Investigator Houston Shamika Ketkar, **Baylor College** UDN UDN MD PhD of Medicine, Investigator Houston Dana Kiley, BS Washington UDN UDN Research University, St. Investigator Coordinator Louis Gonench Kilich, MD Children's UDN UDN MD Hospital of Investigator Philadelphia, Philadelphia Shilpa N. Kobren, Harvard UDN UDN Research PhD Medical Investigator Fellow School, Boston Isaac S. Kohane, MD, Harvard UDN UDN PI Medical PhD Investigator School, Boston J. Thomas Kolar UW-CMG UW-CMG scientist University of Washington investigator Jennefer N. Kohler, Stanford UDN UDN Genetic MS, CGC University, Investigator Counselor Stanford Susan Korrick, MD, UDN MD Harvard UDN MPH Medical Investigator School, Boston Mary Kozuira, DNP Vanderbilt UDN **UDN Nurse** University, Practitioner Investigator Nashville Deborah Krakow, University of UDN UDN MD MD California Los Investigator Angeles, Los Angeles Donna M. NIH, Bethesda UDN **UDN** Program Krasnewich, MD, Investigator Officer PhD Stanford Elijah Kravets, BS UDN UDN Study University, Investigator Coordinator Stanford Seema R. Lalani, MD **Baylor College** UDN UDN MD of Medicine, Investigator Houston UDN MD Byron Lam, MD UDN University of Miami, Investigator Miami Christina Lam, MD Seattle UDN UDN MD Children's Investigator Hospital, Seattle Brendan C. Mayo Clinic, UDN UDN MD Lanpher, MD Rochester Investigator lan R. Lanza, PhD Mayo Clinic, UDN UDN PI Rochester Investigator

Continued

#### Appendix 2 (continued)

Appendix 2 (continued)				
Name	Location	Role	Contribution	
Suzanne M. Leal	Columbia University	UW-CMG investigator	UW-CMG scientist	
Kimberly LeBlanc, MS	Harvard Medical School, Boston	UDN Investigator	UDN Associate Director of Research Operations	
Brendan H. Lee, MD, PhD	Baylor College of Medicine, Houston	UDN Investigator	UDN Co-PI	
Roy Levitt, MD	University of Miami, Miami	UDN Investigator	UDN MD	
Richard A. Lewis, MD, MS	Baylor College of Medicine, Houston	UDN Investigator	UDN MD	
Pengfei Liu, PhD	Baylor College of Medicine, Houston	UDN Investigator	UDN Laboratory Director	
Xue Zhong Liu, MD, PhD, FACS	University of Miami, Miami	UDN Investigator	UDN MD	
Nicola Longo, MD, PhD	University of Utah, Salt Lake City	UDN Investigator	UDN MD	
Sandra K. Loo, PhD	University of California Los Angeles, Los Angeles	UDN Investigator	UDN MD	
Joseph Loscalzo, MD, PhD	Harvard Medical School, Boston	UDN Investigator	UDN PI	
Richard L. Maas, MD, PhD	Harvard Medical School, Boston	UDN Investigator	UDN MD	
Ellen F. Macnamara, MS, CGC	NIH, UDP, Bethesda	UDN Investigator	UDN Genetic Counselor	
Calum A. MacRae, MD, PhD	Harvard Medical School, Boston	UDN Investigator	UDN MD	
Valerie V. Maduro, BS	NIH, UDP, Bethesda	UDN Investigator	UDP Translational Laboratory Manager	
AudreyStephannie Maghiro, BS	Harvard Medical School, Boston	UDN Investigator	UDN Coordinating Center Lead	
Rachel Mahoney, MS, CGC	Harvard Medical School, Boston	UDN Investigator	UDN Genetic Counselor, Project Manager	
May Christine V. Malicdan, MD, PhD	NIH UDP, NHGRI	UDN Investigator	UDN Staff Scientist, Director of UDP Translational Research Laboratory	
Laura A. Mamounas, PhD	NIH, Bethesda	UDN Investigator	UDN Program Director	
Teri A. Manolio, MD, PhD	NIH, Bethesda	UDN Investigator	UDN Program Director	
Rong Mao, MD, FACMG	University of Utah, Salt Lake City and ARUP	UDN Investigator	UDN Molecular Geneticist	

#### Appendix 2 (continued) Role Contribution Name Location UDN Kenneth Maravilla, University of UDN MD MD Washington, Investigator Seattle Ronit Marom, MD, **Baylor College UDN** Sequence UDN PhD of Medicine, Investigator Analyst Houston UDN Gabor Marth, DSc University of UDN Utah, Salt Lake Investigator Bioinformatician City Beth A. Martin, MD Stanford UDN UDN MD University, Investigator Stanford Martin G. Martin, University of UDN UDN MD Utah, Salt Lake Investigator Bioinformatician City Julian A. Martínez-University of UDN UDN PI Agosto, MD, PhD California, Los Investigator Angeles Colby T. Marvin University of UW-CMG UW-CMG scientist Washington investigator Shruti Marwaha, Stanford UDN UDN University, PhD Investigator Bioinformatician Stanford Jacob McCauley, University of UDN UDN MD PhD Miami, Investigator Miami Allyn McConkie-Duke UDN UDN MD Rosell, PhD University, Investigator Durham Alexa T. McCray, Harvard UDN UDN PI PhD Medical Investigator School, Boston Elisabeth McGee, UDN Nurse University of UDN CNS, APRN, CPN California, Investigator Practitioner Los Angeles Sean McGee University of UW-CMG UW-CMG scientist Washington investigator Daniel J. McGoldrick UW-CMG UW-CMG scientist University of investigator Washington Betselote University of UW-CMG UW-CMG scientist Mekonnen Washington investigator Heather Mefford, Seattle UDN UDN MD MD, PhD Children's Investigator Hospital, Seattle J. Lawrence Merritt, Seattle UDN UDN MD MD Children's Investigator Hospital, Seattle Matthew Might, University of UDN UDN PI PhD Alabama, Investigator Birmingham

Appendix 2 (cont		Dali	Cambullest
Name	Location	Role	Contribution
John Mulvihill, MD	NIH, Bethesda	UDN Investigator	UDN Senior Consultant
Mariko Nakano- Okuno, PhD	University of Alabama, Birmingham	UDN Investigator	UDN Bioethics Advisor
John H. Newman, MD	Vanderbilt University, Nashville	UDN Investigator	UDN PI
Sarah K. Nicholas, MD	Baylor College of Medicine, Houston	UDN Investigator	UDN MD
Deborah Nickerson, PhD	University of Washington, Seattle	UDN-CMG Investigator	CMG PI
Patrick M. Nielsen	University of Washington	UW-CMG investigator	UW-CMG scientist
Shirley Nieves- Rodriguez, PhD Candidate	University of California, Los Angeles	UDN Investigator	UDN Researcher
Donna Novacic, MD	NIH UDP, Bethesda, MD	UDN Investigator	UDN MD
Devin Oglesbee, PhD	Mayo Clinic, Rochester	UDN Investigator	UDN Pl, Metabolomics Core
James P. Orengo, MD, PhD	Baylor College of Medicine, Houston	UDN Investigator	UDN MD
Laura Pace, MD, PhD	University of Utah, Salt Lake City	UDN Investigator	UDN MD
Stephen Pak, PhD	Washington University in St. Louis, St. Louis	UDN Investigator	UDN MD – Model Organisms
J. Carl Pallais, MD	Harvard Medical School, Boston	UDN Investigator	UDN MD
Christina G.S. Palmer, PhD, CGC	University of California, Los Angeles	UDN Investigator	UDN PI
Jeanette C. Papp, MD	University of California, Los Angeles	UDN Investigator	UDN MD
Neil H. Parker, MD	University of California, Los Angeles	UDN Investigator	UDN MD
Karynne Patterson	University of Washington	UW-CMG investigator	UW-CMG scientist
John A. Phillips III, MD	Vanderbilt University, Nashville	UDN Investigator	UDN MD
Jennifer E. Posey, MD	Baylor College of Medicine, Houston	UDN Investigator	UDN MD
Lorraine Potocki, MD	Baylor College of Medicine, Houston	UDN Investigator	UDN MD

Name	Location	Role	Contribution
Barbara N. Pusey Swerdzewski, MS	NIH, UDP, Bethesda, MD	UDN Investigator	UDN Bioinformatics
Aaron Quinlan, PhD	University of Utah, Salt Lake City	UDN Investigator	UDN Bioinformatics
Aparna Radhakrishnan	University of Washington	UW-CMG investigator	UW-CMG scientist
Deepak A. Rao, MD, PhD	Harvard Medical School, Boston	UDN Investigator	UDN MD
Anna Raper, MS, CGC	University of Pennsylvania, Philadelphia	UDN Investigator	UDN Genetic Counselor
Genecee Renteria, BS	University of California, Los Angeles	UDN Investigator	UDN Research Assistant
Chloe M. Reuter, MS, CGC	Stanford University, Stanford	UDN Investigator	UDN Genetic Counselor
Matthew A. Richardson	University of Washington	UW-CMG investigator	UW-CMG scientist
Lynette Rives, BS	Vanderbilt University, Nashville	UDN Investigator	UDN Lab Manager
Amy K. Robertson, MSN, BSN, FNP	Vanderbilt University, Nashville	UDN Investigator	UDN Nurse Practitioner
Lance H. Rodan, MD	Harvard Medical School, Boston	UDN Investigator	UDN MD
Gwendolin T. Roote	University of Washington	UW-CMG investigator	UW-CMG scientist
Jill A. Rosenfeld, MS, CGC	Baylor College of Medicine, Houston	UDN Investigator	UDN Site Manager
Natalie Rosenwasser, MD	Seattle Children's Hospital, Seattle	UDN Investigator	UDN MD
Francis Rossignol, MD	NIH, UDP, NHGRI Bethesda, MD	UDN Investigator	UDN MD
Maura Ruzhnikov, MD	University of Miami, Miami	UDN Investigator	UDN MD
Erica L. Ryke	University of Washington	UW-CMG investigator	UW-CMG scientist
Ralph Sacco, MD	University of Miami, Miami	UDN Investigator	UDN MD
Jacinda B. Sampson, MD	Stanford University, Stanford	UDN Investigator	UDN MD
Mario Saporta, MD, PhD	University of Miami, Miami	UDN Investigator	UDN MD

#### Appendix 2 (continued)

Name	Location	Role	Contribution
Judy Schaechter, MD, MBA	University of Miami, Miami	UDN Investigator	UDN MD
Timothy Schedl, PhD	Washington University in St. Louis, St. Louis MOSC	UDN Investigator	UDN PI – Model Organisms
Kelly Schoch, MS, CGC	Duke University, Durham	UDN Investigator	UDN Genetic Counselor
lsabelle Schrauwen	Columbia	UW-CMG investigator	UW-CMG scientist
Daryl A. Scott, MD	Baylor College of Medicine, Houston	UDN Investigator	UDN MD
C. Ron Scott, MD	University of Washington, Seattle	UDN Investigator	UDN MD
Vandana Shashi, MD	Duke University, Durham	UDN Investigator	UDN PI
limann Shin, PhD	Washington University in St. Louis, St. Louis MOSC	UDN Investigator	UDN Scientist – Model Organisms
Kathryn M. Shively	University of Washington	UW-CMG investigator	UW-CMG scientist
Edwin K. Silverman, MD, PhD	Harvard Medical School, Boston	UDN Investigator	UDN MD
Janet S. Sinsheimer, PhD	University of California, Los Angeles	UDN Investigator	UDN MD
Kathy Sisco, RN, CPNP	Washington University in St. Louis, St. Louis	UDN Investigator	UDN Clinical Site Coordinator
Edward C. Smith, MD	Duke University, Durham	UDN Investigator	UDN MD
Joshua D. Smith	University of Washington	UW-CMG investigator	UW-CMG scientist
Kevin S. Smith, PhD	Stanford University, Stanford	UDN Investigator	UDN Research Scientist
Lilianna Solnica- Krezel, PhD	Washington University in St. Louis, St. Louis MOSC	UDN Investigator	UDN PI
Ben Solomon, MD	NIH, UDP, NHGRI Bethesda, MD	UDN Investigator	UDN MD
Rebecca C. Spillmann, MS, CGC	Duke University, Durham	UDN Investigator	UDN Genetic Counselor

Name	Location	Role	Contribution
Joan M. Stoler, MD	Harvard Medical School, Boston	UDN Investigator	UDN MD
Kathleen Sullivan, MD, PhD	Children's Hospital of Philadelphia, Philadelphia	UDN Investigator	UDN PI
Jennifer A. Sullivan, MS, CGC	Duke University, Durham	UDN Investigator	UDN Genetic Counselor
Angela Sun, MD	Seattle Children's Hospital, Seattle	UDN Investigator	UDN MD
Shirley Sutton, BS	Stanford University, Stanford	UDN Investigator	UDN Lab Manager
David A. Sweetser, MD, PhD	Harvard Medical School, Boston	UDN Investigator	UDN PI
Holly K. Tabor, PhD	Stanford University, Stanford	UDN Investigator	UDN MD
Monica Tackett	University of Washington	UW-CMG investigator	UW-CMG scientist
Queenie KG. Tan, MD	Duke University, Durham	UDN Investigator	UDN MD
Amelia L. M. Tan, PhD	Harvard Medical School, Boston	UDN Investigator	UDN Bioinformatics
Mustafa Tekin, MD	University of Miami, Miami	UDN Investigator	UDN PI
Fred Telischi, MD, FACS, MEE	University of Miami, Miami	UDN Investigator	UDN MD
Willa Thorson, MD	University of Miami, Miami	UDN Investigator	UDN MD
Cynthia J. Tifft, MD, PhD	NIH, UDP, NHGRI Bethesda, MD	UDN Investigator	UDN Pl, Deputy Clinical Director NHGRI
Camilo Toro, MD	NIH, UDP, Bethesda, MD	UDN Investigator	UDN PI, UDP Program
Alyssa A. Tran	Baylor College of Medicine, Houston	UDN Investigator	UDN Site Coordinator
Rachel A. Ungar, PhD Candidate	Stanford University, Stanford	UDN Investigator	UDN Researcher
Tiina K. Urv, PhD	NIH, Bethesda	UDN Investigator	UDN Program Director
Adeline Vanderver, MD	Children's Hospital of Philadelphia, Philadelphia	UDN Investigator	UDN MD

Appendix 2 (continued)

Namo	Location	Pole	Contribution
Name Matt Velinder, PhD	Location University of	<b>Role</b>	UDN Bioinformatics
	Utah, Salt Lake City	Investigator	
David Viskochil, MD, PhD	University of Utah, Salt Lake City	UDN Investigator	UDN MD
Tiphanie P. Vogel, MD, PhD	Baylor College of Medicine, Houston	UDN Investigator	UDN MD
Colleen E. Wahl, ARNP	NIH, Bethesda	UDN Investigator	UDN Nurse Practitioner
Melissa Walker, MD, PhD	Harvard Medical School, Boston	UDN Investigator	UDN MD
Stephanie Wallace, MD	Seattle Children's Hospital, Seattle	UDN Investigator	UDN MD
Nicole M. Walley, MS	Duke University, Durham	UDN Investigator	UDN Research Coordinator
Jennifer Wambach, MD, MS	Washington University in St. Louis, St. Louis	UDN Investigator	UDN MD
Jijun Wan, BS	University of California, Los Angeles	UDN Investigator	UDN Research Assistant
Gao Wang	Columbia	UW-CMG investigator	UW-CMG scientist
Lee-kai Wang, BS	University of California, Los Angeles	UDN Investigator	UDN Bioinformatics
Michael F. Wangler, MD	Baylor College of Medicine, Houston	UDN Investigator	UDN PI – Model Organisms
Patricia A. Ward, MS, CGC	Baylor College of Medicine, Houston	UDN Investigator	UDN Genetic Counselor and Site Coordinator
Daniel Wegner, MS	Washington University in St. Louis, St. Louis	UDN Investigator	UDN Lab Manager - Model Organisms
Jeffrey M. Weiss	University of Washington	UW-CMG investigator	UW-CMG scientist
Monika Weisz Hubshman, MD, PhD	Baylor College of Medicine, Houston	UDN Investigator	UDN MD
Tara Wenger, MD	Seattle Children's Hospital, Seattle	UDN Investigator	UDN MD
Monte Westerfield, PhD	University of Oregon MOSC, Eugene	UDN Investigator	UDN PI – Model Organisms
Marsha M. Wheeler	University of Washington	UW-CMG investigator	UW-CMG scientist

Appendix 2 (continued)			
Name	Location	Role	Contribution
Matthew T. Wheeler, MD, PhD	Stanford University, Stanford	UDN Investigator	UDN PI
Jordan Whitlock, PhD Candidate	University of Alabama, Birmingham	UDN Investigator	UDN Researcher
Lynne A. Wolfe, MS, CRNP, BC	NIH UDP, NHGRI, Bethesda, MD	UDN Investigator	UDN Site Coordinator and Senior Nurse Practitioner
Kim Worley, PhD	Baylor College of Medicine, Houston	UDN Investigator	UDN MD – Sequencing
Changrui Xiao, MD	CHOC, Orange	UDN Investigator	UDN MD
Shinya Yamamoto	Baylor College of Medicine, Houston	UDN Investigator	UDN PI – Model Organisms
John Yang	NIH UDP, NHGRI	UDN Investigator	UDP Research Nurse Coordinator
Qian Yi	University of Washington	UW-CMG investigator	UW-CMG scientist
Xiaohong Zhang	University of Washington	UW-CMG investigator	UW-CMG scientist
Zhe Zhang, PhD	Children's Hospital of Philadelphia, Philadelphia	UDN Investigator	UDN Bioinformatics
Stephan Zuchner, MD, PhD	University of Miami School of Medicine, Miami	UDN Investigator	UDN PI

#### References

- Cummings BB, Marshall JL, Tukiainen T, et al. Improving genetic diagnosis in Mendelian disease with transcriptome sequencing. *Sci Transl Med.* 2017;9(386): eaal5209. doi:10.1126/scitranslmed.aal5209
- Gonorazky HD, Naumenko S, Ramani AK, et al. Expanding the boundaries of RNA sequencing as a diagnostic tool for rare Mendelian disease. *Am J Hum Genet.* 2019; 104(5):466-483. doi:10.1016/j.ajhg.2019.04.004
- Frésard L, Smail C, Ferraro NM, et al. Identification of rare-disease genes using blood transcriptome sequencing and large control cohorts. *Nat Med.* 2019;25(6):911-919. doi:10.1038/s41591-019-0457-8
- Kremer LS, Bader DM, Mertes C, et al. Genetic diagnosis of Mendelian disorders via RNA sequencing. Nat Commun. 2017;8(1):15824. doi:10.1038/ncomms15824
- Lee H, Huang AY, Wang Lk, et al. Diagnostic utility of transcriptome sequencing for rare Mendelian diseases. *Genet Med.* 2020;22(3):490-499. doi:10.1038/s41436-019-0672-1
- Lee H, Nelson SF. The frontiers of sequencing in undiagnosed neurodevelopmental diseases. Curr Opin Genet Dev. 2020;65:76-83. doi:10.1016/j.gde.2020.05.003
- Züchner S, Mersiyanova IV, Muglia M, et al. Mutations in the mitochondrial GTPase mitofusin 2 cause Charcot-Marie-Tooth neuropathy type 2A. Nat Genet. 2004;36(5): 449-451. doi:10.1038/ng1341
- Park SY, Kim SY, Hong YH, Cho SI, Seong MW, Park SS. A novel double mutation in cis in MFN2 causes Charcot-Marie-Tooth neuropathy type 2A. *Neurogenetics*. 2012; 13(3):275-280. doi:10.1007/s10048-012-0327-8
- Kotruchow K, Kabzińska D, Hausmanowa-Petrusewicz I, Kochański A. A late-onset and mild form of Charcot-Marie-Tooth disease type 2 caused by a novel splice-site mutation within the Mitofusin-2 gene. *Acta Myol.* 2013;32:166-169.
- Boaretto F, Vettori A, Casarin A, et al. Severe CMT type 2 with fatal encephalopathy associated with a novel MFN2 splicing mutation. *Neurology*. 2010;74(23):1919-1921. doi:10.1212/wnl.0b013e3181e240f9
- Brechtmann F, Mertes C, Matusevičiūtė A, et al. OUTRIDER: a statistical method for detecting aberrantly expressed genes in RNA sequencing data. *Am J Hum Genet* 2018; 103(6):907-917. doi:10.1016/j.ajhg.2018.10.025

- Middleton R, Gao D, Thomas A, et al. IRFinder: assessing the impact of intron retention on mammalian gene expression. *Genome Biol.* 2017;18(1):51. doi:10.1186/s13059-017-1184-4
- Corvelo A, Hallegger M, Smith CWJ, Eyras E. Genome-wide association between branch point properties and alternative splicing. *PLoS Comput Biol.* 2010;6(11): e1001016. doi:10.1371/journal.pcbi.1001016
- Zhang P, Philippot Q, Ren W, et al. Genome-wide detection of human variants that disrupt intronic branchpoints. *Proc Natl Acad Sci USA* 2022;119(44):e2211194119. doi:10.1073/pnas.2211194119
- Zaman M, Shutt TE. The role of impaired mitochondrial dynamics in MFN2-mediated pathology. Front Cell Dev Biol. 2022;10:858286. doi:10.3389/fcell.2022.858286