# **Peer**J

Food-burying behavior in red imported fire ants (Hymenoptera: Formicidae)

Wenquan Qin<sup>1</sup>, Xuan Chen<sup>2</sup>, Linda M. Hooper-Bùi<sup>3</sup>, Jiacheng Cai<sup>4</sup>, Lei Wang<sup>5</sup>, Zhaohui Sun<sup>1</sup>, Xiujun Wen<sup>1</sup> and Cai Wang<sup>1</sup>

<sup>1</sup> Guangdong Key Laboratory for Innovation Development and Utilization of Forest Plant Germplasm, College of Forestry and Landscape Architecture, South China Agricultural University, Guangzhou, Guangdong, China

<sup>2</sup> Department of Biology, Salisbury University, Salisbury, MD, USA

- <sup>3</sup> Department of Environmental Sciences, Louisiana State University, Baton Rouge, LA, USA
- <sup>4</sup> Department of Mathematics and Computer Science, Salisbury University, Salisbury, MD, USA
- <sup>5</sup> College of Agriculture, South China Agricultural University, Guangzhou, Guangdong, China

#### ABSTRACT

The food-burying behavior has been reported in many mammals and birds, but was rarely observed in invertebrates. The red imported fire ants, Solenopsis invicta Buren, is an invasive pest in many areas of the world that usually performing food-burying during the foraging processes. However, the impacted factors and measureable patterns of this behavior is largely unknown. In the present study, food-burying vs food-transport behaviors of Solenopsis invicta were observed under laboratory and field conditions. When starved (no food was provided for 37 days) in the laboratory, food (sausage) was consumed by large numbers of ants, and few burying behaviors were observed. However, when food was provided until satiation of the colonies, food-transport was suppressed and significantly more soil particles were relocated on the food and graph paper square (where the food was placed) when compared with these colonies exposed to starved conditions. Videotapes showed that soil particles  $(1.47 \pm 0.09 \text{ mm}^2)$  were preferentially placed adjacent to (in contact with) the food items at the beginning; and after the edges were covered, ants transported significantly smaller soil particles  $(1.13 \pm 0.06 \text{ mm}^2)$  to cover the food. Meanwhile, larger particles  $(1.96 \pm 0.08 \text{ mm}^2)$  were pulled/dragged around (but not in contact with) the food. Interestingly, only a small number of ants, mainly the small workers, were involved in food-burying, and the ants tended to repeatedly transport soil particles. A total of 12 patterns of particle transport were identified, and soil particles were most frequently picked from the foraging arena and subsequently placed adjacent to the food. In the field, almost all released food was actively transported by Solenopsis invicta workers, and no burying behavior was observed. Our results show that the food-burying behavior of *Solenopsis invicta* may be associated with the suppressed foraging activity, and the burying task may be carried out by certain groups of workers.

Subjects Agricultural Science, Animal Behavior, Entomology Keywords Ant, Eusocial insect, Transport, *Solenopsis invicta*, Foraging, Soil particle

## INTRODUCTION

The red imported fire ant, *Solenopsis invicta* Buren, is a significant pest that has been introduced into many areas around the world, including North America, Australia, China,

Submitted 8 October 2018 Accepted 27 December 2018 Published 25 January 2019

Corresponding authors Xiujun Wen, wenxiujun@scau.edu.cn Cai Wang, wangcai@scau.edu.cn

Academic editor Ilaria Negri

Additional Information and Declarations can be found on page 15

DOI 10.7717/peerj.6349

Copyright 2019 Qin et al.

Distributed under Creative Commons CC-BY 4.0

#### **OPEN ACCESS**

and Asian-Pacific regions (*Morrison et al., 2004; Zeng et al., 2005; Ascunce et al., 2011; Wetterer, 2013; Wylie & Janssen-May, 2017*). The invasion of *Solenopsis invicta* has represented a major threat to native arthropods and small vertebrates in many ecological communities (*Holway et al., 2002; Orrock & Danielson, 2004; Thawley & Langkilde, 2016; Darracq et al., 2017*). Baiting is one of the most successful methods for the control of *S. invicta*, especially when area-wide fire ant management is needed (*Williams, Collins & Oi, 2001; Rust & Su, 2012*). For example, after 3 years of broadcast bait treatments, *Wylie et al. (2016)* reported that *S. invicta* has been eradicated in two infested areas of Queensland, Australia. The effectiveness of baiting largely depends on the foraging behaviors of *S. invicta* (i.e., food/bait searching, recruitment, feeding, transportation, and other behaviors associated with foraging), which have been widely studied in the past decades (*Cook et al., 2010; Wilder et al., 2011; Tschinkel, 2011; Wang et al., 2016, 2018*).

However, some aspects of foraging behaviors have not yet been thoroughly investigated. One example is the utilization of particles (soil and debris) by *S. invicta* for different purposes during foraging. For example, *Barber et al. (1989)* found that when honey was provided, *S. invicta* workers covered honey with particles which were then carried back to the nest and sucked like a sponge. *Wang et al. (2018)* observed that when *S. invicta* workers fed upon a droplet of sugar water, the ants usually placed soil particles into the edge of the droplet to break the water tension. Then they were able to suck the sucrose water that eventually spread on the soil particles. Similar particle-utilization behaviors were also observed during the liquid-feeding processes of ants *Pogonomyrmex badius* (Latreille) (*Morrill, 1972*), *Aphaenogaster subterranea* Latreille, and *A. senilis* Mayr (*Maák et al., 2017*).

Besides, *S. invicta* performs some unique particle-utilization behaviors that have not been reported in other ant species. For example, *S. invicta* workers sometimes carry soil or other coarse particles to "bury" large food items that cannot be transported immediately (*Hölldobler & Wilson, 1990; Xu et al., 2007*). The food-burying behaviors have been extensively studied in some mammals and birds. Those animals bury food items when the food is not needed at the moment, or when the environment does not allow the individuals to consume the food immediately (*Abbott & Quink, 1970; Miyaki, 1987; Hayashida, 1989; Wauters, Tosi & Gurnell, 2002; Su, Ma & Zong, 2007; Zong et al., 2010, 2014; Steele et al., 2011*). However, to our best knowledge, no previous studies have focused on the food-burying behavior in an invertebrate, eusocial species. The food-burying behavior may reduce the effective of fire ant baiting because the granular baits (containing soybean oil as the attractant) may deteriorate within a short period of time under natural conditions if they are buried rather than transported by ants.

Our preliminary observations showed that the burying and foraging behaviors seem "competitive" because food items (e.g., frozen crickets and sausage) usually were either transported by groups of *S. invicta* workers or buried (partially or entirely) with soil particles. In the latter case, the food was usually not consumed by ants evidently (W. Qin and C. Wang, 2016, unpublished data). Based on these observations, we hypothesized that *Solenopsis invicta* would forage food when ants were starved, and perform burying

behavior when plenty food was provided. In the present study, the foraging and burying behaviors were first compared when ants were starved or fed until satiation in the laboratory, and then observed under field conditions.

Division of labors (different groups of workers are specialized to carry out certain tasks) during food/soil transport have been previously described in some ants (*Beshers & Fewell, 2001*). For example, both of the nest excavation (upward transport of excavated sand) and food storage (downward transport of seed) processes of the harvester ant, *Pogonomyrmex badius* (Latreille), were carried out in stages by different groups of individuals (*Tschinkel, Rink & Kwapich, 2015*). However, it is unclear whether *S. invicta* workers show division of labors and measurable behavioral patterns when they transport soil particles to bury the food on ground. To verify this, we took videos in the laboratory to determine the behaviors of individual ants involved with the food-burying process.


## **MATERIALS AND METHODS**

#### Ant collection and rearing

Eight colonies of Solenopsis invicta were collected from different ant mounds (>5 m from each other) in the greenbelt near the South China Agricultural University (23°9'N, 113°21'E), Guangzhou, China, on 12 November 2016. The methods provided by Wang et al. (2018) were modified to collect and maintain Solenopsis invicta colonies. In brief, ant mounds that contained large number of eggs, larvae, pupae, and adults were rapidly transferred by shovel to a 1.5 L plastic box (16  $\times$  12  $\times$  9.5 cm (L  $\times$  W  $\times$  H)) which was sealed and brought to the laboratory within 1 h. A foraging arena (uncovered plastic storage container,  $29 \times 16 \times 9.5$  cm (L  $\times$  W  $\times$  H)) was prepared by coating the walls with Teflon (Dupont, Beijing, China) to prevent ant escape. The bottom of the foraging arenas was evenly covered with 200 g loamy clay soil (44% sand, 21% silt, and 35% clay). Here, we decided to use the loamy clay soil because it is in red color and therefore can be easily distinct from ants which have dark-colored bodies. Also, we previously observed that S. invicta relocated particles of loamy clay to bury food items in the field. Before use, soil was ground using wooden mortars and pestles, and sifted through a three mm sieve to remove any coarse materials (our preliminary studies showed that S. invicta workers did not transport soil particles >3 mm in diameter). The sizes of sifted particles used in the present study were ranging from 0 to 13.7 mm<sup>2</sup>. A silicon tube (0.4 cm in inner diameter, and 20 cm in length) was used to connect the nest box (containing nest materials) and foraging arena (Fig. 1A). Ant colonies were allowed to acclimate in the laboratory for  $\sim 2$  months (Fig. 1B). Eppendorf tubes (10 mL) containing the 20% honey/water solution and plain water were placed in the foraging arenas, and frozen crickets were provided ad libitum.

## Food-burying vs food-transport activities under starved or fed conditions

The procedures of the laboratory study were shown on Fig. 1B. We stopped feeding ants with crickets and honey/water solution 37 days before the experiment, but plain water was



**Figure 1 Experimental arenas and diagram depicting the experimental design.** (A) Experimental arenas, and (B) diagram depicting the experimental design. *Solenopsis invicta* colonies were collected from the field by transferring the mound materials containing large number of eggs, larvae, pupae, and adults to a plastic box (nest box), which was then connected with a foraging area where the experiments were set-up. The first foraging test was conducted under starved conditions, and the second foraging test and videotaping were conducted when food was provided until satiation of the colonies. The photograph was taken by the first author. Full-size DOI: 10.7717/peerj.6349/fig-1

still provided. O'brien & Hooper-Bùi (2005) reported that 4 days of starvation of Solenopsis invicta colonies are needed when they were reared under laboratory conditions to simulate foraging ants in the field. In the present study, no food was provided for a long period of time to ensure that the first test was conducted when ants were completely starved. Temperature was maintained at  $21 \pm 2$  °C during this and following experiments. Two pieces of graph paper (5 × 5 cm, with 10 lines per centimeter) coated with a layer of plastic membrane were placed on half of the foraging arena that was far from the entrance of the nesting box (Fig. 1A). A small piece ( $10 \times 10 \times 1.5$  mm) of sausage (Guangdong Shuanghui Food Co. Ltd., Qingyuan, Guangdong, China) or a false food

(square acrylic plates  $(10 \times 10 \times 1.5 \text{ mm})$  covered with a layer of plastic membrane with the same color as the sausage) was glued on the center of the graph paper. We used the false food as the control to investigate whether a non-food object (that bears a similar search image to food items) can also trigger foraging/burying behaviors of *Solenopsis invicta*. A high-resolution picture was taken for each graph paper every 60 min for 4 h, and the number of foraging ants that on or adjacent to (in contact with) the food items (real or false) were counted after 1 h of food release. At the end of the experiment, soil particles on the graph paper and food were collected with soft forceps and weighed using a 0.1 mg electronic balance. Although some particles were transported around (no contact with) the food, they were still considered to be the result of burying behavior (see Results). This test was repeated 32 times (four times for each colony). Only one test was conducted for each colony each day. After the first test, ants were again fed 20% honey/water solution and frozen crickets. The second test was conducted after ants were fed until satiation for 15 days (Fig. 1B), and the procedures were the same to the first test as mentioned above.

For each test, the active foraging behavior was defined as  $\geq 20\%$  of the food was consumed by ants, and the active burying behavior was defined as  $\geq 10$  soil particles were found on or adjacent to (in contact with) food items (real or false). The number of foraging ants and weight of particles was compared using two-way analysis of variance (ANOVA, SAS 9.4; SAS Institute, Cary, NC, USA) with ant colony as the random effect and treatments (combinations of food types (real or false) and feeding status (starved or fed)) as the fixed effect, followed by Tukey's honest significant differences (HSD) tests for multiple comparisons. The significance level was determined at  $\alpha = 0.05$ for all tests.

#### Behavioral patterns of individual ants under fed conditions

Some colonies always exhibited active burying behavior after ants were fed until satiation (see Results), thus two of them were selected for videotaping to determine the behavioral patterns of individual ants. Only real food was videotaped because false food triggered little burying activity (see 'Results'). A piece of graph paper was placed in the foraging arena, and a small piece of sausage was affixed on the center of the graph paper as described above. Video was then taken for the following 2 h. Only one video was taken for each colony each day. In total, 10 videos (five videos for each colony) were obtained, and we assume that these data are independent.

A screenshot was taken at 15 min intervals during the video, and the number of soil particles found on or adjacent to, or around the food was counted. At each time interval, the number of particles-recorded only when  $\geq$ 5 particles were placed on the food and graph paper-on each location was converted to percentage, which was then transformed to *ln*-ratios because of the sum constraint of the compositional data (*Aitchison, 1986; Kucera & Malmgren, 1998*). The transformed data were compared using repeated measures ANOVA (SPSS 24; SPSS Inc., Chicago, IL, USA) with time as the within-subjects effect and location as the between-subjects effect. The degrees of freedom were corrected with Greenhouse–Geisser method due to the violation of Mauchly's Test of

Sphericity (*Greenhouse & Geisser*, 1959). One-way ANOVA was performed for each time interval for multiple comparisons. At the end of each video (2 h), the size of each particle was measured using the ImageJ software (US National Institutes of Health, Bethesda, MD, USA), and compared among locations using the one-way ANOVA (SAS 9.4).

Furthermore, the number of ants that performed burying, foraging (including staying on the food for dissecting or sucking), or wandering on the graph paper was counted every 5 min, and compared using repeated measures ANOVA (SPSS 24) with time as the within-subjects effect and behavior as the between-subjects effect. The degrees of freedom were adjusted with Greenhouse–Geisser method due to the violation of Mauchly's Test of Sphericity. One-way ANOVA was performed for each time interval for multiple comparisons. Ants involved in particle transport were traced and the following information was recorded: (i) worker-size class of each particle transporter (small, medium, or large worker); (ii) time spent by each ant during transport; (iii) number of relocated particles for each ant; and (iv) average time spent transporting each particle by each ant. The time and number (measurement (ii)–(iv)) were compared among ant sizes (large, medium, and small workers) using the one-way ANOVA (SAS 9.4).

The pattern of each transport event was classified based on the location where the soil particle was picked and placed on the graph paper. The time between picking (or when transporting onto the graph paper from the foraging arena) and placing of each particle was recorded and compared among transport patterns using the one-way ANOVA (SAS 9.4). After each ANOVA, Tukey's HSD test was conducted for post hoc analyses.


#### **Field observation**

The field investigation was performed in June and July 2017, near the South China Agricultural University where the *Solenopsis invicta* activity was previously detected. A total of 44 study sites (with >5 m interval between any adjacent sites) were randomly selected along the green belt. The tests were conducted from 17:20 to 19:20 (the temperature was between 30 and 32 °C, the relative humidity was between 70% and 80%, and study sites were not under direct sunlight during the study). Right before the test, a square ( $4.8 \times 4.8 \text{ cm}$ ) of the V-tech<sup>®</sup> tape (Guangzhou, China) was affixed on the ground (either on soil or on the cement roadbed), and a piece of sausage ( $10 \times 10 \times 2 \text{ mm}$ ) was fixed on the center of the tape using an insect pin. A photograph was taken at the 60 min mark to determine the behavioral activities (food-burying vs food-transport) of ants. Similar to the laboratory study, the active burying behavior was determined if there were  $\geq 10$  particles found on or adjacent to the food. The foraging behaviors were also recorded if numerous ants (>30) were recruited to dissect the sausage, or if the food was transported away from the tape by ants.

## RESULTS

#### Burying vs foraging activities under starved or fed conditions

Sausage (real food) attracted a large number of ants from colonies under starved conditions (Fig. 2). At 4 h, most sausage was actively foraged by starved ants, whereas little was consumed by fed ant colonies (Fig. 3A). The number of foraging ants on or adjacent to



**Figure 2 Examples of food-transport and food-burying behaviors of** *S. invicta* **workers.** Examples of behaviors of *S. invicta* workers in response to the real food (small pieces of sausage) and false food (square acrylic plates) when they were starved or fed until satiation. Under starved conditions, sausage attracted a large number of foraging ants to dissect and transport the food, but few food-burying behaviors were observed. However, when ants were fed until satiation they tended to bury the sausage with soil particles instead of transporting the food. The false food caused few food-transport or burying activities whenever the ants were starved or fed. The photographs were taken by the first author. Full-size DOI: 10.7717/peerj.6349/fig-2

(in contact with) the sausage was significantly higher when ants were starved than that when ants were fed (F = 565.01; df = 3, 96; P < 0.0001; Fig. 3B). False food attracted few ants throughout the test whether the ants were starved or fed (Figs. 2 and 3B).

A high frequency of burying behavior was observed by ants from fed colonies (Fig. 3C). Significantly more soil particles (measured in weight) were transported by fed ants compared with starved ants (F = 36.94; df = 3, 96; P < 0.0001; Fig. 3D). Interestingly, five ant colonies always showed the active burying behavior when they were fed, whereas the other colonies never exhibited similar behavior (Table S1). False food triggered

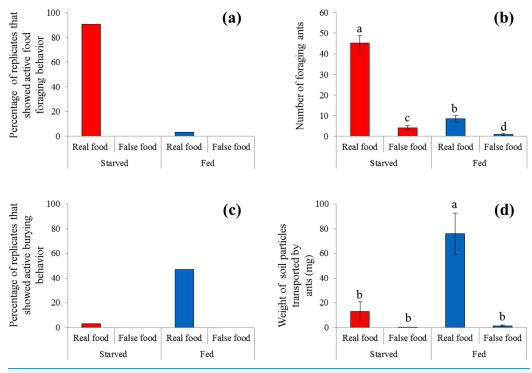
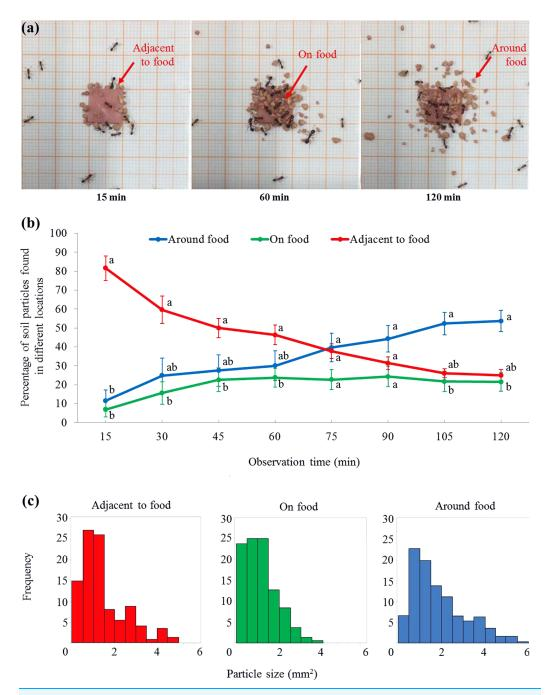


Figure 3 Food-transport and food-burying behaviors. (A) Percentage of replicates that showed active food-transport behaviors, (B) number of foraging ants (mean  $\pm$  SE) on and adjacent to the food, (C) percentage of replicates that showed active food-burying behaviors, and (D) weight of soil particles (mean  $\pm$  SE) relocated on the food (real or false) and graph paper are presented. Number of foraging ants and weight of particles were compared using the two-way ANOVA with ant colony as a random factor and treatment as a fixed factor. Different letters indicate significant differences (P < 0.05). Full-size  $\square$  DOI: 10.7717/peerj.6349/fig-3

very few burying activities regardless whether the colonies were starved or fed (Figs. 3C and 3D).

#### Behavioral patterns of individual ants under fed conditions

For the percentage (transformed data) of soil particles, there was no significant effect from the locations (F = 2.59, df = 2, 15, P = 0.108) or time (F = 0.00, df = 2.7, 40.8, P = 1.000), while the interaction effect between time and location was significant (F = 11.73, df = 5.4, 40.8, P < 0.001). At 15 min, ant placed significantly more particles adjacent to the food than that on or around the food (Figs. 4A and 4B; statistical results are shown in Table S2). From 30–60 min, significantly more particles were adjacent to the food than on the food, but both were not significantly different from the percentage of particles around the food (Figs. 4A and 4B). From 75–90 min, similar percentages of particles were found on, adjacent to, or around the food (Fig. 4B). From 105–120 min, significantly more particles were not significantly different from the percentage of particles were found in the three locations at the end of the experiment. The mean size of soil particles on the food (1.13 ± 0.06 mm<sup>2</sup> (mean ± SE, n = 165)) was significantly smaller than those particles adjacent to the food (1.47 ± 0.09 mm<sup>2</sup> (mean ± SE, n = 148)).



**Figure 4** Soil particles relocated on, adjacent to, or around the food. (A) Screenshots showing that soil particles were first relocated adjacent to the food (as shown at 15 min), and then transported onto the food (as shown at 60 min). Meanwhile, particles were relocated around the food (as shown at 60 and 120 min). The video was taken by the first author. (B) At each time interval, percentage (mean  $\pm$  SE) of particles on, adjacent to, or around the food was transformed to *ln*-ratios (the untransformed data were presented here). The transformed data were then compared using repeated measures ANOVA with time as the within-subjects effect and location as the between-subjects effect, and one-way ANOVA was performed for each time interval for multiple comparisons. Different letters indicate significant differences at each time interval (*P* < 0.05). (C) The size distribution of particles that were adjacent to (*n* = 148), on (*n* = 165), or around (*n* = 307) the food at the end of the experiment.

Full-size DOI: 10.7717/peerj.6349/fig-4

In turn, both these sets of particles were significantly smaller than those around the food  $(1.96 \pm 0.08 \text{ mm}^2 \text{ (mean} \pm \text{SE}, n = 307))$  (*F* = 26.56; d*f* = 2, 617; *P* < 0.0001; Fig. 4C).

There were significant effects from ant behavior (F = 122.23, df = 2, 27, P < 0.001), time (F = 3.80, df = 7.2, 193.3, P = 0.001), and their interaction (F = 4.21, df = 14.3, 193.3, P < 0.001). Only a few ants were involved in burying, which was significantly fewer than ants that wandered on the graph paper (during the 2 h mark), or foraged on the food (from 25–30 and 55–120 min) (Fig. 5A; statistical results are shown in Table S3). In total, 133 soil transporters were tracked during videotaping. Most of them were small workers (Fig. 5B). On average, each soil transporter repeatedly moved 6.7 ± 0.8 (mean ± SE) particles, which lasting for 381.4 ± 48.0 (mean ± SE) seconds. The time spent by each ant during transport and number of relocated particle were not significantly different among small, medium, and large workers (time: F = 1.94; df = 2, 130; P = 0.1480; number: F = 1.52; df = 2, 130; P = 0.2229; Figs. 5C and 5D). Also, the average time spent transporting each particle was similar when they were transported by workers of different sizes (F = 1.04; df = 2, 130; P = 0.3578; Fig. 5E).

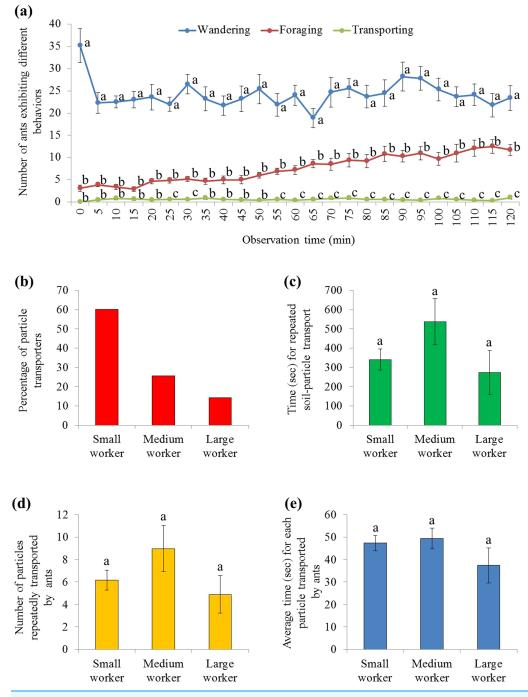
Moreover, 12 patterns were identified based on 881 particle transport events, including the long-distance (three patterns) as well as the short-distance (nine patterns) transport (Fig. 6A). Particles were most frequently picked from the foraging arena and subsequently placed adjacent to the food (Fig. 6B). Interestingly, significantly more time was required when particles were picked adjacent to the food and relocated on the food compared with many other patterns (F = 7.25; df = 11, 869; P < 0.0001; Fig. 6C).

#### **Field observation**

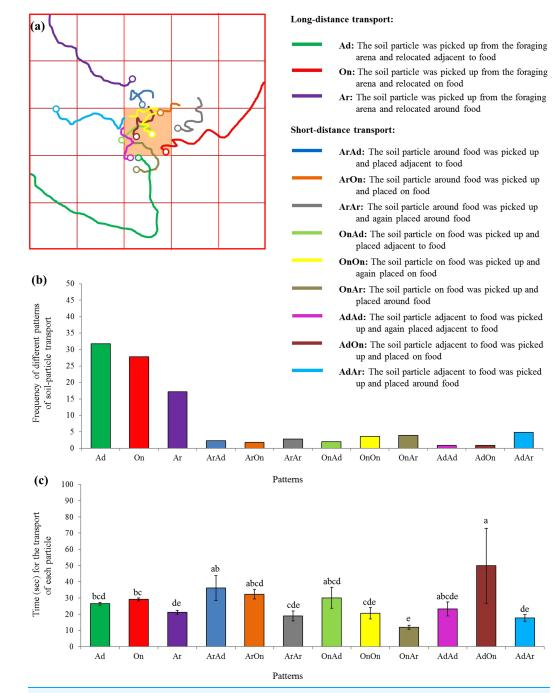
The active foraging behaviors were observed in almost all tests under field conditions. Meanwhile, soil particles and other coarse materials were found around (not in contact with) the food. However, no food was directly buried by particles (Fig. 7).

## DISCUSSION

The burying behaviors have been previously reported in some vertebrates such as mammals and birds. For example, *Frehner et al. (2017)* observed that the American badgers (*Taxidea taxus* (Schreber)) partially or entirely buried the carcasses of juvenile domestic cow (*Bos Taurus* L.) that was much larger than the badgers themselves. Also, many seed-eating rodent (e.g., *Peromyscus leucopus* (Rafinesque), *Clethrionomys gapperi* (Vigors), *Sciurus vulgaris* L., etc.) and birds (e.g., *Nucifraga caryocatactes* Brehm, *Sciurus* spp., etc.) usually hoard the seeds by burying them below the leaf litter or soil (*Abbott & Quink, 1970; Miyaki, 1987; Hayashida, 1989; Wauters, Tosi & Gurnell, 2002; Su, Ma & Zong, 2007; Zong et al., 2010, 2014; Steele et al., 2011*). Our study is the first to show that *Solenopsis invicta* workers buried food items when their foraging activity was suppressed. The particles relocated on and adjacent to the food may act as physical barriers to block competitors or to block the odors from the food. Interestingly, *S. invicta* workers preferentially transported particles adjacent to the food at the beginning, which may act as "steps" that favor the ants to subsequently move smaller particles onto the food. We also found particles around the food. These particles may be too large to be



**Figure 5 Behaviors of S.** *invicta* workers. (A) Number of S. *invicta* workers that exhibited wandering, foraging, and food-burying activities was compared using repeated measures ANOVA with time as the within-subjects effect and behavior as the between-subjects effect, and one-way ANOVA was performed for each time interval for multiple comparisons. Different letters indicate significant differences at each time interval (P < 0.05). (B) The percentage of large, medium, and small workers that exhibited the food-burying behavior. In total, 133 soil transporters were recorded from the 10 videos. (C) Time (mean  $\pm$  SE) spent repeatedly transporting the particles by each ant, (D) number (mean  $\pm$  SE) of relocated particles for each ant, and (E) the average time (mean  $\pm$  SE) spent transporting each particle by each ant were compared among ant sizes (large, medium, and small workers) using the one-way ANOVA. Different letters indicate significant differences (P < 0.05). Full-size DOI: 10.7717/peerj.6349/fig-5



**Figure 6 Patterns of particle transport.** (A) Examples of trails for the transport of soil particles by *S. invicta* workers. The hollow circles indicate the location that the particles were placed. Based on the location where the soil particle was picked and placed on the food or graph paper, 12 patterns were identified and indicated by different colors. (B) Frequency of each pattern of particle transport by ants. In total, 881 transport events were recorded and classified. (C) Time (mean  $\pm$  SE) spent for each transport event was compared among transport patterns using the one-way ANOVA. Different letters indicate significant differences (P < 0.05). Full-size ratio DOI: 10.7717/peerj.6349/fig-6

transported by most of these polymorphic ants, and therefore were left in the midway. Also, some of the small soil particles adjacent to the food were pushed away by the ants when they climbed onto the food, and eventually were distributed around the food.



**Figure 7** An example of the field observation. An example of the field observation, in which the active foraging behaviors were observed. No soil particle was found on or adjacent to the food, but some particles were found around the food. The photograph was taken by the first author. Full-size DOI: 10.7717/peeri.6349/fig-7

In this study we did not further investigate whether fire ants return to the hoard food like mammals and birds because: (1) the small piece of food dried within a few days, and therefore was no longer attractive to ants; and (2) the food was provided until colonies were satiated, and it may take a relatively long time when ants are hungry again and therefore may need to return to the hoard food. Someone may argue that S. invicta individuals lack the complicated cognitive (memory) processes. However, there is an increasing body of literatures showing the colony-level cognition in eusocial insects (the internal representations of cognition within the individuals and their interactions among colony members) that can be analogized to the complicated neural cognitive systems in vertebrates (Marshall & Franks, 2009; Trianni et al., 2011; Sasaki & Pratt, 2018). For example, Langridge, Franks & Sendova-Franks (2004) found that the emigrating time decreased after Leptothorax albipennis (Curtis) colonies gained experiments from successive emigration events. This study showed that ant colonies can fulfil complicated tasks and improve their collective performance based on memory-like processes. Further studies are needed to verify if the collective decision process could help fire ants to recover the hoard (buried food) like birds and mammals.

Division of labor is one of the features of social insects (*Elizalde & Folgarait, 2012*). Our study showed that only a few *S. invicta* workers were particle transporters during the

food-burying, and they usually transported particles repeatedly indicating that the burying task may be carried out by certain groups of workers as an example of behavioral polyethism. Also, our study showed that the short- and long-distance transport can be performed by the same transporter. It is likely that the burying behavior requires a simple procedure and no subtask is needed. Previous studies revealed that ant colony can contain a large proportion of inactive workers (*Charbonneau & Dornhaus, 2015*). Some recent research shows that these inactive individuals actually had important biological functions (*Hasegawa et al., 2016*). For example, *Charbonneau, Sasaki & Dornhaus (2017*) reported that removal of the active laborers of *Temnothorax rugatulus* (Emery) did not decrease the activity level of the whole colony because the inactive individuals "form a "reserve" labor force that becomes active when needed." Under the fed conditions, a large proportion of *Solenopsis invicta* workers wandered onto and around on the graph paper. Apparently, these ants were not involved in particle transport and foraging directly, but they may act as a pool of "reserve" particle transporters.

The guarding behavior (ants stayed or slowly moved around the food) was commonly observed in *S. invicta* when the food was actively foraged (*Wang et al., 2016*). These guarding ants may protect the food from competitors before the food was transported back to nests; they may also act as sentries which protect against parasitoids of the ants when present (*Elizalde & Folgarait, 2012*; *Czaczkes, Vollet-Neto & Ratnieks, 2013*). In this study, however, similar guarding behavior was not observed around food under fed conditions. This may be because the foraging behaviors were suppressed when ants were fed until satiation, and therefore there is no need to guard the food.

In this study, we only compared the burying behavior of *S. invicta* when they were starved or fed. It is possible that the burying behavior might be not only caused by the fed conditions, but also triggered by other factors that would suppress the foraging activities. For example, *Qin et al. (2017)* found that *S. invicta* workers tended to actively transport soil particles onto the food that was previously treated with the solution of sodium dehydroacetate, a repellent against ants. However, untreated food was actively foraged by ants and few burying behaviors were observed in that study. This indicates that the burying behavior is relatively plastic in its utility.

One shortcoming of our study was that we used the acrylic plates (covered with a layer of plastic membrane) as the false food (control) to resemble image of the sausage. Creating an appropriate control for this experiment is challenging. It is possible that the wet surface of sausage may also trigger the soil particle transport behaviors of fire ants (*Barber et al., 1989*; *Wang et al., 2018*), hence making our control inappropriate. A small, moistened sponge with no nutritional properties may be a more appropriate control to investigate the behavioral patterns of fire ants in response to non-food objects. However, the presence of the sponge may induce the ants to clip it up into soil-sized pieces and potentially use it for nest material further complicating the study.

Broadcast of granular baits is one of the main methods to suppress fire ant populations (*Wylie et al., 2016*). Such treatments may need to use large amounts of baits which could deteriorate soon if they are not efficiently foraged by fire ants. Based on our results, we suggest setting the monitoring stations in fire ant infested areas, and when ants were

observed to bury the food (e.g., sausage), massive spreading of the baits should be stopped to reduce the cost and chemical toxicants released into the environments.

## CONCLUSIONS

In summary, *Solenopsis invicta* workers tend to bury the food items when foraging behaviors were suppressed (food was provided until satiation in the lab), whereas significantly less soil particles were transported when ants were starved. In addition, ants preferentially relocated soil particles adjacent to (in contact with) the food from the beginning, and moved significantly smaller particles onto the food later. Interestingly, only a small proportion of ants in the colony are involved with food-burying, and those ants tended to transport particles repeatedly, which may indicate the division of labor during the food-burying processes. Food-burying behaviors are usually observed in mammals and birds, and our study is the first to show such behaviors in ants. Further studies are needed to investigate the ecological and evolutional significance of food-burying behaviors in *S. invicta*.

## ACKNOWLEDGEMENTS

We thank Hongpeng Xiong, Qinxi Xie, and Rachel Strecker for valuable help in experimental setup and manuscript preparation. We also thank the editor and two reviewers for their constructive comments on this paper.

## **ADDITIONAL INFORMATION AND DECLARATIONS**

## Funding

This project was supported by the Pearl River S&T Nova Program of Guangzhou (Grant No. 201806010182), and Special Funds for the Cultivation of Guangdong College Students' Scientific and Technological Innovation ("Climbing Program" Special Funds, Grant No. pdjh2017a0074). The funders had no role in study design, data collection and analysis, decision to publish, or preparation of the manuscript.

## **Grant Disclosures**

The following grant information was disclosed by the authors: Pearl River S&T Nova Program of Guangzhou: 201806010182. Special Funds for the Cultivation of Guangdong College Students' Scientific and Technological Innovation ("Climbing Program" Special Funds): pdjh2017a0074.

## **Competing Interests**

The authors declare that they have no competing interests.

#### **Author Contributions**

- Wenquan Qin performed the experiments, analyzed the data, prepared figures and/or tables, authored or reviewed drafts of the paper, approved the final draft.
- Xuan Chen analyzed the data, prepared figures and/or tables, authored or reviewed drafts of the paper, approved the final draft.

- Linda M. Hooper-Bùi authored or reviewed drafts of the paper, approved the final draft.
- Jiacheng Cai analyzed the data, prepared figures and/or tables, authored or reviewed drafts of the paper, approved the final draft.
- Lei Wang authored or reviewed drafts of the paper, approved the final draft.
- Zhaohui Sun contributed reagents/materials/analysis tools, authored or reviewed drafts of the paper, approved the final draft.
- Xiujun Wen conceived and designed the experiments, contributed reagents/materials/ analysis tools, authored or reviewed drafts of the paper, approved the final draft.
- Cai Wang conceived and designed the experiments, performed the experiments, analyzed the data, contributed reagents/materials/analysis tools, prepared figures and/or tables, authored or reviewed drafts of the paper, approved the final draft.

#### **Data Availability**

The following information was supplied regarding data availability: The raw measurements are available in the Supplemental Files.

#### **Supplemental Information**

Supplemental information for this article can be found online at http://dx.doi.org/10.7717/ peerj.6349#supplemental-information.

## REFERENCES

- Abbott HG, Quink TF. 1970. Ecology of eastern white pine seed caches made by small forest mammals. *Ecology* 51(2):271–278 DOI 10.2307/1933663.
- Aitchison J. 1986. The statistical analysis of compositional data. London: Chapman & Hall.
- Ascunce MS, Yang CC, Oakey J, Calcaterra L, Wu WJ, Shih CJ, Goudet J, Ross KG, Shoemaker D. 2011. Global invasion history of the fire ant *Solenopsis invicta*. *Science* 331(6020):1066–1068 DOI 10.1126/science.1198734.
- Barber JT, Ellgaard EG, Thien LB, Stack AE. 1989. The use of tools for food transportation by the imported fire ant, *Solenopsis invicta*. *Animal Behaviour* 38(3):550–552 DOI 10.1016/S0003-3472(89)80052-1.
- Beshers SN, Fewell JH. 2001. Models of division of labor in social insects. *Annual Review* of Entomology 46(1):413–440 DOI 10.1146/annurev.ento.46.1.413.
- Charbonneau D, Dornhaus A. 2015. Workers 'specialized' on inactivity: behavioral consistency of inactive workers and their role in task allocation. *Behavioral Ecology and Sociobiology* 69(9):1459–1472 DOI 10.1007/s00265-015-1958-1.
- Charbonneau D, Sasaki T, Dornhaus A. 2017. Who needs 'lazy' workers? Inactive workers act as a 'reserve' labor force replacing active workers, but inactive workers are not replaced when they are removed. *PLOS ONE* **12(9)**:e0184074 DOI 10.1371/journal.pone.0184074.
- Cook SC, Eubanks MD, Gold RE, Behmer ST. 2010. Colony-level macronutrient regulation in ants: mechanisms, hoarding and associated costs. *Animal Behaviour* 79(2):429–437 DOI 10.1016/j.anbehav.2009.11.022.
- Czaczkes TJ, Vollet-Neto A, Ratnieks FLW. 2013. Prey escorting behavior and possible convergent evolution of foraging recruitment mechanisms in an invasive ant. *Behavioral Ecology* 24(5):1177–1184 DOI 10.1093/beheco/art046.

- Darracq AK, Smith LL, Oi DH, Conner LM, McCleery RA. 2017. Invasive ants influence native lizard populations. *Ecosphere* 8(1):e01657 DOI 10.1002/ecs2.1657.
- Elizalde L, Folgarait PJ. 2012. Behavioral strategies of phorid parasitoids and responses of their hosts, the leaf-cutting ants. *Journal of Insect Science* 12(135):1–26 DOI 10.1673/031.012.13501.
- Frehner EH, Buechley ER, Christensen T, Şekercioğlu ÇH. 2017. Subterranean caching of domestic cow (*Bos taurus*) carcasses by American badgers (*Taxidea taxus*) in the Great Basin Desert, Utah. Western North American Naturalist 77(1):124–129 DOI 10.3398/064.077.0114.
- Greenhouse SW, Geisser W. 1959. On methods in the analysis of profile data. *Psychometrika* 24(2):95–112 DOI 10.1007/bf02289823.
- Hasegawa E, Ishii Y, Tada K, Kobayashi K, Yoshimura J. 2016. Lazy workers are necessary for long-term sustainability in insect societies. *Scientific Reports* 6(1):20846 DOI 10.1038/srep20846.
- Hayashida M. 1989. Seed dispersal by red squirrels and subsequent establishment of Korean pine. *Forest Ecology and Management* 28(2):115–129 DOI 10.1016/0378-1127(89)90064-9.
- Hölldobler B, Wilson EO. 1990. The ants. Berlin Heidelberg: Springer.
- Holway DA, Lach L, Suarez AV, Tsutsui ND, Case TJ. 2002. The causes and consequences of ant invasions. *Annual Review of Ecology Evolution and Systematics* **33(1)**:181–233 DOI 10.1146/annurev.ecolsys.33.010802.150444.
- Kucera M, Malmgren BA. 1998. Logratio transformation of compositional data: a resolution of the constant sum constraint. *Marine Micropaleontology* 34(1–2):117–120 DOI 10.1016/S0377-8398(97)00047-9.
- Langridge EA, Franks NR, Sendova-Franks AB. 2004. Improvement in collective performance with experience in ants. *Behavioral Ecology and Sociobiology* 56(6):523–529 DOI 10.1007/s00265-004-0824-3.
- Maák I, Lőrinczi G, Le Quinquis P, Módra G, Bovet D, Call J, d'Ettorre P. 2017. Tool selection during foraging in two species of funnel ants. *Animal Behaviour* 123:207–216 DOI 10.1016/j.anbehav.2016.11.005.
- Marshall JAR, Franks NR. 2009. Colony-level cognition. *Current Biology* 19(10):R395–R396 DOI 10.1016/j.cub.2009.03.011.
- Miyaki M. 1987. Seed dispersal of the Korean pine, *Pinus koraiensis*, by the red squirrel, *Sciurus vulgaris*. *Ecological Research* 2(2):147–157 DOI 10.1007/BF02346923.
- Morrill WL. 1972. Tool using behavior of *Pogonomyrmex badius* (Hymenoptera: Formicidae). *Florida Entomologist* 55(1):59–60 DOI 10.2307/3493647.
- Morrison LW, Porter SD, Daniels E, Korzukhin MD. 2004. Potential global range expansion of the invasive fire ant, *Solenopsis invicta*. *Biological Invasions* 6(2):183–191 DOI 10.1023/B:BINV.0000022135.96042.90.
- **O'brien KS, Hooper-Bùi LM. 2005.** Hunger in red imported fire ants and their behavioral response to two liquid bait products. *Journal of Economic Entomology* **98(6)**:2153–2159 DOI 10.1093/jee/98.6.2153.
- Orrock JL, Danielson BJ. 2004. Rodents balancing a variety of risks: invasive fire ants and indirect and direct indicators of predation risk. *Oecologia* 140(4):662–667 DOI 10.1007/s00442-004-1613-4.
- Qin WQ, Xiong HP, Wen YZ, Wen XJ, Wang H, Fang YH, Ma T, Sun ZH, Chen XY, Wang C. 2017. Laboratory and field evaluation of the repellency of six preservatives to red imported fire ants (Hymenoptera: Formicidae). *Journal of Asia-Pacific Entomology* 20(2):535–540 DOI 10.1016/j.aspen.2017.03.011.

- Rust MK, Su N-Y. 2012. Managing social insects of urban importance. *Annual Review* of Entomology 57(1):355–375 DOI 10.1146/annurev-ento-120710-100634.
- Sasaki T, Pratt SC. 2018. The Psychology of superorganisms: collective decision making by insect societies. *Annual Review of Entomology* 63(1):259–275 DOI 10.1146/annurev-ento-020117-043249.
- Steele MA, Bugdal M, Yuan A, Bartlow A, Buzalewski J, Lichti N, Swihart R. 2011. Cache placement, pilfering, and a recovery advantage in a seed-dispersing rodent: could predation of scatter hoarders contribute to seedling establishment? *Acta Oecologica* 37(6):554–560 DOI 10.1016/j.actao.2011.05.002.
- Su HJ, Ma JZ, Zong C. 2007. Behavior comparison between four diurnal animals on seed consumption and hoarding of Korean Pine. *Chinese Journal of Zoology* 42:10–16.
- Thawley CJ, Langkilde T. 2016. Invasive fire ant (Solenopsis invicta) predation of eastern fence lizard (Sceloporus undulatus) eggs. Journal of Herpetology 50(2):284–288 DOI 10.1670/15-017.
- Trianni V, Tuci E, Passino KM, Marshall JA. 2011. Swarm cognition: an interdisciplinary approach to the study of self-organising biological collectives. *Swarm Intelligence* 5(1):3–18 DOI 10.1007/s11721-010-0050-8.
- Tschinkel WR. 2011. The organization of foraging in the fire ant, Solenopsis invicta. Journal of Insect Science 11(26):1–30 DOI 10.1673/031.011.0126.
- Tschinkel WR, Rink WJ, Kwapich CL. 2015. Sequential subterranean transport of excavated sand and foraged seeds in nests of the harvester ant, *Pogonomyrmex badius*. *PLOS ONE* 10(10):e0139922 DOI 10.1371/journal.pone.0139922.
- Wang C, Chen X, Hooper-Bùi LM, Strecker R, Wen YZ, Qin WQ, Ma T, Sun Z-H, Chen X-Y, Wen X-J. 2018. How do groups of red imported fire ants (Hymenoptera: Formicidae) feed on a droplet of sugar water? *Insect Science* 25(3):499–507 DOI 10.1111/1744-7917.12435.
- Wang C, Chen X, Strecker R, Henderson G, Wen XJ, Hooper-Bùi LM. 2016. Individual and cooperative food transport of the red imported fire ant (Hymenoptera: Formicidae): laboratory observations. *Journal of Insect Behavior* 29(1):99–107 DOI 10.1007/s10905-016-9546-4.
- Wauters LA, Tosi G, Gurnell J. 2002. Interspecific competition in tree squirrels: do introduced grey squirrels (*Sciurus carolinensis*) deplete tree seeds hoarded by red squirrels (*S. vulgaris*)? *Behavioral Ecology and Sociobiology* 51(4):360–367 DOI 10.1007/s00265-001-0446-y.
- Wetterer JK. 2013. Exotic spread of *Solenopsis invicta* Buren (Hymenoptera: Formicidae) beyond North America. *Sociobiology* **60(1)**:50–55 DOI 10.13102/sociobiology.v60i1.50-55.
- Wilder SM, Holway DA, Suarez AV, LeBrun EG, Eubanks MD. 2011. Intercontinental differences in resource use reveal the importance of mutualisms in fire ant invasions. *Proceedings of the National Academy of Sciences of the United States of America* 108(51):20639–20644 DOI 10.1073/pnas.1115263108.
- Williams DF, Collins HL, Oi DH. 2001. The red imported fire ant (Hymenoptera: Formicidae): an historical perspective of treatment programs and the development of chemical baits for control. *American Entomologist* 47(3):146–159 DOI 10.1093/ae/47.3.146.
- Wylie FR, Janssen-May S. 2017. Red imported fire ant in Australia: what if we lose the war? *Ecological Management & Restoration* 18(1):32-44 DOI 10.1111/emr.12238.
- Wylie R, Jennings C, McNaught MK, Oakey J, Harris EJ. 2016. Eradication of two incursions of the red imported fire ant in Queensland, Australia. *Ecological Management & Restoration* 17(1):22–32 DOI 10.1111/emr.12197.
- Xu YJ, Lu YY, Zeng L, Liang GW. 2007. Foraging behavior and recruitment of red imported fire ant *Solenopsis invicta* Buren in typical habitats of South China. *Acta Ecologica Sinica* 27(3):855–860 DOI 10.1016/s1872-2032(07)60022-5.

- Zeng L, Lu YY, He XF, Zhang WQ, Liang GW. 2005. Identification of red imported fire ant, Solenopsis invicta, to invade mainland China and infestation in Wuchuan, Guangdong. Chinese Bulletin of Entomology 42(2):144–148.
- Zong C, Mei S, Santicchia F, Wauters LA, Preatoni DG, Martinoli A. 2014. Habitat effects on hoarding plasticity in the Eurasian red squirrel (*Sciurus vulgaris*). *Hystrix, the Italian Journal of Mammalogy* 25:14–17.
- Zong C, Wauters LA, Van Dongen S, Mari V, Romeo C, Martinoli A, Preatoni D, Tosi G. 2010. Annual variation in predation and dispersal of Arolla pine (*Pinus cembra* L.) seeds by Eurasian red squirrels and other seed-eaters. *Forest Ecology and Management* 260(5):587–594 DOI 10.1016/j.foreco.2010.05.014.