SCIENTIFIC REPORTS

OPEN

SUBJECT AREAS: PHOTOCATALYSIS METAL COMPLEXES

Received 25 October 2013

Accepted 23 January 2014

Published 10 February 2014

Correspondence and requests for materials should be addressed to Z.-T.Y. (yuzt@nju.edu. cn) or Z.-G.Z. (zgzou@ nju.edu.cn)

Hydrogen Photogeneration Promoted by Efficient Electron Transfer from Iridium Sensitizers to Colloidal MoS₂ Catalysts

Yong-Jun Yuan, Zhen-Tao Yu, Xiao-Jie Liu, Jian-Guang Cai, Zhong-Jie Guan & Zhi-Gang Zou

National Laboratory of Solid State Microstructures and Eco-Materials and Renewable Energy Research Center, Department of Materials Science and Engineering, College of Engineering and Applied Sciences, Nanjing University, Nanjing 210093, P.R. China.

We report the utilization of colloidal MoS_2 nanoparticles (NPs) for multicomponent photocatalytic water reduction systems in cooperation with a series of cyclometalated Ir(III) sensitizers. The effects of the particle size and particle dispersion of MoS_2 NPs catalyst, reaction solvent and the concentration of the components on hydrogen evolution efficiency were investigated. The MoS_2 NPs exhibited higher catalytic performance than did other commonly used water reduction catalysts under identical experiment conditions. The introduction of the carboxylate anchoring groups in the iridium complexes allows the species to be favorably chem-adsorbed onto the MoS_2 NPs surface to increase the electron transfer, resulting in enhancement of hydrogen evolution relative to the non-attached systems. The highest apparent quantum yield, which was as high as 12.4%, for hydrogen evolution, was obtained ($\lambda = 400$ nm).

nspired by the natural process of photosynthesis, the hydrogen produced by an artificial system using energy from the sun is emerging as one of the most fascinating approaches suitable for the conversion and storage of solar energy¹⁻³. This scheme requires the use of sensitizers in a multicomponent solution that are essential for capturing, delivering and converting solar energy and later storing it in the form of chemical bonds in a highenergy density fuel, such as hydrogen, with the aid of catalytically active sites⁴⁻¹¹. The development of such an artificially intermolecular system requires a fundamental understanding of electron-transfer reactions between the individually constructed components for interesting catalytic reactions. In recent years, considerable progress has been achieved in developing highly absorbing photosensitizers (PSs) and noble-metal-free water reduction catalysts (WRCs)¹²⁻¹⁷. The use of iridium PSs with transition metal-based WRCs, such as cobalt or iron complexes, has been shown to be preferable because such systems typically possess remarkable activity with a limited operational lifetime for the formation of hydrogen from water¹⁸⁻²¹. The existence of metal-carbon sigma bonds in cyclometalated Ir(III) emissive species improves their photostability compared to Ru(II) diimines under illumination²². However, for these artificial systems, the photodecomposition of both the sensitizer and catalyst remains a problem that terminates the practical water-splitting reaction in the production of clean fuel²³. For solar fuel conversion, the stability under catalytic functional conditions is a critical issue that has led to the search for long-term sustainable artificial systems in which PSs and WRCs are capable of withstanding degradation, which continues to be a central challenge in the development of solar fuels.

To address this issue, many approaches have been employed to improve the durability of iridium PSs, such as placing bulky pendant groups on the backbone of the cationic iridium complexes due to their steric protection²⁴ or using neutral tris-cyclometalated iridium complexes due to their intrinsic high stability to photolysis^{25–27}. In addition to the rhodium, palladium or platinum WRCs, molecular catalysts based on cobalt^{18,19}, iron^{20,21} and nickel²⁸ have been suggested as cheaper alternatives, but there is still abundant room for improvement of the catalysts' stability. In the search for stable photocatalytic systems, we are interested in highly dispersed inorganic nanoparticles (NPs) as working catalysts that can reduce water to hydrogen in the solution phase. Such nanomaterials with superior photostability are particularly attractive for performing this reaction because redox catalysis can be independently optimized by varying the size, shape or surface ligands of the NPs. Molyb-denum disulfide appeared to be a promising candidate because it is active for the evolution of H₂ at low electrochemical overpotentials for water reduction, which has been identified as an electrocatalyst and a semiconducting photocatalyst for the heterogeneous hydrogen evolution reactions^{29–34}. Few investigations have investigated the reduction of water in multicomponent photochemical molecular systems involving the

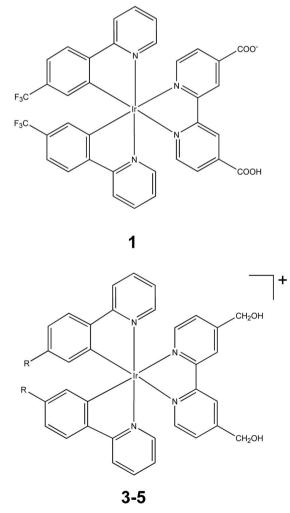
utilization of inorganic catalysts composed of earth-abundant elements because NPs in a stable colloidal form are needed for such applications in aqueous media. Early studies have shown that colloidal MoS₂ is active as a WRC replacement for traditional Pt group metal catalysts for hydrogen photoproduction. However, colloidal MoS₂ exhibited rather undesirable photocatalytic lifetimes and approached a turnover number (TON) of only 75 with cationic [Ru(bpy)₃]²⁺ (bpy = 2,2'-bipyridine) chromophores³⁵. For further progress with this interesting catalyst, higher conversion efficiencies are required for solar fuel conversion. In addition, a better understanding of the interaction between the new sensitizers and the dispersed MoS₂ NPs in the photocatalytic fuel-forming reaction is essential.

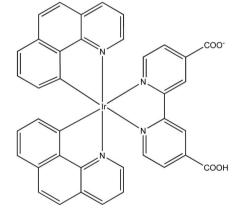
To this end, we developed multicomponent hydrogen production systems based on a series of Ir(III) PSs (as shown in Fig. 1) in combination with the colloidal MoS₂ WRC. This series allows for the evaluation of the photohydrogen-evolution activity as a function of structure. Due to the functional groups on the PSs, different potential interactions may exist between the PSs and the MoS₂ NPs, which may directly interfere with the overall efficiency of the solar energy conversion. In particular, iridium PSs that were functionalized with pendant carboxylic acids as anchoring groups might allow for binding of the molecule chemisorbed onto the surface of the colloidal catalyst to promote electron transfer, which appears to be important for catalytic activity. By controlling the size of the colloidal MoS₂ NPs, the selected systems have the ability to produce remarkably high amounts of H₂ with an apparent quantum yield (AQY) of up to 12.4%. Further investigation reveals that colloidal MoS₂ exhibits desirable activity and long-term stability, which holds great promise

for continuing progress in the clean and sustainable production of hydrogen with novel photocatalytically active materials.

Results

Characterization of colloidal MoS₂ nanoparticles and Ir(III) complexes. The transparent colloidal MoS₂ suspensions were obtained according to a previously published protocol³⁵. The poly(vinylpyrrolidone) (PVP) was used as a surface ligand to stabilize the NPs in a fine colloidal state in the aqueous solution. The colloidal suspension of MoS₂ clearly displayed a typical Tyndall effect, suggesting the formation of stable MoS₂ NPs (Supplementary Fig. S1), and the colloidal suspension was notably stable (no deposition) for several weeks under an air atmosphere. Xray photoelectron spectroscopy (XPS) was utilized to characterize the chemical states of Mo and S in the colloidal NPs. The binding energies of Mo 3d_{3/2}, Mo 3d_{5/2}, S $2p_{1/2}$ and S $2p_{3/2}$ were determined to be 232.1, 228.8, 162.8 and 161.7 eV, respectively, indicating the presence of a tetravalent molybdenum ion (Mo⁴⁺) and a divalent sulfur ion (S²⁻) in the resulting colloidal solution. Quantification by XPS indicated a Mo to S ratio of approximately 1:2, which showed that the NPs were present in the form of MoS_2 . Transmission electron microscopy (TEM) images showed that MoS₂ NPs were well-dispersed and appeared to be spherical (Fig. 2a-e). As revealed by the TEM, the dispersion and size distribution of the colloidal MoS₂ NPs was controlled by adjusting the ratio of the stabilizer of PVP to MoS₂. When a ratio of 40 or 80 was used, the majority of the colloids were less than 10 nm in diameter with better dispersion. When less PVP was added, a small fraction of







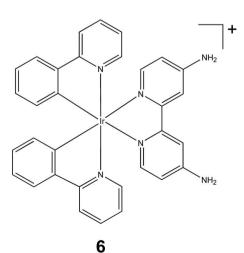


Figure 1 | Formulas of the Ir(III) photosensitizers investigated in this work (3: R = H; 4: $R = CF_3$; 5: R = t-Bu).




Figure 2 | TEM images of MoS_2 prepared in methanol with ratio of PVP (monomeric units) to MoS_2 of 2.5 (a), 10 (b), 40 (c), 80 (d), 0 (e) and SEM image of MoS_2 particles prepared in aqueous solution with ratio of PVP to MoS_2 at 40 (f). The diameter and dispersion of the NPs improves as the ratio of PVP to MoS_2 increases, as shown by the curved arrow.

particles unavoidably agglomerated into large ones. When the colloid preparation was conducted without PVP or in an aqueous solution with PVP, a MOS_2 colloid failed to form, and the particle size of the prepared MOS_2 NPs was greater than 20 nm, as shown in Figs. 2e and 2f, respectively. Due to the relatively low contrast, the TEM micrographs do not provide an unambiguous NP diameter. However, the difference is clear and is expected to lead to a significant impact on their catalytic performance. The diffuse absorption spectrum of colloidal MOS_2 in methanol is rather featureless (Fig. S3), which is consistent with that of the MOS_2 colloids reported in the literature³⁵.

All of the iridium complexes were successfully synthesized according to standard procedures and fully characterized. Various cyclometalating and ancillary ligands helped modulate the photophysical and electrochemical properties of the target light-harvesting complexes and provided further insight into the potential relationship between the substituents and the PS performance. In particular, the use of the COOH group in the ancillary ligand of 2,2'-bipyridine-4,4'-dicarboxylate (H₂bpdc) was expected to control the funneling of excitation energy toward the photochemical reaction center. Among these iridium PSs, complexes 1 and 2 appear to be electrically neutral, with one of the carboxylate group $(-COO^{-})^{36}$, while the other Ir(III) compounds were isolated as their hexafluorophosphate (PF₆⁻) salts.

Photophysical and electrochemical properties. The absorption and emission spectra of all of the Ir(III) complexes measured in a methanol solution at 278 K are shown in Fig. 3, and the data are summarized in Table 1. All of the complexes exhibit intense absorption bands in the UV region, which corresponds to the spin-allowed singlet ligand-centered (¹LC) $\pi \rightarrow \pi^*$ transitions of both the C^N and \tilde{N}^N ligands. The less intense absorption features are observed in the visible region and are primarily attributed to metal-to-ligand charge transfer (MLCT), which may also include some ligand-to-ligand charge transfer (1LLCT). Upon excitation at 350 nm, all of the complexes exhibit intense orange to green luminescence with decay lifetimes between 0.20 and 0.68 µs (Fig. S4). To further elucidate the nature of the excited states, density functional theory (DFT) calculations were performed on all of the Ir(III) complexes. The contour plot of the frontier molecular orbitals is shown in Table S1. For all of the complexes, the highest occupied molecular orbitals (HOMOs) are distributed between the Ir(III) center and the π orbitals of the cyclometalated ligands. In contrast, the lowest unoccupied molecular orbitals (LUMOs) are primarily localized on the ancillary bipyridine ligand with small contributions from the Ir orbitals, which is in agreement with the results from previous studies^{23,36}. For 1 and 2, the presence of the electronic densities of the LUMO on the anchoring units is believed to facilitate electron transfer from the excited complex to the catalytic reaction center (e.g., MoS₂). These results also suggest that the excited states of all of the complexes are primarily due to the contribution of a mixture of ³MLCT $[d\pi(Ir) \rightarrow \pi^*_{N^{\wedge}N}]$ and ³LLCT $(\pi_{C^{\wedge}N} \rightarrow \pi^*{}_{N^{\wedge}N})$ transitions.

The electrochemical behaviors of all of the Ir(III) complexes were measured using cyclic voltammetry in an acetonitrile solution, and the electrochemical data are presented in Table 1. All of the compounds exhibit an oxidation potential in the range of +1.02 to +1.52 V (vs. Ag/AgCl) and a reduction couple at ca. -1.65 to -1.21 V (vs. Ag/AgCl). Based on the compositions of the HOMOs and LUMOs, the oxidation process is related to a metal-aryl centered process for each complex, while the reduction occurs on the ancillary bipyridine ligand with little contribution from the iridium metal center, which was determined in the study on the related cyclometalated Ir(III) complexes.

The excited-state reduction potentials, $E(PS^*/PS^-)$, are obtained from $E(PS^*/PS^-) = E_{red} + E_{0-0}$, in which E_{red} is the first reduction potential of Ir(III) compounds and E_{0-0} is the zero-zero excitation energy obtained from the optical spectra. The calculated $E(PS^*/PS^-)$ values of the complexes, which range from +1.22 to +1.56 V versus NHE, are more positive than the oxidation potential of both ascorbic acid (H₂A) and triethanolamine (TEOA) suggesting that the electron transfer from the electron donor to the Ir(III) species via a reductive quenching pathway is thermodynamically feasible^{37,38}. To confirm these analyses, quenching experiments were conducted in methanol/ water (1 : 1, v/v) solutions of these Ir(III) complexes with the addition of quenchers. The excited state of all of the Ir(III) complexes were quenched by both H₂A and TEOA following Stern-Volmer plots (Fig. S5), and the quenching rate constants are summarized in Table S4.

Hydrogen production. Photocatalytic hydrogen production using a freshly prepared colloidal suspension of MoS_2 NPs was initially operated in a methanol/water solution with iridium complex 1 as a PS and H₂A as a sacrificial reducing (SR) agent under visible light irradiation of the system. No H₂ formation was detected after 8 h of irradiation in the absence of one of the components (i.e., Ir(III) PS, MoS_2 NPs WRC or H₂A) or when the reaction was performed without irradiation. Optimization of the reaction medium for hydrogen production was performed in a reaction medium with various methanol-water volume ratios. The TON based on MoS_2 increased from 60 to 211 as the ratio of methanol to water changed

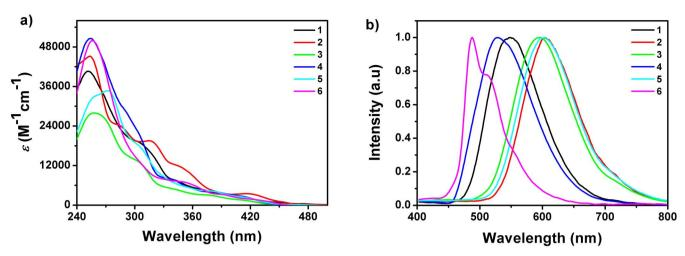


Figure 3 | (a) Absorption spectra and (b) normalized emission spectra of complexes 1-6 in methanol at room temperature.

from 1:4 to 1:1 (v/v) (Entries 1 and 2 in Table 2) while the other reaction conditions remained unchanged. A further increase in the ratio of methanol/water to 4:1 resulted in a decrease in the amount of hydrogen production to 114 H₂ TON based on MoS₂ (Entry 3 in Table 2). The photochemical process involving intermolecular electron transfer is sensitive to changes in the lower dielectric constant of the reaction media. The highest catalytic efficiency was achieved in a 1:1 methanol-water solution, which could provide a balance between the benefit of the lower dielectric constant at higher methanol concentration and the need for water as a proton source for extracting hydrogen³⁹. Under the condition of taking methanol as a reaction medium without water, the declined activity was observed with a TON of approximately 40; in this case, ascorbic acid can act as a source of protons.

As a hydrogen evolution catalyst, the activity of MoS₂ NPs is correlated with the number of unsaturated sulfur atoms on the edges of the NPs40, which enable them to absorb and release hydrogen. Therefore, the particle size and dispersion of the MoS₂ NPs play a key role in its catalytic activity. In the present study, this factor was adjusted by varying the initial ratio of PVP to MoS₂ toward the target. Fig. 4a shows the effect of the colloidal MoS₂ NPs with various ratios of PVP to MoS₂ on the hydrogen evolution efficiency using complex 1 (20 µM) as the PS and H₂A as the electron donor under visible light irradiation ($\lambda > 420$ nm). When the ratio of PVP/MoS₂ changes from 2.5 to 40, the hydrogen evolution efficiency in the homogeneous-like system increased as the particle size of MoS₂ decreased, which may be due to the presence of much more active sites due to the smaller size and better dispersion of the MoS₂ NPs. In addition, the existence of PVP allows for the enhancement of energy transfer in the solarfuel converison⁴¹. The system with a PVP/MoS₂ ratio of 40

exhibits the highest activity for hydrogen production with a TON of 211 based on MoS₂ NPs after 20 h of irradiation. Although a smaller diameter of MoS₂ particles was observed for a PVP/MoS₂ ratio of 80, a lower photocatalytic activity was observed, which may be due to the disruption of electron transfer between the PS and WRC affecting the photocatalytic reactions when a large number of PVP surround MoS₂ in the reaction solution. When MoS₂ NPs in the bulk powder form were used as a WRC in an heterogeneous system of Ir(III)-MoS₂-H₂A, no H₂ was detected suggesting that it is quite different from the NPs. Due to the size-dependent energy shift, the conduction band potential is not sufficiently large enough for bulk MoS₂ to function as a catalyst to reduce protons⁴². In addition, when PVP was employed in place of the colloidal MoS₂ NPs under identical conditions, hydrogen was not produced, which indicated that participation of PVP in the reaction can be ignored.

To gauge the effect of the concentrations of the PS and WRC, hydrogen production was conducted with various concentrations of MoS₂ colloid or 1 when all of the other conditions remained constant. As shown in Fig. 4b, a substantial increase in hydrogen evolution with complex 1 was observed as the initial MoS₂ concentration increased. For MoS₂ NPs concentration of 5, 10, 20, 50 and 100 μ M in the presence of 100 μ M PS and 100 mM H₂A, 282, 489, 731, 1290 and 1923 µmol of H₂ was obtained with the TON varying from 1128 to 384 based on MoS₂ after 20 h of irradiation. Similarly, an increase in the total hydrogen yield with a fixed concentration of MoS₂ NPs was also observed when the concentration of the added PS increased from 5 µM to 100 µM. In addition, the TON increased from 82 to 731 based on MoS₂ (Fig. 4c). Therefore, the concentration of both the WRC and PS are critical parameters that affect the catalytic production of hydrogen from water.

lable	I Photophysical	and electroche	emical data d	of Ir(III) compl	exes 1–6			
PS	λ _{abs} (nm) ^a	λ _{em} (nm)ª	$E_{\rm ox}$ (V) ^b	$E_{\rm red}$ (V) ^b	<i>E</i> ₀₋₀ (eV) ^c	<i>E</i> (PS*/PS ⁻) (V) ^d	<i>E</i> (PS ⁺ /PS*) (V) ^d	τ(μs)°
1	251, 344	549	1.49	-1.12	2.58	1.46	-1.09	0.68
2	253, 350	604	1.22	-1.12	2.34	1.22	-1.12	0.54
3	258, 379	595	1.44	-1.01	2.41	1.40	-0.97	0.29
4	254, 342	528	1.72	-1.11	2.67	1.56	-0.95	0.33
5	271, 381	603	1.33	-1.10	2.37	1.27	-1.04	0.20
6	259, 354	488	1.25	-1.45	2.73	1.28	-1.48	0.27

^aMeasured in CH₃OH under air at room temperature.

Electrochemical measurements were performed in deoxygenated MeCN with 0.1 M n-Bu4NPF6 as the supporting electrolyte; the potentials were measured vs. Ag/AgCl couple and converted to the normal hydrogen electrode (NHE)

 $E_{0.0}$ values were estimated from the intersection of the normalized absorption and the emission spectra in CH₂Cl₂ at room temperature

 ${}^d\bar{E}[PS^*/PS^-) = E_{red} + E_{OO}; E[PS^+/PS^*] = E_{ox} - E_{OO}.$ "Measured in nitrogen-saturated CH₂Cl₂ at room temperature

Table 2 | Photoinduced hydrogen evolution with Ir(III) complexes $1{-}6^{\alpha}$

Entry	PS	Methanol/Water	TON ^ь (TON*) ^ь
1	1 (20 μM)	1:4	60
2	1 (20 μM)	1:1	211
3	1 (20 μM)	4:1	114
4	Ι (100 μΜ)	1:1	731 (1421)
5	2 (100 μM)	1:1	426 (623)
6	3 (100 μM)	1:1	4 (12)
7	4 (100 μM)	1:1	3 (15)
8	5 (100 µM)	1:1	3 (9)
9	6 (100 μM)	1:1	8 (10)
10	[lr(ppy) ₂ (bpy)] ⁺ (100 μM)	1:1	48
11	[Ru(dmphen) ₃] ²⁺ (100 μM)	1:1	92

°Reactions contained 20 μM MoS $_2$ NPs and 100 mM [H_2A] in a 100 mL solution under 20 h of irradiation; irradiation $\lambda>420$ nm.

^bTON was calculated based on the catalyst. TON* was obtained from that with TEOA as a sacrificial electron donor instead of H_2A . In the presence of TEOA, the pH was adjusted to 7.0 by addition of HCl to the catalytic solution.

The performance of colloidal MoS₂ as a WRC for hydrogen photoproduction was evaluated in comparison to other WRCs, such as colloidal platinum generated in situ from K₂PtCl₄, [Co(bpy)₃]Cl₂, [Co(dmgH)₂(H₂O)₂] (dmgH₂ = dimethylglyoxime) or [Rh(dtb-bpy)₃](PF₆)₃ (dtb-bpy = 4,4'-di-tert-butyl-2,2'-bipyridine), in

association with 1 under irradiation for 20 h and the same experimental conditions. As shown in Fig. 4d, the TONs based on these species are quite low. The Rh WRC is more active with 30 TON obtained after a 20 h of irradiation. With colloidal MoS2 NPs, a more than ten-fold enhancement compared to the Pt catalyst was observed, and hydrogen production slowed down but still retained some activity after the cessation of the reaction (after 20 h), which observed in the kinetics plots in Figs. 4a-c. With the other WRCs due to their poor stability, the reactions lasted approximately 8-12 h. In particular, colloidal platinum easily agglomerates in the presence of methanol as demonstrated by the observation of the formation of Pt particles as a black particulate matter during irradiation. Therefore, the dispersed MoS₂ NPs exhibited considerable durability and significantly greater catalytic activity than commonly utilized WRCs for hydrogen production, which may be due to more efficient charge transfer occurring within the cooperative components of the photochemical reactions.

After approximately 20 h of irradiation, the hydrogen-evolution activity decreased sharply due to the decomposition of at least one component of the Ir(III) PS and $MoS_2 NPs$ in the presence of a large excess of H_2A . To confirm this decomposition, the PS or catalyst were re-added when the H_2 evolution ceased. When the $MoS_2 NPs$ were re-added to the reaction solution, only 16.5 µmol H_2 was regenerated after another 20 h of irradiation, whereas the parallel experiment showed that the re-addition of Ir(III) PS resulted in substantial

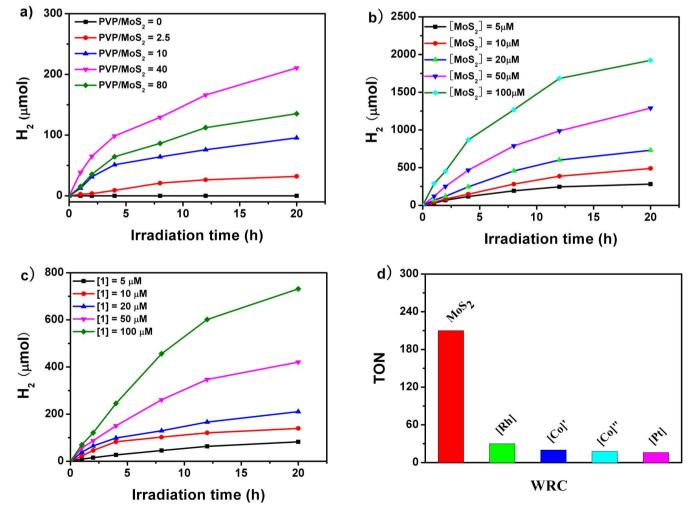


Figure 4 | Hydrogen production using (a) varying ratios of PVP to MoS_2 with 20 μ M 1 and 20 μ M MoS_2 ; (b) varying the concentration of colloidal MoS_2 NPs with 100 μ M 1; (c) varying the concentration of 1 with 20 μ M MoS_2 NPs; (d) 20 μ M 1 and a 20 μ M concentration of various WRC. WRC: [Rh] = [Rh(dtb-bpy)_3](PF_6)_3, [Co]' = [Co(bpy)_3]Cl_2, [Co]'' = [Co(dmgH)_2(H_2O)_2] and [Pt] = K_2PtCl_4. All of the reactions were studied in 1:1 (v/v) methanol-water media (100 mL) in the presence of 100 mM H₂A at pH 6.5 ($\lambda > 420$ nm). Here, the pH value was not optimized.

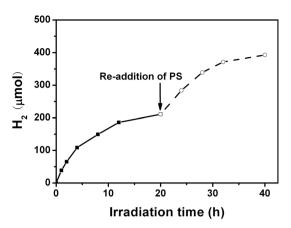


Figure 5 | H_2 production as a function of time showing the stability of the system with re-addition of 1 after 20 h of irradiation ($\lambda > 420$ nm). The experiment was performed in 1:1 (v/v) methanol-water media (100 mL) in the presence of 20 μ M 1, 20 μ M MoS₂ and 100 mM H₂A at the original pH of 6.5.

recovery of catalytic activity, as shown in Fig. 5. These results clearly indicated that the MoS_2 NPs were stable during the reaction. After the H_2 production leveled off in this system, the decomposition products were extracted from the reaction mixture and characterized by gas chromatography-mass spectrometry (GC-MS). There was a strong ion appearing at m/z = 223, which was characteristic of the 2-(4-trifluoromeththylphenyl)pyridine that dissociated from complex 1 after the photocatalytic reaction (Fig. S6). The result further confirmed that the decomposition of the PS may account for the cessation of the activity of the reaction system.

Based on the aforementioned results, the use of and electrondonating agent, such as triethanolamine (TEOA), instead of H₂A was investigated in the multicomponent photocatalytic water reduction systems (at a favorable pH of 7.0) (Entry 4 in Table 2). A much higher TON of 1421 based on the catalyst (20 μ M MoS₂ NPs) was obtained after 12 h of irradiation compared to that of H₂A, which had a H₂ TON of 731 after 20 h of irradiation under the same conditions. In addition, the turnover number frequency (TOF) with TEOA was as high as 118 h⁻¹, which is higher than that of H₂A (i.e., TOF of H₂A was 37 h⁻¹). It should be noted that the lifetime of the H₂ evolution system with TEOA was relatively short where 87% of the total hydrogen was evolved during the first four hours. Under the same conditions using TEOA during the course of a 12 h experiment, the TON reached a maximum value of approximately 3124 at concentrations of MoS2 NPs down to 1 µM. While H2A quenched the excited state of 1 more efficiently than TEOA, H₂A was more readily oxidized than TEOA and less effective than TEOA in performing the reaction. This result is most likely due to the pH of the reaction with TEOA under optimized reaction conditions. The photocatalytic performance is closely related to the pH value of the reaction system. The effect of pH on the production of H₂ was investigated in the 1-MoS₂-TEOA systems, as shown in Fig. 6a. Maximum production of H₂ occurred at a pH of 7, which is consistent with the observations in related photocatalytic systems. In addition, the apparent quantum yield (AQY) in the 1-MoS₂-TEOA system was determined to evaluate the photon-to-H₂ efficiency under irradiation of monochromatized light at 350, 380, 400, 420, 440 and 480 nm under the given reaction conditions. A maximum AQY of 12.4% was obtained under irradiation at 400 nm (light intensity: 0.40 mW/cm²). This value compares favorably with other iridiumbased multicomponent systems for the photogeneration of hydrogen using colloidal Pt as the catalyst^{19,20}. As shown in Fig. 6b, the AQY as a function of the increasing wavelength is in agreement with the characteristic features of the excitation spectra of compound 1 (Fig. S7), which indicates that the occurrence of hydrogen evolution reaction was plausibly governed by the excited state of 1.

Discussion

The contribution from the system based on colloidal MoS₂ NPs as the catalyst with an iridium sensitizer for photoinduced H₂ production was impressive based on the aforementioned results. The size and dispersion of the MoS₂ NPs has an obvious effect on the improvement of the catalytic performance in photocatalytic H₂ production. The amount of unsaturated sulfur atoms, which reside on the MoS₂ NPs edges and are responsible for the high catalytic activity, increases as the particle size decreases, resulting in better dispersion and increased catalytic activity. In addition, the ability to perform as an active site is controlled by the value of the band gap in the nanoscale MoS₂ due to quantum size effects⁴², as shown in supplementary Fig. S8. The reduction potential of the MoS₂ NPs shifts to more negative values as the size of the MoS₂ particle decreases, which offers the potential for proton reduction at an appreciable rate. However, the conduction band value of bulk MoS₂ is more positive than the proton reduction potential $E(H^+/H_2)$ making bulk MoS₂ inactive for the formation of hydrogen.

The photocatalytic reaction in the multicomponent system involves electron transfer, which proceeds either by oxidative or reductive quenching. To determine which quenching is operative in the reaction described here, fluorescence quenching within the PS, the WRC and SR agent must be investigated. In this study, the

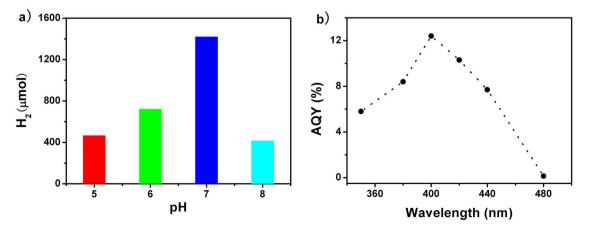


Figure 6 | (a) Hydrogen production as a function of pH in the 1-MoS₂-TEOA systems. HCl (approximately 38%) was added to each solution to adjust the pH. (b) Hydrogen production quantum yield plotted as a function of the wavelength of the incident light in systems with TEOA at pH 7 after initial 4 h of irradiation.

excited state (PS*) of complex 1 was substantially quenched by both H₂A and TEOA. However, the contribution of the WRC of MoS₂ to the quenching processes was difficult to estimate due to the optical properties of MoS₂. In these MoS₂-based systems, the amount of the SR agent is more than 1000 times that of the catalyst. The predominant pathway for electron transfer was proposed to proceed via reductive quenching derived from the rapid oxidation of H₂A or TEOA combined with the strong oxidizing nature of the excited state of the PS. Previous studies have shown that the excited state of a neutral iridium complex²⁷ (i.e., $Ir(ppy)_3$ (ppy = 2-phenylpyridine)) cannot be quenched reductively by TEOA but can be oxidatively quenched by [Co(bpy)₃]²⁺. Under conditions identical to those used for hydrogen production by 1, hydrogen was not produced by the Ir(ppy)₃-MoS₂-H₂A system under 12 h of visible light irradiation, which indicated that the electron was not transferred from the PS* to the catalyst, resulting in suppression in the production of hydrogen. Therefore, the reductive quenching pathway appears to be consistent with the results reported here for the photochemical system catalyzed by MoS₂ NPs. In the hydrogen formation process, sensitizer 1 harvests visible light, and the excited state of the sensitizer is reductively quenched by the SR agent (H₂A) to generate the activated reduced iridium species that directly delivers reducing equivalents to the MoS₂ NPs WRC where hydrogen is evolved.

Using adsorbing moieties, the sensitizer might be localized on the semiconductor nanoparticles to improve the electron transfer efficiency, which has been extensively employed in dye-sensitized solar cells^{43,44}. The Fourier transform IR (FT-IR) spectroscopy was used for extracting information of the binding of PS 1 on the MoS₂ NPs surface (Fig. S9). Two strong bands in the FT-IR spectrum of 1 appeared at approximately 1608 cm⁻¹ and 1373 cm⁻¹ corresponding to the asymmetric and symmetric stretch modes of the carboxylate group, respectively. For comparison of the characteristic peaks associated with the carboxylate group, the 1-sensitized MoS₂ NPs as a powder with diameters up to 20 nm was investigated; in the case of the colloidal MoS₂ NPs, the IR bands involving the PVP were

superimposed over the relevant peaks. Due to the interaction between PS 1 and the MoS₂ NPs, the corresponding peaks in the adsorbed state occurred at 1602 cm⁻¹ and 1402 cm⁻¹. Based on spectral changes and the difference between the symmetric and asymmetric bands of the carboxylate group, the binding of the carboxylate groups of PS 1 on the MoS₂ NPs surface was probably via a bridging bidentate mode⁴⁵. The emission spectrum of PS 1 adsorbed on MoS₂ NPs was similar with that of 1 in CH₂Cl₂ solution (Fig. S10); however, the Ir-based emissions were not detected when using other Ir(III) complexes with other substituents such as 3 or 6 as a PS for sensitizing the MoS₂ NPs. The photoluminescence studies provide a supplementary evidence of chemical interaction between 1 and the MoS₂ NPs. Inspired by this possibility, the use of carboxylate groups on iridium sensitizer 1 was expected to promote charge transfer to the catalyst resulting in improved performance of the hydrogen evolution systems. After the successful application of complex 1, complex 2 bearing a H₂bpdc ligand with structure similar to 1 was evaluated. As expected, when H₂A was used as the SR agent, complex 2 also exhibited efficient activity with a 426 H₂ TON based on MoS₂ for hydrogen production, which was lower than that observed for complex 1 (Entry 5 in Table 2). This result is due to a smaller quenching rate constant for H₂A and a shorter excited-state lifetime of 2 relative to 1. To further address the relationship between the performance of the photocatalytic reaction and the structure of the sensitizer, other Ir(III) complexes (3-6) with other substituents, such as -CH₂OH or -NH₂ (see Fig. 1), which allow for structural analogues of complexes 1 and 2, were examined as PSs for hydrogen evolution under the same conditions. Only 4, 3, 3 and 8 TON based on MoS₂ were observed after 20 h of irradiation for systems based on complexes 3, 4, 5 and 6 (Entries 6, 7, 8 and 9 in Table 2), respectively. In addition, the parent chromophore [Ir(ppy)₂(bpy)]⁺ was also used as a reference PS. The unbound chromophore [Ir(ppy)₂(bpy)]⁺ does not possess a moiety in the pendent groups eliminating the possibility of direct interaction between the PS and the WRC similar to complexes 1 and 2, and 48 TON based on MoS₂ was observed

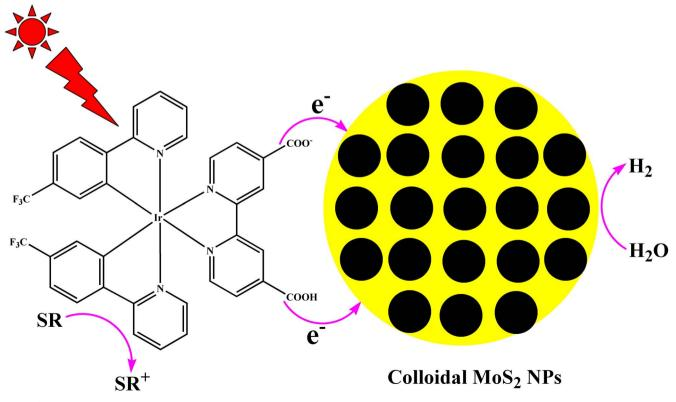


Figure 7 | Schematic representation of the electron transfer from PS 1 to the MoS₂ NPs.

(Entries 10 in Table 2). A "standard" PS of $[Ru(dmphen)_3](PF_6)_2$ (dmphen = 4,7-dimethy-1,10- phenanthroline) was used under the same conditions (Entry 11 in Table 2), and only 92 µmol of H₂ with respect to MoS₂ was observed, which is comparable to the reported data using $[Ru(bpy)_3]^{2+}$. The performance of these iridium PSs were also investigated using TEOA as a SR agent, and TONs of 12, 15, 9 and 10 were observed after 12 h of irradiation for system based on complexes 2, 3, 4, 5 and 6, respectively, which are much less than those of complexes 1 and 2.

Hydrogen is formed by photoinduced electron transfer. However, the contribution of this process to the reaction is not completely understood. In this study, the photophysical properties and the electrochemical behaviors of PSs are similar but result in completely different catalytic properties. It has been proposed that the electron transfer rates between the molecular PS and the WRC play an important role in determining the overall hydrogen evolution efficiency. In previous reports, the weak adsorption effects between iridium PSs and platinum from the vinyl or pendant pyridyl functionalities can not only facilitate fast²⁵, directional electron transfer from the PS to the WRC but also effectively suppress the probability of bipyridyl photodissociation resulting in highly efficient activities for light-driven water reduction systems¹⁰. Studies on dye-sensitized MoS₂ NPs with improved photoelectrochemical property are rare. However, a previous study has suggested that electron injection can occur when $Ru(4,4'-dicarboxy-2,2'-bipyridine)_2 cis(NCS)_2$ is adsorbed on the MoS₂ nanoclusters via the carboxylate groups⁴⁶. In this study, the photocatalytic results confirmed the existence of carboxylate groups by which electron can easily transfer from the adsorbing PS to the MoS₂ NPs, as shown in Fig. 7. Ease of electron transfer is extremely important in determining the enhancement of the PS performance for hydrogen production. For complexes 1 and 2, the DFT results indicated that the electron resides on the side of the COOH moiety upon excitation. The electron might be easier to transfer to the MoS₂ NPs via COOH, which may provide the active electron transfer channel. In contrast, the non-adsorbing PS may exhibit little or no attachment to the same catalyst in the colloidal MoS₂ NPs leading to a lower photocatalytic activity.

In summary, molybdenum disulfide is an interesting hydrogen evolution catalyst because it is composed of more abundant and economical materials than are Pt-based catalysts. The utility of colloidal MoS₂ as a catalyst coupled with iridium sensitizers for efficient photoinduced hydrogen production was developed using a threecomponent systems. The combined system exhibited much better catalytic activity than that observed for the K₂PtCl₄, [Co(bpy)₃]Cl₂, [Rh(dtb-bpy)₃](PF₆)₃ and [Co(dmgH)₂(H₂O)₂] catalysts under identical conditions. Due to cooperative effects, the conversion efficiency reached 12.4% at 400 nm in the Ir(III)-MoS₂-TEOA system. For Ir(III) sensitizers, the substituent groups in the ancillary ligand were determined to influence their catalytic performance. The use of carboxylate groups leads to the formation of electron transfer channels promoting an increase in the electron transfer from the sensitizers to the colloidal MoS₂ NPs, which positively affects the activity of the catalytic system. We anticipate that this study will provide new insights into producing a robust photochemical system with an improved conversion efficiency, and we believe that the promising MoS₂ NPs-supported catalysts has the potential for use in a hybrid energy conversion system without the use of noble-metal complexes.

Methods

Syntheses. All of the iridium complexes (1–6) were prepared via the known two-step bridge-splitting procedure. The colloidal MoS_2 NPs were prepared via a one-step reaction of $(NH_4)_2MoS_4$ and hydrazine hydrate in a methanol solution according to a previously reported method.

Photogeneration of hydrogen experiments. The reactions were performed in a Pyrex vessel attached to a closed gas-circulation glass system and an evacuation system. The samples contained different concentrations of the PS, WRC and SR agent in a 100 mL mixed methanol–water solution with gentle magnetic stirring during the

 $\rm H_2$ production experiments. The system was well-evacuated and subsequently backfilled with argon prior to side visible-light irradiation using a 300 W Xenon lamp equipped with a cut-off filter (radiation wavelength > 420 nm). The evolved gases were periodically monitored in situ using an online gas chromatograph with a thermal conductivity detector (Shimadzu GC-8A, argon as a carrier gas and MS-5A column).

- Lewis, N. S. & Nocera, D. G. Powering the planet: chemical challenges in solar energy utilization. Proc. Natl. Acad. Sci. USA 103, 15729–15735 (2006).
- Sun, L., Hammarström, L., Åkermark, B. & Styring, S. Towards artificial photosynthesis: ruthenium-manganese chemistry for energy production. *Chem. Soc. Rev.* 30, 36–49 (2001).
- Frischmann, P. D., Mahata, K. & Würthner, F. Powering the future of molecular artificial photosynthesis with light-harvesting metallosupramolecular dye assemblies. *Chem. Soc. Rev.* 42, 1847–1870 (2013).
- Han, Z. J., Qiu, F., Eisenberg, R., Holland, P. L. & Krauss, T. D. Robust photogeneration of H₂ in water using semiconductor nanocrystals and a nickel catalyst. *Science* 338, 1321–1324 (2012).
- Matt, B. *et al.* Charge photo-accumulation and photocatalytic hydrogen evolution under visible light at an iridium(III)-photosensitized polyoxotungstate. *Energy Environ. Sci.* 6, 1504–1508 (2013).
- Elvington, M., Brown, J., Arachchige, S. M. & Brewer, K. J. Photocatalytic hydrogen production from water employing a Ru, Rh, Ru molecular device for photoinitiated electron collection. *J. Am. Chem. Soc.* **129**, 10644–10645 (2007).
- Martis, M., Mori, K., Kato, K., Sankar, G. & Yamashita, H. What are the active species in the photoinduced H₂ production with terpyridyl Pt(II) complexes? an investigation by in situ XAFS. *ChemPhysChem* 14, 1122–1125 (2013).
- Sun, Y. J., Sun, J. W., Long, J. R., Yang, P. D. & Chang, C. J. Photocatalytic generation of hydrogen from water using a cobalt pentapyridine complex in combination with molecular and semiconductor nanowire photosensitizers. *Chem. Sci.* 4, 118–124 (2013).
- Yuan, Y. J. et al. Impact of ligand modification on hydrogen photogeneration and light-harvesting applications using cyclometalated iridium complexes. *Inorg. Chem.* 51, 4123–4133 (2012).
- DiSalle, B. F. & Bernhard, S. Orchestrated photocatalytic water reduction using surface-adsorbing iridium photosensitizers. J. Am. Chem. Soc. 133, 11819–11821 (2011).
- Khnayzer, R. S. *et al.* Photocatalytic hydrogen production at titania-supported Pt nanoclusters that are derived from surface-anchored molecular precursors. *J. Phys. Chem. C* 116, 1429–1438 (2012).
- Sakai, T., Mersch, D. & Reisner, E. Photocatalytic hydrogen evolution with a hydrogenase in a mediator free system under high levels of oxygen. *Angew. Chem. Int. Ed.* 52, 12313–12316 (2013).
- Tschierlei, S. *et al.* Photochemical fate: the first step determines efficiency of H₂ formation with a supramolecular photocatalyst. *Angew. Chem. Int. Ed.* 49, 3981–3984 (2010).
- 14. Fihri, A. et al. Cobaloxime-based photocatalytic devices for hydrogen production. Angew. Chem. Int. Ed. 47, 564–567 (2008).
- Khnayzer, R. S., McCusker, C. E., Olaiya, B. S. & Castellano, F. N. Robust cuprous phenanthroline sensitizer for solar hydrogen photocatalysis. J. Am. Chem. Soc. 135, 14068–14070 (2013).
- Han, Z. J., McNamara, W. R., Eum, M. S., Holland, P. L. & Eisenberg, R. A nickel thiolate catalyst for the long-lived photocatalytic production of hydrogen in a noble-metal-free system. *Angew. Chem. Int. Ed.* 51, 1667–1670 (2012).
- Du, P., Knowles, K. & Eisenberg, R. A homogeneous system for the photogeneration of hydrogen from water based on a platinum(II) terpyridyl acetylide chromophore and a molecular cobalt catalyst. J. Am. Chem. Soc. 130, 12576–12577 (2008).
- Goldsmith, J. I., Hudson, W. R., Lowry, M. S., Anderson, T. H. & Bernhard, S. Discovery and high-throughput screening of heteroleptic iridium complexes for photoinduced hydrogen production. J. Am. Chem. Soc. 127, 7502–7510 (2005).
- Hansen, S., Pohl, M. M., Klahn, M., Spannenberg, A. & Beweries, T. Investigation and enhancement of the stability and performance of water reduction systems based on cyclometalated iridium(III) complexes. *ChemSusChem.* 6, 92–101 (2013).
- Gärtner, F. et al. Synthesis, characterisation and application of iridium(III) photosensitisers for catalytic water reduction. Chem. Eur. J. 17, 6998–7006 (2011).
- Zhang, P. *et al.* Homogeneous photocatalytic production of hydrogen from water by a bioinspired [Fe2S2] catalyst with high turnover numbers. *Dalton Trans.* 39, 1204–1206 (2010).
- Wenger, O. S. Long-range electron transfer in artificial systems with d⁶ and d⁸ metal photosensitizers. *Coord. Chem. Rev.* 253, 1439–1457 (2009).
- 23. Tinker, L. L. *et al.* Visible light induced catalytic water reduction without an electron relay. *Chem. Eur. J.* **13**, 8726–8732 (2007).
- Metz, S. & Bernhard, S. Robust photocatalytic water reduction with cyclometalated Ir(III) 4-vinyl-2,2'-bipyridine complexes. *Chem. Commun.* 46, 7551–7553 (2010).
- Yu, Z. T., Yuan, Y. J., Cai, J. G. & Zou, Z. G. Charge-neutral amidinate-containing iridium complexes capable of efficient photocatalytic water reduction. *Chem. Eur. J.* 19, 1303–1310 (2013).



- 26. Yuan, Y. J. et al. Tricyclometalated iridium complexes as highly stable photosensitizers for light-induced hydrogen evolution. Chem. Eur. J. 19, 6340-6349 (2013).
- 27. Yuan, Y. J. et al. Water reduction systems associated with homoleptic cyclometalated iridium complexes of various 2-phenylpyridines. ChemSusChem. 6, 1357-1365 (2013).
- 28. Zhang, W. et al. Nickel-thiolate complex catalyst assembled in one step in water for solar H2 production. J. Am. Chem. Soc. 133, 20680-20683 (2011).
- 29. Jaramillo, T. F. et al. Identification of active edge sites for electrochemical H2 evolution from MoS₂ nanocatalysts. Science 317, 100-102 (2007).
- 30. Li, Y. G. et al. MoS2 nanoparticles grown on graphene: an advanced catalyst for the hydrogen evolution reaction. J. Am. Chem. Soc. 133, 7296-7299 (2011).
- 31. Kibsgaard, J., Chen, Z. B., Reinecke, B. N. & Jaramillo, T. F. Engineering the surface structure of MoS₂ to preferentially expose active edge sites for electrocatalysis. Nat. Mater. 11, 963-969 (2012).
- 32. Laursen, A. B., Kegnæs, S., Dahl, S. & Chorkendorff, I. Molybdenum sulfidesefficient and viable materials for electro - and photoelectrocatalytic hydrogen evolution. Energy Environ. Sci. 5, 5577-5591 (2012).
- 33. Zong, X. et al. Enhancement of photocatalytic H2 evolution on CdS by loading MoS2 as cocatalyst under visible light irradiation. J. Am. Chem. Soc. 130, 7176-7177 (2008).
- 34. Xiang, Q. J., Yu, J. G. & Jaroniec, M. Synergetic effect of MoS2 and graphene as cocatalysts for enhanced photocatalytic H2 production activity of TiO2 nanoparticles. J. Am. Chem. Soc. 134, 6575-6578 (2012).
- 35. Zong, X. et al. Visible light driven H₂ production in molecular systems employing colloidal MoS₂ nanoparticles as catalyst. Chem. Commun. 4536-4538 (2009).
- 36. Jiang, W. L. et al. Zwitterionic iridium complexes: synthesis, luminescent properties, and their application in cell imaging. Inorg. Chem. 49, 3252-3260 (2010)
- 37. Ye, J. X., Wang, Y., Xue, Q. J. & Wu, X. D. Synthesis of highly stable dispersions of nanosized copper particles using L-ascorbic acid. Green Chem. 13, 900-904 (2011).
- 38. Sun, H. & Hoffman, M. Z. Reductive quenching of the excited states of ruthenium(II) complexes containing 2,2'-bipyridine, 2,2'-bipyrazine, and 2,2'bipyrimidine ligands. J. Phys. Chem. 98, 11719-11726 (1994).
- 39. Cline, E. D., Adamson, S. E. & Bernhard, S. Homogeneous catalytic system for photoinduced hydrogen production utilizing iridium and rhodium complexes. Inorg. Chem. 47, 10378-10388 (2008).
- 40. Merki, D. & Hu, X. L. Recent developments of molybdenum and tungsten sulfides as hydrogen evolution catalysts. Energy Environ. Sci. 4, 3878-3888 (2011).
- 41. Mau, A. W. H., Johansen, O. & Sasse, W. H. F. Xanthene dyes as sensitizers for the photoreduction of water. Photochem. Photobiol. 41, 503-506 (1985).

- 42. Thurston, T. R. & Wilcoxon, J. P. Photooxidation of organic chemicals catalyzed by nanoscale MoS₂. J. Phys. Chem. B 103, 11-17 (1999).
- 43. O'Regan, B. & Grätzel, M. A low-cost, high-efficiency solar cell based on dyesensitized colloidal TiO2 films. Nature 353, 737-740 (1991).
- 44. Yum, G. H. et al. A cobalt complex redox shuttle for dye-sensitized solar cells with high open-circuit potentials. Nat. Commun. 3, 631 (2012).
- 45. Nazeeruddin, Md K. et al. Application of metalloporphyrins in nanocrystalline dye-sensitized solar cells for conversion of sunlight into electricity. Langmuir 20, 6514-6517 (2004)
- 46. Langdon, B. T., MacKenzie, V. J., Asunskis, D. J. & Kelley, D. F. Electron injection dynamics of Ru^{II}(4,4'-dicarboxy-2,2'-bipyridine)₂cis(NCS)₂ adsorbed on MoS₂ nanoclusters. J. Phys. Chem. B 103, 11176-11180 (1999).

Acknowledgments

This work was financially supported by the National Basic Research Program of China (Grant No. 2013CB632400), the National Science Foundation of China (Grant No. 20901038), and the Fundamental Research Funds for the Central Universities. We are also grateful to the Scientific Research Foundation for the Returned Overseas Chinese Scholars, State Education Ministry.

Author contributions

Y.J.Y. and Z.T.Y. contributed the conception, designed the experiments, analyzed the data and participated in writing the paper; Y.J.Y. and J.G.C. carried out the experiments; X.J.L. and J.Z.G. provided the electron microscopy characterization; Z.T.Y. and Z.G.Z. supervised the project. All authors discussed the results.

Additional information

Supplementary information accompanies this paper at http://www.nature.com/ scientificreports

Competing financial interests: The authors declare no competing financial interests.

How to cite this article: Yuan, Y.-J. et al. Hydrogen Photogeneration Promoted by Efficient Electron Transfer from Iridium Sensitizers to Colloidal MoS2 Catalysts. Sci. Rep. 4, 4045; DOI:10.1038/srep04045 (2014).

This work is licensed under a Creative Commons Attribution-NonCommercial-ShareAlike 3.0 Unported license. To view a copy of this license, visit http://creativecommons.org/licenses/by-nc-sa/3.0