BMJ Open The effects of financial incentives for case finding for depression in patients with diabetes and coronary heart disease: interrupted time series analysis

Kate McLintock,¹ Amy M Russell,¹ Sarah L Alderson,¹ Robert West,¹ Allan House,¹ Karen Westerman,² Robbie Foy¹

To cite: McLintock K, Russell AM, Alderson SL, *et al.* The effects of financial incentives for case finding for depression in patients with diabetes and coronary heart disease: interrupted time series analysis. *BMJ Open* 2014;**4**:e005178. doi:10.1136/bmiopen-2014-

Prepublication history and additional material is available. To view please visit the journal (http://dx.doi.org/ 10.1136/bmjopen-2014-005178).

005178

Received 3 March 2014 Revised 8 July 2014 Accepted 24 July 2014



► http://dx.doi.org/10.1136/ bmjopen-2014-005146



¹Leeds Institute of Health Sciences, University of Leeds, Leeds, UK ²NHS England, Leeds, UK

Correspondence to Dr Kate McLintock; k.l.mclintock@leeds.ac.uk ABSTRACT

Objective: To evaluate the effects of Quality and Outcomes Framework (QOF) incentivised case finding for depression on diagnosis and treatment in targeted and non-targeted long-term conditions.

Design: Interrupted time series analysis. **Setting:** General practices in Leeds, UK.

Participants: 65 (58%) of 112 general practices shared data on 37 229 patients with diabetes and coronary heart disease targeted by case finding incentives, and 101 008 patients with four other longterm conditions not targeted (hypertension, epilepsy, chronic obstructive pulmonary disease and asthma). Intervention: Incentivised case finding for depression using two standard screening questions. Main outcome measures: Clinical codes indicating new depression-related diagnoses and new prescriptions of antidepressants. We extracted routinely recorded data from February 2002 through April 2012. The number of new diagnoses and prescriptions for those on registers was modelled with a binomial regression, which provided the strength of associations between time periods and their rates.

Results: New diagnoses of depression increased from 21 to 94/100 000 per month in targeted patients between the periods 2002–2004 and 2007–2011 (OR 2.09; 1.92 to 2.27). The rate increased from 27 to 77/100 000 per month in non-targeted patients (OR 1.53; 1.46 to 1.62). The slopes in prescribing for both groups flattened to zero immediately after QOF was introduced but before incentivised case finding (p<0.01 for both). Antidepressant prescribing in targeted patients returned to the pre-QOF secular upward trend (Wald test for equivalence of slope, z=0.73, p=0.47); the slope was less steep for nontargeted patients (z=-4.14, p<0.01).

Conclusions: Incentivised case finding increased new depression-related diagnoses. The establishment of QOF disrupted rising trends in new prescriptions of antidepressants, which resumed following the introduction of incentivised case finding. Prescribing trends are of concern given that they may include

Strengths and limitations of this study

- Rigorous quasi-experimental design, demonstrating policy effects on patient populations within a sample of general practices, that appears broadly representative on key parameters.
- Further insights gained from comparison of trends in patient populations targeted and nontargeted by intervention.
- Relatively high 'signal-to-noise' ratio inherent in use of routinely recorded data may have diminished the magnitude of observed effects.
- The absence of a control population of practices, making it hard to rule out possibility that concurrent national and local initiatives contributed to observed trends.
- Lack of data on patient outcomes, such as recovery from depression or the appropriateness of treatment.

people with mild-to-moderate depression unlikely to respond to such treatment.

BACKGROUND

Long-term physical conditions are associated with a high prevalence of depression; people with diabetes or coronary heart disease (CHD) have a twofold to threefold increased lifetime risk.^{1 2} Such comorbidity can make depression hard to recognise,^{3 4} worsens the prognosis of both conditions^{1 5 6} and increases healthcare and societal costs.^{1 7}

The UK National Institute for Health and Care Excellence (NICE) recommends case finding for depression in people with longterm physical conditions.⁸ ⁹ The Quality and Outcomes Framework (QOF) for general practice was established in 2004 and correspondingly rewarded case finding for depression in all patients with a diagnosis of CHD or diabetes over 2006-2013 (OOF years 3-9). This indicator was known as 'QOF DEP1' and defined as, "the percentage of patients on the diabetes register and/or the CHD register for whom case finding for depression has been undertaken on one occasion during the previous 15 months using two standard screening questions."10 A designated clinical code indicating the use of these questions was recorded in the patient record whenever the Patient Health Questionnaire-2 was administered, irrespective of the responses. Practices were reimbursed according to the proportion of patients with a record of case finding in the preceding 15 months. Payment thresholds were set at achievements of 40-90% of eligible patients until 2012, and 50–90% during 2012-2013. The indicator had a value of eight points from 2006 to 2010 and six points from 2010 to 2013. Each point was worth £133.76 in 2012-2013, the final year of incentivisation. This incentivised case finding has now been withdrawn from the QOF because of doubts over benefits.¹¹

The impact of this policy has been uncertain. The effectiveness of financial incentives in changing clinical behaviour is limited¹² and pay-for-performance schemes often have unintended adverse consequences.¹³ More specifically, a systematic review concluded that advances in quality of care for long-term conditions included in UK QOF were modest.¹⁴ There are few rigorous evaluations of the effects of pay-for-performance given that controlled comparisons are rarely acceptable to policymakers. Two interrupted time series evaluations of QOF have not shown any sustained effects on processes of care or clinical outcomes.¹⁵ ¹⁶ While there are no coded data prior to the introduction of the case finding indicator, at face value the QOF did incentivise a change in practice given that around 86% of patients with diabetes and CHD have been coded as screened at least every 15 months since its inception.¹⁷ Yet there is no evidence that case finding for depression, whether in the presence¹⁸ or absence of coordinated care systems, improves patient outcomes. A cohort study found a greater likelihood of a new diagnosis of depression and initiation of antidepressant treatment in the 28 days following QOF-incentivised case finding²¹; the longer-term effects on the whole population eligible for case finding are unknown. There may be further unintended effects on populations with other long-term conditions not targeted by incentivised case finding. Examining quality of care across a number of conditions, Doran *et al*²² found that improvements associated with QOF incentives occurred at the expense of small detrimental effects on aspects of non-incentivised care.

We evaluated the effects of incentivised case finding on new depression-related diagnoses and new prescriptions of antidepressants in patient populations with long-term conditions targeted or not by financial incentives.

METHODS Study design

We used an interrupted time series design to evaluate the effects of incentivised case finding while accounting for underlying secular trends. We also compared trends in depression diagnosis and treatment between those patient populations targeted by incentivised case finding (diabetes and CHD) and other patient populations with long-term physical conditions not targeted by incentivised case finding (hypertension, epilepsy, chronic obstructive pulmonary disease (COPD) and asthma). Our rationale was that we would not expect outcomes in the non-targeted group to diverge from underlying secular trends.

Practices and participants

We invited all 112 general practices in Leeds to share anonymised patient data via the Information in General Practice Team of the then National Health Service primary care trust. No distinction was made between users of different electronic records systems. Compared with English indicators the physical health of people in Leeds is generally worse and levels of deprivation are higher.²³ Recorded depression in adults is similar (both around 11%²⁴ as is performance on the QOF incentivised case finding indicator in our final year of data collection (87% for Leeds over 2011-2012 compared with England average of 86%).¹⁷ ²⁵ We sought data on patients with diabetes and CHD targeted by case finding and data from other patients with the four comparator and non-target, long-term physical conditions from QOF registers. Patients with conditions in both targeted and non-targeted groups were excluded from non-targeted group analysis to avoid double counting. Therefore, any change in outcomes in the non-targeted group could not be attributable to individuals being screened because they had a targeted condition.

Data collection

We collected retrospective, electronic data from February 2002 through April 2012 for patients aged 18 years and over. Data were extracted through Morbidity Information Query and Export Syntax (MIQUEST) software used for collecting data from general practice clinical computing systems in a consistent and comparable way. The tool utilises a query language that incorporates security and confidentiality safeguards; pseudoanonymisation supports the extraction of patient level information but ensures it is not attributable to individual patients.²⁶ Participating practices consented to the extraction of anonymised patient data and did not need to take any further action.

We recognised that the diagnosis of depression was likely to be under-recorded in clinical records because of factors such as diagnostic uncertainty and patient preference. The recording of certain diagnostic Read Codes, such as 'depressive disorder', automatically triggers alerts for further assessments required by QOF. Failure to meet these targets reduces practice income and hence coding behaviour may have changed. We therefore also searched for use of more sensitive but less specific Read codes, such as 'low mood' or 'depressed mood', that are not assessed by the QOF and included these in our main outcome of diagnosis. We excluded codes related to postnatal depression.

Data on the prescription of licensed antidepressant drugs listed in British National Formulary section 4.3 were collected, with the exception of antidepressants judged by clinicians involved in the project (RF, AH, SLA, KM) to be more commonly prescribed for other indications (eg, amitriptyline and nortriptyline for neuropathic pain).²⁷

A complete list of clinical codes for each outcome measure is available as an electronic web appendix.

Data analysis

The denominators comprised the numbers of patients on practice registers for each financial year (starting 1 April) targeted by incentivised case finding (diabetes and CHD) and those not targeted (hypertension, epilepsy, COPD and asthma). We assumed that registered long-term condition populations would be relatively stable over each year. We took the number of registered long-term condition populations per practice as constant over each QOF year. This permitted a more parsimonious model to facilitate interpretation.

For each targeted and non-targeted patient group, we analysed trends in new depression-related diagnoses and antidepressant prescribing. We also examined the uptake of case finding for depression. We recognised that these trends could relate to changes in coding as well as clinical practice; we mainly used their outputs to guide interpretation of the main outcomes. Data were aggregated by month for each of the 65 practices so that each time series is 123 months long (February 2002 to April 2012). Analysis was carried out at the practice level using a binomial regression based on the calculated numerators and the available denominators. Discontinuities were modelled at key dates: April 2004 for the introduction of QOF and April 2006 for the introduction of incentives for case finding for depression. A further discontinuity was introduced at April 2007 to isolate exceptional behaviour noted during the QOF year April 2006 through March 2007. Our focus and interest was on the long-term sustained effect seen after the introduction of case finding incentives rather than the immediate change. To avoid bias from this first year (2006/2007), rates were permitted to be different in that year, thereby isolating it from the sustained effect we sought to assess. For each time period (February 2002 to March 2004; April 2004 to March 2006; April 2006 to March 2007; April 2007 to April 2012) the model has an overall constant and slope. Specific slope terms were dropped when they were found not to be statistically significant from zero at the 5% level.

Fitting seasonal effects improved the model but added complexity. As reference and intervention periods were integer multiples of complete years, there would be no perturbation of level or slope if explicit seasonality terms were not included, but rather seasonality was encompassed within the error term. As the profile of seasonality appeared to change from the reference period to the intervention period and vary in the group with targeted interventions, this option was selected to yield the clearest effect in the model. The model can be expressed as

Let Y_{Tit} and Y_{Nit} be random variables representing the number of diagnoses at practice i in month t for targeted and non-targeted patients, respectively. Then

$$\Pr\left(\mathbf{Y}_{\text{Tit}} = \mathbf{y}_{\text{Tit}}\right) = \begin{pmatrix} \mathbf{n}_{\text{Tit}} \\ \mathbf{y}_{\text{Tit}} \end{pmatrix} \pi_{\text{Tit}}^{\mathbf{y}_{\text{Tit}}} (1 - \pi_{\text{Tit}})^{(\mathbf{n}_{\text{Tit}} - \mathbf{y}_{\text{Tit}})} \quad (1)$$

where $y_{Tit} \in \{0, 1, ..., n_{Tit}\}$, n_{Tit} is the relevant denominator for practice i in month t, and π_{Tit} is the corresponding rate of diagnosis. Using a logit link function in the generalised regression, we model the rate π_{Tit} with

$$\log \left(\frac{\pi_{\text{Tit}}}{1 - \pi_{\text{Tit}}} \right) = \mu_{\text{T0}} + m_{\text{Ti}} + \beta_{\text{T1}} + 1_{t \in 2006} + \beta_{\text{T2}} 1_{t > 2006}$$
(2)

and

$$\mathbf{m}_{\mathbf{i}} \in \mathbf{N}(0, \ \sigma^2) \tag{3}$$

where $l_{t \in 2006}$ is an indicator variable for the year 2006/2007 and $l_{t>2006}$ is an indicator for the intervention period, that is, after the year 2006/2007. Note that a random intercept m_{Ti} is included to account for clustering within practices. Slope terms were also added where appropriate. The open source software R 2.12.0 64 bit version was used for all statistical analysis.²⁸

RESULTS

We recruited 65 (58%) of 112 Leeds practices. Their 2012 QOF registers indicated that they served 37 229 patients with diabetes and CHD targeted for case finding for depression and 101 008 patients with other long-term conditions not targeted. Table 1 provides data on all English practices and compares characteristics of recruited and not-recruited practices.

Overall, the practices recruited were larger; however, we found no significant differences in Indices of Multiple Deprivation, or total QOF scores. The majority of practices used one clinical computing system by the end of data collection. Tables 2 and 3 summarise the annual incidences of case finding, depression-related diagnoses and prescription of antidepressants by count and rates per 100 000 patients, for targeted and nontargeted patients.
 Table 1
 Characteristics of general practices in England and those in Leeds that did and did not share data for the study based on data published in 2012

Practice characteristics	All England	Recruited	Not recruited	p Value
Practices, n§	8323	65	47	
List size (patients, median)§	5987	7182	4694	0.03
Under 18 years (%)	20.5	20.7	20.2	0.29
65 years and over (%)	16.2	14.5	15.8	0.05
Number of general practitioners in the practice (mean)¶*	4.4	5.3	4.2	0.04†
Male	2.4	2.5	2.2	0.28†
Female	2	2.8	1.9	0.02†
Inidices of multiple deprivation§	23.9	28.5	28.9	0.88
Rural/Urban classification (% urban)§§*	84.9	96.9	97.9	0.93
Patient survey (%)§				
Would recommend	85.9	83.2	82.8	0.8
Have a chronic disease	53.4	52.5	53.7	0.17
Carers	18.2	17.1	18.9	0.04
Working	60.1	61.7	58.9	0.13
Unemployed	5.2	5.76	6.42	0.91
Clinical computing system¶¶*				
TPP systmOne	1494	42	33	-
EMIS (combined LV, PCS, Web)	4649	22	11	-
Other	2231	1	3	0.25‡
QOF (%)§				
Total score	98.5	98.8	98.7	0.99
Exception rate	5.1	5.4	4.7	0.08
Chronic disease prevalence (%)§				
CHD	3.4	3.6	4.1	0.03
Hypertension	13.9	13	13.8	0.04
Diabetes	4.7	4.4	4.6	0.48
Asthma	5.9	6	5.9	0.81
COPD	1.6	1.7	2	0.02
Depression	8.7	8.7	7.8	0.35
Epilepsy	0.6	0.6	0.7	0.04
Dementia	0.4	0.5	0.5	0.69

Data published 2012, except *2011. Averages are median unless otherwise stated. Comparison with Kruskall–Wallis test except †Student's t test when comparison of means was more appropriate, and ‡Fisher's exact where comparison was between proportions. Comparison is between recruited and not-recruited practices, there is no comparison to 'All England' as the local practices are also in this group and cannot be compared with a group containing themselves.

§Public Health England. Fingertips. National Public Health Profiles. [Online]. 2012. http://fingertips.phe.org.uk/ (accessed 6 May 2014). ¶Health and Social Care Information Centre. NHS Staff—2001–2011, General Practice. [Online]. 2012. http://www.hscic.gov.uk/article/2021/ Website-Search?productid=4869&q=gp+numbers+2011&sort=Relevance&size=10&page=1&area=both#top (accessed 6 May 2014). §§Health and Social Care Information Centre. Indicator Portal. [Online]. 2011. https://indicators.ic.nhs.uk/ (accessed 6 May 2014). ¶¶Direct enquiry to Health and Social Care Information Centre, May 2014. Reference NIC-270580-S0V6P. The total number of practices for these data (2011) differ from the Practices, n denominator (2012) due to the different year of data collection. CHD, coronary heart disease; COPD, chronic obstructive pulmonary disease.

Practice-level analysis found significant increases in new coded case finding following the initiation of incentives, also reflected in aggregated city-wide level trends (figure 1). The exceptional rise in 2006 reflects first coding in patients with existing diagnoses of diabetes and CHD. Comparing the period April 2004 to March 2006 with April 2007 to March 2012, rates of case finding increased in the targeted population from 0.07 to 7.45/1000 per month (OR 99.76; 95% CI 83.15 to 119.68) and in the non-targeted population increased from 0.1 to 0.78/1000 per month (OR 7.54; 6.91 to 8.24).

Binomial regression of the practice level data confirmed statistically significant rate increases in new depression-related diagnoses in both patient populations. In targeted patients, the diagnosis rate increased from 21 to $94/100\ 000$ per month between the periods 2002-2004 and 2007-2012 (OR 2.09; 1.92 to 2.27). In non-targeted patients, the rate increased from 27 to $77/100\ 000$ per month (OR 1.53; 1.46 to 1.62). In neither of these periods was the slope statistically significant from zero, that is, the rates can be assumed to be constant during these periods. Figure 2 shows these trends aggregated at a city level with fitted constants and slopes, indicated by dashed lines. Figure 3 shows the city-level trends for new antidepressant prescribing with fitted constants and slopes. Rates of prescribing increased over the full period of observation. During the period after QOF was introduced but before incentives (April 2004 to March 2006), the slopes for both populations flattened to zero (p<0.01 for both groups). For targeted patients, the

	Counts						
	New episodes of case finding		New depression-related diagnoses		New prescriptions for antidepressants		
Year	Targeted	Non-targeted	Targeted	Non-targeted	Targeted	Non-targeted	
2001–2002	1	20	11	36	99	199	
2002–2003	14	99	97	323	406	864	
2003–2004	18	121	165	477	526	1163	
2004–2005	17	144	218	687	575	1324	
2005–2006	68	169	260	706	604	1312	
2006–2007	13 363	1555	705	927	909	1429	
2007–2008	4242	1089	438	985	871	1594	
2008–2009	2741	800	423	860	925	1752	
2009–2010	2809	1080	420	1003	1028	1921	
2010–2011	2801	1691	458	979	1244	2195	
2011–2012	2830	1755	435	937	1306	2319	

 Table 2
 Annual numbers of case finding, new depression-related diagnoses and new prescriptions of antidepressants in

 Leeds over 2001–2012 for conditions targeted or not by incentivised case finding

slopes before the introduction of QOF and after the exceptional year were similar (Wald test for equivalence of slope, z=0.73, p=0.47). For non-targeted patients, the slope for the latter period was less steep (Wald test for slope, z=-4.14, p<0.01). All Wald tests for slopes were undertaken using practice level data.

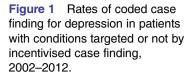
DISCUSSION

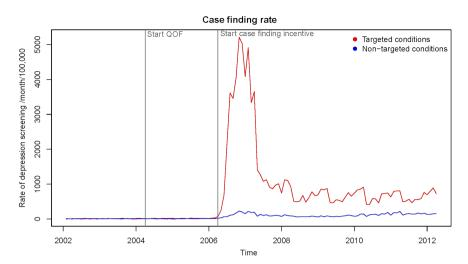
Incentivised case finding increased rates of new depression-related diagnoses in patients with CHD and diabetes and, to a lesser extent, in those with non-targeted long-term conditions. The establishment of QOF disrupted rising trends in new prescriptions of antidepressants; these resumed following the introduction of incentivised case finding, although there was a modest deceleration in antidepressant prescribing for nontargeted conditions. Rates of new prescriptions for antidepressants exceeded those for depression-related diagnoses. Quasi-experimental evaluations of QOF have found no sustained effects for other clinical indicators.^{14–16} Financial incentives in primary care tend to have modest effects on relatively simple clinical behaviours such as risk factor recording or test ordering.¹² The nature of targeted clinical behaviours is likely to influence the effectiveness of incentives.^{29 30} Given that the QOF incentives directly rewarded case finding, we sought and found evidence of changed clinical practice 'downstream' to case finding. Previous research has found associations between case finding for depression and new diagnoses and antidepressant prescribing.^{21 31} However, our analysis of longitudinal data demonstrates policy effects at a population level and highlights the importance of accounting for secular trends and additional insights from comparative data.

The mechanisms by which rates of depression-related diagnoses increased remain unclear. The spike in diagnoses immediately following incentivisation probably

	Rates per 10	Rates per 100 000 patients						
	New episode	New episodes of case		New depression-related		New prescriptions for		
	finding		diagnoses		antidepressants			
Year	Targeted	Non-targeted	Targeted	Non-targeted	Targeted	Non-targeted		
2001–2002	0.0010	0.0058	0.0061	0.0138	0.1050	0.0662		
2002–2003	0.0038	0.0072	0.0279	0.0286	0.1118	0.0794		
2003–2004	0.0039	0.0088	0.0366	0.0441	0.1257	0.1057		
2004–2005	0.0032	0.0103	0.0557	0.0710	0.1565	0.1354		
2005–2006	0.0210	0.0121	0.0648	0.0664	0.1524	0.1314		
2006–2007	3.3199	0.1450	0.1946	0.0907	0.2296	0.1359		
2007–2008	1.0276	0.0989	0.1127	0.1077	0.2185	0.1564		
2008–2009	0.7139	0.0732	0.1125	0.0918	0.2414	0.1674		
2009–2010	0.7244	0.0850	0.1212	0.0952	0.2543	0.1774		
2010–2011	0.6708	0.1293	0.1258	0.0905	0.2783	0.1843		
2011-2012	0.6849	0.1254	0.1093	0.0805	0.2954	0.1973		

 Table 3
 Annual incidences of case finding, new depression-related diagnoses and new prescriptions of antidepressants (per 100 000 patients) in Leeds over 2001–2012, for conditions targeted or not by incentivised case finding



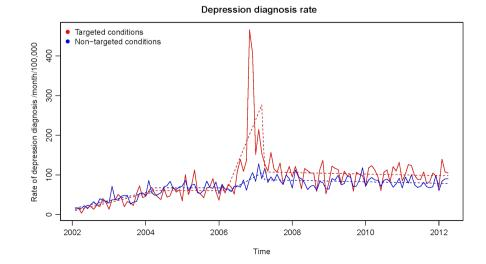


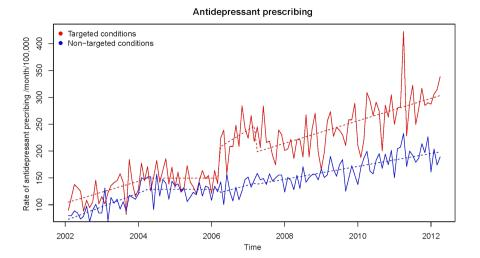
reflects coding patterns before general practitioners began to realise they would trigger alerts for further assessments required by QOF when recording depression-related diagnoses. Similar phenomena have been observed in the first years of new QOF indicators.³² Following the introduction of incentivised case finding, rates of new depression-related diagnoses rose in nontargeted long-term conditions, coincident with only a modest rise in recorded case finding in these patients. Incentivised case finding may have directly affected pathways of care or, more generally, increased awareness of the higher risk of depression in all patients with longterm conditions. A combination of these explanations seems likely for two reasons. First, we found strong evidence of seasonality for coded case-finding but not for new diagnoses or prescribing. Second, our parallel ethnographic study of general practices demonstrated the absence of a systematic approach to following up and managing screen-positive cases.³³ It remains uncertain how the QOF and other payment for performance systems work.³⁴

The interpretation of prescribing trends is more challenging. Taking pre-QOF trends into account, new prescriptions of antidepressants in patients with long-term conditions plateaued following the introduction of QOF before resuming the underlying trend in targeted conditions when incentivised case finding for depression was introduced. This plateau effect seems compatible with a view that the initial introduction of QOF diverted attention from psychosocial aspects of long-term condition care towards achieving biomedical targets.³⁵ It is also consistent with a longitudinal analysis of QOF in English general practice, which found lower overall achievement rates for non-incentivised indicators compared with predicted values than for incentivised indicators.²² Arguably, this might not represent a detrimental unintended consequence in the case of a potentially overmedicalised condition such as depression.³⁶

The causes of on-going secular increases in antidepressant prescribing have been debated.^{37 38} Hypotheses include poor compliance with clinical guidelines that do not recommend prescribing in the more commonly encountered mild-to-moderate depression,^{39–41} an increase in duration of antidepressant prescribing in line with clinical guidelines rather than an increase in the number of patients prescribed for,⁴² and the intensifying effect of QOF on prescribing patterns.⁴³ Our data included only the first prescription of any antidepressant

Figure 2 Rates of new depression-related coded diagnoses in patients with conditions targeted or not by incentivised case finding, 2002–2012.





for each patient, indicating that our observed trends are attributable to greater numbers of patients being treated rather than extended periods of prescribing. Therefore, our analysis supports the explanation that incentivised case finding perpetuated the rise in antidepressant prescribing because of a perceived need for clinical action over and above referral for counselling or watchful waiting.

The rate of antidepressant prescribing in this study exceeded the rate of diagnosis of depression in targeted and non-targeted groups; this trend was also reported by Burton and colleagues.²¹ The limited use of clinical codes in the diagnosis of depression is recognised. Rather than a lack of diagnostic accuracy, it probably reflects how clinical coding is not always a part of routine practice and how general practitioners pragmatically prescribe according to symptoms and responses to treatment rather than diagnostic categories.⁴⁴

While we drew on published guidance in conducting this interrupted time series,⁴⁶ ⁴⁷ we identified seven main limitations. First, the high 'signal-to-noise' ratio inherent in the use of routinely recorded data may have diminished the magnitude of observed effects.⁴⁸ Second, the true denominator for the binomial regression varies monthly as patients exit the denominator population after undergoing incentivised case finding. There are also variations due to patients dying and leaving the practice. We used annual QOF reports for the denominator values and took them to be constant for that year. As the denominator is large compared with the number screened, the error of the model will be small. Third, we were unable to examine patient outcomes, such as recovery from depression, nor the appropriateness of treatment. We explored the use of routinely collected referral data but these were unreliably recorded and prone to temporal changes in coding practices. Fourth, targeted patients with diagnoses of diabetes and CHD may include individuals with a greater number of comorbidities than non-targeted patients.⁴⁹ Depression is more prevalent in patients with a greater number of physical comorbidities,^{50 51} suggesting we were more

likely to identify depression-related diagnoses in this group. Fifth, our analysis is based on one geographical area with a response rate of 58%. However, the characteristics of practices participating in the study were broadly similar to those for England and the nonparticipating practices. Sixth, observed trends may also have been related to changes in practice computerised record systems. Leeds practices began migrating to The Phoenix Partnership (TPP) SystmOne after 2006 until it became the majority provider in 2012 (table 1). The choice of clinical computing system is associated with variations in practice QOF performance.⁵² Seventh, given the absence of a control population of practices, it is possible that concurrent national and local initiatives may have contributed to our observed trends. NICE issued a clinical guideline on depression in 2004, which was subsequently revised in 2009⁴¹; even allowing for delayed diffusion or anticipatory effects, it is unlikely to explain any changes we observed from 2006 onwards. Nor do the introduction of the Improving Access to Psychological Therapies programme in Leeds from 2008 to 2009 onwards or publication of the NICE clinical guideline on depression in adults with a chronic physical health problem in 2009 offer plausible alternative explanations.^{53 54} Furthermore, the isolation of the exceptional year when case finding incentives were first introduced permits us to infer with confidence that we observed sustained higher rates of diagnosis.

Given the sustained promotion of case finding for depression across a range of long-term conditions and for carers,^{8 9 55} there is a need for clearer guidance to optimise the pathway and outcomes of care for case finding-detected depression, including limiting antidepressant prescribing to patients most likely to benefit. Any effects of incentivised case finding need to be considered alongside costs. On the basis of payments offered under the 2012–2013 UK QOF contract and without considering opportunity costs, we estimate that case finding for depression in CHD and diabetes cost over \pounds 6 million per annum⁵⁶ in the context of the \pounds 1 billion total estimated cost of QOF each year. These costs, the limited benefits we found, and the withdrawal of incentivised case finding for depression demonstrate the risk of rolling out policies in the absence of rigorous supporting evidence. Although policymakers express frustration when debates about evidence appear to hold back service improvement,⁵⁷ there are hazards in following assumptions about how and whether apparently simple but deceptively complex interventions such as incentivised case finding work.⁵⁸

The impact of the withdrawal of QOF incentivised case finding for depression is not yet known. A retrospective longitudinal study suggested levels of performance remain stable across a range of clinical activities following the removal of QOF incentives, although all indicators studied were indirectly or partly linked to activities that remained incentivised.⁵⁹ The longer-term effects of completely withdrawing an incentive, such as case finding for depression, on clinical behaviour is unknown and merits further research.

Acknowledgements The authors thank Dr Paul Lord, University of Leeds, for compiling practice average and England average demographic characteristics.

Contributors RF and AH conceived the project. RF was principal investigator. KM and SLA designed the study. KM and AMR were responsible for running the project. RW was responsible for statistical analyses. All authors interpreted the data and findings. KM wrote the first draft of the manuscript. RF commented on the first draft and all authors commented on further revisions. KM is guarantor of the paper.

Funding This paper summarises independent research funded by the National Institute for Health Research (NIHR) under its Research for Patient Benefit (RfPB) Programme (Grant Reference Number PB-PG-0110-21046).

Competing interests All authors report grants from National Institute for Health Research under its Research for Patient Benefit Programme, during the conduct of the study.

Ethics approval This study was approved by the East Midlands—Derby 2 Research Ethics Committee (reference 11/EM/0144).

Provenance and peer review Not commissioned; externally peer reviewed.

Data sharing statement Full dataset and statistical code available from the corresponding author at k.l.mclintock@leeds.ac.uk. Consent was not obtained but the presented data are anonymised and risk of identification is low.

Open Access This is an Open Access article distributed in accordance with the Creative Commons Attribution Non Commercial (CC BY-NC 4.0) license, which permits others to distribute, remix, adapt, build upon this work noncommercially, and license their derivative works on different terms, provided the original work is properly cited and the use is non-commercial. See: http:// creativecommons.org/licenses/by-nc/4.0/

REFERENCES

- 1. Goldney RD, Phillips PJ, Fisher LJ, et al. Diabetes, depression and quality of life. *Diabetes Care* 2004;27:1066–70.
- Davies SJC, Jackson PR, Pokotar J, *et al.* Treatment of anxiety and depressive disorders in patients with cardiovascular disease. *BMJ* 2004;328:939.
- Lester H, Howe A. Depression in primary care: three key challenges. Postgrad Med J 2008;84:545–8.
- Davidson JRT, Meltzer-Brody SE. The under recognition and under treatment of depression: what is the breadth and depth of the problem? Discussion. J Clin Psychiatry 1990;60(Suppl 7):4–9.
- Carney RM, Freedland KE, Miller GE, et al. Depression as a risk factor for cardiac mortality and morbidity: a review of potential mechanisms. J Psychosom Res 2002;53:897–902.
- Whooley MA, de Jonge P, Vittinghoff E, et al. Depressive symptoms, health behaviors, and risk of cardiovascular events in

patients with coronary heart disease. JAMA 2008; 300:2379-88.

- Simon GE, Katon WJ, Lin EHB, *et al.* Diabetes complications and depression as predictors of health service costs. *Gen Hosp Psychiatry* 2005;27:344–51.
- National Institute for Health and Clinical Excellence. Depression in adults: the treatment and management of depression in adults. *NICE Clinical Guideline* 90, 2009:8.
- National Institute for Health and Clinical Excellence. Depression in adults with a chronic physical health problem: treatment and management. NICE Clinical Guideline 91. 2009:8.
- The NHS Information Centre for Health & Social Care. QOF clinical domain: depression. Secondary QOF clinical domain: depression 2013. http://mgi.ic.nhs.uk/IndicatorDefaultView.aspx?ref=1.07.04
- National Institute for Health and Clinical Excellence Special Health Authority Primary Care Quality and Outcomes Framework Indicator Advisory Committee. Confirmed minutes of the June 2011 QOF Advisory Committee: National Institute for Health and Clinical Excellence, 2011:23–4.
- Scott A, Sivey P, Ait Ouakrim D, et al. The effect of financial incentives on the quality of health care provided by primary care physicians (Review). Cochrane Database Syst Rev 2011;(9):CD008451.
- Petersen LA, Woodard LD, Urech T, et al. Does pay-for-performance improve the quality of health care? Ann Intern Med 2006;145:265–72.
- Gillam S, Siriwardena N, Steel N. Pay-for-performance in the UK: the impact of the quality and outcomes framework—a systematic review. Ann Fam Med 2012;10:461–68.
- Serumaga B, Ross-Degnan D, Avery A, *et al.* Effect of pay for performance on the management and outcomes of hypertension in the United Kingdom: interrupted time series study. *BMJ* 2011;342: d108.
- Kontopantelis E, Reeves D, Valderas JM, et al. Recorded quality of primary care for patients with diabetes in England before and after the introduction of a financial incentive scheme: a longitudinal observational study. BMJ Qual Saf 2013;22:53–64.
- The Health and Social Care Information Centre. Quality and Outcomes Framework—2011–12, England level: Clinical domain, depression data tables. 2012; http://www.hscic.gov.uk/ searchcatalogue?productid=9548&q=qof+depression&sort= Relevance&size=10&page=1#top (accessed 18 Feb 2014).
- Thombs B, Ziegelstein R, Roseman M, et al. There are no randomized controlled trials that support the United States Preventive Services Task Force guideline on screening for depression in primary care: a systematic review. BMC Med 2014;12:13.
- Gilbody SM, Sheldon TA, House AO. Screening and case-finding instruments for depression: a meta-analysis. *CMAJ* 2008;178: 997–1003.
- O'Connor EA, Whitlock EP, Beil TL, et al. Screening for depression in adult patients in primary care settings: a systematic evidence review. Ann Int Med 2009;151:793–803.
- Burton C, Simpson C, Anderson N. Diagnosis and treatment of depression following routine screening in patients with coronary heart disease or diabetes: a database cohort study. *Psychol Med* 2013;43:529–37.
- 22. Doran T, Kontopantelis E, Valderas JM, *et al.* Effect of financial Incentives on incentivised and non-incentivised clinical activities: longitudinal analysis of data from the UK quality and outcomes framework. *BMJ* 2011;342:d3590.
- Public Health Observatories of England. *Health Profile 2012*. Leeds: Health Profiles, 2012. http://www.apho.org.uk/resource/view.aspx? RID=50215&SEARCH=L* (accessed 18 Feb 2014).
- Public Health Observatories of England. Community Mental Health Profiles. 2013. http://www.nepho.org.uk/cmhp (accessed 18 Feb 2014).
- The Health and Social Care Information Centre. Quality and Outcomes Framework—2011–12, PCT level: clinical domain, depression data tables. 2012. http://www.hscic.gov.uk/ searchcatalogue?productid=9592&q=qof+depression&sort= Relevance&size=10&page=1#top (accessed 18 Feb 2014)
- Hammersley V, Meal A, Wright L, et al. J Inform Prim Care 1998:3–7.
- 27. British National Formulary. 4.7.3 Neuropathic Pain. 2014. http://www. medicinescomplete.com/mc/bnf/current/PHP2814-neuropathic-pain. htm (accessed 7 Feb 2014)
- Development Core Team R. R: A language and environment for statistical computing. Vienna, Austria: R Foundation for Statistical Computing, 2010. ISBN 3-900051-07-0. http://www.R-project.org/
- Arditi C, Rège-Walther M, Wyatt JC, et al. The effect of automatically generated reminders delivered to providers on paper on professional practice. *Cochrane Database Syst Rev* 2012;(12):CD001175.

<u>6</u>

Open Access

- Custers T, Hurley J, Klazinga NS, *et al.* Selecting effective incentive structures in health care: a decision framework to support health care purchasers in finding the right incentives to drive performance. *BMC Health Serv Res* 2008;8:66.
- Jani BD, Purves D, Barry S, *et al.* Challenges and implications of routine depression screening for depression in chronic disease and multimorbidity: a cross sectional study. *PLoS ONE* 2013;8:e74610.
- 32. O'Donoghue DJ. Going upstream: the implication and opportunities of early detection. *J Ren Care* 2009;35:3–7.
- Alderson SL, Russell AM, McLintock K, et al. Incentivised case finding for depression in patients with chronic heart disease and diabetes in primary care: an ethnographic study. BMJ Open 2014;4: e005146.
- Guthrie B, Morales DR. What happens when pay for performance stops? *BMJ* 2014;348:g1413.
- Checkland K, Harrison S. The impact of the Quality and Outcomes Framework on practice organisation and service delivery: summary of evidence from two qualitative studies. *Qual Prim Care* 2010;18:139–46.
- Dowrick C, Frances A. Medicalising unhappiness: new classification of depression risks more patients being put on drug treatment from which they will not benefit. *BMJ* 2013;347:f7140.
- 37. Spence D, Reid I. Head to head: are antidepressants overprescribed? *BMJ* 2013;346:f190.
- Kendrick T. Letters: where next for QOF? Killing the Quality and Outcomes Framework won't decrease prescribing for depression. BMJ 2013;346:f2742.
- Kessler RC, Berglund P, Demler O, *et al.* The Epidemiology of Major Depressive Disorder: results from the National Comorbidity Survey Replication (NCS-R). *JAMA* 2003;289:3095–105.
- Dumesnil H, Cortaredona S, Verdoux H, et al. General practitioners' choices and their determinants when starting treatment for major depression: a cross sectional, randomized case-vignette survey. PLoS ONE 2012;7:e52429.
- 41. National Institute for Health and Clinical Excellence. Depression in adults: the treatment and management of depression in adults. *NICE Clinical Guideline 90.* 2009:9.
- 42. Moore M, Yuen HM, Dunn N, *et al.* Explaining the rise in antidepressant prescribing: a descriptive study using the general practice research database. *BMJ* 2009;339:b3999.
- MacBride-Stewart SP, Elton R, Walley T. Do quality incentives change prescribing patterns in primary care? An observational study in Scotland. *Fam Pract* 2008;25:27–32.
- Rait G, Walters K, Griffin M, et al. Recent trends in the incidence of recorded depression in primary care. Br J Psychiatry 2009;195:520–4.
- Joling KJ, van Marwijk HW, Piek E, et al. Do GPs' medical records demonstrate a good recognition of depression? A new perspective on case extraction. J Affect Disord 2011;133:522–7.

- Cochrane Effective Practice and Organisation of Care Group. Data Collection Checklist. EPOC Resources 2002. http://epoc.cochrane. org/sites/epoc.cochrane.org/files/uploads/datacollectionchecklist.pdf
- Ramsay CR, Matowe L, Grilli R, *et al.* Interrupted time series designs in health technology assessment: lessons from two systematic reviews of behavior change strategies. *Int J Technol Assess Health Care* 2003;19:613–23.
- Brown C, Hofer T, Johal A, et al. An epistemology of patient safety research: a framework for study design and interpretation. Part 3. End points and measurement. *Qual Saf Health Care* 2008; 17:170–77.
- Barnett K, Mercer SW, Norbury M, et al. Epidemiology of multimorbidity and implications for health care, research, and medical education: a cross-sectional study. Lancet 2012;380: 37–43.
- Gunn JM, Ayton DR, Densley K, et al. The association between chronic illness, multimorbidity and depressive symptoms in an Australian primary care cohort. Soc Psychiat Epidemiol 2012;47:175–84.
- Moussavi S, Chatterji S, Verdes E, *et al.* Depression, chronic diseases, and decrements in health: results from the World Health Surveys. *Lancet* 2007;370:851–58.
- 52. Kontopantelis E, Buchan I, Reeves D, *et al.* Relationship between quality of care and choice of clinical computing system: retrospective analysis of family practice performance under the UK's quality and outcomes framework. *BMJ Open* 2013;3:e003190.
- IAPT Programme. IAPT. Improving Access to Psychological Therapies. 2013. http://www.iapt.nhs.uk/ (accessed 18 Feb 2014).
- National Institute for Health and Clinical Excellence. Depression in adults with a chronic physical health problem: Treatment and management. NICE Clinical Guideline 91. 2009.
- 55. Royal College of General Practitioners. *Supporting carers: an action guide for general practitioners and their teams.* 2nd edn. London, 2013:26.
- 56. Health and Social Care Information Centre. Quality and Outcomes Framework—2012–13: England level data. http://www.hscic.gov.uk/ article/2021/Website-Search?productid=12972& q=quality+outcomes +framework+2012–13&sort=Relevance&size= 10&page=1&area= both#top (accessed 6 Jun 2014).
- 57. Oldham J. Reform: an essay by John Oldham. *BMJ* 2013;347: f6716.
- Craig P, Dieppe P, Macintyre S, *et al.* Developing and evaluating complex interventions: the new Medical Research Council guidance. *BMJ* 2008;337:a1655.
- Kontopantelis E, Springate D, Reeves D, *et al.* Withdrawing performance indicators: retrospective analysis of general practice performance under UK Quality and Outcomes Framework. *BMJ* 2014;348:g330.