ORIGINAL PAPER

Polish version of the Acute Cystitis Symptom Score for patients with acute uncomplicated cystitis

Kurt G. Naber¹, Jakhongir F. Alidjanov², Tomasz Blicharski³, Magdalena Cerska⁴, Waldemar Gadzinski⁵, Jan Kawecki⁶, Wojciech Krajewski⁷, Pawel Miotla⁸, Piotr Napora⁹, Maciej Paszkowski¹⁰, Slawomir Poletajew¹¹, Marcin Sieczkowski¹², Marcin Zaremba¹³, Adrian Pilatz², Florian M. E. Wagenlehner²

¹Department of Urology, Technical University of Munich, Munich, Germany

²Clinic for Urology, Pediatric Urology and Andrology, Justus-Liebig University of Giessen, Giessen, Germany

³Department and Clinic of Rehabilitation and Orthopedics, Medical University of Lublin, Lublin, Poland

⁴First Department of Urology, Medical University of Lodz, Lodz, Poland

⁵DAN-MED NZOZ Lomzynska Clinic, Bydgoszcz, Poland

⁶NZOZ Specialist Hospital, Prof. E. Michalowski, Katowice, Poland

⁷Department of Minimally Invasive and Robotic Urology, Wroclaw, Poland

⁸Second Department of Gynecology, Medical University of Lublin, Lublin, Poland

¹⁰Third Chair and Department of Gynecology, Medical University of Lublin, Lublin, Poland

¹¹Second Department of Urology, Centre of Postgraduate Medical Education, Warsaw, Poland

¹²Lux Med Medical Center, Gdansk, Poland

¹³Independent Public Multidisciplinary Health Care Center of the Ministry of Interior and Administration, Bydgoszcz, Poland

Citation: Naber KG, Alidjanov JF, Blicharski T, et al. Polish version of the Acute Cystitis Symptom Score for patients with acute uncomplicated cystitis. Cent European J Urol. 2023; 76: 144-154.

Article history

Submitted: June 7, 2022 Accepted: March 7, 2023 Published online: March 31, 2023

Corresponding author

Kurt G. Naber Technical University of Munich Department of Urology 44c Karl-Bickleder-Str. D-94315 Straubing, Germany phone: +49 9421 33369 kurt@nabers.de Introduction The Acute Cystitis Symptom Score (ACSS) is a self-reporting questionnaire to evaluate the symptoms and quality of life in women with uncomplicated acute cystitis (AC). The aim of the current study was the additional cognitive and clinical validation of the Polish version. Material and methods Professional forward and backward translations from original Russian to Polish were performed by Mapi SAS. For cognitive assessment, women with different ages and educational levels were asked to comment on each item of the Polish ACSS to establish the final study version. The clinical validation was performed as a prospective, non-interventional cohort study. Women with AC (Patients) and those without (Controls) filled in the Polish ACSS during their visits to a physician's office and at a follow-up visit. Statistical analysis included ordinary descriptive values, calculation of reliability, validity, discriminative ability, responsiveness (sensitivity, specificity), and comparative analysis. Results The cognitive assessment was performed in 60 women with a median (range) age of 44.5 (21-88) years and different educational levels: grade school (n = 8), high school (n = 25), college (n = 22), and postgraduate education (n = 5). Forty-three patients were recruited for the clinical validation study along with 34 controls. Statistical analyses resulted in excellent values of internal consistency, discriminative ability, and validity for diagnosis of AC. At a summary score of 6 and higher in the 'Typical' domain, positive and negative predictive values were 97% and 79%, and sensitivity and specificity were 79% and 97%, respectively.

Conclusions The Polish version of the ACSS has demonstrated benefits for diagnosis and patient-reported outcome assessment. It is objective, fast, and cost-effective, and it may help to easily confirm the accurate diagnosis of AC. The Polish ASCSS can now be recommended for use in clinical and epidemiological studies, in clinical practice, or for self-diagnosis and patient-reported outcome in women with symptoms of AC.

Key Words: acute cystitis \leftrightarrow acute cystitis symptom score \leftrightarrow questionnaire \leftrightarrow clinical study \diamond patient-reported outcome \diamond clinical results

⁹Clinical Research Center, Wroclaw, Poland

INTRODUCTION

Urinary tract infections (UTIs) are among the most prevalent infectious diseases in general practice [1], and of these, 80% are classified as uncomplicated UTIs (uUTIs). Although current guidelines recommend the use of antibiotics (ABs) as the first choice of treatment for the acute phase of uUTIs [2, 3], several prospective, randomized, placebo-controlled studies have been performed already comparing antibiotic therapy with symptomatic therapy [4–7]. These results were compelling enough for the updated German Clinical Guidelines [3] to encourage the use of the non-AB symptomatic treatment in selected cases of acute lower uUTIs with mild-tomoderate symptoms.

If symptomatic therapies are compared with antibiotic therapies in clinical studies, the patientreported clinical outcome at end of therapy, test of cure, and an assessment for the maintenance of clinical response at approximately 21 to 28 days after randomization conducted in the intention-to-treat population, and not the elimination of bacteriuria, should become the main study aims. In such a study it could be demonstrated that the recurrence rate within 28 days after start of treatment is not correlated with the patient receiving an effective non-antibiotic or antibiotic therapy; it depends only on the patient's history, i.e. whether the patient has experienced recurrent UTI in the past or not [8].

If the clinical outcome becomes the most important study aim, well defined clinical inclusion as well as patient-reported outcome criteria need to be established, for which the Acute Cystitis Symptom Score (ACSS) questionnaire was developed, originally in Uzbek and Russian language [9, 10, 11] and now translated and validated in many other languages. The aim of the current study was the additional cognitive and clinical validation of the Polish version of the ACSS.

MATERIAL AND METHODS

The linguistic validation of the Polish ACSS was already performed earlier in 2014 by Mapi SAS, Lyon, France using the procedures outlined by MAPI guidelines [12, 13]. From the original Russian language [9, 10, 11] two forward translations into Polish language were performed by a professional translator. After reconciliation one backward translation to the original language was performed, again by a qualified translator, to exclude any discrepancies. The final Polish version was then validated by a cognitive interview with 5 women with

cystitis symptoms. This version has already been used in a phase III study [7].

For the additional cognitive assessment of the Polish ACSS, female subjects with different ages and educational levels were asked to comment on each item of the ACSS, about whether they had any difficulties in understanding and/or answering the specific questions. All comments were discussed within the scientific committee, which consisted of the authors and local investigators. If needed, small linguistic adaptations or explanations in the form of footnotes were made to finally establish the study version.

The final study version of the Polish ACSS was then used in a prospective, non-interventional, comparative, clinical cohort study including female patients with symptoms suspected of AC as compared to female subjects (controls) who were either healthy or with other diseases not related to UTI. The patients and controls were asked to fill in part A (diagnostics) of the ACSS questionnaire during their first visit to the physician's office and part B (patient-reported outcome) during the follow-up visit at about 1–2 weeks to determine the clinical outcome.

Statistical methods

The psychometric abilities of the domains of the Polish ACSS were measured by the strength of internal consistency using Cronbach's alpha and split-half reliability [14]. The diagnostic values of the domains of the Polish ACSS were tested by means of calculation of the sensitivity, specificity, diagnostic accuracy, diagnostic odds ratio (DOR), Youden index, positive and negative predictive values, likelihood ratios of the positive and negative test results, and the proportions of the false positive and false negative tests. For the representation of the sensitivity and specificity of the selected items and domains of the Polish ACSS, we used Receiver Operating Characteristic (ROC) curve analysis with the calculation of the area under the curve (AUC).

The numerical variables were presented in averages and dispersions (such as 95% confidence intervals), depending on the normality of distribution, which was in turn assessed both visually (using histograms and Q-Q Plots) and mathematically (using statistical tests such as Shapiro-Wilks) [15].

Non-normally distributed and interval variables (such as scores of the items and summary scores of the domains of the ACSS) are presented as medians and interquartile ranges (IQR). Categorical and dichotomous variables are presented as integers and proportions. Comparative analysis between

Table 1. Demographic characteristics of study population, risk factors for complicated urinary tract infection (ORENUC) and recurrent urinary tract infection (LUTRIE nomogram), and additional conditions according to the Acute Cystitis Symptom Score (ACSS)

Parameter	Total	Patients	Controls	P-values
Number of subjects, n (%)	77 (100)	43 (55.8)	34 (44.2)	n.a.
Age of subjects, median (IQR)	41.0 (35.0–58.0)	46.0 (36.5–65.0)	35.0 (33.0–53.0)	0.029
Sexually active, n (%)	38 (46.8)	24 (55.8)	14 (41.2)	0.219
Sexually inactive, n (%)	19 (24.7)	9 (20.9)	12 (35.3)	0.219
No answer about sexual life, n (%)	18 (23.4)	10 (23.3)	8 (23.5)	1.000
Antimicrobial therapy in preceding 3 months, n (%)	6 (7.8)	5 (11.6)	1 (2.9)	0.302
Number of acute episodes within the last year, median (IQR)	1.0 (0.0–2.0)	1.5 (0.8–3.0)	0.0 (0.0–0.0)	<0.001
Number of acute episodes within the last 6 mo., median (IQR)	0.0 (0.0–1.0)	1.0 (0.0–1.0)	0.0 (0.0–0.0)	<0.001
Age, when first episode of an acute UTI was noted, median (IQR)	28.0 (19.0–33.5)	28.5 (20.5–38.0)	20.0 (16.0–30.0)	0.115
Employment				
Full-time, n (%)	53 (68.8)	30 (69.8)	23 (67.6)	0.821
Retired, n (%)	3 (3.9)	2 (4.7)	1 (2.9)	1.000
Not working/unemployed, n (%)	1 (1.3)	1 (2.3)	0 (0.0)	1.000
Other, n (%)	15 (19.5)	9 (20.9)	6 (17.6)	1.000
Not answered, n (%)	5 (6.5)	1 (2.3)	4 (11.8)	0.229
Level of education				
Grade school, n (%)	7 (9.1)	5 (11.6)	2 (5.9)	0.614
High school, n (%)	17 (22.1)	11 (25.6)	6 (17.6)	0.541
College, n (%)	31 (40.3)	13 (30.2)	18 (52.9)	0.088
Postgraduate, n (%)	21 (27.3)	13 (30.2)	8 (23.5)	0.644
Not answered, n (%)	1 (1.3)	1 (2.3)	0 (0.0)	1.000
Risk factors, according to ORENUC system [25]		. ,		
O: No known risk factor, n (%)	61 (79.2)	36 (83.7)	25 (73.5)	1.000
R: Risk factors for recurrent urinary tract infection but no risk of more severe outcome, n (%)	4 (5.2)	4 (9.3)	0 (0.0)	0.244
E: Extra-urogenital risk factors with risk of more severe outcome, n (%)	1 (1.3)	1 (2.3)	0 (0.0)	1.000
N: Nephropathic diseases with risk of more severe outcome, n (%)	0 (0.0)	0 (0.0)	0 (0.0)	n.a.
U: Urologic risk factors with risk of more severe outcome, which can be resolved during therapy, n (%)	4 (5.2)	2 (4.7)	2 (5.9)	1.000
C: Permanent urinary catheter and unresolvable urologic risk factors with risk of more severe outcome, n (%)	2 (2.6)	0 (0.0)	2 (5.9)	0.310
No available data, n (%)	5 (6.5)	0 (0.0)	5 (14.7)	0.033
Risk factors for reinfection, according to LUTIRE nomogram [25]				
Number of sexual partners within the last year, median (IQR)	1.0 (0.0–1.0)	1.0 (0.0–1.0)	1.0 (0.0–1.0)	0.521
Hormonal status: fertile, n (%)	41 (53.2)	21 (48.8)	20 (58.8)	0.415
Hormonal status: postmenopausal, n (%)	18 (23.4)	12 (27.9)	6 (17.6)	0.432
Hormonal status: no answer, n (%)	18 (23.4)	10 (23.3)	8 (23.5)	1.000
Bowel function: normal, n (%)	51 (66.2)	27 (62.8)	24 (70.6)	0.634
Bowel function: diarrhoea, n (%)	2 (2.6)	1 (2.3)	1 (2.9)	1.000
Bowel function: constipation, n (%)	6 (7.8)	5 (11.6)	1 (2.9)	0.325
Bowel function: no answer, n (%)	18 (23.4)	10 (23.3)	8 (23.5)	1.000
Additional conditions according to ACSS				
Menstruation, n (%)	3 (3.9)	2 (4.7)	1 (2.9)	1.000
Premenstrual syndrome, n (%)	1 (1.3)	1 (2.3)	0 (0.0)	1.000
Symptoms of the menopause, n (%)	6 (7.8)	4 (9.3)	2 (5.9)	0.898
Pregnancy, n (%)	1 (1.3)	1 (2.3)	0 (0.0)	1.000
Known sugar diabetes, n (%)	2 (2.6)	2 (4.7)	0 (0.0)	0.580

ACSS – Acute Cystitis Symptom Score; n – number of patients; n.a. – not applicable; IQR – interquartile range; UCI – urinary tract infection

Note: *Parameters are compared between the groups using a two-sided independent sample t-test with the Welch correction in cases of inequality of variances for continuous variables, the chi-square test for categorical variables, and Wilcoxon-Mann-Whitney test for interval variables.

A. Symptoms/discomf	ort	Patients (n = 43)	Controls (n = 34)	p-value*
	Frequency, n (%)	42 (97.7)	5 (14.7)	< 0.001
'Typical' domain	Urgency, n (%)	37 (86.0)	6 (17.6)	<0.001
	Painful urination (dysuria), n (%)	38 (88.4)	3 (8.8)	<0.001
	Incomplete bladder emptying, n (%)	37 (86.0)	5 (14.7)	<0.001
	Suprapubic pain, n (%)	33 (76.7)	5 (14.7)	<0.001
	Visible blood in urine, n (%)	12 (27.9)	1 (2.9)	0.009
'Differential' domain	Flank pain, n (%)	25 (58.1)	7 (20.6)	0.002
	Vaginal discharge, n (%)	18 (41.9)	2 (5.9)	<0.001
	Urethral discharge, n (%)	16 (37.2)	1 (2.9)	<0.001
	Feeling fever, n (%)	15 (34.9)	1 (2.9)	0.002
'Quality of Life' (QoL) domain	General discomfort, n (%)	42 (97.7)	6 (17.6)	<0.001
	Everyday activities/work, n (%)	42 (97.7)	5 (14.7)	<0.001
	Social activities, n (%)	41 (95.3)	5 (14.7)	<0.001
B. Summary scores of ACSS domains		Patients (n = 43)	Controls (n = 34)	p-value'
'Typical' domain (medi	an, IQR)	10.0 (6.5–13.0)	0.0 (0.0–1.0)	<0.001
'Differential' domain (r	nedian, IQR)	2.0 (0.0–4.0)	0.0 (0.0–0.8)	<0.001
'QoL' domain (median, IQR)		5.0 (4.0–7.0)	0.0 (0.0–0.0)	<0.001
'Typical' + 'QoL' domain (median, IQR)		16.0 (12.5–19.0)	0.0 (0.0-2.8)	< 0.001
C. Number and summ	ary score of typical symptoms according to age: n patients (n	controls) >50 years: 17 (9); <50 year	rs: 26 (25)	
Number of typical symptoms		>50 years	<50 years	p-value*
Controls (median, IQR)		0.0 (0.0–0.0)	0.0 (0.0–1.0)	0.605
Patients (median, IQR)		5.0 (3.0–5.0)	5.0 (5.0–5.0)	0.188
Summary score of typ	ical symptoms	>50 years	<50 years	p-value'
Controls (median, IQR))	0.0 (0.0–0.0)	0.0 (0.0–1.0)	0.672
Patients (median, IQR)		10.0 (9.0–12.0)	11.0 (6.2–13.8)	0.517

Table 2. Comparison between patients and controls concerning the Acute Cystitis Symptom Score (ACSS) features. A. ACSS typical and differential symptoms and quality of life (n, %), B. summary scores of different ACSS domains (median, IQR), and C. age versus summary scores of 'Typical' domain (median, IQR)

*two-sided Wilcoxon-Mann-Whitney test

n - number of patients; ACSS - Acute Cystitis Symptom Score; IQR - interquartile range; QoL - quality of life

independent variables was performed depending on the nature of the variable: a two-sided independent sample t-test with the Welch correction in cases of inequality of variances was used for continuous variables, the chi-square test for categorical variables, and the Wilcoxon-Mann-Whitney test for interval variables [16, 17, 18]. The statistical significance for all measures was set at the P-value of 0.05.

R-Studio with the R version 4.1.0 (2021-05-08) software with built-in and additional packages was used for the statistical analysis and graphical representation of the study results [19–23].

Ethical considerations

This non-interventional study was performed in accordance with good clinical practice (GCP) as defined in the International Council for Harmonization (ICH), and in keeping with the regulations of the Declaration of Helsinki and applicable European regulations and standard operating procedures (SOPs) for clinical investigation and documentation, and national and local laws and regulations. Before including any female subjects in the study, ethical approval of the protocol was received for the study in Poland by the Bioethical Commission of the Medical University of Silesia in Katowice, Poland, KNW/0022/KB/168/19 dated 12.06.2019. Women who were willing to participate signed a consent form, and a three-digit code was assigned to them that was used for the analysis of data.

RESULTS

In Poland the additional cognitive assessment was performed in 8 urological centres including a total of 60 female subjects with mean (SD) and median (range) ages of 47.5 (18.0) and 44.5 (21–88) years, respectively, with different educational levels: grade school (n = 8), high school (n = 25), college (n = 22), and postgraduate education (n = 5).

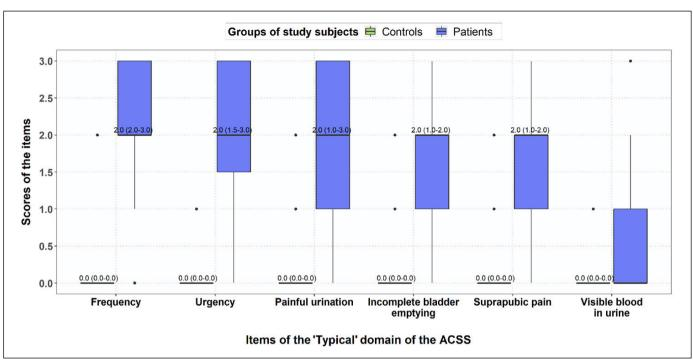


Figure 1. Boxplots with typical symptom scores (median, IQR) for patients with acute cystitis (n = 43) and controls (n = 34) at baseline visit.

ACSS - Acute Cystitis Symptom Score; IQR - interquartile range

After all comments were discussed within the scientific committee, the final study version of the Polish ACSS parts A and B could be established [24].

Nine urological centres participated in a clinical study using the final study version of the Polish ACSS. A total of 43 female patients diagnosed by their physicians with AC and 34 controls were included in the study. Table 1 shows the demographics of the patients and controls. The median age of the controls (35.0) was 11 years lower than that of the patients (46.0), and the patients more often reported recurrent UTIs than the controls. Otherwise, there were no statistically significant differences (p < 0.5) concerning sexual activity, employment status, level of education, risk of recurrence measured by the LUTIRE nomogram [25], complicated UTI measured by the ORENUC system [26], and additional conditions according to the ACSS questionnaire, between patients and controls.

The median score for all 5 typical symptoms in the patients (2, moderate) was significantly higher than in the controls (0, not present). Only 12 (27.9%) patients and one (2.9%) control claimed visible blood in the urine (Figure 1, Table 2A). The summary scores of the ACSS domains ('Typical', 'Differential', 'Quality of Life' (QoL), and cumulative 'Typical & QoL') of the patients were also significantly higher than in the controls (Figure 2, Table 2B).

Domain	Cronbach's alpha mean (95% CI)	Split-half reliability mean (95% CI)
'Typical' domain	0.90 (0.87; 0.93)	0.91 (0.86; 0.91)
'Differential' domain	0.62 (0.48; 0.75)	0.57 (0.55; 0.71)
'QoL' domain	0.95 (0.94; 0.97)	0.85 (0.85; 0.86)
Cumulative 'Typical' & 'QoL' domains	0.94 (0.92; 0.96)	0.94 (0.90; 0.96)
Entire ACSS, excluding 'Additionals'	0.93 (0.90; 0.95)	0.93 (0.86; 0.96)

Table 3. Coefficients of reliability of the Acute Cystitis Symp-

tom Score (ACSS) domains (mean; 95% CI)

ACSS – Acute Cystitis Symptom Score: QoL – Quality of Life: CI – confidence intervals

If the patients and controls were split according to age (>50 and <50 years of age), there was no indication that the number or severity of symptoms differed according to age in the group of patients or in the controls (Table 2C).

Cronbach's alpha of the entire ACSS (excluding 'Additionals') was 0.93 and the split-half reliability was 0.93, and for the 'Typical' domain they were 0.90 and 0.91, respectively (Table 3). The ROC analysis shows the best balance between sensitivity and specificity and the highest area under the curve (AUC) for the 'Typical' domain and the cumulative 'Typical & QoL' domain as compared to the individual typical symptoms or the 'QoL' domain (Figure 3).

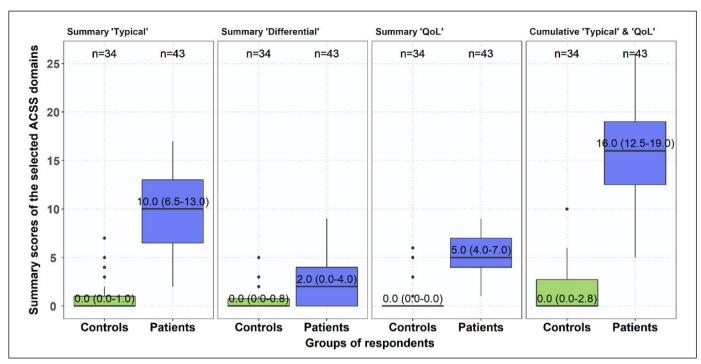


Figure 2. Boxplots with the Acute Cystitis Symptom Score domains (median, IQR) for patients with acute cystitis (n = 43) and controls (n = 34) at baseline visit.

IQR – interquartile range

Table 4 shows the diagnostic value of the Polish ACSS for acute uncomplicated cystitis in women at different cut-off levels of the summary score for the 'Typical' domain. At a cut-off of 6 and higher a median specificity of 97% was achieved, which was as high as at a cut-off of 7 and higher, but higher than at a cut-off of 5 and higher. However, the sensitivity at a cut-off of 6 and higher was only 79%, but this was similar to [27] or somewhat lower than other ACSS versions [10, 28].

In 42 of the 43 patients there was a follow-up (visit 2) between Day 6 and Day 13. In all ACSS domains a significant (p < 0.05) reduction of summary scores could be observed (Figure 4). There was also a significant (p < 0.05) correlation at the follow-up visit between the assessment in the 'Dynamics' domain and the summary scores of most of individual symptoms/discomfort and domains except for 'visible blood in urine' and for 3 of the 'differential' symptoms (vaginal and urethral discharge, and fever), as expected (Figure 5 and Table 5).

Using part B of the ACSS as a patient-reported outcome measure, the treatment could be rated as successful according to different thresholds [29]. Of the 42 patients who filled in part B of the ACSS at the follow-up visit, 33 (78.6%) rated the therapeutic outcome as successful according to the 'Dynamics' domain (all or most symptoms disappeared).

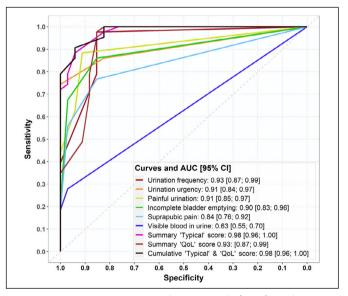


Figure 3. Receiver Operating Characteristic (ROC) analysis on each of the typical symptoms, of typical symptoms domain (Typical), of quality of life domain (QoL), and the cumulative 'Typical & QoL' domain.

AUC – area under the curve; CI – confidence intervals

Using other thresholds (B-E) the treatment could be rated as successful in 73.8-78.6% of the patients (Table 6).

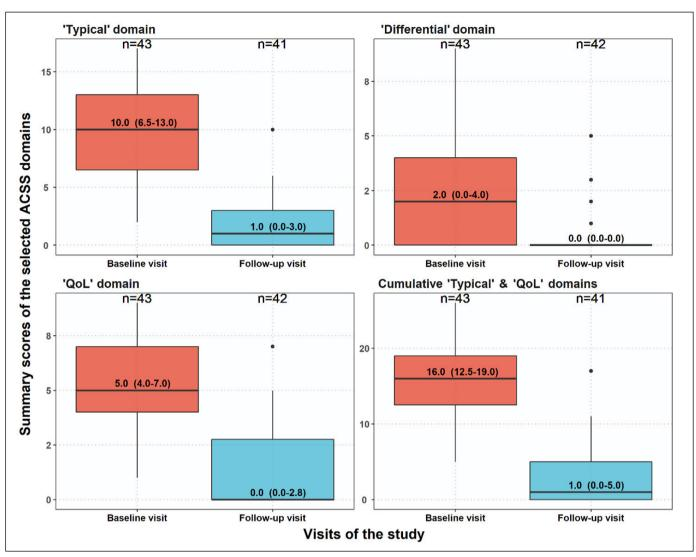


Figure 4. Boxplots of the Acute Cystitis Symptom Score domains (median, IQR) at baseline and follow-up visit for patients with acute cystis.

n – number of patients; IQR – interquartile range; QoL – quality of life

Table 4. Diagnostic value of the Polish Acute Cystitis Symptom Score for acute uncomplicated cystitis in women

Parameter	Sum TS ≥4 mean (95% CI)	Sum TS ≥5 mean (95% Cl)	Sum TS ≥6 mean (95% Cl)	Sum TS ≥7 mean (95% CI)
Sensitivity	0.95 (0.84; 0.99)	0.88 (0.75; 0.96)	0.79 (0.64; 0.90)	0.74 (0.59; 0.86)
Specificity	0.85 (0.69; 0.95)	0.94 (0.80; 0.99)	0.97 (0.85; 1.00)	0.97 (0.85; 1.00)
Diagnostic accuracy	0.91 (0.82; 0.96)	0.91 (0.82; 0.96)	0.87 (0.77; 0.94)	0.84 (0.74; 0.92)
Diagnostic odds ratio	119 (21.6; 656)	122 (22.1; 670)	125 (15.0; 1039)	96.0 (11.7; 787)
Youden index	0.81 (0.53; 0.94)	0.82 (0.55; 0.95)	0.76 (0.49; 0.90)	0.71 (0.44; 0.86)
Positive predictive value	0.89 (0.76; 0.96)	0.95 (0.83; 0.99)	0.97 (0.85; 1.00)	0.97 (0.84; 1.00)
Negative predictive value	0.94 (0.79; 0.99)	0.86 (0.71; 0.95)	0.79 (0.63; 0.90)	0.75 (0.60; 0.87)
Likelihood ratio of a positive test	6.48 (2.88; 14.6)	15.0 (3.90; 57.9)	26.9 (3.87; 187)	25.3 (3.64; 176)
Likelihood ratio of a negative test	0.05 (0.01; 0.21)	0.12 (0.05; 0.28)	0.22 (0.12; 0.39)	0.26 (0.16; 0.44)
Proportion of false positive result	0.15 (0.05; 0.31)	0.06 (0.01; 0.20)	0.03 (0.00; 0.15)	0.03 (0.00; 0.15)
Proportion of false negative result	0.05 (0.01; 0.16)	0.12 (0.04; 0.25)	0.21 (0.10; 0.36)	0.26 (0.14; 0.41)

n - number of patients; CI - confidence intervals

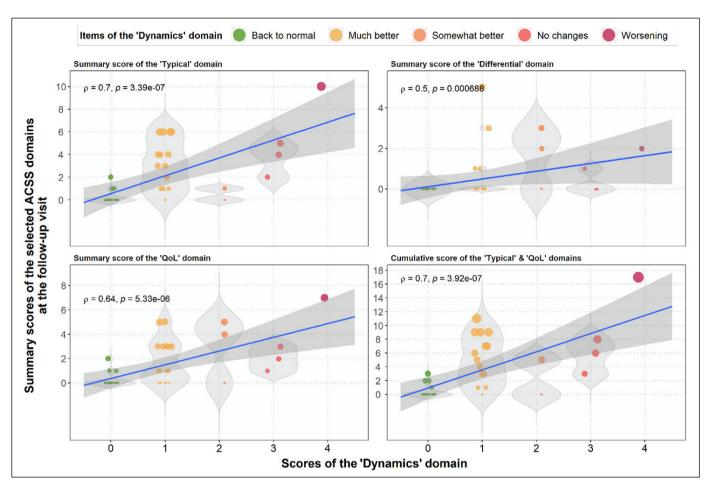


Figure 5. Summary scores of the selected the Acute Cystitis Symptom Score domains at the follow-up visit versus scores of the 'Dynamics' domain.

ACSS – Acute Cystitis Symptom Score; QoL – quality of life

DISCUSSION

The ACSS was developed as a self-reporting questionnaire for the clinical diagnosis of AC based on complaints. It combines graded assessment of the severity of symptoms and their effect on the quality of life. The ACSS consists of 2 parts: diagnostic (part A) and follow-up (part B) forms. Both parts include 4 identical domains: a) 6 items for 'typical' symptoms of AC, b) 4 items for differential diagnoses, c) 3 items for the quality of life, and d) 5 items for additional conditions. Part B contains in addition domain, called 'Dynamics', to monitor changes in the condition of the patient during follow-up.

There are already other questionnaires developed for patients with acute UTI [30–34] but, unlike the ACSS, none of these are validated for diagnostics, for differential diagnosis, or for assessing severity, quality of life, and treatment efficacy in these patients. Other questionnaires in urology include, for example, chronic prostatitis [35] and overactive bladder syndrome [36].

If questionnaires for patients are used in different countries and languages, it is important to follow international guidelines with forward and backward translations, as was performed here earlier by the Mapi Group [7]. In addition, it is important to use such a linguistically validated translation for a cognitive assessment procedure to get feedback from women of different ages and with educational backgrounds, to ensure that it is well understood by all such individuals.

The final diagnostic value, however, can only be determined if patients suspected of AC are compared with controls – either healthy female subjects or those with diseases other than UTIs. The results of this clinical validation showed the same good results as obtained with the ACSS versions that have already been validated in other languages [27, 28, 37, 38, 39] and in 2 international studies including 139 and 285 patients and 147 and 232 controls, **Table 5.** Strength of associations between the scoresof the 'Dynamics' domain and other item/domain scoresof the Acute Cystitis Symptom Score at the follow-up visit

Item/domain	Correlation coefficient*	p-value
Frequency	0.55	<0.001
Urgency	0.54	<0.001
Painful urination (dysuria)	0.42	0.006
Incomplete bladder emptying	0.52	<0.001
Suprapubic pain	0.37	0.016
Visible blood in urine	0.10	0.556
Summary score of 'Typical' domain	0.70	<0.001
Flank pain	0.47	0.002
Vaginal discharge	0.17	0.293
Urethral discharge	0.14	0.398
Feeling fever	0.10	0.556
Summary score of 'Differential' domain	0.47	0.002
General discomfort	0.60	<0.001
Impact on everyday activities	0.51	0.001
Impact on social activities	0.51	0.001
Summary score of 'QoL' domain	0.62	<0.001
Cumulative score of 'Typical' & 'QoL' domains	0.70	<0.001

*Spearman's rho

Table 6. Proportions of patients with the assessment of the treatment efficacy at follow-up (N = 42) according to different pre-defined thresholds

Successful treatment outcome	Success, n (%)	Non-success, n (%)
A) score of ACSS 'Dynamics' domain <1	35 (83.3%)	7 (16.7%)
B) summary score of typical domain ≤ 5 scores, no item > 1 and 'visible blood in urine' = 0	32 (76.2%)	10 (23.8%)
C) summary score of typical domain < 5 scores, no item > 1 and no item of QoL > 1 and 'visible blood in urine' = 0	31 (73.8%)	11 (26.2%)
D) summary score of 4 FDA symptoms \leq 4, no item > 1 and 'visible blood in urine' = 0	32 (76.2%)	10 (23.8%)
E) summary score of 3 EMA symptoms \leq 3, no item> 1 and 'visible blood in urine' = 0	33 (78.6%)	9 (21.4%)

n – number of patients; ACSS – Acute Cystitis Symptom Score; EMA – European Medicines Agency; FDA – Food and Drug Administration; QoL – Quality of Life

respectively [10, 40]. Again, the summary score of all typical symptoms showed the highest diagnostic value (AUC) as compared to any of the typical symptoms considered alone, whereas a threshold of 6 and higher showed the highest specificity (0.97) with reasonable high sensitivity (0.79). A similarly high diagnostic value (AUC) can be reached if the summary score of the typical symptoms is combined with the summary score of the 3 QoL categories. Therefore, either the scoring of the typical symptoms or the combination with the QoL categories should also be used as a patient-reported outcome measure [29]. Using such parameters clinical results could also be considered in the future for the main study aim comparing the clinical results in patient groups treated with different antibiotic or non-antibiotic modalities.

This non-interventional study has some limitations. Although all the investigators were asked to diagnose an episode of AC according to international and national guidelines, some patients were diagnosed with AC with very low severity of symptoms. A total of 5 patients had a summary score of 4 or lower in the 'Typical' domain, whereas in only one of these 5 patients at least the symptoms, frequency and urgency, were assessed as moderate with pyuria and positive bacteriuria with Escherichia coli justifying the diagnosis of AC. Unfortunately, for the remaining 4 patients the complete dataset is missing. Urinary culture was not performed in any of the 3 patients with a summary score of 5 in the 'Typical' domain, and only one of them had pyuria by dipstick. The relatively low summary scores of these 8 patients are the reason for the relatively low sensitivity for the diagnostic threshold using a summary score of 6 and higher in the 'Typical' domain. For clinical studies, however, the specificity is probably more important. Therefore, for the clinical diagnosis using the self-reporting Polish ACSS, a threshold using a summary score of 6 and higher in the 'Typical' domain should still be recommended, as has also been shown for the ACSS versions validated in other languages.

CONCLUSIONS

In the current clinical validation study the Polish version of the ACSS professionally translated from the original languages and cognitively assessed showed similar favourable diagnostic values as in the original and the other, already validated languages. It could therefore be used for clinical studies, in clinical practice, and for clinical self-diagnosis, especially in patients with recurrent UTIs. It is objective, fast, and cost-effective, and it may help to easily confirm the accurate diagnosis of AC. Such a validated questionnaire could also be used for patient-reported outcome assessment in patient groups treated with different antibiotic or non-antibiotic modalities.

CONFLICTS OF INTEREST

The authors have no competing financial interests relevant to this study to disclose. J.F.A, K.G.N., A.P., F.M.E.W. are copyright hold-

ers of the ACSS. K.G.N. is consultant of Adamed Pharma, Bionorica SE, BioMerieux, GlaxoSmithKline, OM Pharma, MIP/Rosen Pharma. JFA is consultant of Bionorica SE. F.M.E.W. declares personal fees and advisory board attendance and study participation from Achaogen, Astellas, AstraZeneca, Bionorica, MSD, Janssen, GSK, Klosterfrau Health Group, OM Pharma/Vifor Pharma, Pfizer, Rosen-Pharma and Shionogi.

COPYRIGHT

The ACSS is copyrighted by the Certificate of Deposit of Intellectual Property in Fundamental Library of Academy of Sciences of the Republic of Uzbekistan, Tashkent (Registration number 2463; 26 August 2015) and the Certificate of the International Online Copyright Office, European Depository, Berlin, Germany (Nr. EU-01-000764; 21 October 2015). The rightsholders are Jakhongir Fatikhovich Alidjanov (Uzbekistan), Ozoda Takhirovna Alidjanova (Uzbekistan), Kurt Guenther Naber (Germany), Adrian Martin Erich Pilatz (Germany), and Florian Martin Erich Wagenlehner (Germany). The e-USQOLAT is copyrighted by the Authorship Certificate of the International Online Copyright Office, European Depository, Berlin, Germany (Nr. EC-01-001179; 18 May 2017) 19. Translations of the ACSS in other languages are available on the website: http://www.acss.world/downloads.html.

ACKNOWLEDGEMENT

The forward and backward translations from the original Russian to Polish language were performed by Mapi SAS, 27 Rue de la Villette, 69003 Lyon, France. The authors thank the clinical trail organization Clinical Consulting, ul. Dzwonkowa 104, 43-100 Tychy, Poland, for organization support of the study performance in Poland. The authors also thank Piotr Witkowski, Medical Translater, Poland, and Boris and Euvgenia Yugai, Krakow, Poland, for contributing to the Scientific Committee. The study was funded by BIONORICA SE, the phytoneering company, Kerschensteinerstr. 11-15, 92318 Neumarkt i.d. Opf., Germany.

AUTHORS' CONTRIBUTION

J.F.A., K.G.N., A.P., and F.M.E.W. participated in the development of the study plan and design. The following coauthors contributed to the cognitive assessment (CA) and clinical validation (CV) of the Polish ACSS by including the female subjects into the study: T.B. (CA,CV), M.C. (CA,CV), W.G. (CA), J.K. (CA,CV), W.K. (CV), P.M. (CV), P.N. (CA,CV), M.P. (CA,CV), S.P. (CV), M.S. (CA,CV), M.Z. (CV). J.F.A. processed the study data and performed the statistical analysis. K.G.N. wrote the first draft of the manuscript and J.F.A., A.P., and F.M.E.W. contributed to the manuscript revision. All authors have read and agreed to the final version of the manuscript.

References

- Foxman B. The epidemiology of urinary tract infection. Nat Rev Urol. 2010; 7: 653-660.
- Bonkat G, Pickard R, Bartoletti R, et al. EAU Guidelines on Urological Infections. EAU Guidelines. European Association of Urology; 2022.
- Kranz J, Schmidt S, Lebert C, et al. The 2017 Update of the German Clinical Guideline on Epidemiology, Diagnostics, Therapy, Prevention, and Management of Uncomplicated Urinary Tract Infections in Adult Patients: Part 1. Urol Int. 2018; 100: 263-270.
- Gágyor I, Bleidorn J, Kochen MM, Schmiemann G, Wegscheider K, Hummers-Pradier E. Ibuprofen versus fosfomycin for uncomplicated urinary tract infection in women: randomised controlled trial. BMJ. 2015; 351: h6544.
- Kronenberg A, Bütikofer L, Odutayo A, et al. Symptomatic treatment of uncomplicated lower urinary tract infections in the ambulatory setting: randomised, double blind trial. BMJ. 2017; 359:j4784.
- Vik I, Bollestad M, Grude N, et al. Ibuprofen versus pivmecillinam for uncomplicated urinary tract

infection in women-A double-blind, randomized non-inferiority trial. PLoS Med. 2018; 15: e1002569.

- Wagenlehner FM, Abramov-Sommariva D, Höller M, Steindl H, Naber KG. Non-antibiotic herbal therapy (BNO 1045) versus antibiotic therapy (fosfomycin trometamol) for the treatment of acute lower uncomplicated urinary tract infections in women: a double-blind, parallel-group, randomized, multicentre, non-inferiority phase III trial. Urol Int. 2018; 101: 327-336.
- Bleidorn J, Hummers-Pradier E, Schmiemann G, Wiese B, Gágyor I. Recurrent UTI and complications after symptomatic versus antibiotic treatment: follow-up of a randomised controlled trial. Ger Med Sci 2016; 14: Doc01.
- Alidjanov JF, Abdufattaev UA, Makhmudov AT, et al. Development and clinical testing of the Russian version of Acute Cystitis Symptom Score – ACSS (Article in Russian). Urologiia. 2014; 6: 14-22.
- Alidjanov JF, Abdufattaev UA, Makhsudov SA, Pilatz A, Akilov FA, Naber KG, Wagenlehner FM. New self-reporting questionnaire

to assess urinary tract infections and differential diagnosis: acute cystitis symptom score. Urol Int. 2014; 92: 230-236.

- Alidjanov JF, Abdufattaev UA, Makhsudov SA, et al. The Acute Cystitis Symptom Score for Patient-Reported Outcome Assessment. Urol Int. 2016; 97: 402-409.
- Acquadro C, Jambon B, Ellis D, Marquis P. Language and translation issues. In: Spilker B, editor. Quality of life and pharmacoeconomics in clinical trials, Philadelphia: Lippincott-Raven; 1996 pp. 575-86.
- Acquadro C, Conway K, Giroudet C, Mear I. Linguistic Validation Manual for Health Outcomes Assessments. Second Edition. MAPI Institute, Lyon, France, January 2012.
- Cronbach LJ. Coefficient alpha and the internal structure of tests. Psychometrika. 1951; 16: 297-334.
- Shapiro SS, Wilk MB. An analysis of variance test for normality (complete samples). Biometrika. 1965; 52: 591-611.
- 16. Student. The probable error of a mean. Biometrika. 1908; 6: 1-25.

- 17. Pearson KX. On the criterion that a given system of deviations from the probable in the case of a correlated system of variables is such that it can be reasonably supposed to have arisen from random sampling. The London, Edinburgh, and Dublin Philosophical Magazine and Journal of Science. 1900; 50: 157-175.
- Wilcoxon F. Individual Comparisons by Ranking Methods. Biometrics Bulletin. 1945; 1: 80-83.
- R Core Team R. A Language and Environment for Statistical Computing. Vienna, Austria. 2017
- Revelle W. psych: Procedures for Psychological, Psychometric, and Personality Research. Evanston, Illinois, 2020.
- Robin X, Turck N, Hainard A, et al. pROC: an open-source package for R and S+ to analyze and compare ROC curves. BMC Bioinformatics. 2011; 12: 77.
- 22. Wickham H. ggplot2: Elegant Graphics for Data Analysis. Springer-Verlag New York, 2016.
- 23. Wickham H. tidyverse: Easily Install and Load the 'Tidyverse'. 2017.
- 24. Alidjanov JF, Alidjanova OT, Naber KG, Pilatz AME, Wagenlehner FME. Final study version of the Polish Acute Cystitis Symptom Score (ACSS) questionaire, part A and part B. Website: http://www.acss.world/downloads.html (accessed March 21, 2023)
- 25. Cai T, Mazzoli S, Migno S, et al. Development and validation of a nomogram predicting recurrence risk in women with symptomatic urinary tract infection. Int J Urol. 2014; 21: 929-934.
- 26. Smelov V, Naber K, Bjerklund Johansen TE. Improved classification of urinary tract

infection: future considerations. Eur Urol Suppl. 2016; 15: 71-81.

- Stamatiou K, Samara E, Alidjanov JF, Pilatz AME, Naber KG, Wagenlehner FME. Clinical Validation of the Greek Version of the Acute Cystitis Symptom Score (ACSS). Part II. Antibiotics (Basel). 2021; 10: 1253.
- 28. Di Vico T, Morganti R, Cai T, et al. Acute Cystitis Symptom Score (ACSS): Clinical validation of the Italian version. Antibiotics (Basel). 2020; 9: 104.
- Alidjanov JF, Naber KG, Pilatz A, et al. Additional assessment of Acute Cystitis Symptom Score questionnaire for patientreported outcome measure in female patients with acute uncomplicated cystitis: part II. World J Urol. 2020; 38: 1977-1988.
- Barry HC, Ebell MH, Hickner J. Evaluation of suspected urinary tract infection in ambulatory women: a cost-utility analysis of officebased strategies. J Fam Pract. 1997; 44: 49-60.
- 31. Clayson D, Wild D, Doll H, Keating K, Gondek K. Validation of a patientadministered questionnaire to measure the severity and bothersomeness of lower urinary tract symptoms in uncomplicated urinary tract infection (UTI): the UTI Symptom Assessment questionnaire. BJU Int. 2005; 96: 350-359.
- Colgan R, Keating K, Dougouih M. Survey of symptom burden in women with uncomplicated urinary tract infections. Clinical Drug Investig. 2004; 24: 55-60.
- 33. Holm A, Cordoba G, Siersma V, Brodersen J. Development and validation of a condition specific diary to measure severity, bothersomeness and impact on daily activities for patients with acute urinary tract infection in primary care. Health Qual Life Outcomes. 2017; 15: 57.

- 34. Wild DJ, Clayson DJ, Keating K, Gondek K. Validation of a patient-administered questionnaire to measure the activity impairment experienced by women with uncomplicated urinary tract infection: the Activity Impairment Assessment (AIA). Health Qual Life Outcomes. 2005; 3: 42.
- 35. Litwin MS, McNaughton-Collins M, Fowler FJ Jr, et al. The National Institutes of Health chronic prostatitis symptom index: development and validation of a new outcome measure. Chronic Prostatitis Collaborative Research Network. J Urol. 1999; 162: 369-375.
- 36. Angulo JC, Calderín M, Fernández Y, et al. Prevalence and characterization of overactive bladder detected in a population in Madrid with selfadministered OAB-V3 questionnaire in Primary Care Aten Primaria 2018; 50: 79-87.
- Alidjanov JF, Lima HA, Pilatz A, et al. Preliminary Clinical Validation of the UK English Language Version of the Acute Cystitis Symptom Score in UK Englishspeaking female population of Newcastle, Great Britain. JOJ uro & nephron. 2017; 1: OJUN.MS.ID.555561.
- Alidjanov JF, Naber KG, Pilatz A, Wagenlehner FM. Validation of the American English Acute Cystitis Symptom Score. Antibiotics (Basel). 2020; 9: 929.
- 39. Magyar M, Alidjanov J, Pilatz A, et al. The role of Acute Cystitis Symptom Score questionnaire for research and antimicrobial stewardship. Validation of the Hungarian version. Cent European J Urol. 2018; 71: 134-141.
- 40. Alidjanov JF, Naber KG, Pilatz A, et al. Evaluation of the draft guidelines proposed by EMA and FDA for the clinical diagnosis of acute uncomplicated cystitis in women. World J Urol. 2020; 38: 63-72. ■