

OPEN ACCESS

Edited by:

Michael Heinrich, University College London, United Kingdom

Reviewed by:

Manzoor Ullah, University of Science and Technology, Pakistan Saravanan Vivekanandarajah, KnowledgeLink Group Inc., United States Chellappandian Muthiah, V. O. Chidambaram College, India Adeyemi Oladapo Aremu, North-West University, South Africa Şükran Kültür, Istanbul University, Turkey Christian R. Vogl, University of Natural Resources and Life Sciences Vienna, Austria

*Correspondence:

Suman Kalyan Mandal skmandal.vb@gmail.com Chowdhury Habibur Rahaman habibur_cr@visva-bharati.ac.in

Specialty section:

This article was submitted to Ethnopharmacology, a section of the journal Frontiers in Pharmacology

Received: 24 January 2022 Accepted: 02 March 2022 Published: 29 April 2022

Citation:

Mandal SK and Rahaman CH (2022) Inventorization and Consensus Analysis of Ethnoveterinary Medicinal Knowledge Among the Local People in Eastern India: Perception, Cultural Significance, and Resilience. Front. Pharmacol. 13:861577. doi: 10.3389/fphar.2022.861577

Inventorization and Consensus Analysis of Ethnoveterinary Medicinal Knowledge Among the Local People in Eastern India: Perception, Cultural Significance, and Resilience

Suman Kalyan Mandal* and Chowdhury Habibur Rahaman*

Ethnopharmacology Laboratory, Department of Botany (DST-FIST and UGC-DRS SAP-II), Visva-Bharati University, Santiniketan, India

Livestock is the main backbone of the rural economy of an agriculture-based country like India. To mitigate the economic loss due to livestock's poor performance and illness, folk phytotherapy for livestock healthcare is still actively practiced in India. Literature survey revealed that the laterite region of eastern India, characterized by its cultural, ethnic, and biological diversities, as well as topographical uniqueness, lacks comprehensive information on ethnoveterinary medicinal knowledge. The objective of the present study includes documentation of traditional knowledge of ethnoveterinary medicine (EVM) from the northern laterite region in eastern India. Ethnoveterinary medicinal data were collected using a semi-structured questionnaire, free listing, and focus group discussions. The factor for informants' consensus (Fic), fidelity level (FL), and cultural value (CV) index have been employed for quantitative analyses. Jaccard index (JI) was used to check the knowledge similarity. Altogether, 1,234 citations were made by 132 participants. In total, 232 recorded ethnomedicinal species are used for preparing 306 remedies to treat 79 health disorders of livestock. Recorded species are distributed in 92 families, and Fabaceae is identified as the most medicinally diversified. Uses of 24 angiospermic taxa, one pteridophyte, and two fungal species were exclusively new to the existing inventory of Indian traditional ethnoveterinary medicine. In 20 disease categories, the informant consensus (Fic) value ranges from 0.4 to 0.83. According to the FL value and use-mention factor, 23 EVM plants have been identified as the most important species in the respective disease categories. Value of CV index highlighted nine species as culturally most significant (CV \geq 0.0025 and frequency of citation \geq 20) in the laterite region of eastern India. A large extent of recorded data are quite worthy for the Indian folk veterinary medicinal repository. A handful of new data reported here and statistically justified culturally most significant species will provide the golden opportunity for bioprospecting research.

Keywords: ethnoveterinary medicine, livestock disease, quantitative ethnobotany, cultural value, Eastern India

Ethnoveterinary Medicine of Eastern India

1 INTRODUCTION

From the beginning of human civilization, the need for animal domestication was realized by the ancient people in every step of their shifted livelihood from hunting to farming. Over the past 11,000 years, varieties of animals have been domesticated by humans for food, secondary products, labor, and companionship (Ahmad et al., 2020; Cucchi and Arbuckle, 2021). Simultaneous developments of traditional healthcare management systems for domesticated animals have been shaped according to the continuous evolution of knowledge, culture, and local biodiversity. Traditional knowledge associated with the healthcare management of livestock is the basis of ethnoveterinary medicine (EVM). It includes people's understanding, expertise, approach, way of application, and faith. Documentation of this age-old non-codified traditional knowledge for its larger prospects and academic interest has revolved around the wheel of research in ethnobotany that deals with the multidisciplinary approach of people-plant interactions (Gomez-Beloz, 2002). In the last three decades, many scientific articles on ethnoveterinary medicine have been published from different parts of the world (Yineger et al., 2007; Shen et al., 2010; Zia-ud-Din et al., 2010; Aziz et al., 2018; Erarslan and Kültür, 2019; Chakale et al., 2021), indicating the growing interest of the researchers in this field of ethnomedicine.

In India, the tradition of livestock rearing is prehistoric and sacrosanct. To date, livestock plays a vital role in shaping the rural economy by providing livelihood to two-thirds of rural communities, mainly the landless daily laborers, marginal and small-scale farmers, and women (Mutua et al., 2020).

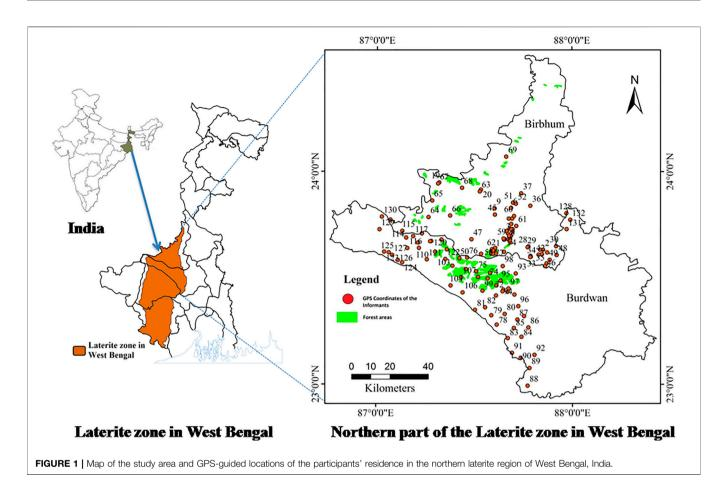
Societal acceptance, emotional attachment, and economic benefit of the domesticated animals lav the foundation of livestock healthcare management in India long before the Vedic age (Somvanshi, 2006). From the very beginning, local biodiversity contributes immensely to India's folk veterinary medicinal practices. Preparation of databases on ethnoveterinary medicinal knowledge and documentation of related medicinal plants in India are getting priority for its better scientific exploitation, resulting in a vast repository of research and review articles, thesis, and books on this subject (Jain, 1999; Pande et al., 2007; Dey and De, 2010; Galav et al., 2013; Bharali et al., 2015; Khandelwal, 2017). For ethnoveterinary data collection, focuses have been made on a particular ethnic group (Gaur et al., 2010; Kumar et al., 2012; Rajkumari et al., 2014), specific geographical area (Bharati and Sharma, 2010; Lakshminarayana and Rao, 2013; Manoranjotham and Kamaraj, 2016), particular animal group (Das, 2011; Sharma et al., 2012; Shrivastava et al., 2012; Jayakumar et al., 2017), and specific disease or ailment conditions (Mishra, 2013; Chouhan and Ray, 2015).

In West Bengal, a state of eastern India, scientific documentation of medicinal plants and related traditional knowledge has primarily been focused on ethnomedicine of human importance (Rahaman and Saha, 2011; Mondal and Rahaman, 2012; Banerjee et al., 2013; Das and Rahaman, 2014; Chaudhury et al., 2017). Phytotherapeutic knowledge of veterinary importance, traditional practitioners of veterinary medicine, and their role in primary healthcare for veterinary diseases and ailments have been overlooked initially. The documentation of ethnoveterinary medicines in West Bengal started much later, resulting in sporadic and scanty knowledge documentation (Pal, 1980; Mandal and Chauhan, 2000; Ghosh, 2003; Bandyopadhyay and Mukherjee, 2005; Mandal and Rahaman, 2014; Saha et al., 2014). Specifically, few reports on ethnoveterinary medicine have been published from districts such as Bankura, Midnapore, Purulia, Birbhum, and Burdwan, which comprise the laterite region of West Bengal (Mukherjee and Namahata, 1988; Rahaman et al., 2009; Dey and De, 2010; Mandal and Rahaman, 2016). A perusal of literature indicates a potential lack of ethnoveterinary medicinal information in this area.

In the laterite region of West Bengal, a large section of the local people mostly depends on mixed crop cultivation and livestock rearing. In this socio-economic spectrum, livestock plays a definite role in balancing the core economy of this area. Livestock keepers are concerned about the healthcare of their mute animals and mobilize themselves for innovating their ways of keeping these animals healthy.

Government-supported livestock healthcare facilities are provided in the livestock sector but remain inadequate in substantial numbers of field veterinarians, supporting staff, and health centers (NAVS, 2014). This healthcare system mostly focuses on artificial insemination of cattle, vaccination against infectious diseases, their control, and investigation programs (Ahuja et al., 2008). So, in most cases, state government-supported livestock healthcare facilities meagerly fulfill the needs of livestock owners in this region. For alleviating common health issues, folk therapies for treating animals have become obligatory and are actively practiced to date. However, ethnoveterinary medicines (EVM) have limitations in rapidly controlling epidemic infectious diseases and acute life-threatening bacterial infections. Like other folk therapeutic systems, traditional veterinary medicinal knowledge is also persisting as a non-codified system transmitted orally from generation to generation in the laterite region of West Bengal. However, the modernization of the traditional societies with rapid socio-economic, environmental, and technological changes can inevitably cause erosion of this knowledge. This ancient therapeutic knowledge remains mostly unexplored, which needs a thorough scientific study before being lost forever.

In order to add more objectivity to the ethnobiological research, the application of statistical indices for quantifying ethnobotanical data is gradually increased among ethnobotanists worldwide (Andrade-Cetto and Heinrich, 2011; Medeiros et al., 2011). Scientists now prefer ethnobotanical information measured by suitable statistical indices for bioprospecting of natural products as the ethno-guided information or leads provide more success rate than the taxonomy-guided and randomly selected leads (Rahaman, 2017). There are a few research articles on ethnoveterinary medicine published from India, where data have been analyzed using some popular statistical indices such as factor for informants' consensus (Fic), use value (UV), relative frequency of citation (RFC), and fidelity level (FL) (Kumar et al., 2012; Kumar and Bharati, 2013; Yabesh et al., 2014;



Mandal and Rahaman, 2016; Prakash et al., 2021). The formulas of FL, UV, and RFC are mainly based on its use reports and are simple percentage calculations. Nevertheless, how far are these indices relevant to effectively quantify the usefulness of a plant for a specific purpose? Rather they can be considered "statistically insufficient" to assess the true reflection of the cultural importance of a species (Leonti, 2022). In order to evaluate the actual degree of cultural acceptance of a species and its importance as a whole, a much-dedicated quantitative index based on cultural consensus should be included.

In this context, the present work has been opted for the following goals:

- To document the existing vast ethnoveterinary medicinal knowledge from the northern laterite zone in West Bengal,
- To explore the perception and depth of the knowledge among the local people of this area,
- To quantify the ethnobotanical data using suitable statistical indices.

2 MATERIALS AND METHODS

2.1 Study Area

The state of West Bengal is located in the far most eastern part of India ($22^{\circ} 59' 12.325''$ N and $87^{\circ} 51' 17.914''$ E). The laterite zone

of West Bengal is characterized by its cultural, ethnic, and biological diversities and topographical uniqueness. It is the extended part of the eastern fringes of the Chota Nagpur plateau, which includes the western and central parts of Bankura district; western parts of Medinipur and Burdwan districts; and western, south-central, and northern parts of Birbhum district (Das, 2014). Laterite region is spanning across the latitude 22°00' to 24°30' N and longitude 86°45' to 87°50' E, and the altitude varies between 115 and 45 m. It covers an area of approximately 7,700 km², representing 22.3% of the total geographical area of the state (Hunday and Banerjee, 1967). Soil type is red and lateritic. The climate is "dry sub-humid mega thermal." The dry deciduous forests in this region represent nearly 15.2% of the total state geographical area. According to the Census of 2011, the percentage of Scheduled Tribes in this zone is 11.85%, and Scheduled cast is 26% (Census of India, 2011).

The study area of the present work is restricted to the northern part of the laterite zone of West Bengal, which includes mainly the western part of Burdwan district and western, south-central, and northern parts of Birbhum district. This part of the laterite region covers an area of approximately 2,290 km², which represents 29.74% of the total laterite cover of West Bengal. Altogether, 21 blocks have been selected for the present study, 11 from Burdwan district and 10 from Birbhum district, which fall within the northern laterite region of West Bengal (Figure 1).



Block is one of many small divisions of a district representing a compact area consisting of several villages.

2.2 Data Collection

Systematic field surveys were conducted in 21 blocks of the Birbhum and Burdwan districts in different seasons of a year from 2011 to 2018. A total of 132 participants were interviewed with the help of a semi-structured questionnaire, free listing, and focus group discussion after clearly presenting the purpose of the study and its outcome before the participants as per the stipulations of Nagoya Protocol 2014. Prior informed consent (PIC) was taken from each informant verbally before collecting the data on herbal knowledge. For the collection of data, during the field survey here, an attempt has been made to follow the best field practice as critically described earlier (Heinrich and Verpoorte, 2014; Heinrich et al., 2018; Weckerle et al., 2018), as per the code of ethics mentioned by the International Society of Ethnobiology (2006). Various visual stimuli were employed for plant identification and related data collection from the aged, and individuals with restricted movement, and female participants. For this, the fresh and/or dried plants and their parts, herbarium specimens, and photographs of the plants were exhibited to the participants to identify those plants and collection of associated ethnobotanical information (Figure 2). The authenticity of the information has always been confirmed by cross-checking other participants of the same and the other localities with the same set of questions and visual clues (Martin, 1995; Vogl et al., 2004; Thomas et al., 2007).

Information on the local name of the plants, their parts use, collection, preservation, mode of preparation of remedy, its administration, and dosages were recorded in detail. The geographic location of the participants' permanent residence was noted in the form of global positioning system (GPS) coordinates. Their photographs and socio-demographic information were also recorded.

2.3 Collection of Plant Specimen and Preparation of Herbarium

Plants having ethnoveterinary medicinal uses were collected following the guideline set by the National Medicinal Plants Board, India (NMPB, 2015). Herbarium specimens have been prepared with the collected plant samples having specific field numbers following the techniques suggested by Jain and Rao (1977). For future reference, all the herbarium specimens have been kept in the departmental Herbarium (Visva-Bharati Herbarium, Department of Botany, Visva-Bharati, Santiniketan, India).

2.4 Identification of the Plant Specimen

The collected angiosperms were identified with the help of different Floras of West Bengal and its adjoining states (Guha Bakshi, 1984; Sanyal, 1994.; Saxena and Brahmam, 1994-1996; BSI, 1997; Paul et al., 2015; Ranjan et al., 2016). The following literature has been consulted to identify the collected species of fungi (Purkayastha and Chandra, 1985; Singer, 1986; Bilgrami et al., 1991) and species of pteridophytes (Dixit, 1984; Fraser-

Jenkins, 2008). Besides, herbarium specimens housed at Central National Herbarium (CAL), BSI, Howrah, India, have also been consulted.

Two specialists finally confirmed the identification of the collected plant species after critically examining the voucher specimens.

2.5 Nomenclature Update

The nomenclature of all the collected plant species has been updated following the standard websites such as World Flora Online¹, The Plant List², Tropicos³, and Germplasm Resources Information Network⁴.

2.6 Data Analysis

2.6.1 Qualitative Analysis of Ethnobotanical Data

Recorded information on the local name of the plant, updated scientific name, family, voucher specimen number, parts used, collection source, mode of preparation of the remedies, and administration with dosages were tabulated systematically.

2.6.2 Quantitative Analysis of Ethnobotanical Data

The following indices are included in this study.

2.6.2.1 Factor for Informants' Consensus

One of the most widely used indices is the factor for informants' consensus (Fic), proposed by Heinrich et al. (1998) based on the equation of Informant Agreement Ratio introduced by Trotter and Logan (1986).

For Fic analysis, it is necessary to classify health conditions/ illnesses into broad disease categories. The formula of the Fic is

$$Fic = \frac{Nur - Nt}{Nur - 1},$$

where Nur refers to the number of use-reports for a particular use category/disease category and Nt refers to the number of taxa used for a particular use category/disease category by all participants.

2.6.2.2 Fidelity Level

In order to measure the reliability of the information provided by the participants, the fidelity level (FL) index is used. The value of FL is calculated following the formula:

$$FL(\%) = \frac{Np}{N} \times 100,$$

 N_P is the number of respondents that claim the use of a plant species to treat a particular disease, and N is the number of respondents that use the plant as a medicine to treat any given disease (Friedman et al., 1986).

A high FL value (100%) is obtained for a plant when all the participants refer to it for the same purposes.

2.6.2.3 Cultural Value Index

The index is employed to understand the overall importance of a plant species in a particular culture (Reyes-García et al., 2006), and it is determined by the following formula:

$$CV = \left[NUs/NC \right] \times \left[FCs/N \right] \times \left[\sum_{u=u1}^{uNC} \sum_{i=i1}^{iN} URui_N \right],$$

where *s* indicates the ethno-species for determining cultural value. The value of the first factor of the index is obtained by dividing the total number of uses reported for the ethno-species *s* (NUs) by the total number of use categories considered in the study (NC). The second factor of this index does mean the relative frequency of citation (RFC), and it is obtained by dividing the frequency of citation of that particular species (FCs) by the total number of participants interviewed (N). Here, the third factor indicates the cultural importance (CI) of the species *s* and is calculated based on the sum of all the use reports (UR) for that particular species. Finally, the CV value is obtained by multiplying the values of these three factors.

2.6.2.4 Preference Ranking Exercise

Preference ranking exercise is carried out among the selective key participants to find preferable species out of all the plant species cited by the participants for a specific purpose (Martin, 1995). It is based on a scoring system where points ranging from 0 to 10 are given by each of the selective key participants according to their preference. The highest scoring point (i.e., 10) is given to the most preferred species, but the lowest point is 0, which is assigned to the least preferred species. Based on the total score, all the species are then ranked.

2.6.2.5 Jaccard Index

The similarity of knowledge among the participants is assessed with the help of the Jaccard index (JI) using the following formula:

$$JI = \frac{c \times 100}{(a + b) - c}$$

where a and b are the number of plants known to the participants of areas A and B, respectively, and c is common to both A and B (Hamers, 1989).

2.6.2.6 Spearman Rank-Order Correlation

The Spearman rank-order correlation analysis is performed using R Studio 1.1.442 software to measure the strength and direction of correlation between the variables (Michelson and Schofield, 2002).

3 RESULTS

3.1 Socio-Demography of the Participants

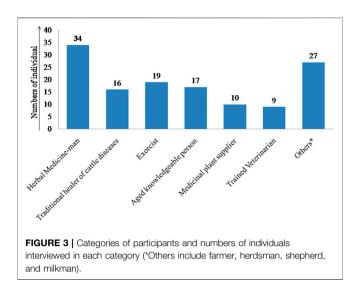
Altogether 132 participants were interviewed, of which 109 persons are male (82.58%) and the remaining 23 participants are female (17.42%). Participants' socio-demographic information is presented in **Supplementary Table S1**. All the participants belong to seven categories according to their social

¹http://www.worldfloraonline.org retrieved on 10.02.2022.

²http://www.theplantlist.org/retrieved on 05.01.2022.

³http://www.tropicos.org/retrieved on 26.08.2021.

⁴http://www.ars-grin.gov retrieved on 18.09.2021.



designations (**Figure 3**). GPS coordinates of the participants' residential location have been indicated in the study area map, which will help future researchers working in the related fields. Besides, it will strengthen the authenticity and intellectual property rights (IPR) of the knowledge providers.

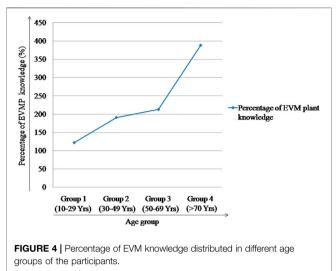
It was observed in the present investigation that, among all the knowledge transmission pathways, "vertical transmission" of knowledge is predominant as in most of the cases (56.06%), the traditional wisdom is conveyed from the parents to their descendants.

With the increase in age, the knowledge domain of the knowledge holder is gradually widened. Here, the knowledge about ethnoveterinary medicinal plants has been compared between the participants belonging to four different age groups employing the percentage of EVM plant knowledge possessed by them (**Figure 4**). The results show that the participants aged 70 years and above have extensive knowledge as they reported the highest numbers of EVM plants along with their names and uses.

Altogether five barriers or constraints have been identified that hamper the knowledge transfer among the participants in the area. The most vital barrier is the modernization of the traditional society, which makes the younger generation less interested in their age-old folk therapeutic practices. The second barrier is the unavailability of forest resources. The third one is the cultural and linguistic differences between two persons of different communities. The fourth one is faith in modern medicine. In many cases, the quick healing potentiality of modern medicine attracts local people, and they become accustomed to it. The last constraint here in knowledge transmission is the "secret medicine," which is kept secret by the knowledge holder. Before his death, the knowledge is carried forward to a reliable family member only.

3.2 Ethnoveterinary Medicinal Plants 3.2.1 Taxonomical Information

A total of 232 EVMPs have been recorded from the northern laterite part of West Bengal (**Supplementary Table S2**). All these



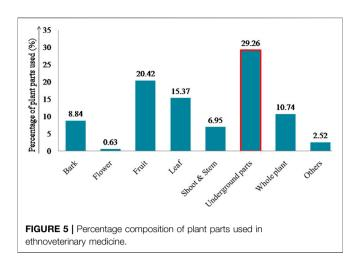
EVMPs belong to 201 genera and 92 families. Among the recorded plant species, 194 species are of dicotyledonous plants, 33 species belong to monocotyledons, two species, namely, Adiantum philippense subsp. philippense and Lygodium flexuosum (L.) Sw. are of the pteridophyte group, and three species, namely, Amanita vaginata var. alba Gillet, Lycoperdon perlatum Pers., and Termitomyces heimii Natarajan belong to the group of fungi. Among the reported 92 plant families, Fabaceae is represented by the highest number of plant species (21 species). Two families, Malvaceae and Lamiaceae, are represented by ten species each; three families, Apocynaceae, Asteraceae, and Euphorbiaceae, are represented by nine plant species each, and eight species were recorded from the Solanaceae. Each of families Acanthaceae and Convolvulaceae was represented by seven species; family Rubiaceae was represented by six species; and four families (Amaranthaceae, Apiaceae, Moraceae, and Poaceae) were represented by five species each. Three families, Rhamnaceae, Vitaceae, and Zingiberaceae, were represented by four species each, and each of the six families (Araceae, Asparagaceae, Cucurbitaceae, Meliaceae, Menispermaceae, and Piperaceae) was represented by three species. The seventeen families (Anacardiaceae, Combretaceae, Myrtaceae, Phyllanthaceae, Rutaceae, Verbenaceae, etc.) were represented by two species each, whereas only one species represented the remaining 52 families.

3.2.2 Habits

Based on their habits, the recorded 232 plant species have been categorized into four groups, among which herbs dominated the list with 99 species (43%) followed by trees with 51 species (22%), shrubs with 43 species (19%), climbers with 36 species (15%), and fruit body with 3 fungal species (1%).

3.2.3 Collection Sources of the Ethnoveterinary Medicinal Plants

Among the 232 documented plant species, 199 species have been collected by the local people from wild sources, which indicates the richness of medicinal flora in the wild and confirms local



people's dependence on wild plant resources. Apart from it, 19 species are procured from commercial sources, and 14 species are grown in the cultivated field in the study area.

3.2.4 Plant Parts Used in Ethnoveterinary Medicine

For the preparation of ethnoveterinary medicine, plant parts are generally used in their fresh and dried form. Mainly used plant parts recorded here are underground parts (29.26%) such as root, rhizome, bulb, and tuber (**Figure 5**).

3.2.5 Use of Animal Parts, Earth, Minerals, and Other Substances

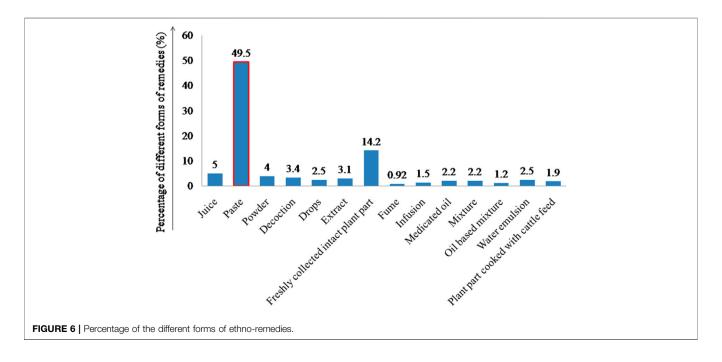
Different animal parts, organic and inorganic materials, have also been recorded from the study area. Those substances are used to prepare various remedies. Animal body parts and their products, such as bone, tooth, feather, scale, horn, body fats, honey, and fecal matter, are used along with the plant species in preparation for ethnoveterinary medicine. Earth or soil is used in many folk medicines as one of the ingredients. Soils collected from the mouth of crab hole and termite hill are used by the indigenous people here as an additional ingredient in the preparation of many folk veterinary remedies. Minerals have also been recorded here as important ingredients: rock salt, common salt, vermilion, potassium nitrate, iron sulfate, magnesium sulfate, naphthalene, and *"Sankhachurna"* (powder of Conch shell, a rich source of calcium carbonate). Some organic materials are used here in the form of mustard cake, molasses, jaggery, coconut oil, mustard oil, curd or whey, camphor, sunned rice (*Aatop chal*), particulate rice (*Khud*), and *"Topchini/Chobchini"* (an Ayurvedic product prepared from the dried roots of Chinese Smilax, *Smilax china* L.).

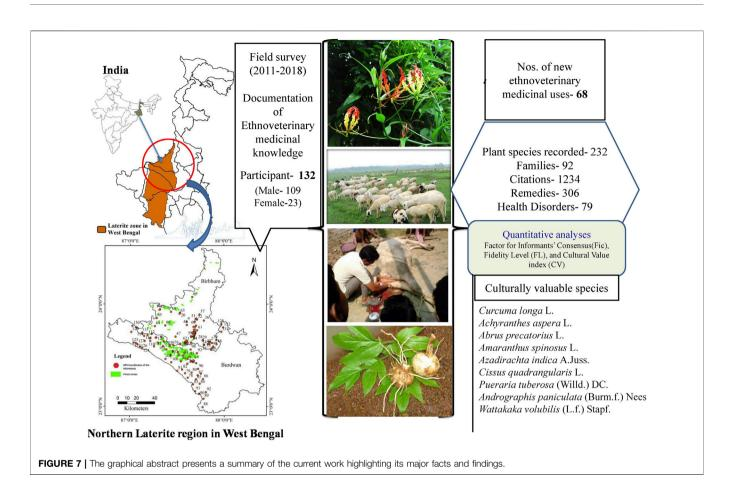
3.2.6 Forms of Remedies Prepared

Folk herbal remedies used for curing veterinary diseases are prepared and administered in various forms to treat several livestock diseases. Fourteen different forms of remedies have been recorded based on their preparation mode. The most predominant form of remedies prepared is paste (**Figure 6**). The preparation of paste is a widespread form of remedy preparation in different folk and traditional systems of medicine throughout the world.

3.2.7 Mode of Administration of a Remedy

Two distinct modes of remedy administration have been recorded. The most common route of remedy administration is oral (62%), and remedies are applied in the forms of paste, juice, powder, decoction, and so on. In 32% of cases, folk preparations were administered externally as a poultice, massage, eye drops, fresh intact part of a plant, and so forth. In very minimum cases (2%), the same remedy was administered internally and externally.





Magico-religious belief in the healing of diseases is a deeprooted integral part of the ethnic cultures. Herein, parts of 11 plants and seven animal species are used in various ways in performing the 19 cases of magico-religious practices to treat 14 diseased conditions of the domesticated animals.

3.2.8 Livestock Diseases and Diagnostic Symptoms

Totally, 79 types of health disorders that prevailed among the veterinary animals were recorded. It has been noticed that animals in this region suffer mostly from the diseases such as gastrointestinal problems, dysentery, diarrhea, fever, and illness due to poisonous effects. Knowledgeable persons of the studied area, especially a "*Go-Vaidya*"—traditional healer of livestock diseases—can easily identify the diseased condition by observing the general appearance and behavior of the mute animals. A list of recorded health conditions of the livestock has been provided along with local names of the diseases and their visible or diagnostic symptoms in **Supplementary Table S3**.

3.2.9 Enumeration of Folk Veterinary Remedies

Altogether, 232 plant species have been recorded to prepare 306 folk remedies to treat 79 types of livestock diseases in the northern laterite region of West Bengal. Out of 306 recorded folk remedies, 184 remedies are of monoherbal types where only

one herbal ingredient is used. The number of polyherbal remedies recorded is 110, and it is prepared using more than one herbal ingredient. The indigenous people administer the remaining 12 remedies out of their magico-religious belief in curing certain livestock diseases.

Among the 232 recorded plant species, ten species have frequently been used as one of the ingredients in a minimal amount, along with the principal ingredient in 110 different polyherbal preparations. Those 10 species are *Piper nigrum* L., *Curcuma longa* L., *Zingiber officinale* Roscoe, *Piper longum* L., *Nigella sativa* L., *Trachyspermum ammi* (L.) Sprague, *Cuminum cyminum* L., *Piper cubeba* L.f., *Ferula assa-foetida* L., and *Allium sativum* L. All the recorded EVMs have been enumerated in a table providing the botanical names of the EVMPs, family, voucher specimen number, common names, their parts used, diseases or health conditions treated, mode of remedy preparation, route of administration, dosages, affected animal, and the number of citations (**Table 1**).

3.3 Quantitative Analysis of the Recorded Ethnoveterinary Medicinal Data

A total of 1,234 citations were made by the 132 participants. All the recorded 79 health issues are grouped into 20 disease

SI. No. of Formulations	Scientific name and voucher specimen number	Common name	Family	Parts used	Health conditions treated, mode of remedy preparation, and its administration	Number of citations of each formulation	Animal treated
A	Monoherbal formulations (n = 184)	_	_	_	_	_	_
1	Abelmoschus moschatus Medik. SKM12	Musk okra	Malvaceae	Seed	Poor health: powdered seeds (100 g) are given with rice bran once a day in the morning for 1 month	3	Cow
2	Abrus precatorius L. SKM53	Rosary pea	Fabaceae	Seed	 Loose motion: 3-4 seeds are given orally once a day for days 	9	Cow (>2 years)
				Root	2) Mastitis: freshly collected roots of the plant are made into a paste and mixed with the mud of crab hole; applied as a poultice on the affected nipple of mammary gland once a day for 7 days	4	Milch cow
3	Abutilon hirtum (Lam.) Sweet ♦ SKM34	Indian mallow	Malvaceae	Leaf	Supporting wound: a handful of leaves are grounded to paste and applied as a poultice on the affected area twice a day for 3 days	2	Pig
4	<i>Senegalia catechu</i> (L.f.) P.J.H.Hurter and Mabb. SKM89	Black Catechu	Fabaceae	Leaf	Diarrhea: fresh leaves (2–2.5 kg) are fed separately or with fodder twice a day for 3 days	7	Cow and buffalo (>2 years)
5	Vachellia nilotica subsp. indica (Benth.) Kyal. and Boatwr.SKM02	Prickly acacia	Fabaceae	Fruits	 Dpacity of cornea: juice is extracted from unripe fruits (250 g), mixed in 1 L of water, and given orally with a pinch of rock salt twice a day for consecutive 3 days 	4	Bullock
				Bark	2) Diarrhea: bark (500 g) extract is given twice a day for 3 days along with a pinch of rock salt	13	Cow and buffalo (>2 years)
6	Achyranthes aspera L. SKM85	Prickly chaff flower	Amaranthaceae	Root	1) Liver trouble: one mature root (5 cm) is made into a paste with holly water and administered orally once a day for 3 days	5	Cow
				Root	2) Maggot infested wound: root of one mature plant is made into a paste and heated for some time, lukewarm paste applied topically twice a day for 7 days	7	Bullock
7	<i>Acorus calamus</i> L. SKM819	Sweet flag	Acoraceae	Rhizome	1) Body lice: juice is extracted from fresh rhizome and applied on the whole body once a day for consecutive 3 days	2	Cow
				Rhizome	2) Dyspepsia: dried rhizome powder is mixed with a fine dust of mustard cake. It is fed twice a day for 5–7 days	2	Calf
8	Aerva javanica (Burm. f.) Juss. ex Schult. ♦ SKM21	Pillow-weed	Amaranthaceae	Leaf	Fractured bone: fresh leaves are made into a paste applied as a poultice on the fractured site; then, the fractured leg is tightly bound with bamboo cheeps and clothes	3	Goat, sheep, dog
9	Agave americana L. ♥ SKM23	Century plant	Asparagaceae	Leaf	 Inflammatory swelling of shoulder: the leaves are heated slightly and squeezed to extract 	5	Bullock, buffalo

SI. No. of Formulations	Scientific name and voucher specimen number	Common name	Family	Parts used	Health conditions treated, mode of remedy preparation, and its administration	Number of citations of each formulation	Animal treated
					out the juice and then administered on the affected area of the shoulder thrice a day for 2-3 days		
				Leaf	2) Broken horn: leaf paste along with the common salt is applied as a poultice over broken horn thrice a day for 7 days for quick healing	3	Cow
				Leaf	 Body ache: one mature leaf made into a paste, applied as a poultice on the affected body parts 	5	Cow
10	<i>Alangium salviifolium</i> (L.f.) Wangerin SKM145	Sage-leaved alangium	Cornaceae	Leaf	1) Liver trouble: juice is taken out from a handful of leaves and given orally once in the morning for consecutive 3 days	2	Donkey
				Bark	 2) Opacity of cornea: fresh bark juice is first filtered with the help of fine cloth and given as an eye drop twice a day till the cure 	2	Donkey, pony
11	<i>Albizia procera</i> (Roxb.) Benth. ♦ SKM512	White Siris	Fabaceae	Bark	Diarrhea: decoction is prepared from 250 g bark and given orally once a day for 5 days	2	Cow
12	Amanita vaginata var. alba Gillet ♦ SKM520	Grisette amanita	Amanitaceae	Fruit body	Bloody dysentery: small pieces of 2-3 plants are boiled with particulate rice (<i>Khud</i>) and given once in the night for consecutive 3 days	2	Cow, bullock, buffalo
13	Amaranthus spinosus L. SKM43	Spiny amaranth	Amaranthaceae	Whole plant	1) Delay in parturition: one mature plant is made into paste and given with fodder once a day till the date of delivery	5	Gravid cow
				Root	2) Hemorrhagic septicemia (HS): root of one mature plant is made into paste and fed once a day for 3 days	5	Cow, buffalo
				Whole plant	3) Retention of milk (<i>Dudh-thunko</i>): one plant is chopped into small pieces, cooked with particulate rice (<i>Khud</i>), and fed once a day for 15–20 days	11	Milch cow
14	<i>Ampelocissus latifolia</i> (Roxb.) Planch. SKM213	Wild Grape	Vitaceae	Root	1) Snake bite: one piece of mature root (about 10 cm) is made into paste and given orally twice a day for 3 days	2	Cow, bullock, buffalo
				Root	2) Poor lactation: root (2-3 cm long) paste given orally once a day	2	Milch cow
15	Andrographis paniculata (Burm.f.) Nees SKM25	Creat	Acanthaceae	Aerial part	Foot and mouth disease (FM): dried aerial part made into a paste with honey and given once a day for 7 days	2	Cow
16	Coleus strobilifer (Roxb.) A.J.Paton ♦ SKM826	Thick-Leaf Lavender	Lamiaceae	Leaf	Cough: a handful of leaves are made into a paste and given orally with old molasses	2	Sheep, goat, cattle
17	Annona squamosa L. SKM64	Custard Apple	Annonaceae	Leaf	Body lice: leaf juice is applied topically all over the body once a day till the cure	11	Cow, bullock, buffalo

SI. No. of Formulations	Scientific name and voucher specimen number	Common name	Family	Parts used	Health conditions treated, mode of remedy preparation, and its administration	Number of citations of each formulation	Animal treated
18	Argemone mexicana L. SKM28	Mexican prickly poppy	Papaveraceae	Leaf	Tick: leaf juice is applied thoroughly all over the body once a day for 3 days to eradicate all the ticks from the body	3	Dog
19	<i>Argyreia nervosa</i> (Burm. f.) Bojer SKM832	Elephant Climber	Convolvulaceae	Leaf	Miscarriage: freshly collected 9–11 mature leaves are fed daily, starting from 15 days before the expected time of parturition	2	Gravid cow
20	Asparagus racemosus Willd. SKM134	Shatavari	Asparagaceae	Root	Poor lactation: freshly collected 3–5 pieces of root are made into a paste and given orally on an empty stomach	6	Milch cow
21	Alstonia scholaris (L.) R. Br. ♥ SKM918	Devil's tree	Apocynaceae	Leaf	Inflammatory swelling of shoulder: freshly collected seven leaves are made into a paste with common salt and applied as a poultice on the affected shoulder	3	Bullock, buffalo
22	Allium sativum L. SKM17	Garlic	Amaryllidaceae	Bulb	Maggot infested wound (between hooves and in genital opening): nine cloves of garlic are crushed and boiled in coconut oil; this medicated oil then applied topically onto the infested area	9	Cow, bullock
23	Artocarpus heterophyllus Lam. SKM103	Jackfruit	Moraceae	Leaf	 Diarrhea: freshly collected 10–15 leaves are fed once daily till the cure 	11	Cow
				Leaf	2) Swelling of dewlap: leaves (about 1 kg) are made into a paste with common salt and applied as poultice throughout the dewlap once in the morning till the cure	2	Bullock
24	<i>Cajanus goensis</i> Dalzell. ♦ SKM924	_	Fabaceae	Root	Fever: root (about 5 g) is made into a paste and fed with saline water thrice a day for 3 days	2	Sheep
25	<i>Azadirachta indica</i> A. Juss. SKM32	Neem	Meliaceae	Leaf	1) Body lice: leaf juice applied on the whole body thrice a week	3	Cow
				Seed oil	2) Foot and mouth disease (FM): seed oil applied twice a day onto the affected area till the cure	3	Cow
26	Bambusa bambos (L.) Voss. SKM09	Indian thorny bamboo	Poaceae	Leaf	Loose motion: fresh leaves (2–2.5 kg) are fed exclusively or along with the cattle feed twice a day for 2-3 days	9	Buffalo, cow
27	Barleria prionitis L. SKM418	Dog bush	Acanthaceae	Leaf	Wound due to castration: a handful of leaves are crushed into a paste and mixed with mustard oil, applied as a poultice on the wound to stop bleeding and guick healing	5	All types of ruminants
28	Bauhinia acuminata L. SKM739	White Bauhinia	Fabaceae	Bark	Inflammatory swelling of shoulder: lukewarm bark paste applied as a poultice on the affected area twice a day till the cure	2	Bullock, buffalo
29	Bombax ceiba L. SKM44	Silk cotton tree	Malvaceae	Bark		2 (Continued o	Buffalo n following pag

SI. No. of Formulations	Scientific name and voucher specimen number	Common name	Family	Parts used	Health conditions treated, mode of remedy preparation, and its administration	Number of citations of each formulation	Animal treated
				Bark	 Diarrhea: dried powder of stem bark is soaked in water overnight and given orally once in the morning Diarrhea (during pregnancy): about 50 g bark is made into a paste along with cow milk and given orally twice a day for 3 days 	2	Gravid cattle
30	<i>Kalanchoe pinnata</i> (Lam.) Pers. SKM55	Leaf of life	Crassulaceae	Leaf	Retention of urine: leaf paste applied as a poultice on the lower abdomen once a day in the evening for 3 days	2	Goat, sheep
31	<i>Blumea lacera</i> (Burm.f.) DC. SKM141	Blumea	Asteraceae	Leaf	Retention of the placenta: juice obtained from mature leaves (11 pieces) are given orally twice a day for 3 days	3	Cow
32	<i>Cajanus scarabaeoides</i> (L.) Thouars SKM584	Showy pigeonpea	Fabaceae	Whole plant	Diarrhea: freshly collected whole plant is chopped finely and fed once in the morning for 5–7 days	7	Goat
33	<i>Caladium bicolor</i> (Aiton) Vent. ♦ SKM94	Heart of Jesus	Araceae	Corm	Swelling wart: corm made into paste and applied as poultice on the affected area twice a day till the cure	2	Goat
34	Calotropis gigantea (L.) W.T.Aiton ▲ SKM73	Giant Milkweed	Apocynaceae	Leaf	Rheumatoid arthritis (<i>Shimola</i> rog): 14–15 pieces of mature leaves are made into a paste and mixed with 5 g powder of Ammonium chloride (<i>Nishadal</i>), fecal matter of a heifer (500 g), and the required amount of soil around the mouth of crab hole. All the ingredients are taken into an earthen pot, heated for a few minutes, and applied all over the paralyzed leg twice a day till the cure	7	Cow, buffalo
35	Carica papaya L. SKM19	Papaya	Caricaceae	Leaf	Loose motion: fresh leaves (1–1.5 kg) are fed exclusively once a day for 2-3 days	11	Calf
36	Causonis trifolia (L.) Mabb. and J.Wen SKM95	Three-Leaved Wild Vine	Vitaceae	Whole plant	Swelling of the body due to poisoning (<i>Sapurey</i>): the required amount of the whole plant is made into a paste with holly water and applied topically on the whole body only once	11	Cow, bullock buffalo
37	Centipeda minima (L.) A.Braun and Asch. ♠ SKM236	Spreading Sneeze Weed	Asteraceae	Whole plant	Rhinorrhoea: freshly prepared juice is slightly heated, and lukewarm juice (two tablespoons) is applied as the nasal drop in each of the nasal openings once in the evening daily till the cure	5	Goat, sheep
38	<i>Hellenia speciosa</i> (J.Koenig) S.R.Dutta SKM547	Crepe Ginger	Costaceae	Rhizome	Rheumatoid arthritis: rhizome (10–15 g) is made into a paste and fed with molasses once a day for 15 days	3	Cow

SI. No. of Formulations	Scientific name and voucher specimen number	Common name	Family	Parts used	Health conditions treated, mode of remedy preparation, and its administration	Number of citations of each formulation	Animal treated
39	Chenopodium album L. SKM477	-h-bj-Blj Goosefoot	Amaranthaceae	Whole plant	Poor lactation: whole plant (about 500 g) is given once in the morning for 1 month	8	Milch cow
40	Cissus quadrangularis L. SKM37	Devil's backbone	Vitaceae	Stem	Fractured bone: stem paste used as a poultice on the affected area and tightly wrapped with clothes remains as it is for at least 1 month	19	All types of small ruminant
41	<i>Cuscuta reflexa</i> Roxb. ♥ SKM919	Giant dodder	Convolvulaceae	Whole plant	Food poisoning: about 250 g of plant paste is mixed well in 2 L of water and fed immediately	3	Cow, bullock, buffalo
42	Guilandina bonduc L. SKM174	Grey nicker	Fabaceae	Seed	High fever: powder of 50–150 g of seeds (according to body weight) is given orally once in the morning for 3 days	3	Cow, bullock
43	Capparis zeylanica L. SKM39	Ceylon Caper	Capparaceae	Stem bark	Bloat: decoction is prepared from 50 g of stem bark and given orally twice a day for 7 days	2	Buffalo (<2 years)
44	<i>Capparis sepiaria</i> L. SKM215	Hedge caper	Capparaceae	Root	Muscle pain: root extract is given orally once a day for 3 days	2	Bullock
45	Cardiospermum halicacabum L. SKM456	Balloon Vine	Sapindaceae	Root	Dysentery of a small ruminant: little amount of root is made into a paste and mixed with 500 ml of water, administered orally once a day for 3 days	5	Young goat and sheep (2- 3 months of age)
46	<i>Careya arborea</i> Roxb. ♥ SKM656	Wild guava	Lecythidaceae	Leaf	1) Opacity of cornea: 2-3 drops of leaf juice are applied on the affected eye thrice a day till the cure	2	Bullock
				Bark	 Dysentery: decoction made from dried bark is given orally twice a day till the cure 	2	Cow
				Ripe fruit	 Constipation: fruit pulp is given orally once a day for days 	2	Cow
47	Carissa spinarum L. SKM873	Bush plum	Apocynaceae	Root	Maggot infested wound: paste prepared from 100 g of dried root is applied as a poultice on the affected area twice a day for 7 days	2	Cow
48	Casearia tomentosa Roxb. ♥ SKM693	Toothed Leaf Chilla	Salicaceae	Bark	1) Diarrhea: bark extract is given orally twice a day for 3 days	3	Sheep, goat
				Bark or ripen leaf	2) Wound due to castration: bark extract or leaf juice is applied three a day till the gurp	2	Goat
49	<i>Baccharoides anthelmintica</i> (L.) Moench SKM36	Ironweed	Asteraceae	Seed	thrice a day till the cure Fever: seed powder is given with molasses after mixing in lukewarm water once a day for	3	Bull
50	Cissampelos pareira L. SKM54	Velvet Leaf	Menispermaceae	Root	consecutive three mornings Dog or snake bite: root (3–5 cm) extract is given orally as soon as possible	7	Cow
51	<i>Cocculus hirsutus</i> (L.) W.Theob. SKM458	Broom creeper	Menispermaceae	Leaf	Body lice: leaf juice is applied on the whole body thrice a week	2	Goat
50	Coix lacryma-jobi L.	Job's tears	Poaceae	Root	Diarrhea: root decoction is given	2	Cow
52	SKM163				orally twice a day for 3 days		

SI. No. of Formulations	Scientific name and voucher specimen number	Common name	Family	Parts used	Health conditions treated, mode of remedy preparation, and its administration	Number of citations of each formulation	Animal treated
				Whole plant	early morning once a day for consecutive 10–15 days 2) Mastitis: whole plant made into a paste with holly water and applied on the stiff and painful tits twice a day till the cure	2	Milch cow and buffalo
54	Crinum asiaticum L. SKM179	Seashore Lily	Amaryllidaceae	Bulb	Swelling warts: poultice of tuber paste is applied on the swollen area twice a day for consecutive 7 days	5	Buffalo
55	Croton persimilis Müll. Arg. ♦ SKM189	Croton Tree	Euphorbiaceae	Root	Poor lactation: paste prepared from mature root (10 cm) is given orally once in the evening for 15–20 days	2	Milch cow
56	<i>Coccinia grandis</i> (L.) Voigt SKM191	lvy gourd	Cucurbitaceae	Leaf	 Whitening and watering of eyes: 2-3 drops of leaf juice is applied on the affected eye once a day for 7–10 days 	5	Cow, buffalo
				Fruiting shoot	2) Poor health: finely chopped plant parts are fed once a day for 7 days	3	Buffalo, bullock
57	Curculigo orchioides Gaertn. SKM62	Golden eye- grass	Hypoxidaceae	Root	1) Foot and mouth disease (FM): dried root powder is mixed with rice bran in 1:10 ratio and given orally once a day at first morning for 5–7 days	2	Bullock
				Root	(ii) Poisonous bite: root (5–7 cm) made into a paste with holly water and fed quickly	2	Cow
58	Curcuma longa L. SKM20	Turmeric	Zingiberaceae	Rhizome	Loosening of teeth (<i>Kalasashru</i>): freshly collected rhizome is made into a paste and mixed with scale-ash of the Chital fish (<i>Chitala chitala</i>) and rock salt in 2:1:2 ratio; the entire mixture is then stirred well in mustard oil and applied at the base of the loosened teeth, wrapped with a piece of cotton and then a red hot ion rod is put on it. This practice is done once a day for successive 3 days	2	Bullock, buffalo
59	Volkameria inermis L. SKM564	The glory bower	Lamiaceae	Leaf	Body lice: leaf juice is applied all over the body on alternative days for a week	3	Cow, bullock, goat
60	Clerodendrum infortunatum L. SKM08	Hill glory bower	Lamiaceae	Leaf	Body lice: leaf juice is administered throughout the body once a day for 2-3 days followed by a thorough bath	7	Cow, bullock, goat
61	Cleome gynandra L. SKM991	Cat's whiskers	Cleomaceae	Whole plant	Rheumatoid arthritis (<i>Shimola-rog</i>): the whole plant is made into a paste with common salt and fecal matter of black goat, applied topically on the affected	2	Bullock
62	<i>Colocasia esculenta</i> (L.) Schott SKM76	Taro	Araceae	Corm	area once a day for 9-10 days Tumor: freshly collected corm is made into a paste along with common salt and applied as poultice once a day for 5-7 days	3	Sheep
					poultice once a day for 5–7 days	(Continued o	n following page

 63 Cotula anthemoides L. ◆ SKM266 64 Crotalaria quinquefolia L. SKM353 65 Cyanotis tuberosa (Roxb.) Schult. and Schult.f. SkM11 66 Detura stramonium L. SKM114 67 Dendrophthoe falcata (L.f.) Ettingsh. SKM92 68 Dendrolobium triangulare (Retz.) Schuld. SKM678 69 Dioscorea bulbifera L. SKM265 70 Dilenia pentagyna Roxb. SKM265 71 Wattakaka volubilis (L.f.) Stapf. SKM182 72 Dilenia pentagyna Roxb. Stapf. SKM182 74 Mattakaka volubilis (L.f.) Stapf. SKM182 75 Dilenia pentagyna Roxb. Stapf. SKM182 76 Dilenia pentagyna Roxb. Stapf. SKM182 76 Dilenia pentagyna Roxb. Stapf. SKM182 77 Dilenia pentagyna Roxb. Stapf. SKM182 74 Wattakaka volubilis (L.f.) 75 Caren Apocynaceae Cimber 76 Dilenia pentagyna Roxb. Stapf. SKM182 77 Wattakaka volubilis (L.f.) 78 Dilenia pentagyna Roxb. Stapf. SKM182 79 Dilenia pentagyna Roxb. Stapf. SKM182 70 Dilenia pentagyna Roxb. Stapf. SKM182 71 Wattakaka volubilis (L.f.) 72 Green Apocynaceae Cimber 73 Wattakaka volubilis (L.f.) 74 Wattakaka volubilis (L.f.) 75 Green Apocynaceae Cimber 76 Dilenia pentagyna Roxb. Stapf. SKM182 77 Wattakaka volubilis (L.f.) 78 Stapf. SKM182 79 Dilenia pentagyna Roxb. Stapf. SKM182 70 Dilenia pentagyna Roxb. Stapf. SKM182 71 Wattakaka volubilis (L.f.)<th>2 3 4 4 4</th><th>Cow Milch cow Heifer Cow</th>	2 3 4 4 4	Cow Milch cow Heifer Cow
SKM353Rattlepodproduction: the whole plant is used as cattle feed once a day for 15 days65Cyanotis tuberosa (Roxb.) Schult, and Schult, a	4	Heifer
Schult. and Schult.it.Grassalong with rice bran once a day for consecutive 3–5 days66Datura stramonium L. SKM114Thorn appleSolanaceaeLeaf and fruitFood poisoning: leaves (8–10 pieces) or fruits (1 or 2) are made into a paste and administered orally once a day for at least 3 days67Dendrophthoe falcata (L.f.) Ettingsh. SKM92Long-leaved MistletoeLoranthaceaeLeafProlapsed uterus (Bhnaral beron0): leaf extract is used as a surface disinfectant to immediately wash the oozed out uterus and then replacement in its original position is done68Dendrolobium triangulare (Retz.) Schindl. SKM678Triangular Horse BushFabaceaeLeafWhitening of eyes: one tablespoon of leaf juice is applied dropwise on the affected eye69Dioscorea bulbifera L. SKM268Air yamDioscoreaceaeTuberMastitis: 250–100 gm tuber is sliced and given with cattle feed once a day for 7 days70Dillenia pentagyna Roxb. SkM265Dog TeakDilleniaceaeBarkHelminthiasis: bark powder is given orally once a day at nighttime for 7 days71Wattakaka volubilis (L.f.) Stapt. SKM182Green Mikweed ClimberApocynaceaeLeaf1) Swelling of throat: 21 leaves are made into a paste along with common salt and applied as a poultice on the affected area for consecutive 3 days	4	
SKM114fruitpieces) or fruits (1 or 2) are made into a paste and administered orally once a day for at least 3 days37Dendrophthoe falcata (L.f.) Ettingsh. SKM92Long-leaved MistletoeLoranthaceae LeafLeafProlapsed uterus (Bhnaral berono): leaf extract is used as a surface disinfectant to immediately wash the oozed out uterus and then replacement in its original position is done38Dendrolobium triangulare (Retz.) Schindl. SKM678Triangular Horse BushFabaceaeLeafWhitening of eyes: one tablespoon of leaf juice is applied dropwise on the affected eye39Dioscorea bulbifera L. SKM268Air yamDioscoreaceae DilleniaceaeTuberMastitis: 250–100 gm tuber is sliced and given with cattle feed 		Cow
Ettingsh. SKM92Mistletoeberono): leaf extract is used as a surface disinfectant to immediately wash the oozed out uterus and then replacement in its original position is done88Dendrolobium triangulare (Retz.) Schindl. SKM678Triangular Horse BushFabaceaeLeafWhitening of eyes: one tablespoon of leaf juice is applied dropwise on the affected eye89Dioscorea bulbifera L. SKM268Air yamDioscoreaceae DioscoreaceaeTuberMastitis: 250–100 gm tuber is sliced and given with cattle feed once a day for 7 days70Dillenia pentagyna Roxb. SKM265Dog TeakDilleniaceaeBarkHelminthiasis: bark powder is given orally once a day at nightime for 7 days71Wattakaka volubilis (L.f.) Stapf. SKM182Green Milkweed ClimberApocynaceaeLeaf1) Swelling of throat: 21 leaves are made into a paste along with common salt and applied as a poultice on the affected area for consecutive 3 days	4	
 (Retz.) Schindl. SKM678 Horse Bush bioscorea bulbifera L. Air yam Dioscoreaceae SKM268 Tuber Tuber Mastitis: 250–100 gm tuber is sliced and given with cattle feed once a day for 7 days Dillenia pentagyna Roxb. Dog Teak Dilleniaceae Bark Helminthiasis: bark powder is given orally once a day at nighttime for 7 days Wattakaka volubilis (L.f.) Green Apocynaceae Leaf Skm182 Milkweed Climber Common salt and applied as a poultice on the affected area for consecutive 3 days 		Cow
SKM268 sliced and given with cattle feed once a day for 7 days 70 Dillenia pentagyna Roxb. Dog Teak Dilleniaceae Bark Helminthiasis: bark powder is given orally once a day at nighttime for 7 days 71 Wattakaka volubilis (L.f.) Green Apocynaceae Leaf 1) Swelling of throat: 21 leaves are made into a paste along with Climber 71 Climber Climber common salt and applied as a poultice on the affected area for consecutive 3 days	2	Calf
Dillenia pentagyna Roxb. Dog Teak Dilleniaceae Bark Helminthiasis: bark powder is given orally once a day at nighttime for 7 days 1 Wattakaka volubilis (L.f.) Green Apocynaceae Leaf 1) Swelling of throat: 21 leaves are made into a paste along with common salt and applied as a poultice on the affected area for consecutive 3 days	3	Milch cow
71 Wattakaka volubilis (L.f.) Green Apocynaceae Leaf 1) Swelling of throat: 21 leaves Stapf. SKM182 Milkweed are made into a paste along with Climber common salt and applied as a poultice on the affected area for consecutive 3 days	2	Sheep
	3	Bullock
urinary incontinence: freshly collected stems are boiled with particulate rice (<i>Khud</i>) and given orally once a day till the cure	9	Cow
'2 Echinops echinatus Roxb. Indian globe Asteraceae Tender 1) Infertility: freshly collected 2-3	2	Cow
Whole plant 2) Sore on shoulder: 250 g of freshly collected plants is made into a paste and applied as a poultice on the affected shoulder twice a day till the cure	2	Bullock, buffalo
73 Enydra fluctuans DC. Buffalo Spinach Asteraceae Whole plant Constipation: freshly collected SKM422 blants (1.5–2 kg) are fed twice a day to get relief from constipation	7	Goat
'4 Euphorbia antiquorum L. Triangular Euphorbiaceae Latex Opacity of cornea: two drops of fresh latex is given as eye drop on the affected eye once a day for 3 consecutive mornings	3	Bullock

SI. No. of Formulations	Scientific name and voucher specimen number	Common name	Family	Parts used	Health conditions treated, mode of remedy preparation, and its administration	Number of citations of each formulation	Animal treated
75	Euphorbia fusiformis BuchHam. ex D. Don ♥ SKM93	Pillpod spurge	Euphorbiaceae	Tuberous root	Poor lactation: fresh tuber (100–150 g) is sliced and given with rice gruel or 50 g tuber powder is fed along with rice bran once in the evening for at least 15 days	4	Milch cow
76	Euphorbia hirta L. SKM147	Hairy Spurge	Euphorbiaceae	Latex	Mastitis: freshly collected latex is applied topically thrice a day till the cure	2	Milch cow
77	Euphorbia neriifolia L. SKM229	Indian Spurge Tree	Euphorbiaceae	Latex and stem bark	1) Broken horn: latex is applied on the base of the broken horn, and a poultice is made with bark, which is applied uniformly over it and then tied with cloth and left as it is for 21 days	2	Bullock
				Leaves	 Mastitis: leaves are made into a paste along with sunned rice (<i>Atop-chal</i>) and applied as a poultice on the affected tits 	3	Milch cow
78	<i>Ficus benghalensis</i> L. SKM06	Indian banyan	Moraceae	Prop root	Dysentery: the soft, red, apical parts of prop roots (12–15 cm long) are given exclusively or along with the cattle feed, twice a day for 2-3 days. Dose: cow and buffalo–6 to 7 pieces, goat and sheep–2 to 3 pieces	9	Cow, buffalo, goat, sheep
79	Ficus religiosa L. SKM82	Sacred Fig Tree	Moraceae	Leaf	Foot and mouth disease (FM) (<i>Pankui</i>): 5 or 6 fresh leaves are made sacred by some religious ritual (i.e., name of the lord <i>"Arjuna"</i> is written 12 times on each leaf) and fed twice a day for 3 days	3	Cow
80	<i>Ficus racemosa</i> L. SKM109	Cluster fig	Moraceae	Fruit	Constipation: sliced mature fruit is given orally	3	Bullock
81	<i>Gardenia latifolia</i> Aiton SKM1113	Indian Boxwood	Rubiaceae	Bark	Wound: bark decoction applied on the wound twice a day till cured	2	Sheep, goat, cow
82	<i>Gloriosa superba</i> L. SKM908	Flame lily	Colchicaceae	Tuber	1) Prolapsed uterus: extract of the tuber is applied externally to wash the oozed out uterus	7	Cow
			-	Tuber	2) Abscess in liver: tuber paste is given with molasses once a day for at least 1 month	2	Bullock
83	<i>Adina cordifolia</i> (Roxb.) Brandis SKM912	Heart-leaf adina	Rubiaceae	Tender leaf	Opacity of cornea: leaf juice is applied as eye drop once in the morning till cured	2	Sheep
84	Helicteres isora L. SKM817	Indian screw tree	Malvaceae	Fruit	 Bloody dysentery: dried fruits (3–5 pieces) are made into a paste with a pinch of black salt and given twice a day for 3 days 	3	Cow
				Leaf	2) Poisonous bite: leaf paste is used as a poultice on the biting site	7	Goat
85	<i>Strobilanthes hirta</i> (Vahl) Blume SKM791	Red Ivy	Acanthaceae	Whole plant	Haematuria: freshly collected plants (250 g) are made into a paste, mixed in 1 L of water, and fed the entire preparation with the help of a bottle	7	Cow

SI. No. of Formulations	Scientific name and voucher specimen number	Common name	Family	Parts used	Health conditions treated, mode of remedy preparation, and its administration	Number of citations of each formulation	Animal treated
86	<i>Hibiscus cannabinus</i> L. SKM1133	Deccan hemp	Malvaceae	Leaf	Constipation: 250–300 g of fresh leaves are given orally once a day for 3 days	2	Bullock
87	Hydrolea zeylanica (L.) Vahl ♦ SKM549	Ceylon Hydrolea	Hydroleaceae	Whole plant	Wound: a bunch of whole plant is made into a paste and applied topically once daily till cured	3	Bullock
38	<i>Mesosphaerum suaveolens</i> (L.) Kuntze ♥ SKM128	Mint Bush	Lamiaceae	Leaf	Fresh cuts and wounds: leaf juice is applied as a hemostatic agent	4	Bullock, buffalo
89	Ipomoea cairica (L.) Sweet ♦ SKM239	Messina Creeper	Convolvulaceae	Tuber	Helminthosis (with stomachache): tuber (100–150 g) made into a paste with holly water and given with fodder once a day for 3 days	2	Cow
90	<i>lpomoea carnea</i> Jacq. SKM137	Bush Morning Glory	Convolvulaceae	Soft stem	Poor lactation: small pieces are boiled with particulate rice and given at night once a day for 5–7 days	5	Milch cow
91	<i>Ipomoea obscura</i> (Linn.) KerGowl. ♦ SKM457	Obscure Morning Glory	Convolvulaceae	Leaf	Broken horn: leaf paste is mixed with coconut oil and heated slightly. This lukewarm paste is then applied as a poultice at the base of the broken area and tightly wrapped with a cloth	2	Goat
92	<i>Jatropha nana</i> Dalzell and A.Gibson ♦ SKM151	Dwarf Jatropha	Euphorbiaceae	Tuberous root	Retention of milk: dried root powder is given orally once a day for 10–15 days (sometimes fed with finely pounded mustard cake)	3	Milch cow
93	<i>Justicia adhatoda</i> L. SKM184	Malabar nut	Acanthaceae	Leaf	Body swelling due to cold (<i>Jol-sannipat</i>): leaf paste is heated slightly and applied on the whole body surface twice a day for 3 days	3	Cow
94	<i>Justicia gendarussa</i> Burm.f. ♥ SKM339	Willow-leaved Justicia	Acanthaceae	Root	Helminthosis: root (5–7 g) paste is given with lukewarm water once at night for 7 days	3	Cow
95	Jatropha gossypiifolia L. SKM192	Bellyache bush	Euphorbiaceae	Seed	Constipation: seed paste is given orally to treat constipation	2	Goat
96	Lawsonia inermis L. SKM657	Henna tree	Lythraceae	Leaf	Foot and mouth disease (FM): leaf paste is applied topically on the affected area twice a day till the cure	5	Cow
97	<i>Leonotis nepetifolia</i> (L.) R.Br. SKM638	Christmas candlestick	Lamiaceae	Root	Mastitis: root paste is applied as a poultice on the whole udder and tits twice a day for 3 days	2	Milch cow
98	<i>Lippia javanica</i> (Burm.f.) Spreng. SKM676	Lemon bush	Verbenaceae	Whole plant	Tick: freshly collected plant is made into a paste and applied topically all over the body once a day for 3 days	2	Cow
99	Linum usitatissimum L	jp-e Linseed	Linaceae	Seed oil	Constipation: oil is extracted from 750 g to 1 kg of seeds and given half of it at a time orally twice a day for 3 days	7	Bullock, buffalo
100	<i>Litsea glutinosa</i> (Lour.) C. B. Rob. ♥ SKM722	Bolly beech	Lauraceae	Bark	1) Loose motion: 1 L of water emulsion is prepared from 200 g of freshly made bark paste and	4	Cow, buffalo

SI. No. of Formulations	Scientific name and voucher specimen number	Common name	Family	Parts used	Health conditions treated, mode of remedy preparation, and its administration	Number of citations of each formulation	Anima treated
				Bark	2) Dislocation of joints: bark is made into a paste and heated slightly. After application of this lukewarm paste on the affected area, a tight bandage of bamboo stick is provided	6	Cow
01	<i>Ludwigia adscenden</i> s (L.) H.Hara ♦ SKM834	Water Primrose	Onagraceae	Whole plant	Infertility: freshly collected plants (size must be 1/3 the body length of the cattle treated) are chopped into small pieces and fed along with paddy straw once a day for a month, starting from the onset of the normal heat period	2	Heifer
02	<i>Luffa acutangula</i> (L.) Roxb	Ridged Gourd	Cucurbitaceae	Dried fruit fiber	Cold, cough, and watering of nose: affected animals are separately kept in a room of cowshed; dried fruit fibers are kept inside it and fired to produce smoke as a remedy	11	Bullock
03	<i>Luffa aegyptiaca</i> Mill. SKM161	Sponge gourd	Cucurbitaceae	Dried fruit fiber	Cold, cough, and watering of the nose: smoke is produced by burning the dried fruit fibers in a separate room of a cowshed, and affected animals are kept there for some time for quick healing	7	Bullock
)4	Lycoperdon perlatum Pers. SKM91	Puffball	Agaricaceae	Spore	Ulcerated wound: spore dust is applied topically on the affected part once a day for 5 days	5	Sheep
15	<i>Manilkara hexandra</i> (Roxb.) Dubard SKM341	Ceylon wood	Sapotaceae	Stem bark	Tonsillitis: bark is made into a paste along with the mud of crab hole and warmed slightly; poultice: twice a day till the cure (applied on the outer side of lower jaws)	2	Bullock
6	<i>Martynia annua</i> L. SKM441	Tiger's claw	Martyniaceae	Leaf	Wound: leaf decoction is applied topically to disinfect the wound	2	Goat
7	Mimosa pudica L. SKM641	Touch-me-not	Fabaceae	Root	Maggot infested wound: root paste is applied topically twice a day for 5 days	7	Cow
8	<i>Mitragyna parvifolia</i> (Roxb.) Korth. SKM761	Kaim	Rubiaceae	Bark	Septic wound: bark juice applied topically to wash the wound	2	Sheep, goat, pig
9	<i>Moringa oleifera</i> Lam. SKM846	Drumstick tree	Moringaceae	Root	Food poisoning: juice is made from 250 g of root and mixed well in 2 L of water and given immediately	5	Cow
0	Musa paradisiaca L. ♥ SKM31	Banana	Musaceae	Corm	1) Haematuria: the corm of a post-fruiting plant is collected and sliced into several small pieces and then kept in cold water overnight. The pieces along with that water is administered twice a day for 2-3 days (for immature – once a day).	4	Cow
				Leaf	 2) Loose motion: 1 or 2 leaves are fed solely twice a day for 2- 3 days 	8	Cow

SI. No. of Formulations	Scientific name and voucher specimen number	Common name	Family	Parts used	Health conditions treated, mode of remedy preparation, and its administration	Number of citations of each formulation	Animal treated
111	Nerium oleander L. SKM67	Oleander rose-bay	Apocynaceae	Leaf	Mastitis: leaf paste is used as a poultice on the affected tits twice a day till cured	2	Milch cow
112	Nicotiana rustica L. ▲♥	Aztec tobacco	Solanaceae	Leaf	Maggot infested wound: 10 g of leaf powder of tobacco and 100 g powder of <i>"Sankhachuma"</i> are mixed with mustard oil and administered on the wound many times a day for a few days	3	Bullock, buffalo
113	Nigella sativa L	Black cumin	Ranunculaceae	Seed	Mastitis: seeds are boiled with particulate rice (" <i>Khud</i> ") grain and fed daily once in a day	7	Milch cow
114	<i>Nymphaea nouchali</i> Burm.f. SKM752	Red Water Lily	Nymphaeaceae	Rhizome	Stop mastication: rhizome paste is given orally	2	Bullock
115	Oroxylum indicum (L.) Kurz ♦ SKM519	Indian trumpet tree	Bignoniaceae	Flower	Mastitis: flower paste is applied as a poultice on cracked nipples twice a day for 7 days	2	Milch cow and buffalo
116	Papaver somniferum L. 🕈	Opium poppy	Papaveraceae	Fruit coat	Bloody dysentery: fruit coat (200 g) is soaked in 2 L of water overnight and then boiled and condensed to 500 ml. The boiled fruit coats are squashed and strained. Whole soup is then administered of a dose of 25–30 ml, 3-4 times a day for a few days	5	Cow
117	Phoenix acaulis Roxb. ♦ SKM205	Dwarf date palm	Arecaceae	Tender Leaf	 Retention of milk (post- parturition): freshly collected tender leaves are chopped finely and fed once a day for 10–15 days 	4	Cow
				Soft root	2) Dystocia (difficulty in parturition): soft roots (50 g) are made into a paste and fed along with rice gruel once a day for 10 days till the expected date of parturition to avoid any difficulty in it	2	Cow
118	<i>Phyla nodiflora</i> (L.) Greene SKM362	Frog fruit	Verbenaceae	Whole plant	Dyspepsia of calf: freshly collected plants are chopped finely and given orally once a day for 15–20 days	2	Heifer
119	<i>Polygala arvensis</i> Willd. ♥ SKM108	Field Milkwort	Polygalaceae	Whole plant	Nervine disease/listeriosis (<i>Gai-ghuro</i>): a bunch of whole plants is chopped finely and given with paddy straw once in the morning for 9 days	2	Cow
120	Portulaca oleracea L. SKM720	Common purslane	Portulacaceae	Whole plant	Mastitis: plant paste is given orally once a day for 7 days	2	Goat
121	Pueraria tuberosa (Willd.) DC. ♥ SKM188	Indian kudzu	Fabaceae	Tuber	1) Helminthosis: sliced pieces of tuber are fed along with paddy straw or with rice gruel once in the morning for three consecutive days	17	Cow, buffalo
				Tuber	2) Poor lactation: sliced pieces of tuber (fresh or dried form) are given orally once a day for 15 days	3	Cow
					io dayo	(Continued o	n following page

123 Rive Cho 124 Sant SKM 125 Scop SKM 125 Scop SKM 126 Scha artic SKM 127 Lf. 3 128 Sent SKM 129 Drac (Wel 130 Sess 131 Sess Sm.)	dium guajava L. M370 ea hypocrateriformis bisy SKM77 ntalum album L. M311 oparia dulcis L. ♥ M10 noenoplectiella culata (L.) Lye ♥ M313 mecarpus anacardium SKM513 nna occidentalis (L.) Link M105	Guava Common Night Glory Sandalwood Sweet-broom Jointed Sedge Marking nut Antbush	Myrtaceae Convolvulaceae Santalaceae Plantaginaceae Cyperaceae Anacardiaceae Fabaceae	Tuber Bark Soft stem Bark Whole plant Seed Seed	3) General weakness: sliced pieces are soaked overnight in rice gruel and fed the whole thing in the next morning Cuts and wounds: bark decoction is applied on the affected area as a disinfectant Fractured bone: plant paste is applied as a poultice on the affected area and wrapped tightly with bamboo sticks and left as it is for 1 month Fever: paste of bark (100–150 g) is given orally once a day for 2 days Retention of urine: water emulsion is prepared in 1 L of water with 100 g of plant paste and drench once a day for 7 days Wound due to castration: seed dust is boiled in coconut oil and applied topically on the affected area thrice a day for 3 days Liver trouble: 2 or 3 seeds are fed once a week to strengthen liver function	7 3 4 3 3 2 3	Milch cow and buffalo Cow, bullock, buffalo, goat, sheep Bullock Cow Sheep, goat Goat Cow
123 Rive Cho 124 Sant SKM 125 Scop SKM 125 Scop SKM 126 Scha artic SKM 127 Lf. 3 128 Sent SKM 129 Drac (Wel 130 Sess 131 Sess Sm.)	M370 ea hypocrateriformis bisy SKM77 htalum album L. M311 oparia dulcis L. ♥ M10 hoenoplectiella culata (L.) Lye ♥ M313 necarpus anacardium SKM513 nna occidentalis (L.) Link	Common Night Glory Sandalwood Sweet-broom Jointed Sedge Marking nut	Convolvulaceae Santalaceae Plantaginaceae Cyperaceae Anacardiaceae	Soft stem Bark Whole plant Seed Seed	decoction is applied on the affected area as a disinfectant Fractured bone: plant paste is applied as a poultice on the affected area and wrapped tightly with bamboo sticks and left as it is for 1 month Fever: paste of bark (100–150 g) is given orally once a day for 2 days Retention of urine: water emulsion is prepared in 1 L of water with 100 g of plant paste and drench once a day for 7 days Wound due to castration: seed dust is boiled in coconut oil and applied topically on the affected area thrice a day for 3 days Liver trouble: 2 or 3 seeds are fed once a week to strengthen liver function	4 3 3 2	buffalo, goat, sheep Bullock Cow Sheep, goat Goat
124 Sant SKM 125 Scoj SKM 126 Sch artic SKM 127 Sen Lf. s 128 Sen SKM 129 Drac (Wel Chri 130 Sess 131 Sess	bisy SKM77 htalum album L. M311 pparia dulcis L. ♥ M10 hoenoplectiella culata (L.) Lye ♥ M313 mecarpus anacardium SKM513 nna occidentalis (L.) Link	Glory Sandalwood Sweet-broom Jointed Sedge Marking nut	Santalaceae Plantaginaceae Cyperaceae Anacardiaceae	Bark Whole plant Seed Seed	Fractured bone: plant paste is applied as a poultice on the affected area and wrapped tightly with bamboo sticks and left as it is for 1 month Fever: paste of bark (100–150 g) is given orally once a day for 2 days Retention of urine: water emulsion is prepared in 1 L of water with 100 g of plant paste and drench once a day for 7 days Wound due to castration: seed dust is boiled in coconut oil and applied topically on the affected area thrice a day for 3 days Liver trouble: 2 or 3 seeds are fed once a week to strengthen liver function	3 3 2	Bullock Cow Sheep, goat Goat
125 Sch 125 Sch 126 Sch artic SKN 127 Serr L.f. 3 128 Senr SKN 129 Drac (Wel 130 Sesa 131 Sesa Sm.)	M311 pparia dulcis L. ♥ M10 noenoplectiella culata (L.) Lye ♥ M313 necarpus anacardium SKM513 nna occidentalis (L.) Link	Sweet-broom Jointed Sedge Marking nut	Plantaginaceae Cyperaceae Anacardiaceae	Whole plant Seed Seed	Fever: paste of bark (100–150 g) is given orally once a day for 2 days Retention of urine: water emulsion is prepared in 1 L of water with 100 g of plant paste and drench once a day for 7 days Wound due to castration: seed dust is boiled in coconut oil and applied topically on the affected area thrice a day for 3 days Liver trouble: 2 or 3 seeds are fed once a week to strengthen liver function	3	Sheep, goat Goat
126 Schu artic SKM 127 Serr L.f. S 128 Senri SKM 129 Drac (Wel Chri 130 Sess 131 Sess Sm.)	M10 noenoplectiella culata (L.) Lye ♥ M313 necarpus anacardium SKM513 nna occidentalis (L.) Link	Jointed Sedge Marking nut	Cyperaceae Anacardiaceae	Seed	Retention of urine: water emulsion is prepared in 1 L of water with 100 g of plant paste and drench once a day for 7 days Wound due to castration: seed dust is boiled in coconut oil and applied topically on the affected area thrice a day for 3 days Liver trouble: 2 or 3 seeds are fed once a week to strengthen liver function	2	Goat
artic SKM 127 Sem L.f. 1 128 Senu SKM 129 Drac (Wel Chri 130 Sesa 131 Sesa Sm.)	culata (L.) Lye ♥ M313 necarpus anacardium SKM513 nna occidentalis (L.) Link	Marking nut	Anacardiaceae	Seed	Wound due to castration: seed dust is boiled in coconut oil and applied topically on the affected area thrice a day for 3 days Liver trouble: 2 or 3 seeds are fed once a week to strengthen liver function		
L.f. s 128 Seni SKM 129 Drac (Wel Chri- 130 Sesa 131 Sesa Sm.)	SKM513 Inna occidentalis (L.) Link	Ū			Liver trouble: 2 or 3 seeds are fed once a week to strengthen liver function	3	Cow
129 Drac (Wel 130 Sesa 131 Sesa Sm.)		Antbush	Fabaceae				
(Wel Chri: 130 Sess 131 Sess Sm.)				Root	Diarrhea: root (5–7 g) paste is given orally twice a day for 5 days	5	Sheep
130 Sesa 131 Sesa Sm.)	icaena angolensis elw. ex Carrière) Byng & ristenh. SKM110	Spear Sansevieria	Asparagaceae	Root	Swelling wart: root paste is applied twice a day on the affected area till the cure	2	Goat
Sm.)	samum indicum L.	Sesame	Pedaliaceae	Seed	Retention of milk: seed (200 g) paste is soaked in water along with mustard cake for 6–8 h and given orally once a day on alternate days for a week	6	Milch buffalo
	seli diffusum (Roxb. ex .) Santapau & Wagh ♠ M788	Indian celery	Apiaceae	Whole plant	Urinary incontinence: a bunch of freshly collected plants in its fruiting stage is given orally once a day till cured	2	Cow
	<i>ilax ovalifolia</i> Roxb. ex 0on SKM201	Kumarika	Smilacaceae	Root	1) Body ache: root paste is mixed with mud of termite hill and applied on the affected area	3	Bullock
				Leaf	2) Indigestion: fresh leaves are chopped and fed once in the morning for 15 days	2	Sheep
	<i>anum violaceum</i> Ortega M119	Indian Nightshade	Solanaceae	Whole plant	Poisoning of grazing animal: one plant is slightly toasted first and then made into small pieces and fed immediately along with the cattle feed	5	Cow, bullock, buffalo, horse
	anum sisymbriifolium n. SKM29	Sticky nightshade	Solanaceae	Whole plant	Infectious disease: one mature plant in its fruiting stage is collected, ground finely, and	6	Cow
135 Sola SKN	anum torvum Sw. 🕈	Turkey Berry	Solanaceae	Fruit	given thrice a week Bloat: 9–11 pieces of ripe fruits are given once a day for 3 days	2	Sheep, goat

SI. No. of Formulations	Scientific name and voucher specimen number	Common name	Family	Parts used	Health conditions treated, mode of remedy preparation, and its administration	Number of citations of each formulation	Animal treated
136	<i>Soymida febrifuga</i> (Roxb.) A. Juss. SKM99	Indian Redwood	Meliaceae	Bark	1) Dysentery: juice is prepared from freshly collected bark and	7	Cow
				Leaf	given twice a day for 3 days 2) Retention of placenta: nine leaves are fed in the first morning for 2 days	3	Cow
137	Sphaeranthus indicus L. SKM901	East Indian Globe Thistle	Asteraceae	Whole plant	Wound: plant paste is applied as a poultice on the affected area	5	Bullock
138	Strychnos nux-vomica L. SKM402	Nux vomica	Loganiaceae	Bark	Bloody dysentery: 5–10 g stem bark is made into a paste with common salt and fed along with cattle fed once a day till cured	4	Cow
39	<i>Swertia chirayita</i> (Roxb.) H.Karst	Chirayata	Gentianaceae	Whole plant	Constipation: certain amount of dried plant along with rock salt is made into powder and given twice a day for several days	6	Cow, buffald
140	<i>Tamarindus indica</i> L. SKM211	Tamarind	Fabaceae	Fruit pulp	Food poisoning: fruit pulp (250 g) is mixed with 2 L of water and given immediately	5	Cow
141	<i>Tamilnadia uliginosa</i> (Retz.) Tirveng & Sastre SKM1138	Divine Jasmine	Rubiaceae	Fruit	Dysentery: one teaspoon full of dust of mature fruit is given once in the morning for 3 days	2	Goat
42	Termitomyces heimii Natarajan ♠ SKM124	Termite mound mushroom	Lyophyllaceae	Whole fruit body	General weakness: dust is given with rice bran once a day thrice a week for 1 month	2	Bullock, buffalo
43	<i>Tinospora sinensis</i> (Lour.) Merr. SKM251	Heart-leaved moonseed	Menispermaceae	Stem	Poor lactation: mature stem (500 g) is boiled with particulate rice and fed daily for 10–15 days	5	Milch cow
44	Trianthema portulacastrum L. SKM909	Desert horsepurslane	Aizoaceae	Leaf	Opacity of cornea: leaf juice is applied on the affected eye till cured	2	Goat, sheep
45	Tribulus terrestris L. ♥ SKM710	Puncture Vine	Zygophyllaceae	Leaf	Bloat: fresh leaves are fed with a pinch of rock salt twice a day for 3 days	3	Sheep
46	<i>Typhonium trilobatum</i> (L.) Schott ♥ SKM811	Bengal Arum	Araceae	Tuber	Swelling wart: tuber paste applied on the affected area twice a day for 5 days	4	Goat
47	Urena lobata L. SKM304	Caesarweed	Malvaceae	Root	Body lice: juice made from fresh root is applied on the whole body once a day for consecutive 3 days	3	Cow
48	Uraria lagopoides (L.) DC. ♦ SKM612	Hare Foot Uraria	Fabaceae	Whole plant	Diarrhea of small ruminant: whole plant is chopped finely and fed once in the evening for 3–5 days	2	Goat
49	<i>Vanda tessellata</i> (Roxb.) Hook. ex G.Don SKM451	Grey orchid	Orchidaceae	Aerial root	Swelling wart: root made into a paste and applied topically on the affected area once a day for 7 days	2	Goat
50	Holarrhena pubescens Wall. ex G.Don SKM03	Bitter Oleander	Apocynaceae	Seed	Fever with stomach problems and pulmonary congestion: seeds (<i>Indrajob</i>) are made into a paste along with potassium nitrate (4:1) and administered twice a day for 5 days	2	Cow
151	<i>Xanthium strumarium</i> L. SKM301	Rough cocklebur	Asteraceae	Leaf	Retention of urine: leaves are made into a paste along with	3	Cow

SI. No. of Formulations	Scientific name and voucher specimen number	Common name	Family	Parts used	Health conditions treated, mode of remedy preparation, and its administration	Number of citations of each formulation	Animal treated
152	Ziziphus nummularia (Burm.f.) Wight and Arn. ♥	Wild jujube	Rhamnaceae	Leaf	poultice on the lower abdomen once a day for 5–7 days Rhinorrhoea: dried leaves are fired to get smoke in the	9	Cow
	SKM48				cowshed where the affected cow is tied for a few hours		
153	Ziziphus oenoplia (L.) Mill. SKM57	Jackal jujube	Rhamnaceae	Bark	Suppurating wound: freshly collected bark (250 g) is soaked in water overnight, and the next morning, the wound is washed with this water. This practice is continued daily till cured	2	Bullock
В	Polyherbal formulations (n = 110)	-	_	-	-	_	_
154	Abrus precatorius L. Bambusa bambos (L.) Voss.	_	_	Seed Leaf	Loose motion: 4-5 seeds of <i>A.</i> precatorius are given with bamboo leaves once a day for 2- 3 days	7	Goat
155	Abrus precatorius L.▲ Bambusa bambos (L.) Voss.	-	_	Seed Leaf	Diarrhea and dysentery: 4- 5 <i>Abrus</i> seeds are made into paste along with 100 g bamboo leaves and little amount of feather of <i>Coracias benghalensis</i> L. (Indian roller, "Nilkantha"), applied orally once a day for 3 days	16	Cow
156	Leonotis nepetifolia (L.) R.Br. ▲ Abrus precatorius L.	_	_	Root Root	Mastitis: roots of <i>L. nepetifolia</i> and <i>A. precatorius</i> (2:1) is made into a paste and applied as a poultice on the mammary gland	2	Milch cow
157	Abrus precatorius L. Piper nigrum L.	– Black pepper	— Piperaceae	Root Fruit	twice a day for 3 days Cold and cough: 5 g root of <i>A.</i> <i>precatorius</i> and 21 grains of black pepper are made into a paste and given once a day in empty stomach in the morning for consecutive 3 days	2	Goat, sheep
158	Senegalia catechu (L.f.) P.J.H.Hurter and Mabb. <i>Piper cubeba</i> L.f.	— Java pepper	— Piperaceae	Latex Root	Loose motion: dried latex of catechu (200 g), chalk (1 kg), and iron sulfate (200 g) are ground into powder separately and then mixed with root powder of <i>Piper cubeba</i> (200 g) and administered twice a day for 2-3 days. Simultaneously with this administration, the paste of sunned rice is given once a day. Dose: for goat – 5 to 10 g, for cow – 50 g or more and buffalo-	2	Bullock, buffalo
159	Aegle marmelos (L.) Corrêa SKM101 Vachellia nilotica subsp. indica (Benth.) Kyal. and Boatwr.	Stone apple	Rutaceae —	Bark Bark	100 g or more Poor health: a decoction is prepared from bark of <i>A.</i> <i>marmelos</i> (250 g), bark of <i>V.</i> <i>nilotica</i> subsp. <i>indica</i> (250 g), bark of <i>A. salvifolium</i> (150 g),	2	Cow, bullock
	Alangium salviifolium (L.f.) Wangerin ♥ SKM145	-	_	Bark	bark of <i>A. nilotica</i> (150 g), rhizome of <i>N.</i> (100 g), and and		
	Azadirachta indica A. Juss.	_	_	Bark	whole plant of <i>T. natans</i> (100 g)	(Continued o	n following page

No. of Formulations	Scientific name and voucher specimen number	Common name	Family	Parts used	Health conditions treated, mode of remedy preparation, and its administration	Number of citations of each formulation	Animal treated
	<i>Nelumbo nucifera</i> Gaertn. SKM152	Indian lotus	Nelumbonaceae	Rhizome	or tuber of <i>P. tuberosa</i> (200 g). This preparation is used as a		
	Trapa natans L. SKM306 Pueraria tuberosa (Willd.) DC.	Water nut —	Lythraceae —	Whole plant Tuber	tonic and given once a day for 7–10 days		
160	Achyranthes aspera L. ▲ Nigella sativa L.	_	-	Root Seed	Fever of gravid cow: roots of Achyranthes – 2 to 3 pieces	11	Gravid cow
	Aloe vera (L.) Burm.f. SKM40	 Aloe	_ Asphodelaceae	Leaf	(5–7 cm long), 2 spoonfuls of seeds of <i>Nigella sativa</i> are ground together into a paste and fed along with mucilaginous extract of <i>Aloe vera</i> leaf (locally known as " <i>Musabbar</i> ") twice a		
61	Achyranthes aspera L.	_	_	Root	day for 2-3 days Fever: root of one mature A.	13	Bullock
	Piper nigrum L.	_	_	Fruit	aspera plant and 9 grains of black pepper are made into a paste and mixed with water to be fed twice a day for 5–7 days	10	Duitor
62	Solanum glaucophyllum Desf. SKM193	Waxyleaf Nightshade	Solanaceae	Stem	Fever: three pieces of dried stem of <i>S. glaucophyllum</i> (5 cm),	3	Cow
	Scoparia dulcis L. Achyranthes aspera L.	_	_	Whole plant Root	whole plant of <i>S. dulcis</i> (100 g), and root of <i>A. aspera</i> (50 g) are made into a paste and given orally twice a day for 7 days		
63	Achyranthes aspera L. Solanum virginianum L. SKM115	— Surattense nightshade	— Solanaceae	Root Root	Fever of heifer (immature cow): roots of <i>Achyranthes</i> and <i>S.</i> <i>surattense</i> (3:1) are made into a paste and given orally once a day for 3 days	5	Heifer
64	Pleurolobus gangeticus (L.) J.StHil. ex H.Ohashi and K.Ohashi ♥ SKM171 Achyranthes aspera L. Piper nigrum L.	Sal Leaved Desmodium —	Fabaceae 	Whole plant Root Fruit	Hemorrhagic septicemia (HS): one entire plant of <i>Pleurolobus</i> , 5–7 g of <i>Achyranthes</i> roots, and 21 grains of black pepper are made into a paste together, fed	9	Cow
	nper ngrun L.			Tut	along with old molasses once a day till the cure		
65	Adiantum philippense subsp. philippense 🔶 SKM90	Maidenhair fern	Pteridaceae	Whole plant	Fever: a handful of freshly collected whole plant of <i>A. philippense</i> subsp. <i>philippense</i>	3	Goat, shee
	Piper nigrum L.	_	-	Fruit	is given orally along with black pepper once a day till the cure		
66	<i>Aerva javanica</i> (Burm. f.) Juss. ex Schult	-	_	Shoot	Lameness in the hind leg due to stiffness of medial collateral	3	Bullock
	Eulophia explanata Lindl. SKM200	Flattened Eulophia	Orchidaceae	Bulb	ligament (" <i>Shir-taan"</i>): bulbous root of <i>E. explanata</i> , tender		
	Andrographis paniculata (Burm.f.) Nees	_	_	Shoot	shoot of <i>A. javanica</i> , aerial part of <i>A. paniculata</i> , soil of crab hole, and little amount of camphor are ground together and mixed well, heated slightly, and applied as a poultice on the affected leg twice a day for 5–7 days		
167	<i>Ouret lanata</i> (L.) Kuntze SKM123 <i>Curcuma longa</i> L.	Aerva	Amaranthaceae 	Whole plant Rhizome	Wound in the large intestine: whole plant of <i>A. lanata</i> (100 g) is made into a paste along with	3	Bullock
	ourcuma lunga L.	-	-	nnizone	made into a paste along with		
	Nigella sativa L.	_	_	Seed	10 g of freshly collected turmeric		

SI. No. of Formulations	Scientific name and voucher specimen number	Common name	Family	Parts used	Health conditions treated, mode of remedy preparation, and its administration	Number of citations of each formulation	Animal treated
168	Ouret lanata (L.) Kuntze ♥ Curcuma longa L. Nigella sativa L.	_ _ _		Whole plant Rhizome Seed	(<i>T. ammi</i>) and administered orally twice a day for 7 days Foot and mouth disease (FM): 200 g of <i>A. lanata</i> plant is made into a paste along with freshly collected turmeric (50 g) and black cumin seed (5 g), given orally as well as applied topically on the affected area once a day	3	Cow, bullock, buffalo
169	Alangium salviifolium (L.f.)	_	_	Bark	till cured Retention of the placenta:	2	Cow
	Wangerin <i>Bombax ceiba</i> L.	-	-	Flower	powder of dried flowers of <i>B.</i> ceiba (10 g) is mixed with the powdered stem bark (5 g) of <i>A.</i> salviifolium and given to the animal for quick expulsion of the placenta after vaginal delivery of the newborn		
170	Myristica fragrans Houtt. Amaranthus spinosus L.	Nutmeg —	Myristicaceae —	Fruit Stem	Body ache: five fruits of <i>Myristica</i> and 250 g of <i>Amaranthus</i> stem are made into a paste and applied as a poultice on the affected body part. Before this practice, the affected area is compressed with hot saline water twice a day, and simultaneously an Ayurvedic product is known as " <i>Chobchini/</i> <i>Topchini</i> " is fed along with sugar in the quantity of 5 g once in a day	2	Bullock, buffalo
171	Amaranthus spinosus L. Piper nigrum L. Brassica nigra (L.) W.D.J.Koch SKM26	– – Black mustard	– – Brassicaceae	Root Fruit Seed	Fever: root of <i>Amaranthus</i> – 2 pieces (6-7 cm long), mustard seed (50 g), and 21 grains of black pepper are ground together and mixed with holy water. The mixture is then administered once a day for at least 3 days	2	Cow
172	Lysimachia arvensis (L.) U.Manns and Anderb. SKM721 <i>Curcuma longa</i> L.	Scarlet pimpernel —	Primulaceae —	Whole plant Rhizome	Throat sore: whole plant of <i>L.</i> <i>arvensis</i> (500 g) made into a paste with 100 g of fresh <i>Curcuma</i> and applied topically on the affected area twice a day for 3–5 days followed by hot compress	2	Bullock
173	Ananas comosus (L.) Merr. SKM323 Piper nigrum L.	Pineapple —	Bromeliaceae —	Leaf Fruit	Helminthiasis: 250 g of leaf is made into a paste and given with 9–21 grains of black pepper once at night for consecutive	5	Bullock
174	Solanum virginianum L. Andrographis paniculata (Burm.f.) Nees Piper nigrum L. Trachyspermum ammi (L.) Sprague	_ _ _	_ _ _ _	Root Shoot Fruit Fruit	5 days High fever: an entire mature plant of <i>A. paniculata</i> and one- piece of root (5 cm) of <i>S.</i> <i>surattense</i> are made into a paste along with 10 g of black pepper and 10 g of Ajwain. To mature one, this whole mixture of plant	4	Cow

SI. No. of Formulations	Scientific name and voucher specimen number	Common name	Family	Parts used	Health conditions treated, mode of remedy preparation, and its administration	Number of citations of each formulation	Animal treated
					paste is given once a day for 3 days		
175	Andrographis paniculata (Burm.f.) Nees	_	_	Whole plant	Snakebite: one mature plant and 21 grains of black pepper are	9	Bullock
	Piper nigrum L.	_	_	Fruit	made into a paste and mixed with water to make a water emulsion; orally		
76	Andrographis paniculata (Burm.f.) Nees	-	_	Shoot	Foot and mouth disease (FM): dried aerial part of one mature	4	Cow, bulloc
	Curcuma longa L.	_	_	Rhizome	plant is made into a paste along with fresh turmeric (5 g) and given orally mixed with old molasses once a day for 7 days		
77	<i>Aristolochia indica</i> L. SKM63	Indian Birthwort	Aristolochiaceae	Root	Dyspepsia of the calf: 15–20 g of <i>Aristolochia</i> root, 5 g of clove,	3	Heifer
	<i>Syzygium aromaticum</i> (L.) Merr. and L. M. Perry	Clove	Myrtaceae	Flower bud	and 5 g of black pepper are crushed and fed along with the		
	Piper nigrum L.	-	_	Fruit	cattle feed twice a day for a few days		
78	Aristolochia indica L. Piper nigrum L.		-	Root Fruit	Snakebite: three pieces of the root of <i>Aristolochia</i> (5–6 cm in size) are made into a paste along with 21 grains of black pepper and given orally twice a day after an interval of 8 h	17	Bullock
79	Asparagus racemosus Willd. Piper nigrum L.	_	-	Root Fruit	Haematuria: fresh root is given with black pepper	7	Gravid cow
80	Alstonia scholaris (L.) R. Br Piper nigrum L.	_	-	Bark Fruit	Loose motion: decoction is prepared from 100 g of <i>Alstonia</i> bark and 9 grains of black pepper, given orally twice a day for 3 days	4	Bullock
81	Alstonia scholaris (L.) R. Br Piper nigrum L.	_	_	Bark Fruit	Helminthosis: 250 g of <i>Alstonia</i> bark, 21 grains of black pepper, and a pinch of rock salt are made into a paste, given orally once at night for 7 days	3	Goat, sheep
82	Azadirachta indica A. Juss Curcuma longa L.	_	_	Leaf Rhizome	Dysentery: leaves of <i>Azadirachta</i> and rhizome of <i>Curcuma</i> (4:1) are made into a paste by maintaining some holly rituals and given orally twice a day for 3 days	9	Cattle
83	<i>Azanza lampa</i> s (Cav.) Alef. SKM435	Common mallow	Malvaceae	Root	Poor lactation: 3-4 pieces of <i>Azanza</i> root (5 cm) and 11 grains	3	Milch cow
	Piper nigrum L.	_	-	Fruit	of black pepper are made into a paste and given once a day for 15 days		
84	Barleria prionitis L. Piper nigrum L.	Ξ	Ξ	Shoot Fruit	Post-partum debility: the plant parts like 250 g shoot of <i>B.</i> <i>prionitis</i> and 21 grains of black pepper are ground together to prepare a paste and administered orally twice a day for 1 month	3	Cow
185	Biophytum sensitivum (L.) DC. ♥ SKM640	_	-	Root	Stop mastication: 3-4 roots (5 cm) are fed with 21 grains of	2	Bullock
	Piper nigrum L.	_	-	Fruit	black pepper once a day for at	(Continued o	n following pa

SI. No. of Formulations	Scientific name and voucher specimen number	Common name	Family	Parts used	Health conditions treated, mode of remedy preparation, and its administration	Number of citations of each formulation	Animal treated
					least 7 days to regularize the digestion process		
186	<i>Boerhavia diffusa</i> L. SKM165	Red Spiderling	Nyctaginaceae	Stem	Post-parturition bleeding: 100 g of the freshly collected stem of	4	Buffalo
	Piper nigrum L.	_	_	Fruit	<i>B. diffusa</i> is made into a paste along with 9–11 black pepper and fed once a day for 3 days		
187	Vitex negundo L. SKM208	Chinese chaste tree	Lamiaceae	Leaf	Body swelling due to cold (<i>Jol-sannipat</i>): leaf of <i>Vitex</i> , leaf of	6	Bullock
	Datura stramonium L.	_	_	Leaf	Datura, and shoot of B. vitis		
	Breynia vitis-idaea (Burm.f.) C.E.C.Fisch. ✦ SKM27	Indian snowberry	Phyllanthaceae	Shoot	idaea (2:2:1) are made into a paste and mixed with the soil of crab hole or sunned rice (<i>Atop- chal</i>), heated for some time, and lukewarm paste is applied as poultice throughout the body twice a day		
188	<i>Kalanchoe pinnata</i> (Lam.) Pers. SKM55	Cathedral bells	Crassulaceae	Leaf	Dysuria (retention of urine and difficulty in micturition): leaves of	6	Cow
	Piper nigrum L.	_	_	Fruit	<i>B. pinnatum</i> (9–12 pieces) and 9–21 grains of black pepper are made into a paste and given orally twice a day for 7–10 days		
89	<i>Blumea lacera</i> (Burm.f.) DC.	_	_	Leaf	Cough: 5–6 leaves of <i>B. lacera</i> , 10 g of <i>T. ammi</i> , 10 g of <i>C.</i>	2	Heifer
	Trachyspermum ammi (L.) Sprague Curcuma longa L.	_	_	Fruit Rhizome	<i>longa</i> , or 25 g of <i>Z. officinale</i> are made into a paste and given orally in the morning and evening		
	Zingiber officinale Roscoe	— Ginger	— Zingiberaceae	Rhizome	of a day for 7 days		
190	Calotropis gigantea (L.) W.T.Aiton	—	— —	Leaf	Fever: 2-3 leaves are made into a paste along with 21 grains of	3	Cattle
	Piper nigrum L.	_	_	Fruit	black pepper and given orally twice a day for 3-5 days		
191	<i>Calotropis gigantea</i> (L.) W.T.Aiton	_	_	Root	Poisoning (<i>Sapure</i>): roots of <i>Calotropis</i> and black pepper (3:	3	Cow, bullock buffalo, goat
	Piper nigrum L.	_	_	Fruit	1) are made into a paste and administered along with card or whey in two ways—3/4 parts of the preparation is administered orally twice a day and 1/4 parts of the preparation is applied on the area showing inflammation or swelling due to any kind of poisoning		sheep
192	Calotropis procera (Aiton) W.T. Aiton SKM79	Sodom apple	Apocynaceae	Bark	Body swelling due to cold: bark of <i>C. procera</i> , leaves of	3	Bullock
	Jatropha curcas L. SKM373 Curcuma longa L.	Physic nut	Euphorbiaceae	Leaf	J. curcas, and fresh turmeric (C. longa) are made into a paste (2: 2:1) and applied as a poultice on		
	Gurcuma longa L.	_	_	Rhizome	2:1) and applied as a politice on the affected area once a day for 5–7 days		
193	<i>Catunaregam spinosa</i> (Thunb.) Tirveng. SKM681	Mountain pomegranate	Rubiaceae	Root	Urinary tract infection with slight fever: 10 g of the root of <i>C</i> .	2	Goat
	Piper nigrum L.	_	_	Fruit	spinosa is made into a paste and given with 9 grains of black pepper once a day for 7 days		
194	<i>Causonis trifolia</i> (L.) Mabb. and J.Wen	_	_	Whole plant	Swelling of the body due to cold (<i>Jol-sannipat</i>): whole plant of <i>C</i> .	9	Cow
	<i>Cuscuta reflexa</i> Roxb.	_	_	Whole plant	trifolia, C. reflexa, bark of T.	(Continued o	n following pag

SI. No. of Formulations	Scientific name and voucher specimen number	Common name	Family	Parts used	Health conditions treated, mode of remedy preparation, and its administration	Number of citations of each formulation	Animal treated
	<i>Terminalia arjuna</i> (Roxb. ex DC.) Wight and Arn. SKM129	Arjun tree	Combretaceae	Bark	<i>arjuna</i> (4:1:1) and sunned rice (<i>Atop-chal</i>) are made into a paste together, slightly heated, and then applied topically with the help of a brush made of palm-leaf base		
195	<i>Celastrus paniculatus</i> Willd. SKM312	Black Oil Plant	Celastraceae	Seed	Rheumatoid arthritis: seed oil of <i>C. paniculatus</i> and <i>S. indicum</i>	3	Cow
	Sesamum indicum L.	_	-	Seed	are mixed in equal proportion and applied externally throughout the affected leg twice a day for at least 15 days		
96	Cissus quadrangularis L.	_	_	Stem	Swelling wart: stem of C.	3	Buffalo
	Ficus religiosa L.	_	_	Root	quadrangularis, root bark of F.		
	<i>Terminalia arjuna</i> (Roxb. ex DC.) Wight and Arn.	_	_	Bark	religiosa and bark of <i>T. arjuna</i> are taken in equal amounts and made into a paste and applied as a poultice on the affected area and tied tightly with cloth and left as it is for a minimum of 15 days		
97	Cissus quadrangularis L.	_	_	Stem	Helminthosis: 100 g of Cissus	2	Buffalo
	Piper nigrum L.	_	_	Fruit	stem is made into a paste along with 9 grains of black pepper and fed once in the morning for 5–7 days		
98	Guilandina bonduc L.	_	_	Root	Retention of placenta: decoction	4	Cow
	Piper nigrum L.	_	_	Fruit	is prepared from 250 g root of <i>G.</i> <i>bonduc</i> and 21 grains of black pepper and given orally twice a day		
99	Capparis zeylanica L.	_	_	Leaf	Mastitis: leaf of C. zeylanica	2	Milch cow
	Piper nigrum L.	_	_	Fruit	(50 g) and 21 grains of black pepper are made into a paste together and given orally twice a day till the cure		
200	<i>Chamaecrista mimosoides</i> (L.) Greene SKM347	Feather-leaved Cassia	Fabaceae	Root	Stomach pain: 5 g of root paste of <i>Chamaecrista</i> is given with	2	Goat
	Piper nigrum L	-	-	Fruit	nine grains of black pepper twice a day for 5–7 days		2
01	Tragia involucrata L. SKM75	Indian stinging nettle	Euphorbiaceae	Root	Fever: the root of <i>Tragia</i> (50 g), fruit of <i>B. anthelmintica</i> (10 g),	3	Cow
	Baccharoides anthelmintica (L.) Moench	_	_	Fruit	and rock salt (5 g) are made into a paste and fed twice a day for 3 days		
202	<i>Chrysopogon zizanioides</i> (L.) Roberty SKM536	Vetiver grass	Poaceae	Root	Headache: mature root of <i>D.</i> stramonium is made into a paste	2	Bullock
	Cyperus rotundus L. SKM121	Java grass	Cyperaceae	Root	along with the roots of <i>C.</i> <i>zizanioides</i> and <i>C. rotundus</i> (2:1:		
	Datura stramonium L.	_	_	Root	1), applied as poultice on head twice a day for 2-3 days. In severe cases, little amount of horn dust of spotted deer is added with this preparation and applied in the same way		
203	Cissampelos pareira L.	_	-	Root	Dog bite: water emulsion is	9	Goat, sheep
	Piper nigrum L.	_	_	Fruit	prepared with root (10 g) paste		

SI. No. of Formulations	Scientific name and voucher specimen number	Common name	Family	Parts used	Health conditions treated, mode of remedy preparation, and its administration	Number of citations of each formulation	Animal treated
					and given orally thrice a day for 2 days		
204	Cissampelos pareira L. Piper nigrum L.	_	_	Leaf Fruit	Fever: 4–5 leaves are given along with nine grains of black pepper twice a day for 3 days	2	Calf
205	Cissampelos pareira L.	_	_	Whole plant	Poisoning (Aasor): a paste is	3	Milch cow
	Azadirachta indica A. Juss. Curcuma longa L.		_	Leaf Rhizome	prepared from the whole plant of <i>C. pareira</i> (250 g), leaf of <i>A. indica</i> (5 g), and fresh rhizome of <i>C. longa</i> (5 g) and applied topically all over the body		
206	Cocculus hirsutus (L.) W.Theob.	_	_	Leaf	Urinary incontinence: the leaf of <i>C. hirsutus</i> (100 g) is made into a	2	Cow
	Zingiber officinale Roscoe	_	_	Rhizome	paste along with a little bit of <i>Zingiber</i> and rock salt, given once in the morning for 10–15 days		
207	<i>Cocculus hirsutus</i> (L.) W.Theob.	_	_	Whole plant	Post-partum debility: an infusion is made from dried plants of <i>C</i> .	2	Cow
	<i>Soymida febrifuga</i> (Roxb.) A. Juss.	-	_	Bark	<i>hirsutus</i> and dried bark of <i>S.</i> <i>febrifuga</i> (3:1) and given orally once a day for 15 days		
208	<i>Holarrhena pubescens</i> Wall. ex G.Don	-	_	Seed	Bloat (<i>Dhonrabai</i>): 10 g seeds of <i>Wrightia (Indrajob)</i> , rhizome of	2	Bullock, buffalo
	Curcuma longa L.	_	_	Rhizome	<i>Curcuma</i> (250 g), molasses (500 g), and potassium nitrate (5 g) are crushed into a paste together and administered twice a day for a few days; simultaneously lukewarm water is drenched		
209	<i>Swertia chirayita</i> (Roxb.) H.Karst.	_	_	Whole plant	Fever with ruminal atony: dried whole plant of <i>S. chirayita</i>	2	Buffalo
	Curcuma longa L.	_	_	Rhizome	(25–30 g), rhizome of <i>Curcuma</i>		
	Tragia involucrata L. ♥ Piper nigrum L.	_	_	Root Fruit	(50 g), roots of <i>Tragia</i> (5–10 g), black pepper (10 g), and potassium nitrate (5 g) are made into a paste together and administered twice a day till recovery		
210	<i>Madhuca longifolia</i> (J.Koenig ex L.) J.F.Macbr. SKM187	Mahua tree	Sapotaceae	Bark	Body swelling due to poisoning (<i>Aasor</i>): bark of <i>M. longifolia</i> and rhizome of <i>C. longa</i> (8:1) is made	7	Bullock
	Curcuma longa L.	_	_	Rhizome	into a paste and applied both topically and orally at the same time of a day twice for 3 days		
211	<i>Murraya koenigii</i> (L.) Spreng. ♥ SKM985	Curry leaf tree	Rutaceae	Leaf	Drowsiness of small ruminants (<i>Jhimuni</i>): leaves of <i>M. koenigii</i>	6	Sheep, goa
	Curcuma longa L.	_	_	Rhizome	and fresh curcuma (4:1) are made into a paste and applied topically on the whole body for consecutive 7 days		
212	<i>Neolamarckia cadamba</i> (Roxb.) Bosser	_	_	Leaf	Constipation: leaves of <i>N.</i> <i>cadamba</i> (2 kg) and fresh	7	Cow
	Curcuma longa L.	_	_	Rhizome	rhizome of <i>C. longa</i> (100 g) are made into a paste, and it is fed with molasses (250 g) as a laxative twice a day for 2 days		

SI. No. of Formulations	Scientific name and voucher specimen number	Common name	Family	Parts used	Health conditions treated, mode of remedy preparation, and its administration	Number of citations of each formulation	Animal treated
213	Neolamarckia cadamba (Roxb.) Bosser SKM24	Burflower-tree	Rubiaceae	Leaf	Constipation: leaf of <i>N.</i> cadamba (1.5–2 kg), rhizome of	4	Buffalo
	Plantago ovata Forssk.	Psyllium	Plantaginaceae	Seed	Curcuma (250 g), seeds of		
	Curcuma longa L.	_	_	Rhizome	Plantago (250 g), and mustard		
	<i>Brassica nigra</i> (L.) K. Koch	_	_	Fruit	seed (10 g) are made into a paste and given once a day in case of constipation		
214	<i>Curcuma aromatica</i> Salisb. ♥ SKM86	Wild turmeric	Zingiberaceae	Rhizome	Food poisoning: rhizome of <i>C. aromatica</i> (10–15 g) is made into	2	Goat
	Piper nigrum L.	_	-	Fruit	a paste along with 9–21 grains of black pepper and fed thrice a day for consecutive 2 days		
215	Rotheca serrata (L.) Steane & Mabb. ♦ SKM315	Blue fountain bush	Lamiaceae	Root	Fever: one piece of root of <i>R.</i> serrata (5 cm of length), a little	2	Goat, sheep
	Zingiber officinale Roscoe	_	_	Rhizome	amount of ginger, and a		
	<i>Trachyspermum ammi</i> (L.) Sprague	_	_	Fruit	teaspoon of ajwain are made into a paste and given orally twice a day for 3 days		
216	<i>Clerodendrum indicum</i> (L.) Kuntze SKM88	Tubeflower	Lamiaceae	Stem	Snakebite: three pieces of the stem (5 cm of length) and 21	3	Cow
	Piper nigrum L.	_	_	Fruit	grains of black pepper are made into a paste and given orally as soon as possible		
217	Volkameria inermis L.	-	-	Leaf	Rheumatoid arthritis (Shimola	2	Cow
	Allium sativum L.	-	-	Bulb	rog): leaf of V. inermis (1 kg), 5		
	Ferula assa-foetida L.	Asafoetida	Apiaceae	Gum	cloves of garlic, and 5 g of asafoetida (<i>Go-hing</i>) are made into a paste and applied on the affected area of the leg twice a day for 7–9 days		
218	Clerodendrum infortunatum L.	_	_	Root	General weakness: an infusion is prepared from dried powder of	2	Cow, buffalo
	<i>Soymida febrifuga</i> (Roxb.) A. Juss.	_	_	Bark	root of <i>C. infortunatum</i> and <i>Soymeda</i> bark (1:4) and given once a day for at least 15 days		
219	<i>Colocasia esculenta</i> (L.) Schott	_	_	Corm	Stiffness of shoulder: bark of Litsea and corm of C. esculenta	2	Bullock, buffalo
	<i>Litsea glutinosa</i> (Lour.) C. B. Rob.	_	_	Bark	are made into a paste (1:1) and applied as a poultice on the affected area twice a day till the cure		
220	<i>Cynodon dactylon</i> (L.) Pers. SKM122	Bermuda grass	Poaceae	Whole plant	Dyspepsia of the calf: a bunch of <i>C. dactylon</i> and a little amount of	2	Calf
	Zingiber officinale Roscoe	_	_	Rhizome	ginger are made into a paste and fed with old molasses once a day for 15 days		
221	Datura stramonium L.	_	_	Root	Swelling of body due to	3	Cow, goat,
	Piper nigrum L.	_	_	Fruit	poisoning (<i>Sapure</i>): root of <i>Datura</i> and black pepper (3:1) are made into a paste and administered along with card or whey in two ways; 3/4 parts of the preparation is administered		sheep

(Continued on following page)

the preparation is administered orally twice a day and 1/4 parts of the preparation is applied on the area showing inflammation or swelling due to any kind of

poisoning

SI. No. of Formulations	Scientific name and voucher specimen number	Common name	Family	Parts used	Health conditions treated, mode of remedy preparation, and its administration	Number of citations of each formulation	Animal treated
222	Pleurolobus gangeticus (L.) J.StHil. ex H.Ohashi & K.Ohashi ♥	_	_	Whole plant	Bloody dysentery: 100–150 g of the plant along with 21 grains of black pepper is made into a	11	Cow
	Piper nigrum L.	_	_	Fruit	paste and given once a day for 3 days		
223	Grona triflora (L.) H.Ohashi & K.Ohashi SKM197	Three-flower tick-trefoil	Fabaceae	Root	Delayed onset of estrous cycle: the root of <i>G. triflora</i> is made into	2	Heifer
	<i>Tripidium bengalense</i> (Retz.) H.Scholz SKM209	Sweetcane	Poaceae	Stem	a paste and given with a tablespoon of concentrated juice of <i>S. bengalense</i> stem. This practice is repeated each morning for at least 15 days		
224	Dillenia pentagyna Roxb.	_	_	Leaf	Ulcer in the intestine: leaves (5-6	2	Heifer, goat,
	Piper nigrum L.	_	_	Fruit	pieces) are made into a paste along with 11 black pepper (<i>P.</i> <i>nigrum</i>) and fed once a day for 3 days		sheep
225	<i>Wattakaka volubilis</i> (L.f.) Stapf.	_	_	Stem	Liver trouble: stem of <i>W. volubilis</i> (10 cm) made into a paste along	3	Cow, bullock
	Curcuma longa L.	_	_	Rhizome	with fresh turmeric (C. longa) and		
	<i>Trachyspermum ammi</i> (L.) Sprague	_	_	Fruit	ajwain (<i>T. ammi</i>), given orally once a day for 5 days		
226	Wattakaka volubilis (L.f.) Stapf.	_	_	Leaf	Mastitis: 4-5 pieces of leaves of <i>W. volubilis</i> are made into a	3	Milch buffalo
	Curcuma longa L.	_	_	Rhizome	paste along with little fresh turmeric (<i>C. longa</i>), applied as poultice once a day till cured		
227	<i>Wattakaka volubilis</i> (L.f.) Stapf.	_	_	Stem	Haematuria: all the four parts, such as stem of <i>W. volubilis</i> ,	2	Cattle
	Curcuma longa L. Trachyspermum ammi (L.) Sprague	_	_	Rhizome Fruit	fresh rhizome of <i>C. longa</i> , fruits of <i>T. ammi</i> , and <i>C. sativum</i> seed (4:1:1:1), are made into a paste		
	Coriandrum sativum L.	_	_	Fruit	and given orally		
228	Drosera burmannii Vahl ♥ SKM324	Tropical sundew	Droseraceae	Whole plant	Infectious diseases: one or two freshly collected <i>Drosera</i> plants	3	Cow, buffalo
	Bambusa bambos (L.) Voss.	_	_	Leaf	are fed wrapping with bamboo leaves thrice a week during the onset of certain infectious diseases		
229	Echinops echinatus Roxb.	_	_	Roots	Stomachache: root of E.	5	Buffalo
	Scoparia dulcis L.	_	_	Whole plant	echinatus and whole plant of <i>S.</i> dulcis (2:1) is made into a paste, mixed with lukewarm water, and given orally once in the morning for 15 days		
230	<i>Leucas cephalotes</i> (Roth) Spreng. SKM15	Spider wort	Lamiaceae	Shoot	Rhinorrhoea (Sonra rog): freshly collected branches of both the	4	Cow
	Eclipta prostrata (L.) L. SKM13	False daisy	Asteraceae	Shoot	plant <i>Leucas</i> and <i>Eclipta</i> are taken in equal amount, made shade dry, and powdered, then mixed with mustard oil and vermilion. 2 spoonfuls of this preparation is administered in each pacel apoping twice a day		
231	<i>Glochidion multiloculare</i> (Rottler ex Willd.) Voigt		Phyllanthaceae	Bark	each nasal opening twice a day Stiffness of shoulder: barks of <i>G.</i> <i>multiloculare</i> and <i>M. longifolia</i> (2:	5	Bullock, buffalo
	SKM1123				1) are made into a paste and	(Continued o	n following page

SI. No. of Formulations	Scientific name and voucher specimen number	Common name	Family	Parts used	Health conditions treated, mode of remedy preparation, and its administration	Number of citations of each formulation	Animal treated
	<i>Madhuca longifolia</i> (J.Koenig ex L.) J.F.Macbr.	_	_	Bark	applied as a poultice on the affected shoulder thrice a day for 3-4 days		
232	<i>Hemidesmus indicus</i> (L.) R.Br. SKM827	Indian sarsaparilla	Apocynaceae	Root	Sore in the mouth: the root of <i>H.</i> <i>indicus</i> is made into a paste	3	Cow
	Curcuma longa L.	_	_	Rhizome	along with <i>C. longa</i> and smeared on the tongue and other affected areas of the oral cavity		
233	Leea asiatica (L.) Ridsdale ♥ SKM561	Asiatic Leea	Vitaceae	Root	Food poisoning: 20–25 g of the root is made into a paste with 21	2	Goat
234	Piper nigrum L. Vicia lens (L.) Coss. &	— Lentil	— Fabaceae	Fruit Seed	grains of black pepper and given orally once a day for 3 days Mastitis: seeds of <i>V. lens</i> are	2	Milch cow
	Germ. <i>Curcuma longa</i> L.	_	_	Rhizome	made into a paste along with <i>C.</i> <i>longa</i> and applied as a poultice on the painful udder thrice a day		
235	Leonotis nepetifolia (L.) R.Br.	_	-	Seed	till cured Infertility: 5 g seeds of <i>L.</i> <i>nepetifolia</i> are fed, wrapping	3	Buffalo
	Bambusa bambos (L.) Voss.	_	_	Leaf	with bamboo leaves once a day for regularizing the estrous cycle		
236	Lygodium flexuosum (L.) Sw. ♣ SKM180	Maidenhair creeper	Schizaeaceae	Root	Fever: little amount of roots is made into a paste along with 9	2	Goat
	Piper nigrum L.	_	_	Fruit	grains of black pepper and fed once a day for 3–5 days		
237	<i>Xenostegia tridentata</i> (L.) D.F.Austin & Staples SKM14	African morningvine	Convolvulaceae	Whole plant	Stomachache: entire <i>X.</i> <i>tridentata</i> plant (15–20 g) and 21 grains of black pepper are made	2	Goat
	Piper nigrum L.	_	_	Fruit	into a paste and given orally once a day in the morning for 3 days		
238	Nerium oleander L. Piper nigrum L.			Root Fruit	Swelling of the body due to poisonous bite (<i>Sapure</i>): the root of <i>Nerium</i> and black pepper (3:1) are made into a paste and administered, mixing with card or whey in two ways—3/4 parts of the preparation are administered orally twice a day and 1/4 parts of the preparation are applied on the area showing inflammation due to any kind of	3	Cow
239	Ochna obtusata DC. SKM816 Zingihar officiada Decesa	Ramdhan Champa	Ochnaceae	Root	poisoning High fever: root of <i>O. obtusata</i> (10–15 g) is made into a paste	5	Bullock
	Zingiber officinale Roscoe	_	_	Rhizome	along with a little amount of ginger and fed twice a day till cured		
240	Phyllodium pulchellum (L.) Desv. ♦ SKM460	Showy Desmodium	Fabaceae	Bark	Post parturition bleeding: stem bark of <i>D. pulchellum</i> and little	2	Cow
	Curcuma longa L.	_	_	Rhizome	amount of <i>C. longa</i> are made into a paste and given orally twice a day		
241	Zingiber officinale Roscoe	-		Rhizome	Post-partum weakness:	2	Cow
	Zingiber zerumbet (L.) Roscoe ex Sm Piper longum L.	Pinecone ginger Long pepper	Zingiberaceae Piperaceae	Rhizome Fruit	Preparation 1: rhizome of <i>Z</i> . zerumbet and <i>Z</i> . officinale and fruit of <i>Piper longum</i> are taken in		
	Piper cubeba L. f. 🔶		-	Root	equal amounts, made into		

SI. No. of Formulations	Scientific name and voucher specimen number	Common name	Family	Parts used	Health conditions treated, mode of remedy preparation, and its administration	Number of citations of each formulation	Animal treated
242	Plumbago zeylanica L.	Ceylon leadwort	Plumbaginaceae	Root	powder separately, and then mixed. Preparation 2: dried rhizomatous root of <i>P. cubeba</i> is also made into powder separately. A minimum of 5 g of powder from the preparation 1 and 5–8 g from preparation 2 are taken and mixed well, then administered orally twice a day for a few days Loose motion: root of <i>P.</i>	3	Goat, sheep
	SKM671				zeylanica (8-10 g), very little		
	Piper nigrum L.	_	_	Fruit	amount of fresh rhizome of C.		
	Curcuma longa L.	_	_	Rhizome	longa, and 9 grains of black pepper are made into a paste and given orally twice a day till cure		
243	Premna herbacea Roxb. SKM261	Stemless premna	Lamiaceae	Root	Bloat: 5 g of root and 21 grains of black pepper are made into a	3	Goat
244	Piper nigrum L Polygala crotalarioides	— Indian Milkwort	— Polygalaceae	Fruit Root	paste and given orally once in the evening for 3–5 days Dysentery: root of one plant is	5	Goat, sheep
277	BuchHam. ex DC. SKM227		r olygalaceae		made into a paste along with 9 grains of black pepper; 1/3rd of	0	Goat, shoop
	Piper nigrum L.	-	-	Fruit	it is given at a time thrice a day in an interval of one hour	_	
245	Rauvolfia serpentina (L.) Benth. ex Kurz SKM617	Indian snakeroot	Apocynaceae	Root	Poisonous bite: two pieces of roots (3–5 cm) and 21 grains of	3	Cow, buffalo
	Piper nigrum L.	—	_	Fruit	black pepper are made into a paste with holly water and fed instantly		
246	Ruellia tuberosa L. SKM316	Meadow Weed	Acanthaceae	Root	Blood dysentery: 4-5 pieces of roots (5–7 cm in length) of <i>R.</i>	3	Cow
	Piper nigrum L.	_	_	Fruit	tuberosa are made into a paste along with 21 grains of black pepper and given twice a day for 3 days		
247	<i>Ruellia prostrata</i> Poir. SKM417	Bell Weed	Acanthaceae	Whole plant	Swelling of the body due to poisonous effect: freshly	2	Cow
	Piper nigrum L.	_	_	Fruit	collected whole plant (200–250 g) is chopped finely and fed with 21 grains of black pepper		
248	Scoparia dulcis L. ♥ Ziziphus jujuba Mill. ♣	— Chinese jujube	— Rhamnaceae	Whole plant Shoot	Retention of placenta: two or three plants of <i>S. dulcis</i> are	2	Cow, buffalo
	SKM444 Trachyspermum ammi (L.)	_	_	Fruit	made into a paste along with one tender shoot of <i>Z. jujuba</i> , 5 g of ajwain (<i>T. ammi</i>), and		
	Sprague <i>Curcuma longa</i> L.	_	_	Rhizome	5 gm of turmeric (<i>C. longa</i>) and given orally once a day in the morning for 3 consecutive days		
249	Scoparia dulcis L. ♥ Solanum glaucophyllum	_	_	Whole plant Stem	Fever: a bunch of dried plants of <i>S. dulcis</i> and stem of <i>S.</i>	3	Cow
	Desf. Piper nigrum L.	_	-	Fruit	glaucophyllum are taken in a 3:1 ratio and made into a paste with black pepper (3–21 grains). The whole preparation is fed at a time once a day for 3 consecutive days		

SI. No. of Formulations	Scientific name and voucher specimen number	Common name	Family	Parts used	Health conditions treated, mode of remedy preparation, and its administration	Number of citations of each formulation	Animal treated
250	Shorea robusta Gaertn. SKM81	Sal tree	Dipterocarpaceae	Bark	Diarrhea: 250 g of the bark of <i>S. robusta</i> is made into a paste with	2	Cow
	Piper nigrum L.	_	_	Fruit	21 grains of black pepper and given orally once a day till cure		
251	<i>Sida cordifolia</i> L. ♥ SKM190	Heart-leaf Sida	Malvaceae	Stem	Loose motion: stem of S. cordifolia is made into a paste	7	Calf, goat, sheep
	Cuminum cyminum L.	Cumin	Apiaceae	Seed	along with cumin seed (C. cyminum) soaked water and administered orally once a day for consecutive 3 mornings		
252	Sida rhombifolia L. SKM294	Arrowleaf sida	Malvaceae	Root	Fever: a paste is made with 10–15 g of <i>S. rhombifolia</i> root	8	Calf, goat, sheep
	Piper nigrum L.	_	_	Fruit	and 9 grains of black pepper and fed along with mustard cake		
253	53 Smilax ovalifolia Roxb. ex — — — D.Don Piper nigrum L. — — —		Root	Bloody dysentery: root paste (5–10 g) is administered with	5	Cow	
	Piper nigrum L.	_	_	Fruit	9–21 pieces of black pepper (according to age) once a day for 3 days		
254	<i>Spondias pinnata</i> (L. f.) Kurz SKM307	Hog plum	Anacardiaceae	Bark	Fever: 100 g of bark of <i>S.</i> <i>pinnata</i> and 10–15 g of stem of	2	Bullock
	Solanum glaucophyllum Desf.	_	_	Stem	S. glaucophyllum are ground along with black pepper (3–21)		
	Piper nigrum L.	_	_	Fruit	and given orally twice a day for 3 days		
255	H.Karst.	_	_	Whole plant	Fever: dried plant of <i>S. chirayita</i> (5–8 g), root of <i>T. involucrata</i> (5-	4	Buffalo, goat
	Piper nigrum L.	_	_	Root Fruit	6 pieces), fruit of black pepper (for goat, 5–15 pieces; for cow, 9–45 pieces; for buffalo, 15–61 pieces). Fixed amounts of all these three plant parts are made into a paste and given twice (morning and evening) a day till cure		
256	D.Don Piper nigrum L. – – – Spondias pinnata (L. f.) Hog plum Anacardiaceae Kurz SKM307 Solanum glaucophyllum – – – Desf. Piper nigrum L. – – – Swertia chirayita (Roxb.) – – – H.Karst. Tragia involucrata L. – – – Piper nigrum L. – – – Piper nigrum L. – – – Tracca leontopetaloides (L.) Indian Arrow Dioscoreaceae Root – – Terminalia chebula Retz. Myrobalan Combretaceae Curcuma longa L. – – Piper nigrum L. – – – Trospora sinensis (Lour.) – – –		Tuber Fruit	Diarrhea: tuber (10–15) is made into a paste with 9–11 grains of black pepper and given orally	3	Buffalo	
257	Terminalia chebula Retz.	Myrobalan	Combretaceae	Fruit	once a day for 3 days Liver trouble with sore in	3	Bullock
	0	-		Rhizome Fruit	intestine: 5-6 mature fruits of <i>T. chebula</i> , 5 g fresh rhizome of <i>C. longa</i> , and 9–21 grains of black pepper are made into a paste with holly water and fed once a day for 7 days		
258	Merr.	_	_	Stem	Fever with breathing trouble: stem of <i>T. sinensis</i> and rhizome	3	Bullock
	Zingiber officinale Roscoe	_	_	Rhizome	of <i>Z. officinale</i> are made into a paste in a 5:1 ratio and given orally once a day for 9–11 days		
259	Tragia involucrata L. Piper nigrum L.	_	_	Root Fruit	Fever: roots of <i>Tragia</i> and fruits of <i>Capsicum</i> or black pepper are	4	Cow, bullock buffalo
	Capsicum annuum L. SKM127	— Chili	— Solanaceae	Fruit	crushed together to make a paste and given with cattle feed once or twice a day (as per cow's age) for 2-3 days. Dose: for adult cow, root of <i>Tragia</i>		Junalo

SI. No. of Formulations	Scientific name and voucher specimen number	Common name	Family	Parts used	Health conditions treated, mode of remedy preparation, and its administration	Number of citations of each formulation	Animal treated
					(30–35 cm), <i>Capsicum</i> (5-6		
260	<i>Ventilago denticulata</i> Willd. SKM106	Red creeper	Rhamnaceae	Shoot	pieces), or <i>Piper</i> (10–12 pieces) Diarrhea: 3-4 tender shoots (where leaf number will be 5) are	3	Bullock
	Piper nigrum L.	_	_	Fruit	made into a paste along with black pepper and given orally once in the morning for 3		
261	Zingiber officinale Roscoe	_	_	Rhizome	consecutive days Bloat (<i>Dhonrabai</i>): rhizome of	3	Cow
	Trachyspermum ammi (L.) Sprague	_	_	Fruit	<i>Zingiber</i> (25 g), fruits of <i>Trachyspermum</i> (25 g), salt (25 g), and molasses (25 g) are ground into paste, and then administered twice a day for 2- 3 days	0	Cow
262	Zingiber officinale Roscoe	_	_	Rhizome	Gut erosion, pulmonary	2	Cow, buffalo
	Zingiber zerumbet (L.) Roscoe ex Sm. ♠	_	_	Rhizome	congestion, foot rot, and any kind of poisoning of the cattle:		
	Piper nigrum L.	-	_	Fruit	rhizomes of <i>Z. officinale</i> and <i>Z. zerumbet</i> are made into a paste along with the fruits of <i>P. longum</i> in a 2:1:1 ratio and administered orally twice a day for 5–7 days		
263	Ziziphus jujuba Mill.	_	_	Shoot	Diarrhea: three pieces of tender	9	Cow
	Piper nigrum L.	-	_	Fruit	shoots of <i>Z. jujuba</i> are made into a paste along with 9–21 grains of black pepper (<i>P. nigrum</i>) and mixed with water; oral: twice for 3 days		
0	Magico-religious belief (n = 12)	-	_	_	_	-	_
264	Abutilon indicum (L.) Sweet ♦ SKM01	Monkey bush	Malvaceae	Root	Watering of eyes: a small piece of root is touched on the affected eye thrice at a time, then that root piece is touched on the ground and is dipped in a certain site of a nearby pond situated corresponding to the side (left/	4	Cow
					right) of the affected eye. It is performed on three consecutive Sundays of a month. A regular compress of steam vapor is		
265	Abutilon indicum (L.) Sweet	_	_	Stem	right) of the affected eye. It is performed on three consecutive Sundays of a month. A regular	4	Milch cow
	Abutilon indicum (L.) Sweet Adiantum philippense subsp. philippense ♦	_	_	Stem Rhizome	right) of the affected eye. It is performed on three consecutive Sundays of a month. A regular compress of steam vapor is given simultaneously Unusual aggressiveness (during milking): a dried stem is tied and hung around the neck with a	4	Milch cow Milch cow
265 266 267	Adiantum philippense	_	-		right) of the affected eye. It is performed on three consecutive Sundays of a month. A regular compress of steam vapor is given simultaneously Unusual aggressiveness (during milking): a dried stem is tied and hung around the neck with a black thread Sudden decrease in milk production: a little bunch of dried rhizomatous root is tied around the neck with a red thread Weakness: a bulbil is hung on the neck with a piece of black		
266	Adiantum philippense subsp. philippense 🔶	_	-	Rhizome	right) of the affected eye. It is performed on three consecutive Sundays of a month. A regular compress of steam vapor is given simultaneously Unusual aggressiveness (during milking): a dried stem is tied and hung around the neck with a black thread Sudden decrease in milk production: a little bunch of dried rhizomatous root is tied around the neck with a red thread Weakness: a bulbil is hung on	2	Milch cow

SI. No. of Formulations	Scientific name and voucher specimen number	Common name	Family	Parts used	Health conditions treated, mode of remedy preparation, and its administration	Number of citations of each formulation	Animal treated
					the neck of cattle to combat evil forces		
270	Musa paradisiaca L. — — —		Leaf	Dysentery: apical part of a tender leaf is wrapped with a piece of cloth smeared with fresh curcuma paste and tied on any of the back legs with black colored ribbon	2	Gravid cow	
271	<i>Neptunia prostrata</i> (Lam.) Baill. SKM551	Water Mimosa	Fabaceae	Stem			Cow, bullock
272	Streblus asper Lour. SKM203	Siamese rough bush	Moraceae	Leaf	Opacity of cornea: 21 leaves are touched on the affected eye and then dipped in a certain site of a nearby pond	2	Cow
273	Semecarpus anacardium L.f.	_	_	Latex	Lameness in the hind leg (<i>Shir-taan</i>): latex come out of a freshly collected fruit is touched at the base of the hoof of the front legs, horns, and tail	5	Bullock
274	Swietenia macrophylla King. SKM624	Broad-leafed Mahogany	Meliaceae	Fruit	Miscarriage: for the safety of the fetus and to prevent miscarriage, dried fruit of <i>Swietenia</i> is tied around the neck of the pregnant cow with a red ribbon	2	Gravid buffalc
275	Tragia involucrata L.	_	_	Root	Maggot infested wounds (between hooves and in genital openings): a piece of root is tied with red colored thread and hung around the neck of affected cattle. This practice is done only on Sunday and Tuesday of the week	7	Cow

categories based on the *emic* perception of the participants as consulted during focus group discussion.

Fic value was determined for all the 20 diseases categories, ranging from 0.4 to 0.83 (**Table 2**). Among the recorded disease categories, six categories such as skeletal disorders, helminthiasis, urinary disorders, poisonous effect, retention of milk, and enteric diseases showed very high Fic value (≥ 0.8); that is, the value is significantly closer to 1, which means there is a greater consensus among the participants. Eleven disease categories were found to have moderate Fic value (≥ 0.6 to $^{\circ}0.8$). Moreover, three disease categories such as rheumatic disorder (0.57), ophthalmic disorder (0.53), and general health weakness (0.4), have scored low Fic value (< 0.6).

The fidelity level or FL values have been determined for all the recorded species used in those 20 diseases categories. Among the recorded plant species, only 23 EVM plants have been identified here as the most important species in the respective disease condition according to their FL value (**Table 2**).

Further, 68 EVMPs have been considered, which were cited by at least 5% of the participants (FC \leq 7) for further ranking after

comparing the numerical values of frequency of citation (FC), use reports (UR), and the number of uses (NU) and based on the score of CV index (**Table 3**). After careful comparison of all the values estimated for the 68 plant species, nine species have been considered as culturally most valuable (CV \geq 0.0025 and frequency of citation \geq 20) in the northern laterite region of West Bengal. Those nine plants are *Curcuma longa L.*, *Achyranthes aspera L.*, *Abrus precatorius L.*, *Amaranthus spinosus L.*, *Azadirachta indica* A.Juss., *Cissus quadrangularis* L., *Pueraria tuberosa* (Willd.) DC., *Andrographis paniculata* (Burm.f.) Nees, and *Wattakaka volubilis* (L.f.) Stapf.

The Spearman rank-order Correlation analysis has been performed taking the cultural value (CV) index and three basic values of frequency of citation (FC), use report (UR), and use diversity (NU) as variables to check the dependency of one upon another (**Table 4**). The result expressed very significant correlations among all the variables at p < 0.05. The analysis highlighted that the CV index is highly dependent on the value of FC and UR (correlation coefficient > 0.9, which is near to 1). Therefore, the versatile uses of a plant species and its familiarity among the participants of a particular area significantly influence the CV index, which reflects the overall importance of the plant species in the culture.

Analysis of the descriptive statistics has revealed that the values of mean (M) and standard deviation are very low in the CV index (M = 0.00044, SD = 0.00147), which indicates the accuracy of estimating the overall cultural importance of a species by this index.

Ten species out of 232 recorded plant species have frequently been used as minor ingredients in 110 different polyherbal preparations along with their respective principal ingredients. Those 10 species are Piper nigrum L., Curcuma longa L., Zingiber officinale Roscoe, Piper longum L., Nigella sativa L., Trachyspermum ammi (L.) Sprague, Cuminum cyminum L., Piper cubeba L.f., Ferula assa-foetida L., and Allium sativum L. Ranking of preferred species has been made on the basis of scores given to the species considering the use-preference of the ten key participants. The list of most preferred herbal ingredients is presented in Table 5. Piper nigrum L. was ranked in the first position with the highest score of 86 out of 100, which revealed that the fruit of this plant is the most preferred ingredient used in polyherbal preparations by the participants of the studied area. The popularity of this plant is assumed easily by observing the value of frequency of citation (FC = 62) and use value (UV = 0.462), which are the highest among the values of these two parameters for all the recorded medicinal species in the studied area.

A total of 68 participants from the Birbhum district and 64 from the Burdwan district participated in the present study. The knowledge similarity between the participants of these two adjacent districts of the studied area has been analyzed employing the Jaccard index (JI). Among the recorded 232 EVMPs, uses of 139 plants were known to the participants from the Burdwan district, and uses of 202 plants were recorded from the participants of the Birbhum district. It has also been observed that uses of 108 EVMPs are common for both districts. The result of JI revealed that, across the 232 plant species, knowledge similarity reaches up to 46.35%, which is quite high as expected because both the districts are adjoining to each other and share similar environmental conditions, ethnic compositions, cultural values, and forest types. Another possible cause for such a high percentage of knowledge similarity is the cross-cultural exchange of EVM knowledge among the inhabitants of these two neighboring districts.

4. DISCUSSION

4.1 Is Ethnoveterinary Medicinal Knowledge Depends on the Informant's Age, Gender, Education, and Knowledge Gathering Pattern?

The involvement of participants indicates gender biases in the present study. However, most of the earlier workers have also experienced a similar type of a male dominating informant composition in their ethnomedicinal explorations carried out in different parts of the world (Hassan et al., 2017; Aziz et al., 2018). In the studied area, the role of women was found restricted mainly in assisting livestock rearing and dairying. Male participants of the study area have much more knowledge about traditional livestock healthcare than the female participants.

The expertise in folk therapy does not depend on the formal education and literacy of the participants but on their keen observation, deep interest, and analytical attitude toward traditional knowledge. Dissemination and gathering of the knowledge occur verbally, and the proficiency of an informant depends on their perception of knowledge and accuracy of practicing the same. In many cases, it has been noticed that the persons with no formal education are much more knowledgeable about folk therapy than the literate ones (Hayta et al., 2014; Umair et al., 2017).

Ninety-one participants interviewed were above 50 years with a minimum of 25 years of experience in livestock healthcare management. They have contributed the maximum number of information (281 formulations, 87%) about the uses of ethnoveterinary medicinal plants. The experience is increased by acquiring knowledge from different sources with an increase in age (Ayantunde et al., 2008). A similar type of scenario has been noticed in many of the ethnobotanical studies carried out earlier by other workers (Piluzza et al., 2015; Bullitta et al., 2018). It is a serious concern that the younger generation of the indigenous community of the northern laterite region of West Bengal is less interested in their age-old therapeutic practices and the traditional knowledge. The gradual inclination toward modern lifestyle, growing faith in allopathic medicine, modern education, and several other cultural changes within the traditional community profoundly influence the younger generation to throw away their forefathers' culture, which put the age-old knowledge system on the verge of extinction (Cox, 2000).

In the present investigation, the rate of vertical transmission of knowledge is quite higher than the horizontal and oblique ones. In traditional societies, there is a common belief that the religious trust in medicine and its secrecy maintains the purity and supremacy of folk remedies (Giday et al., 2009). Such a kind of social belief restricts the knowledge transmission mainly within the family members. It is identified as one of the main causes of the highest percentage of vertical transmission of ethnomedicinal knowledge in the study area.

4.2 Ethnoveterinary Medicinal Plant Resource and Knowledge Richness

Recorded 232 EVMPs extend the previously documented EVMPs list to 315 in the state of West Bengal, which indicates the richness of ethnoveterinary medicinal plants and its associated traditional veterinary knowledge among the local people in the study area (Jain and Dey, 1966; Pal, 1980; Pal, 1981; Mukherjee and Namahata, 1988; Pal, 1992; Ghosh, 1999; Ghosh, 2002; Ghosh, 2003; Bandyopadhyay and Mukherjee, 2005; Mitra and Mukherjee, 2007; Ghosh, 2008; Das and Tripathi, 2009; Rahaman et al., 2009; Dey and De, 2010; Pandit, 2010; Saha et al., 2010; Ghosh, 2011; Saha et al., 2014). Besides West Bengal, a

TABLE 2 | Factor for informant's consensus (Fic) value of the 20 disease categories and the most reliable ethnoveterinary medicinal plants (EVMPs) recorded in each disease category.

SI. No.	Disease category	Number of taxa (nt)	Number of use report (nur)	Fic value	EVMPs with fidelity level (FL%) and use-mention (UM) factor						
1	Skeletal disorder	08	41	0.83	Cissus quadrangularis L. (90.48; UM = 19)						
2	Helminthiasis	07	34	0.82	Pueraria tuberosa (Willd.) DC. (100; UM = 17)						
3	Enteric diseases	29	151	0.81	Abrus precatorius L. (84.21; UM = 16), Vachellia nilotica subsp. indica (Benth.) Kyal. & Boatwr. (86.67; UM = 13)						
4	Poisonous effect	23	119	0.81	Aristolochia indica L. (94.44; UM = 17), Causonis trifolia (L.) Mabb. & J.Wen (91.67; UM = 11)						
5	Urinary disorders	11	54	0.81	Wattakaka volubilis (L.f.) Stapf. (81.82; UM = 09)						
6	Disorders in milk production	14	65	0.8	Amaranthus spinosus L. (64.71; UM = 11)						
7	Fever and related problems	21	94	0.78	Achyranthes aspera L. (95.65; UM = 22), Tragia involucrata L. (81.82; UM = 09)						
8	Gastrointestinal disorders	46	199	0.78	<i>Curcuma longa</i> L. (91.67; UM = 22)						
9	Ectoparasite	09	36	0.77	Annona squamosa L. (100; UM = 11)						
10	Infectious disease	13	51	0.76	Achyranthes aspera L. (39.13; UM = 09)						
11	Cold, cough, and related problems	17	62	0.74	<i>Luffa acutangula</i> (L.) Roxb. (100; UM = 11)						
12	Cuts and wounds	18	67	0.74	Allium sativum L. (100; UM = 09)						
13	Muscular disorders	04	12	0.73	<i>Agave americana</i> L. (55.56; UM = 05)						
14	Magico-religious cure	11	37	0.72	Tragia involucrata L. (63.64; UM = 07)						
15	Mastitis	13	36	0.66	Nigella sativa L. (100; UM = 07)						
16	Reproductive health disorders	18	49	0.65	Gloriosa superba L. (100; UM = 07)						
17	Dermatological disorder	22	53	0.6	Agave americana L. (55.56; UM = 0.5)						
18	Rheumatic disorder	10	22	0.57	Calotropis gigantea (L.) W.T.Aiton (63.63; UM = 07)						
19	Ophthalmic disorder	12	26	0.56	Coccinia grandis (L.) Voigt (83.33; UM = 05)						
20	General weakness	16	26	0.4	Pueraria tuberosa (Wild.) DC. (41.18; UM = 17)						

total number of EVMPs has been estimated from the other parts of India. From the state of Gujarat, 265 plant species of veterinary importance were documented a few years back (Katewa et al., 2010). A total of 294 EVMPs have been reported from the states of North-East India (Sharma, 2012). In a recent review, about 449 EVMPs have been reported from the Indo-Gangetic region (Sikarwar, 2017). It is interesting to mention that, among the total number of veterinary plant taxa recorded from the Indo-Gangetic part of India, 129 EVMPs were common in the present study.

In many ethnobotanical studies, the family *Fabaceae* has been identified as the richest in medicinal flora among the plant families (Leonti et al., 2003; Molares and Ladio, 2009). A variety of biologically active phyto-constituents from different biochemical groups, such as tannins, flavonoids, alkaloids, and terpenes, have so far been reported from different medicinal species of this family, which largely influence their effective use in global folk medicine (Leonti et al., 2002). In the present study, the medicinal use of the highest number of leguminous species also conforms to the diversified therapeutic potentialities of this plant family *Fabaceae*.

Among the recorded plant taxa, most species are of herbaceous type (43%). The use of the herbs in the highest number in remedy preparation is their abundant growth and easy availability in the locality. It is a fact that humans would prefer to search for food and medicinal plants, which are most abundant, easy to access, and available all around the year (Albuquerque et al., 2005). For these reasons, herbaceous plants have occupied a considerable

percentage among the medicinal plants used in almost all the traditional systems of medicine including ethnomedicine in the world (Disler et al., 2014; Eshetu et al., 2015; Parthiban et al., 2016).

Folk medicinal practices are based mainly on wild-growing plants, and this tradition of using local wild plants is still enduring in most ethnic cultures. The present investigation has also witnessed that most of the EVM species (86.15% of the total recorded species) were collected from wild sources, confirming the local people's dependence on mostly the plants growing in the wild.

Herein, the recorded main plant parts used for remedy preparation are the underground parts. Most of the ethnobotanical explorations carried out in different parts of the world exhibited that roots and underground parts of the plants are used as medicine in the highest or considerable percentage (Mall, 2009; Agrawal, 2013). Roots and other underground parts have been identified as the major sites where many of the bioactive compounds are synthesized and accumulated, further highlighting the scientific basis of these folk herbal practices of using underground parts of the plants (Flores and Flores, 1997; Bais et al., 2001). Most of the time, it has been informed that the collection of underground parts destroys the plant. Such an unsustainable collection practice resulted in the reduction or depletion of the local phytodiversity (Kimondo et al., 2015). Therefore, excessive collection of underground plant parts can cause a threatful impact on local biodiversity.

The present study witnessed the use of a significant percentage (36% of total remedies recorded) of polyherbal recipes. It is justified

TABLE 3 | Ranking of the useful EVMPs (n = 68) on the basis of the cultural value (CV) index.

EVM plants		Basic values		Score of CV index	Ranking
	FC (frequency of citation)	UR (number of use reports)	NU (number of uses)		
Curcuma longa L.	44	24	13	0.013786	1
Achyranthes aspera L.	53	23	7	0.011344	2
Abrus precatorius L.	40	19	4	0.006969	3
Amaranthus spinosus L.	25	17	5	0.006095	4
Azadirachta indica A.Juss.	20	16	5	0.004598	5
Cissus quadrangularis L.	24	21	3	0.004340	6
Pueraria tuberosa (Willd.) DC.	27	17	4	0.003966	7
Andrographis paniculata (Burm.f.) Nees	22	13	4	0.003253	8
Wattakaka volubilis (L.f.) Stapf.	20	11	5	0.002523	9
Vachellia nilotica subsp. indica (Benth.) Kyal. & Boatwr.	19	15	3	0.002445	10
Aristolochia indica L.	20	18	2	0.002067	11
Scoparia dulcis L.	16	11	5	0.002025	12
Tragia involucrata L.	20	11	5	0.001693	13
Pleurolobus gangeticus (L.) J.StHil. ex H.Ohashi & K.Ohashi	20	13	2	0.001479	14
Causonis trifolia (L.) Mabb. & J.Wen	20	12	2	0.001374	15
Calotropis gigantea (L.) W.T.Aiton	13	11	3	0.001232	16
Datura stramonium L.	15	9	3	0.001162	17
Agave americana L.	13	9	3	0.001009	18
Musa paradisiaca L.	14	8	3	0.000960	19
Cissampelos pareira L.	21	12	4	0.000891	20
Soymida febrifuga (Roxb.) A. Juss.	14	7	4	0.000858	21
Artocarpus heterophyllus Lam.	13	11	2	0.000813	22
Litsea glutinosa (Lour.) C. B. Rob.	12	6	5	0.00081	23
Alstonia scholaris (L.) R. Br.	10	9	3	0.000775	24
Madhuca longifolia (J.Koenig ex L.) J.F.Macbr.	12	11	2	0.000755	25
Asparagus racemosus Willd.	13	9	2	0.000666	26
Alangium salviifolium (L.f.) Wangerin	8	7	4	0.000636	27
Cuscuta reflexa Roxb.	12	9	2	0.000618	28
Terminalia arjuna (Roxb. ex DC.) Wight & Arn.	12	9	2	0.000618	29
Smilax ovalifolia Roxb. ex D.Don	10	7	3	0.000604	30
Ziziphus jujuba Mill.	11	9	2	0.000564	31
Echinops echinatus Roxb.	9	7	3	0.000540	32
Zingiber officinale Roscoe	7	5	6	0.000503	33
Ficus benghalensis L.	9	9	2	0.000462	34
Swertia chirayita (Roxb.) H.Karst.	12	8	4	0.000457	35
Helicteres isora L.	10	7	2	0.000402	36
Semecarpus anacardium L.f.	8	8	2	0.000372	37
Abutilon indicum (L.) Sweet	8	7	2	0.000360	38
Clerodendrum infortunatum L.	9	7	2	0.000360	39
Gloriosa superba L.	9	7	2	0.000360	40
Annona squamosa L.	11	11	1	0.000344	41
Carica papaya L.	11	11	1	0.000344	42
Luffa acutangula (L.) Roxb.	11	11	1	0.000344	43
Casearia tomentosa Roxb.	8	7	3	0.000318	44
Sesamum indicum L.	9	6	2	0.000306	45
Neolamarckia cadamba (Roxb.) Bosser	11	9	2	0.000282	46
Barleria prionitis L.	8	6	2	0.000274	47
Coccinia grandis (L.) Voigt	8	6	2	0.000274	48
Tinospora sinensis (Lour.) Merr.	8	6	2	0.000274	49
Guilandina bonduc L.	7	6	2	0.000238	50
Allium sativum L.	9	9	- 1	0.000231	51
Bambusa bambos (L.) Voss.	9	9	1	0.000231	52
Ziziphus nummularia (Burm.f.) Wight & Arn.	9	9	1	0.000231	53
Coriandrum sativum L.	7	5	2	0.000201	54
Kalanchoe pinnata (Lam.) Pers.	8	8	2	0.000183	55
Chenopodium album L.	8	8	1	0.000183	56
Sida rhombifolia L.	8	8	1	0.000183	57
Senegalia catechu (L.f.) P.J.H.Hurter & Mabb.	9	7	2	0.000140	58
Cajanus scarabaeoides (L.) Thouars	7	7	1	0.000140	59
Enydra fluctuans DC.	7	7	1	0.000140	60
Strobilanthes hirta (Vahl) Blume	7	7	1	0.000140	61
	ſ	1	1	(Continued on follow	

TABLE 3 | (Continued) Ranking of the useful EVMPs (n = 68) on the basis of the cultural value (CV) index.

EVM plants		Score of CV index	Ranking		
	FC (frequency of citation)	UR (number of use reports)	NU (number of uses)		
Linum usitatissimum L.	7	7	1	0.000140	62
Luffa aegyptiaca Mill.	7	7	1	0.000140	63
Mimosa pudica L.	7	7	1	0.000140	64
Nigella sativa L.	7	7	1	0.000140	65
Sida cordifolia L.	7	7	1	0.000140	66
Solanum virginianum L.	9	5	2	0.000129	67
Solanum glaucophyllum Desf.	8	5	3	0.000072	68

TABLE 4 Spearman rank-order correlations among the variables.									
	FC	UR	NU	CV					
FC	_	0.98	0.631	0.967					
UR	_	_	0.731	0.982					
NU	_	_	_	0.75					
CV	_	—	-	—					

because active principles present in different herbal ingredients of a polyherbal recipe exert better therapeutic thrust through their synergistic effect (Amodu et al., 2013; Malik et al., 2017). Therefore, the uses of such polyherbal remedies involving diversified medicinal plants for cattle health indicate the depth and width of the knowledge regarding traditional healthcare for the veterinary animals in the area.

In case of external or topical application, the paste is mainly used as poultice because it is comparatively convenient to apply to the exterior of the affected body part of the veterinary animals. Besides, it is effortless to administer the paste with the animals' feed orally. It has been noticed that the administration of paste for the treatment of various health disorders of both humans and livestock is a common practice in traditional medicines throughout the world (Giday et al., 2010; Vijayakumar et al., 2016). The probable cause for applying paste in a higher percentage is that paste is prepared easily within a short time by a simple method using convenient and small tools.

Like the present study, most of the cases of oral administrations of folk preparation have been encountered in several earlier studies (Jorim et al., 2012; Aziz et al., 2018). Side by side topical application of folk remedies remains an important mode of drug administration to treat diseases, such as skin disorders, wounds, rheumatic pain, and body pain (Sargin et al., 2013; Tariq et al., 2016). Specifically, topical use of poultice increases blood circulation in the affected portions of the body. It also protects the infected wounds or sores from microbial infection again by providing a protective cover to the affected parts in the form of a medicated layer of drug substances. Moreover, many healing substances of the medicinal herbs present in a poultice (such as antiseptic essential oils, phenolics, and tannins) infiltrate through animal tissues, helping it fight against infection and reduce inflammation. Finally, healing of the wound is promoted.

4.3 Magico-Religious Healing

Superstition and magico-religious belief are very much integrated with the life, culture, and health of the ethnic people worldwide (Ahirwar, 2015; Pangging et al., 2018). Like other tribal or ethnic communities, indigenous people of the present study area have a strong faith in magico-religious practices performed to cure and diagnose certain diseases of their domesticated animals. They believe that certain diseases in veterinary animals are caused by the bad influences of evil spirits or some supernatural powers. They treat those sick animals by holy chanting, performing

TABLE 5 | Preference ranking exercise with 10 plant species used as additional ingredients in the polyherbal ethnoveterinary medicines. Here 10 key participants labeled from A to J (average age = 65 ± 10 years).

Plants	No.	Use value	Preference ranking score given by the 10 key participation					rticipan	nts Ranl	Rank				
used as additional ingredient	of citation/use mention	(UV)	A	В	С	D	E	F	G	Н	I	J	Total score	order
Piper nigrum L.	61	0.462	9	10	7	9	9	8	8	9	7	10	86	1
Curcuma longa L.	42	0.318	7	8	5	6	7	6	3	7	5	7	61	2
Zingiber officinale Roscoe	16	0.121	5	3	3	2	3	4	2	5	3	5	35	3
Piper longum L.	4	0.03	2	0	1	2	2	2	3	2	3	3	20	4
Nigella sativa L.	21	0.159	2	2	1	0	0	4	2	З	2	2	18	5
Trachyspermum ammi (L.) Sprague	21	0.159	0	3	0	0	0	4	3	2	2	2	16	6
Cuminum cyminum L.	7	0.053	0	2	0	0	0	3	2	З	2	2	14	7
Piper cubeba L. f.	2	0.015	0	0	0	0	0	3	2	4	2	2	13	8
Ferula assa-foetida L.	2	0.015	0	2	0	0	0	2	1	2	1	1	9	9
Allium sativum L.	2	0.015	0	0	2	0	0	3	0	1	2	0	8	10

special rituals, and offering prayers and sacrifices to appease the suspected evil power by which, according to their belief, certain disease conditions are developed.

4.4 New Uses

After thoroughly checking the relevant books and research articles on ethnoveterinary medicine published from India, 68 EVMPs are found new in several aspects of the existing inventory of Indian ethnoveterinary medicine (Table 1 and Supplementary Table S4). The ethnoveterinary uses of 24 plant species documented in this investigation are exclusively new for India as they have not been reported in the standard literature consulted (Pal and Jain, 1998; Jain, 1999; Ghosh, 2003; Rahaman et al., 2009; Katewa et al., 2010; Jain, 2012; Kumar et al., 2012; Saha et al., 2014; Jain and Jain, 2016; Sikarwar, 2017). The 24 EVM plants identified as new for their uses are Abutilon hirtum (Lam.) Sweet, Aerva javanica (Burm.f.) Juss. ex Schult., Albizia procera (Roxb.) Benth., Coleus strobilifer (Roxb.) A.J.Paton, Cajanus goensis Dalzell, Breynia vitis-idaea (Burm.f.) C.E.C.Fisch., Caladium bicolor (Aiton) Vent., Centipeda minima (L.) A.Braun & Asch., Cotula anthemoides Lour., Croton persimilis Müll.Arg., Eulophia explanata Lindl., Hydrolea zeylanica (L.) Vahl, Ipomoea cairica (L.) Sweet, Ipomoea obscura (L.) Ker Gawl., Jatropha nana Dalzell & A.Gibson, Phoenix acaulis Roxb., Phyllodium pulchellum (L.) Desv., Piper cubeba L.f., Rotheca serrata (L.) Steane & Mabb., Seseli diffusum (Roxb. ex Sm.) Santapau & Wagh, Tacca leontopetaloides (L.) Kuntze, Uraria lagopoides (L.) DC., Zingiber zerumbet (L.) Roscoe ex Sm., and Ludwigia adscendens (L.) H.Hara.

It has been noticed that 31 recorded taxa reported earlier as EVMPs are found new in respect of the diseases cured by them. The plant *Alangium salviifolium* (L.f.) Wangerin was reported earlier for the treatment of cattle suffering from cough, liver trouble, and poisonous bite (Jain, 1999; Galav et al., 2013), but the same plant was recorded here for the use in curing general weakness.

Five investigated taxa of the present work differ in respect of remedy preparation modes with the earlier reports made by different workers, although those five plants are used for curing similar types of diseases such as fever, wound, mastitis, arthritis, and dysentery. For example, leaf of Nicotiana rustica L. is solely used as a germicide to heal cattle wounds (Jain, 1999). However, the leaf of it is administered here topically as paste along with mustard oil and "Sankhachurna" (a rich source of calcium carbonate) for the same purpose. Again, four EVMPs have been found new regarding their parts used. For example, leaves of Abutilon indicum (L.) Sweet have been reported earlier for eye problems (Jain, 1999), but here, for the same purpose, using the root of the same plant is exclusively a new report. Apart from the new uses of angiospermic taxa, ethnoveterinary medicinal uses of Pteridophytes such as Adiantum philippense subsp. philippense is reported first time here as EVMPs from India. On the contrary, the use of Lygodium flexuosum (L.) Sw. root is very much new in respect of treating livestock diseases such as fever of goat (Jain, 1999; Katewa et al., 2010; Jain, 2012; Sikarwar, 2017).

Three fungal species such as Amanita vaginata var. alba Gillet, Lycoperdon perlatum Pers., and Termitomyces heimii

Natarajan have been recorded as ethnoveterinary medicine used by the local traditional healers in the northern laterite region of West Bengal. Among these three fungal species, medicinal uses of *Amanita vaginata* var. *alba* Gillet and *Termitomyces heimii* Natarajan for curing veterinary diseases are exclusively the new addition to the existing database on ethnoveterinary medicine of India (Jain, 1999; Katewa et al., 2010; Jain, 2012; Jain and Jain, 2016).

The present study contributes 68 new medicinal claims, which is substantial and certainly enriches the existing inventories on ethnoveterinary medicine of India. Thus, the present investigation unveils the knowledge diversity of veterinary medicine in the study area and gives a clear indication regarding further studies exploring more novel information from the area after interacting with the traditional specialist healers of livestock diseases. All the new claims of EVMPs recorded here should scientifically be validated to develop bioactive compounds, and effective veterinary drugs have to be standardized after their toxicity assessment.

4.5 Informant Consensus and Cultural Value of Ethnoveterinary Medicinal Plants

Fic value (above 0.7) suggest a high consensus among the participants regarding the uses of large numbers of EVMPs in disease categories such as gastrointestinal disorders, poisonous effect, enteric diseases, fever, and related problems. All these livestock health problems are prevalent in the studied area, and local peoples' understanding and perception of these health issues make them experts in disease diagnosis and prescribing effective folk remedies.

Fic is assigned to measure the consensus of participants regarding plant uses in a particular disease category, whereas the determination of the fidelity level (FL) helps to identify the most effective plant species cited for that particular disease category. Though sometimes, the FL value misleads in data interpretation when attaining a maximum score with few citations for one or two purposes. On the contrary, a species with multiple uses may show a lower FL value with more citations for a particular purpose. Therefore, it does not indicate that a plant with a higher fidelity percentage may have a maximal citation number. For this reason, in the present study, along with the FL value, the number of use mentions for a plant species made by all participants has been considered to recognize the most reliable species used in a disease category (Andrade-Cetto and Heinrich, 2011). A total of 23 species have been identified here as the most important medicinal plants whose FL value and citation number are higher than the other recorded plant species.

Among the frequently cited 68 EVM plant species, nine plants have been identified as the most valuable ones in the culture of the studied area, which indicate that the knowledge about uses of those nine plants is well distributed among the people of the area because of their higher frequency of citations as well as multipurpose uses, which are the basic components of the CV index.

The resulting value of the CV index is extracted from the cumulative effort of all the factors such as total number of use reports, total number of use categories, citation frequency, and the total number of participants interviewed. Therefore, the use of the CV index for assessing the cultural importance of a species is much more accurate than the individual application of indices such as UV, FL, or RFC, which are not independent of each other and function more or less similarly (Dudney et al., 2015). Thus, the scientific community should consider the CV index as an effective tool for assessing the overall cultural value of a species.

4.6 Conservation Facets

Quantitative analysis of ethnobotanical data not only helps identify the most important plant species but also provides information about those most frequently exploited plant species in a particular area, which will help frame a strategy for the conservation of those exploited plants. Among the important plants, some species that have been cited in a very high frequency are naturally facing a high collection pressure because of their use in more significant amounts than the other important species with lower citation frequency. Such species with the high use demand identified here are Andrographis paniculata (Burm.f.) Nees, Aristolochia indica L., Soymida febrifuga (Roxb.) A. Juss., Madhuca longifolia (J.Koenig ex L.) J.F.Macbr., Asparagus racemosus Willd., Smilax ovalifolia Roxb. ex D.Don, Semecarpus anacardium L.f., Casearia tomentosa Roxb., Barleria prionitis L., and Acacia catechu (L.f.) Willd. It is assumed that these species might face certain degrees of population decline shortly due to their excessive collection from the wild. Many other factors, such as unsustainable harvest of the bark (ring barking), underground part (uprooting of the whole plant), seed or fruit (indiscriminate collection), and habitat destruction, are also found responsible for the population decline of those most exploited plant species in the area. This fact has already been reflected in some phytosociological studies carried out in different forest areas of the northern laterite region of West Bengal, where very low populations of many of those above-mentioned plants were encountered (Joshi, 2012; Bauri et al., 2013; Bhattacharya and Mukherjee, 2013; Bouri et al., 2014; Pradhan and Rahaman, 2015; Ganguli et al., 2016). All those plants frequently used in the study area should get priority for their immediate conservation. In doing this, a separate research program has to be undertaken to identify the most prioritized species in the northern laterite part of West Bengal employing the well-devised dedicated statistical index like conservation priority index (CPI) or local conservation priority index (LCPI) (Oliveira et al., 2007; Lucena et al., 2013). In the present investigation, only the indication has been made toward population decline and collection pressure of the most frequently used medicinal plants in this region so that the researchers in the future can pursue their research activity in this direction.

4.7 Ethnopharmacological Rationalization of Most Important Ethnoveterinary Medicinal Plants

The detailed phytochemical and pharmacological screenings of the identified nine most valuable EVMPs should be prioritized for developing new bio-active constituents. Many of those nine culturally important plants have been screened earlier for their phytochemical and pharmacological properties. In many cases, pharmacological evidence of the earlier works validates the ethnomedicinal claims associated with those culturally important plants. *Amaranthus spinosus* L. is prescribed for treatment of delay in parturition, body ache, fever, hemorrhagic septicemia, and retention of milk and validated by earlier pharmacological studies for its antispasmodic (Chaudhary et al., 2012), antimicrobial (Sheeba et al., 2013), antioxidant, and antipyretic (Kumar B. S. A. et al., 2010) properties. This plant has not yet been examined for its galactagogue activity, which needs a thorough investigation to justify its traditional use as an enhancer of milk secretion in cows.

Pharmacological investigations on the anti-osteoporotic and anti-inflammatory activities of *Cissus quadrangularis* L. substantiate the scientific basis of using this plant to treat fractured bone and swelling wart (Kumar M. et al., 2010; Nalini et al., 2011; Stohs and Ray, 2013). Nevertheless, no scientific validation has been made for its anthelmintic property recorded in the present investigation.

The uses of *Wattakaka volubilis* (L.f.) Stapf. in liver trouble and unusual urination of the cattle recorded here need detailed phytochemical and pharmacological studies for its validation of hepatoprotective and diuretic properties as this medicinal plant has not been screened in such directions before (Natarajan and Dhas, 2013; Chaudhuri and Chakraborty, 2017).

In case of *Pueraria tuberose* (Willd.) DC., the tuber of it is used by the local people to treat helminthiasis and poor lactation. Many biological activities of *Pueraria* tuber have already been examined by different groups of scientists from various parts of the world, but no pharmacological investigations are made on its veterinary anthelmintic property (Hinsch et al., 2000; Saha et al., 2012; Chauhan et al., 2013).

Therefore, from this discussion, it is understood that these nine plants are culturally important and provide some important clues, enabling the scientists to undertake a scientific investigation for evaluating their phytochemical and pharmacological profiles.

4.8 Scientific Justification of Using Preferred Additional Ingredients

Preference ranking exercise of the additional ingredients used in polyherbal preparations revealed that ingredients such as fruits of Piper nigrum L. and Piper longum L., rhizomes of Curcuma longa L. and Zingiber officinale Roscoe, and seeds of Nigella sativa L. are the most popular among the participants of the studied area. There is a long tradition of using peppers (both black and long peppers) and ginger in many folk remedies. Scientific attempts have been made to justify the reason for using these herbal ingredients in traditional medicine. Through experiments, it has been established that the fruits of Piper nigrum L. and Piper longum L. contain piperine alkaloid, which increases the bioavailability of active principles present in a drug preparation (Patil et al., 2011). Scientists have suggested two possible mechanisms in this regard. Piperine may promote rapid absorption of drugs and nutrients through the intestine, and it also inhibits the activities of enzymes involved in the enzymatic breakdown of drugs (Ajazuddin et al., 2014). In the present investigation, Piper longum L. is used as an additional ingredient of a polyherbal formulation prepared with Zingiber

zerumbet (L.) Roscoe ex Sm., Zingiber officinale Roscoe, and Piper cubeba L.f. to treat post-partum weakness. The use of Piper longum L. as a bioenhancer has already been established in a scientific study where it showed that the antiasthmatic effect of vasaka (Adhatoda vasica Nees) is increased when long pepper is added to it (Randhawa et al., 2011). Likewise, the traditional use of Curcuma longa L. in ethnomedicine has scientifically been justified through several studies where curcumin, its bioactive compound, has been established as a potent natural bioenhancer (Zhang et al., 2007; Pavithra et al., 2009; Yan et al., 2010). Besides its wide range of pharmacological efficacy, ginger (Zingiber officinale Roscoe) acts as an effective bioenhancer in promoting absorption of active phyto-constituents of the drug through the intestine (Qazi et al., 2003). Luteolin present in Cuminum cyminum L. exhibits its bioenhancing activity by inhibiting the activity of permeability glycoprotein (P-gp) present in the intestinal epithelium (Boumendjel et al., 2002). In a recent finding, it has been observed that active constituents of Nigella sativa L. interact with the co-administered drugs and enhance intestinal availability of the compounds present in the drugs (Ali et al., 2012). Therefore, the uses of all those herbal ingredients in polyherbal recipes as additional ingredients indicate that folk healers of the studied area have more excellent knowledge about different combinations of herbal ingredients in a traditional recipe, which helps enhance the effectiveness of the folk preparations.

4.9 Local Peoples' Perception of Ethnoveterinary Medicinal Knowledge System and Its Resilience

EVM system is as old as the history of animal domestication, which is continuously being shaped and reshaped by trials and errors of using local biodiversity to maintain resilience. The resilience of the local EVM knowledge system depends on the utilization pattern of phytoresources and the knowledge transmission character (Santoro et al., 2015).

The present study witnessed some of the features of local EVM knowledge system which can play a crucial role in maintaining resilience such as men are much knowledgeable in practicing and applying EVM, most knowledgeable aged participants still possess substantial information of this therapeutic system, apart from the traditional expert practitioners of livestock diseases, a large number of participants have adequate EVM knowledge, and vertical transmission of knowledge is predominant. Local people of the laterite region of West Bengal depend mainly on cultivation and livestock rearing for their livelihood and by any sort of default the livestock population may decrease which creates a great bearing on their economy. For this reason people in the study area have been concerned to their livestock health care since ancient time and have been developed a well organized system of veterinary animal health care through regular incorporation of more and more newly innovated healing options for so many of ailments and diseases. A good number of EVM species have been used for single purpose (for example, 46 species of plants are used for gastro-intestinal problems of livestock) which is a good indicator of resilience of knowledge

in the studied area because EVM system here does have a wide range of options for treatment of a particular disease, without being hampered due to unavailability of one or few drug plant resources.

5 CONCLUSION

The present study embodies a quite large extent of documented knowledge about 306 folk veterinary remedies which are worthy for its inclusion in the inventories on folk veterinary medicine and ethnomedicinal resources of the state and national level (**Figure 7**).

The uses of 68 EVMPs are new to the existing Indian ethnoveterinary pharmacopeia, which highlights the knowledge diversity and unknown knowledge on veterinary medicine in the surveyed area. Such new information create a golden opportunity in the field of bioprospecting research by providing the ethnoguided clues to the scientists for scientific validation, standardization, and safety evaluation of those plant species before their recommendation as ethnoveterinary medicine (EVM). Moreover, nine EVMPs have been identified as the most important species, which can also be considered statistically justified good candidates for their ethno-guided bioprospection in the future. The collaborative efforts of traditional and modern knowledge are needed here to develop new efficacious drugs for livestock diseases with minimum or zero side effects.

The present investigation highlights some basic concern about conservation status and collection pressure of those important ethno-species used most frequently in the area. To prioritize the most exploited species for conservation in the area, along with collection pressure faced by each species, other factors like, degree of access and population dynamics of each of the important species are to be considered.

The strength of the EVM system identified in the region is its knowledge diversity (recorded remedies 306) and diversity of associated drug resources including phytoresources (plant species recorded 232). The system is practiced among the local people in the area very actively with a good number of optional drug species assigned to the healing purposes of many common diseases. These characteristics of the EV knowledge articulate its vitality and also the flexibility of its many of the knowledge spheres. Knowledge transmission is operated here predominantly through vertical route that is also an indication of resilience of the EVM system. Besides, the greater part of this vast knowledge trove is confined to the aged people domain, not to the younger generation in the society of this area. This is a very alarming concern identified in the context of sustainability of EVM knowledge system in the northern laterite region of West Bengal, India.

DATA AVAILABILITY STATEMENT

The original contributions presented in the study are included in the article/**Supplementary Material**. Further inquiries can be directed to the corresponding authors.

ETHICS STATEMENT

There are no strict codes or rules to conduct ethnobiological research in India. The purpose and outcome of the present study have been explained in detail to the participants before their active engagement in the study. Participation of each participant was voluntary. For ethnobotanical data collection, Prior Informed Consent (PIC) was taken from each of the participants before interviewing them, following the decorum of Article 8(j) of the Convention on Biological Diversity (CBD). Written informed consent was obtained from the individual(s) and minor(s)' legal guardian/next of kin for the publication of any potentially identifiable images or data included in this article. Resulted data will be included online at Shodhganga (https://shodhganga.inflibnet.ac.in/), a digital repository of research content maintained by University Grant Commission, India.

AUTHOR CONTRIBUTIONS

SKM and CHR designed the work. SKM conducted the field survey, collected ethnomedicinal data, and analyzed the data. SKM and CHR wrote the manuscript, checked critically, and finalized the draft.

REFERENCES

- Agrawal, P. (2013). Medicinal Importance of Underground Plant Parts from Fatehpur District, Uttar Pradesh, India. *Int. J. Pharm. Life Sci.* 4 (6), 2731–2734.
- Ahirwar, R. K. (2015). Indigenous Knowledge of Traditional Magico-Religious Beliefs Plants of District Anuppur, Madhya Pradesh, India. Am. J. Ethnomed. 2 (2), 103–109.
- Ahmad, H. I., Ahmad, M. J., Jabbir, F., Ahmar, S., Ahmad, N., Elokil, A. A., et al. (2020). The Domestication Makeup: Evolution, Survival, and Challenges. *Front. Ecol. Evol.* 8. doi:10.3389/fevo.2020.00103
- Ahuja, V., Rajasekhar, M., and Raju, R. (2008). Animal Health for Poverty Alleviation: a Review of Key Issues for India. Available from: http://www.dairyknowledge.in/ sites/default/files/ahuja_et_al.pdf (Accessed February 14, 2022).
- Ajazuddin, A., Alexander, A., Qureshi, A., Kumari, L., Vaishnav, P., Sharma, M., et al. (2014). Role of Herbal Bioactives as a Potential Bioavailability Enhancer for Active Pharmaceutical Ingredients. *Fitoterapia* 97, 1–14. doi:10.1016/j.fitote.2014.05.005
- Albuquerque, U. P. d., Andrade, L. d. H. C., and Silva, A. C. O. d. (2005). Use of Plant Resources in a Seasonal Dry forest (Northeastern Brazil). Acta Bot. Bras. 19 (1), 27–38. doi:10.1590/s0102-33062005000100004
- Ali, B., Amin, S., Ahmad, J., Ali, A., Ali, M., and Mir, S. R. (2012). Bioavailability Enhancement Studies of Amoxicillin with *Nigella. Indian J. Med. Res.* 135 (4), 555–559.
- Amodu, B., Itodo, S. E., and Musa, D. E. (2013). *Tabsaab*: A Novel Ethnomedicinal Polyherbal Formulation for the Radical Rapid Cure for Tuberberculosis. *Int. J. Pharm. Sci. Invent.* 2 (1), 12–17.
- Andrade-Cetto, A., and Heinrich, M. (2011). From the Field into the Lab: Useful Approaches to Selecting Species Based on Local Knowledge. *Front. Pharmacol.* 2, 20. doi:10.3389/fphar.2011.00020
- Ayantunde, A. A., Briejer, M., Hiernaux, P., Udo, H. M. J., and Tabo, R. (2008). Botanical Knowledge and its Differentiation by Age, Gender and Ethnicity in Southwestern Niger. *Hum. Ecol.* 36 (6), 881–889. doi:10.1007/s10745-008-9200-7
- Aziz, M. A., Adnan, M., Khan, A. H., Sufyan, M., and Khan, S. N. (2018). Crosscultural Analysis of Medicinal Plants Commonly Used in Ethnoveterinary Practices at South Waziristan Agency and Bajaur Agency, Federally Administrated Tribal Areas (FATA), Pakistan. J. Ethnopharmacol 210, 443–468. doi:10.1016/j.jep.2017.09.007

ACKNOWLEDGMENTS

We thank the Department of Botany (DST-FIST and UGC-DRS SAP-II supported), Visva-Bharati University, Santiniketan-731235, West Bengal, India for necessary facilities and administrative support. We are grateful to Retired professor Gour Gopal Maiti, Department of Botany, University of Kalyani, India, and Dr. Dulal Chandra Pal, Retired Scientist, Botanical Survey of India, for their immense help in identification of some of the collected voucher specimens. We acknowledge the guidance of Dr. Arindom Chakraborty, Department of Statistics, Visva-Bharati University, for the Spearman rank-order correlation analysis. We express our heartiest thanks to all the participants of the study area for offering their valuable time and sharing their traditional knowledge.

SUPPLEMENTARY MATERIAL

The Supplementary Material for this article can be found online at: https://www.frontiersin.org/articles/10.3389/fphar.2022.861577/full#supplementary-material

- Bais, H. P., Loyola-Vargas, V. M., Flores, H. E., and Vivanco, J. M. (2001). Rootspecific Metabolism: the Biology and Biochemistry of Underground Organs. In Vitro Cell.Dev.Biol.-Plant 37 (6), 730–741. doi:10.1007/s11627-001-0122-y
- Bandyopadhyay, S., and Mukherjee, S. K. (2005). Ethnoveterinary Medicine from Koch Bihar District, West Bengal. *Indian J. Tradit. Knowl.* 4 (4), 456–461.
- Banerjee, A., Mukherjee, A., and Sinhababu, A. (2013). Ethnobotanical Documentation of Some Wild Edible Plants in Bankura District, West Bengal. J. Ethnobiol. Traditional Med. 120 (2013), 585–590.
- Bauri, T., Palit, D., and Mukherjee, A. (2013). Phytosociology and Pedological Characteristics of Selected Beats of Durgapur forest Range, West Bengal, India. *Commun. Plant Sci.* 3, 37–45.
- Bharali, R., Dutta, B. K., and Gogoi, P. (2015). Studies on the Ethno-Veterinary Plants Used by the Nepali Community of Nagaon and Sonitpur Districts of Assam, India. *Pleione* 9 (1), 26–39.
- Bharati, K. A., and Sharma, B. L. (2010). Some Ethnoveterinary Plant Records for Sikkim Himalaya. *Indian J. Tradit. Knowl.* 9 (2), 344–346.
- Bhattacharya, A., and Mukherjee, A. (2013). Phytospectroscopy of forest Patches in Bardhaman District, West Bengal. *Indian Forester* 139 (12), 1146–1150.
- Bilgrami, K. S., Jamaluddin, S., and Rizrvi, M. A. (1991). *Fungi of India*. New Delhi: Today and Tomorrorw's Printers and Publishers.
- Boumendjel, A., Di Pietro, A., Dumontet, C., and Barron, D. (2002). Recent Advances in the Discovery of Flavonoids and Analogs with High-Affinity Binding to P-Glycoprotein Responsible for Cancer Cell Multidrug Resistance. *Med. Res. Rev.* 22 (5), 512–529. doi:10.1002/med.10015
- Bouri, T., Palit, D., and Mukherjee, A. (2014). An Investigation of Plant Communities in Basudha Beat of Durgapur forest Range, West Bengal, India. Int. J. Curr. Microbiol. Appl. Sci. 3 (9), 596–607.
- BSI (1997). "Flora of West Bengal," in *Ranunculaceae to Moringaceae. Vol. I* (Calcutta: Botanical Survey of India).
- Bullitta, S., Re, G. A., Manunta, M. D. I., and Piluzza, G. (2018). Traditional Knowledge about Plant, Animal, and mineral-based Remedies to Treat Cattle, Pigs, Horses, and Other Domestic Animals in the Mediterranean Island of Sardinia. J. Ethnobiol. Ethnomed. 14, 50. doi:10.1186/s13002-018-0250-7
- Census of India (2011). West Bengal, Series-20 Part XII-B. District Census Handbook, Birbhum - Village and Town wise Primary Census Abstract (PCA). West Bengal: Directorate of Census Operations.
- Chakale, M. V., Mwanza, M., and Aremu, A. O. (2021). Ethnoveterinary Knowledge and Biological Evaluation of Plants Used for Mitigating Cattle

Diseases: A Critical Insight into the Trends and Patterns in South Africa. *Front. Vet. Sci.* 8, 710884. doi:10.3389/fvets.2021.710884

- Chaudhary, M. A., Imran, I., Bashir, S., Mehmood, M. H., Rehman, N. U., and Gilani, A. H. (2012). Evaluation of Gut Modulatory and Bronchodilator Activities of Amaranthus Spinosus Linn. BMC Complement. Altern. Med. 12 (1), 166. doi:10.1186/1472-6882-12-166
- Chaudhuri, S. D., and Chakraborty, U. (2017). Phytochemical Constituents and Radical Scavenging Activities of Stem Bark Extracts of *Dregea Volubilis* (L.) Benth Ex. *Hook.f. Int. J. Pharm. Sci. Res.* 8 (11), 4675–4681.
- Chaudhury, S., Singh, H., and Bharati, K. A. (2017). Quantitative Analyses on Ethnogynecological Remedies Used by *Lodhas* of Paschim Medinipur District, West Bengal, India. *Indian J. Tradit. Knowl.* 16 (2), 325–332.
- Chauhan, N. S., Sharma, V., Thakur, M., Christine Helena Frankland Sawaya, A., and Dixit, V. K. (2013). Pueraria Tuberosa DC Extract Improves Androgenesis and Sexual Behavior via FSH LH cascade. *ScientificWorldJournal* 2013, 780659. doi:10.1155/2013/780659
- Chouhan, S. S., and Ray, S. (2015). Ethno Veterinary Plants Used for Increasing of Lactation by Tribal's Jhabua District, Madhya Pradesh, India. Int. J. Plant Anim. Env. Sci. 5 (4), 170–171.
- Cox, P. A. (2000). Will Tribal Knowledge Survive the Millennium? Science 287, 44–45. doi:10.1126/science.287.5450.44
- Cucchi, T., and Arbuckle, B. (2021). Animal Domestication: from Distant Past to Current Development and Issues. Anim. Front. 11 (3), 6–9. doi:10.1093/af/ vfab013
- Das, P. K. (2011). Ethnoveterinary Practices for Cattle Diseases in Ganjam District of Orissa, India. *Life Sci. Leafl.* 18, 700–706.
- Das, S. K., and Tripathi, H. (2009). Ethnoveterinary Practices and Socio-Cultural Values Associated with Animal Husbandry in Rural Sunderbans, West Bengal. *Indian J. Tradit. Knowl.* 8 (2), 201–205.
- Das, U. (2014). Ethnomedicinal and Pharmacognostic Studies of Some Antidiarrhoeal Plants of Lateritic Part of West Bengal. Santiniketan, India: Visva-Bharati University. [Ph.D. Thesis].
- Das, U., and Rahaman, C. H. (2014). An Observation on the Phytotherapeutic Uses of Plants by the Tribal People of Some forest Areas in Birbhum and Burdwan Districts, West Bengal, India. J. App. Pharm. Sci. 4 (4), 72–78.
- de Lucena, R. F., Lucena, C. M., Araújo, E. L., Alves, A. G., and de Albuquerque, U. P. (2013). Conservation Priorities of Useful Plants from Different Techniques of Collection and Analysis of Ethnobotanical Data. *Acad. Bras. Cienc.* 85 (1), 169–186. doi:10.1590/s0001-37652013005000013
- de Oliveira, R. L., Lins Neto, E. M., Araújo, E. L., and Albuquerque, U. P. (2007). Conservation Priorities and Population Structure of Woody Medicinal Plants in an Area of Caatinga Vegetation (Pernambuco State, NE Brazil). *Environ. Monit. Assess.* 132 (1-3), 189–206. doi:10.1007/s10661-006-9528-7
- Dey, A., and De, J. N. (2010). Ethnoveterinary Uses of Medicinal Plants by the Aboriginals of Purulia District, West Bengal, India. *Int. J. Bot.* 6 (4), 433–440. doi:10.3923/ijb.2010.433.440
- Disler, M., Ivemeyer, S., Hamburger, M., Vogl, C. R., Tesic, A., Klarer, F., et al. (2014). Ethnoveterinary Herbal Remedies Used by Farmers in Four northeastern Swiss Cantons (St. Gallen, Thurgau, Appenzell Innerrhoden and Appenzell Ausserrhoden). J. Ethnobiol. Ethnomed. 10 (1), 32. doi:10.1186/ 1746-4269-10-32
- Dixit, R. D. (1984). A Census of the Indian Pteridophytes. Culcutta: Botanical Survey of India.
- Dudney, K., Warren, S., Sills, E., and Jacka, J. (2015). How Study Design Influences the Ranking of Medicinal Plant Importance: a Case Study from Ghana, West Africa. *Econ. Bot.* 69, 306–317. doi:10.1007/s12231-015-9322-y
- Erarslan, Z. B., and Kültür, Ş. (2019). Ethnoveterinary Medicine in Turkey: a Comprehensive Review. *Turkish J. Vet. Anim. Sci.* 43 (3), 555–582. doi:10.3906/ vet-1904-8
- Eshetu, G. R., Dejene, T. A., Telila, L. B., and Bekele, D. F. (2015). Ethnoveterinary Medicinal Plants: Preparation and Application Methods by Traditional Healers in Selected Districts of Southern Ethiopia. *Vet. World* 8 (5), 674–684. doi:10. 14202/vetworld.2015.674-684
- Flores, H. E., and Flores, T. (1997). "Biology and Biochemistry of Underground Plant Storage Organs," in *Functionality of Food Phytochemicals*. Editors T. Johns and J. T. Romeo (Boston, MA: Springer), 113–132. doi:10.1007/ 978-1-4615-5919-1_5

- Fraser-Jenkins, C. R. (2008). Taxonomic Revision of Three Hundred Indian Subcontinental Pteridophytes with a Revised Census-List (A New Picture of Fern-Taxonomy and Nomenclature in the Indian Subcontinent). Dehra Dun, India: Bishen Singh Mahendra Pal Singh.
- Friedman, J., Yaniv, Z., Dafni, A., and Palewitch, D. (1986). A Preliminary Classification of the Healing Potential of Medicinal Plants, Based on a Rational Analysis of an Ethnopharmacological Field Survey Among Bedouins in the Negev Desert, Israel. J. Ethnopharmacol. 16 (2-3), 275–287. doi:10.1016/0378-8741(86)90094-2
- Galav, P., Jain, A., and Katewa, S. S. (2013). Traditional Veterinary Medicines Used by Livestock Owners of Rajasthan, India. *Indian J. Tradit. Knowl.* 12 (1), 47–55.
- Ganguli, S., Gupta, H., and Bhattacharya, K. (2016). Vegetation Structure and Species Diversity in Garh Jungle Sacred forest, West Bengal, India. Int. J. Agric. Environ. Res. 2 (9), 81–89.
- Gaur, R. D., Sharma, J., and Painuli, R. M. (2010). Plants Used in Traditional Healthcare of Livestock by Gujjar Community of Sub-himalayan Tracts, Uttarakhand, India. *Indian J. Nat. Prod. Resour.* 1 (2), 243–248.
- Ghosh, A. (1999). Herbal Veterinary from the Tribal Areas of Bankura District, West Bengal. J. Econ. Taxon. Bot. 23 (2), 557–560.
- Ghosh, A. K. (2008). Ethnomedicinal Plants Used in West Rarrh Region of West Bengal. Nat. Prod. Radiance 7, 461–465.
- Ghosh, A. K. (2011). Ethnoveterinary Medicine as Practiced by the Tribals of West Rarrh. J. Econ. Taxon. Bot. 35 (2), 424-428.
- Ghosh, A. K. (2002). Ethnoveterinary Medicines from Tribal Areas of Bankura and Medinipur Districts, West Bengal. *Indian J. Tradit. Knowl.* 1 (1), 93–95.
- Ghosh, A. K. (2003). Herbal Veterinary Medicine from the Tribal Areas of Midnapore and Bankura District, West Bengal. J. Econ. Taxon. Bot. 27 (3), 573–575.
- Giday, M., Asfaw, Z., and Woldu, Z. (2010). Ethnomedicinal Study of Plants Used by Sheko Ethnic Group of Ethiopia. J. Ethnopharmacol. 132 (1), 75–85. doi:10. 1016/j.jep.2010.07.046
- Giday, M., Asfaw, Z., and Woldu, Z. (2009). Medicinal Plants of the Meinit Ethnic Group of Ethiopia: an Ethnobotanical Study. J. Ethnopharmacol. 124 (3), 513–521. doi:10.1016/j.jep.2009.05.009
- Gomez-Beloz, A. (2002). Plant Use Knowledge of the Winiki-na Warao: The Case for Questionnaires in Ethnobotany. *Econ. Bot.* 56 (3), 231–241. doi:10.1663/ 0013-0001(2002)056[0231:PUKOTW]2.0.CO;2
- Guha Bakshi, D. N. (1984). Flora of Murshidabad District, West Bengal, India. Jodhpur, India: Scientific Publishers.
- Hamers, L., Hemeryck, Y., Herweyers, G., Janssen, M., Keters, H., Rousseau, R., et al. (1989). Similarity Measures in Scientometric Research: The Jaccard index versus Salton's Cosine Formula. *Inf. Process. Manag.* 25 (3), 315–318. doi:10. 1016/0306-4573(89)90048-4
- Hassan, N., Nisar, M., Kakar, S. U. R., Ul, F., Hassan, Z. Z., Nong, L., et al. (2017). Determination of Informant Consensus Factor of Medicinal Plants Used as Therapy in District Dir Lower Pakistan. J. Med. Plants Stud. 5 (4), 183-188.
- Hayta, S., Polat, R., and Selvi, S. (2014). Traditional Uses of Medicinal Plants in Elazığ (Turkey). J. Ethnopharmacol. 154 (3), 613–623. doi:10.1016/j.jep.2014. 04.026
- Heinrich, M., Ankli, A., Frei, B., Weimann, C., and Sticher, O. (1998). Medicinal Plants in Mexico: Healers' Consensus and Cultural Importance. *Soc. Sci. Med.* 47 (11), 1859–1871. doi:10.1016/s0277-9536(98)00181-6
- Heinrich, M., Lardos, A., Leonti, M., Weckerle, C., Willcox, M., Applequist, W., et al. (2018). Best Practice in Research: Consensus Statement on Ethnopharmacological Field Studies - ConSEFS. J. Ethnopharmacol. 211, 329–339. doi:10.1016/j.jep.2017.08.015
- Heinrich, M., and Verpoorte, R. (2014). Good Practice in Ethnopharmacology and Other Sciences Relying on Taxonomic Nomenclature. J. Ethnopharmacol. 152 (3), 385–386. doi:10.1016/j.jep.2014.01.016
- Hinsch, K. D., Aires, V., Hägele, W., and Hinsch, E. (2000). In Vitro tests for Essential Sperm Functions Using the Phyto-Oestrogen Genistein as a Test Substance. Andrologia 32 (4-5), 225–231. doi:10.1046/j.1439-0272.2000. 00389.x
- Hunday, A., and Banerjee, S. (1967). Geology and mineral Resources of West Bengal. Mem. Geol. Soc. India 97, 44–51.

- International Society of Ethnobiology (2006). International Society of Ethnobiology Code of Ethics (With 2008 Additions). Available from: http://ethnobiology.net/code-of-ethics/(Accessed February 23, 2015).
- Jain, S. K., and Dey, J. N. (1966). Observations of Ethnobotany of Purulia, West Bengal. Bull. Bot. Surv. India 8, 237–257.
- Jain, S. K. (1999). *Dictionary of Ethnoveterinary Plants of India*. New Delhi, India: Deep Publications.
- Jain, S. K. (2012). Dictionary of Indian Folk Medicine and Ethnobotany. New Delhi, India: Deep publications.
- Jain, S. K., and Rao, R. R. (1977). *A Handbook of Field and Herbarium Methods*. New Delhi, India: Today and Tomorrow's Printers and Publishers.
- Jain, V., and Jain, S. K. (2016). Compendium of Indian Folk Medicine and Ethnobotany (1991-2015). New Delhi, India: Deep publications.
- Jayakumar, S., Sathiskumar, S., Baskaran, N., Arumugam, R., and Vanitha, V. (2017). Ethno-veterinary Practices in Southern India for Captive Asian Elephant Ailments. J. Ethnopharmacol. 200, 182–204. doi:10.1016/j.jep.2017. 02.039
- Jorim, R. Y., Korape, S., Legu, W., Koch, M., Barrows, L. R., Matainaho, T. K., et al. (2012). An Ethnobotanical Survey of Medicinal Plants Used in the Eastern highlands of Papua New Guinea. J. Ethnobiol. Ethnomed. 8 (1), 47. doi:10.1186/ 1746-4269-8-47
- Joshi, H. G. (2012). Vegetation Structure, Floristic Composition and Soil Nutrient Status in Three Sites of Tropical Dry Deciduous forest of West Bengal, India. *Indian J. Fundam. Appl. Life Sci.* 2 (2), 355–364.
- Katewa, S. S., Jain, A., and Galav, P. K. (2010). Traditional Folk Veterinary Medicines. Jodhpur, India: Scientific Publishers.
- Khandelwal, N. (2017). Ethnoveterinary Practices Among Women of Banaskantha District, Gujarat. Indian J. Tradit. Knowl 16 (4), 614–625.
- Kimondo, J., Miaron, J., Mutai, P., and Njogu, P. (2015). Ethnobotanical Survey of Food and Medicinal Plants of the Ilkisonko Maasai Community in Kenya. J. Ethnopharmacol. 175, 463–469. doi:10.1016/j.jep.2015.10.013
- Kumar, A., Pandey, V. C., and Tewari, D. D. (2012). Documentation and Determination of Consensus about Phytotherapeutic Veterinary Practices Among the Tharu Tribal Community of Uttar Pradesh, India. *Trop. Anim. Health Prod.* 44 (4), 863–872. doi:10.1007/s11250-011-9979-x
- Kumar, B. S. A., Lakshman, K., Jayaveera, K. N., Shekar, D. S., Kumar, A. A., and Manoj, B. (2010). Antioxidant and Antipyretic Properties of Methanolic Extract of Amaranthus spinosus Leaves. Asian Pac. J. Trop. Med. 3 (9), 702–706. doi:10. 1016/s1995-7645(10)60169-1
- Kumar, M., Rawat, P., Dixit, P., Mishra, D., Gautam, A. K., Pandey, R., et al. (2010). Anti-osteoporotic Constituents from Indian Medicinal Plants. *Phytomedicine* 17 (13), 993–999. doi:10.1016/j.phymed.2010.03.014
- Kumar, R., and Bharati, K. A. (2013). New Claims in Folk Veterinary Medicines from Uttar Pradesh, India. J. Ethnopharmacol. 146 (2), 581–593. doi:10.1016/j. jep.2013.01.030
- Lakshminarayana, V., and Rao, G. N. (2013). Ethnoveterinary Practices in north Coastal Districts of Andhra Pradesh, India. J. Nat. Remedies 13 (2), 109–117.
- Leonti, M., Sticher, O., and Heinrich, M. (2002). Medicinal Plants of the Popoluca, México: Organoleptic Properties as Indigenous Selection Criteria. J. Ethnopharmacol. 81 (3), 307–315. doi:10.1016/s0378-8741(02)00078-8
- Leonti, M. (2022). The Relevance of Quantitative Ethnobotanical Indices for Ethnopharmacology and Ethnobotany. J. Ethnopharmacol. 288, 115008. doi:10.1016/j.jep.2022.115008
- Leonti, M., Ramirez R., F., Sticher, O., and Heinrich, M. (2003). Medicinal Flora of the Popoluca, Mexico: A Botanical Systematical Perspective. *Econ. Bot.* 57 (2), 218–230. doi:10.1663/0013-0001(2003)057[0218:mfotpm]2.0.co;2
- Malik, A., Mehmood, M. H., Channa, H., Akhtar, M. S., and Gilani, A. H. (2017).
 Pharmacological Basis for the Medicinal Use of Polyherbal Formulation and its Ingredients in Cardiovascular Disorders Using Rodents. BMC Complement. Altern. Med. 17 (1), 142. doi:10.1186/s12906-017-1644-0
- Mall, T. P. (2009). Ethnobotanical Investigation of Underground Plant Parts from North Central Tarai Forests of U.P. (A Case Study). *Int. J. Plant Sci.* 4 (2), 618–621.
- Mandal, M. K., and Chauhan, J. P. S. (2000). A Survey on Ethnoveterinary Medicine Practices in West Bengal. *Indian J. Vet. Med.* 20 (2), 90–91.
- Mandal, S. K., and Rahaman, C. H. (2014). Determination of Informants' Consensus and Documentation of Ethnoveterinary Practices from Birbhum District of West Bengal, India. *Indian J. Tradit. Knowl.* 13 (4), 742–751.

- Mandal, S. K., and Rahaman, C. H. (2016). Documentation and Consensus Analysis of Traditional Knowledge about Ethnoveterinary Medicinal Plants of Birbhum District, West Bengal (India). *Int. J. Livest. Res.* 6 (1), 43–56. doi:10. 5455/ijlr.20160113031509
- Manoranjotham, M., and Kamaraj, M. (2016). Ethnoveterinary Usage of Medicinal Plants in Pachamalai Hills, Tamil Nadu, India. *J. Appl. Adv. Res.* 1 (3), 31–36. doi:10.21839/jaar.2016.v1i3.31
- Martin, G. J. (1995). Ethnobotany: A Methods Manual. UK: Chapman & Hall.
- Medeiros, M. F. T., da Silva, P. S., and de Albuquerque, U. P. (2011). Quantification in Ethnobotanical Research: an Overview of Indices Used from 1995 to 2009. *Sitientibus Sér. Ci. Biol.* 11 (2), 211–230. doi:10.13102/scb108
- Michelson, S., and Schofield, T. (2002). *The Biostatistics Cookbook*. USA: Kluwer Academic Publishers.
- Mishra, D. (2013). Cattle Wounds and Ethnoveterinary Medicine: A Study in Polasara Block, Ganjam District, Orissa, India. *Indian J. Tradit. Knowl.* 12 (1), 62–65.
- Mitra, S., and Mukherjee, S. K. (2007). "Plants Used as Ethnoveterinary Medicine in Uttar and Dakshin Dinajpur Districts of West Bengal, India," in Advances in Ethnobotany. Editors A. P. Das and A. K. Pandey (Dehra Dun: Bishen Singh Mahendra Pal Singh), 117–122.
- Molares, S., and Ladio, A. (2009). Ethnobotanical Review of the Mapuche Medicinal flora: Use Patterns on a Regional Scale. J. Ethnopharmacol. 122 (2), 251–260. doi:10.1016/j.jep.2009.01.003
- Mondal, S., and Rahaman, C. H. (2012). Medicinal Plants Used by the Tribal People of Birbhum District of West Bengal and Dumka District of Jharkhand in India. *Indian J. Tradit. Knowl* 11 (4), 674–679.
- Mukherjee, A., and Namahata, D. (1988). Herbal Veterinary Medicine as Practiced by the Tribals of Bankura Districts. J. Bengal Nat. Hist. Soc. 7 (1), 69–71.
- Mutua, F., Sharma, G., Grace, D., Bandyopadhyay, S., Shome, B., and Lindahl, J. (2020). A Review of Animal Health and Drug Use Practices in India, and Their Possible Link to Antimicrobial Resistance. *Antimicrob. Resist. Infect. Control.* 9 (1), 103–113. doi:10.1186/s13756-020-00760-3
- Nalini, G., Vinoth, P. V., Chidambaranathan, N., and Jeyasundari, K. (2011). Evaluation of Anti-tumour Activity of *Cissus Quadrangularis* Linn. Against Dalton's Ascitic Lymphoma and Erlich Ascitic Induced Carcinoma in Mice. *Int. J. Pharm. Sci. Rev. Res.* 8 (1), 75–79.
- Natarajan, V., and Arul Gnana Dhas, A. S. (2013). Effect of Active Fraction Isolated from the Leaf Extract of *Dregea Volubilis* [Linn.] Benth. On Plasma Glucose Concentration and Lipid Profile in Streptozotocin-Induced Diabetic Rats. *SpringerPlus* 2, 394. doi:10.1186/2193-1801-2-394
- NAVS (2014). Human Resource Needs in Veterinary and Animal Sciences. New Delhi, India: National Academy of Veterinary Sciences. Policy Paper No. 2Available from: http://www.navsindia.org/downloads/files/n593137c054c72. pdf (Accessed February 14, 2022).
- NMPB (2015). Standard for Good Field Collection Practices of Medicinal Plants. New Delhi, India: National Medicinal Plants Board, Department of AYUSH, Ministry of Health and Family Welfare, Government of India. Available from: https://www.nmpb.nic.in/sites/default/files/STANDARD_FOR_GFCP2.pdf.
- Pal, D. C., and Jain, S. K. (1998). Tribal Medicine. Kolkata: Naya Prokash.
- Pal, D. C. (1980). Observations on the Folklore about Plants Used in Veterinary Medicine in Bengal, Orissa and Bihar. Bull. Bot. Surv. India 22 (1-4), 96–99.
- Pal, D. C. (1981). "Plants Used in Treatment of Cattle and Birds Among Tribals of Eastern India," in *Glimpses of Indian Ethnobotany*. Editor S. K. Jain (New Delhi: Oxford and IBH), 245–257.
- Pal, D. C. (1992). Observation on Folklore About Plants Used in Veterinary Medicine in Bengal, Bihar and Orissa - II. J. Econ. Taxon. Bot. (Addl. Ser.) 10, 137–141.
- Pande, P. C., Tiwari, L., and Pande, H. C. (2007). Ethnoveterinary Plants of Uttaranchal-a Review. *Indian J. Tradit. Knowl.* 6 (3), 444–458.
- Pandit, P. K. (2010). Inventory of Ethnoveterinary Medicinal Plants of Jhargram Division of West Bengal. *Indian For*. 136 (9), 1183–1194.
- Pangging, G., Sharma, C. L., and Sharma, M. (2018). Ethnobotanical Studies of Magico-Religious Plants with Reference to Khampti Tribe. *Int. J. Life Sci. Res.* 6 (2), 196–202.
- Parthiban, R., Vijayakumar, S., Prabhu, S., and Morvin Yabesh, J. G. E. (2016). Quantitative Traditional Knowledge of Medicinal Plants Used to Treat Livestock Diseases from Kudavasal Taluk of Thiruvarur District, Tamil

Nadu, India. Revista Brasileira de Farmacognosia 26 (1), 109-121. doi:10.1016/j. bjp.2015.07.016

- Patil, U. K., Singh, A., and Chakraborty, A. K. (2011). Role of Piperine as a Bioavailability Enhancer. Int. J. Recent Adv. Pharm. Sci. 4, 16–23.
- Paul, T. K., Lakshminarasimhan, P., Chowdhery, H. J., Dash, S. S., and Singh, P. (2015). "Flora of West Bengal," in *Leguminosae to Aizoaceae, Vol. II* (Calcutta: Botanical Survey of India).
- Pavithra, B. H., Prakash, N., and Jayakumar, K. (2009). Modification of Pharmacokinetics of Norfloxacin Following Oral Administration of Curcumin in Rabbits. J. Vet. Sci. 10 (4), 293–297. doi:10.4142/jvs.2009.10.4.293
- Piluzza, G., Virdis, S., Serralutzu, F., and Bullitta, S. (2015). Uses of Plants, Animal and mineral Substances in Mediterranean Ethno-Veterinary Practices for the Care of Small Ruminants. *J. Ethnopharmacol.* 168, 87–99. doi:10.1016/j.jep. 2015.03.056
- Pradhan, B., and Rahaman, C. H. (2015). Phytosociological Study of Plant Species in Three Tropical Dry Deciduous Forests of Birbhum District, West Bengal, India. J. Biodivers. Environ. Sci. 7 (2), 22–31.
- Prakash, P., Radha, M., Kumar, M., Pundir, A., Puri, S., Prakash, S., et al. (2021). Documentation of Commonly Used Ethnoveterinary Medicines from Wild Plants of the High Mountains in Shimla District, Himachal Pradesh, India. *Horticulturae* 7 (10), 351. doi:10.3390/horticulturae7100351
- Purkayastha, R. P., and Chandra, A. (1985). *Manual of Indian Edible Mushrooms*. New Delhi: Today and Tomorrow's Printers and Publishers.
- Qazi, G., Bedi, K., Johri, R., Tikoo, M., Tikoo, A., Sharma, S., et al. (2003). Bioavailability Enchancing Activity of Zingiber Officinale Linn. And its Extracts/fractions thereofU.S. Patent Application 10/318,314. Washington, DC: U.S. Patent and Trademark Office.
- Rahaman, C. H., Ghosh, A., and Mandal, S. (2009). Studies on Ethnoveterinary Medicinal Plants Used by the Tribals of Birbhum District, West Bengal. J. Econ. Taxon. Bot. 33 (Suppl. l), 333–338.
- Rahaman, C. H. (2017). "Quantitative Ethnobotany: Its Importance in Bioprospecting and Conservation of Phytoresources," in ETHNOBOTANY of INDIA - North-East India and Andaman and Nicobar Islands. Editors T. Pullaiah, K. V. Krishnamurthy, and B. Bahadur (USA: Apple Academic Press), 269–292.
- Rahaman, C. H., and Saha, S. (2011). Traditional Phytotherapies for Gynaecological, Urino-Genital and Other Related Problems Practiced Among the Rural People of Bolpur Subdivision under Birbhum District, West Bengal, India. *Columbian J. Life Sci.* 12 (1-2), 73–78.
- Rajkumari, R., Nirmala, R. K., Singh, P. K., Das, A. K., Dutta, B. K., and Pinokiyo, A. (2014). Ethnoveterinary Plants Used by the Chiru Tribes of Manipur, Northeast India. *Indian J. Tradit. Knowl.* 13 (2), 368–376.
- Randhawa, G. K., Kullar, J. S., and Rajkumar (2011). Bioenhancers from Mother Nature and Their Applicability in Modern Medicine. *Int. J. Appl. Basic Med. Res.* 1 (1), 5–10. doi:10.4103/2229-516X.81972
- Ranjan, V., Lakshminarasimhan, P., Dash, S. S., and Chowdhery, H. J. (2016). "Flora of West Bengal," in *Apiaceae to Boraginaceae, Vol. III* (Calcutta: Botanical Survey of India).
- Reyes-García, V., Huanca, T., Vadez, V., Leonard, W., and Wilkie, D. (2006). Cultural, Practical, and Economic Value of Wild Plants: a Quantitative Study in the Bolivian Amazon. *Econ. Bot.* 60 (1), 62–74. doi:10.1663/0013-0001(2006)60 [62:cpaevo]2.0.co;2
- Saha, A., Mukhopadhyay, S. B., and Das Gupta, D. (2010). Inventory of Indigenous Healthcare Practices of Dairy Animals. *Indian J. Tradit. Knowl.* 9 (2), 326–332.
- Saha, M. R., De, S. D., and Sen, A. (2014). Ethnoveterinary Practices Among the Tribal Community of Malda District of West Bengal, India. *Indian J. Tradit. Knowl.* 13 (2), 359–367.
- Saha, P., Saraswat, G., Chakraborty, P., Banerjee, S., Pal, B. C., and Kabir, S. N. (2012). Puerarin, a Selective Oestrogen Receptor Modulator, Disrupts Pregnancy in Rats at Pre-implantation Stage. *Reproduction* 144 (5), 633–645. doi:10.1530/REP-11-0423
- Santoro, F. R., Ferreira Júnior, W. S., Araújo, T. A., Ladio, A. H., and Albuquerque, U. P. (2015). Does Plant Species Richness Guarantee the Resilience of Local Medical Systems? A Perspective from Utilitarian Redundancy. *PLoS ONE* 10 (3), e0119826. doi:10.1371/journal.pone.0119826
- Sanyal, M. N. (1994). *Flora of Bankura District, West Bengal.* Dehra dun, India: Bishen Singh Mahendra Pal Singh.

- Sargin, S. A., Akcicek, E., and Selvi, S. (2013). An Ethno Botanical Study of Medicinal Plants Used by the Local People of Alsehir (Manisa) in Turkey. J. Ethnopharmacol. 150 (3), 860–874.
- Saxena, H. O., and Brahmam, M. (1994-1996). The Flora of Orissa. Bhubaneswar: Regional Research Laboratory & Orissa Forest Development Corporation Ltd.
- Sharma, R., Manhas, R. K., and Magotra, R. (2012). Ethnoveterinary Remedies of Diseases Among Milk Yielding Animals in Kathua, Jammu and Kashmir, India. J. Ethnopharmacol 141 (1), 265–272. doi:10.1016/j.jep.2012.02.027
- Sharma, U. K. (2012). *Ethnoveterinary Plants of North East India*. Dehra Dun, India: Bishen Singh and Mahendra Pal Singh.
- Sheeba, A. M., Deepthi, S. R., and Mini, I. (2013). "Evaluation of Antimicrobial Potential of an Invasive weed Amaranthus Spinosus L.," in Prospects in Bioscience: Addressing the Issues. Editors A. Sabu and A. Augustine (India: Springer), 117–123.
- Shen, S., Qian, J., and Ren, J. (2010). Ethnoveterinary Plant Remedies Used by Nu People in NW Yunnan of China. J. Ethnobiol. Ethnomed. 6, 24. doi:10.1186/ 1746-4269-6-24
- Shrivastava, S., Jain, A. K., and Mathur, R. (2012). Documentation of Herbal Medicines Used in Treatment of Diseases of Goats (*Cypris Communis*) in and Around Gwalior (M.P.). *Indian J. Nat. Prod. Resour.* 3 (2), 278–280.
- Sikarwar, R. L. S. (2017). "An Overview of Ethnoveterinary Medicines of the Indo-Gangetic Region," in *Ethnobotany of India - the Indo-Gangetic Region and Central India*. Editors T. Pullaiah, K. V. Krishnamurthy, and B. Bahadur (USA: Apple Academic Press), 211–319.
- Singer, R. (1986). *The Agaricales in Modern Taxonomy*. Dehra dun, India: Bishen Singh Mahendra Pal Singh.
- Somvanshi, R. (2006). Veterinary Medicine and Animal Keeping in Ancient India. Asian Agri-History 10, 133–146.
- Stohs, S. J., and Ray, S. D. (2013). A Review and Evaluation of the Efficacy and Safety of Cissus Quadrangularis Extracts. Phytother. Res. 27 (8), 1107–1114. doi:10.1002/ptr.4846
- Tariq, A., Adnan, M., and Mussarat, S. (2016). Use of Ethnoveterinary Medicines by the People Living Near Pak-Afghan Border Region. *Slov. Vet. Zb.* 53 (3), 119–130.
- Thomas, E., Vandebroek, I., and Van Damme, P. (2007). What Works in the Field? A Comparison of Different Interviewing Methods in Ethnobotany with Special Reference to the Use of Photographs. *Econ. Bot.* 61 (4), 376–384. doi:10.1663/ 0013-0001(2007)61[376:wwitfa]2.0.co;2
- Trotter, R., and Logan, M. (1986). "Informant Consensus: a New Approach for Identifying Potentially Effective Medicinal Plants," in *Plants in Indigenous Medicine and Diet: Biobehavioural Approaches*. Editor N. L. Etkin (Bedford Hills, NY: Redgrave publishers), 91–112.
- Umair, M., Altaf, M., and Abbasi, A. M. (2017). An Ethnobotanical Survey of Indigenous Medicinal Plants in Hafizabad District, Punjab-Pakistan. *PLOS One* 12 (6), e0177912. doi:10.1371/journal.pone.0177912
- Vijayakumar, S., Harikrishnan, J. P., Prabhu, S., Morvin Yabesh, J. E., and Manogar, P. (2016). Quantitative Ethnobotanical Survey of Traditional Siddha Medical Practitioners from Thiruvarur District with Hepatoprotective Potentials through In Silico Methods. Achievements Life Sci. 10 (1), 11–26. doi:10.1016/j.als.2016.03.001
- Vogl, C. R., Vogl-Lukasser, B., and Puri, R. K. (2004). Tools and Methods for Data Collection in Ethnobotanical Studies of Homegardens. *Field Methods* 16 (3), 285–306. doi:10.1177/1525822x04266844
- Weckerle, C. S., de Boer, H. J., Puri, R. K., van Andel, T., Bussmann, R. W., and Leonti, M. (2018). Recommended Standards for Conducting and Reporting Ethnopharmacological Field Studies. *J. Ethnopharmacol.* 210, 125–132. doi:10. 1016/j.jep.2017.08.018
- Yabesh, J. E., Prabhu, S., and Vijayakumar, S. (2014). An Ethnobotanical Study of Medicinal Plants Used by Traditional Healers in Silent valley of Kerala, India. *J. Ethnopharmacol.* 154 (3), 774–789. doi:10.1016/j.jep.2014.05.004
- Yan, Y. D., Kim, D. H., Sung, J. H., Yong, C. S., and Choi, H. G. (2010). Enhanced Oral Bioavailability of Docetaxel in Rats by Four Consecutive Days of Pretreatment with Curcumin. *Int. J. Pharm.* 399 (1-2), 116–120. doi:10.1016/j. ijpharm.2010.08.015
- Yineger, H., Kelbessa, E., Bekele, T., and Lulekal, E. (2007). Ethnoveterinary Medicinal Plants at Bale Mountains national park, Ethiopia. J. Ethnopharmacol. 112 (1), 55–70. doi:10.1016/j.jep.2007.02.001

- Zhang, W., Tan, T. M., and Lim, L. Y. (2007). Impact of Curcumin-Induced Changes in P-Glycoprotein and CYP3A Expression on the Pharmacokinetics of Peroral Celiprolol and Midazolam in Rats. *Drug Metab. Dispos.* 35 (1), 110–115. doi:10.1124/dmd.106.011072
- Zia-ud-Din, S., Zafar, I., Khan, M. N., Jonsson, N. N., and Muhammad, S. (2010). Documentation of Ethnoveterinary Practices Used for Treatment of Different Ailments in a Selected Hilly Area of Pakistan. *Int. J. Agric. Biol.* 12 (3), 353–358.

Conflict of Interest: The authors declare that the research was conducted in the absence of any commercial or financial relationships that could be construed as a potential conflict of interest.

Publisher's Note: All claims expressed in this article are solely those of the authors and do not necessarily represent those of their affiliated organizations or those of the publisher, the editors, and the reviewers. Any product that may be evaluated in this article, or claim that may be made by its manufacturer, is not guaranteed or endorsed by the publisher.

Copyright © 2022 Mandal and Rahaman. This is an open-access article distributed under the terms of the Creative Commons Attribution License (CC BY). The use, distribution or reproduction in other forums is permitted, provided the original author(s) and the copyright owner(s) are credited and that the original publication in this journal is cited, in accordance with accepted academic practice. No use, distribution or reproduction is permitted which does not comply with these terms.