



# Organocatalytic Enantioselective Conjugate Addition of Nitromethane to Benzylidene-2-Benzoyl Acetate: Asymmetric Synthesis of ABT – 627, an Endothelin Receptor Antagonist

#### Saumen Hajra<sup>1\*</sup>, Sk Mohammad Aziz<sup>2†‡</sup>, Bibekananda Jana<sup>1,2†</sup> and Sunit Hazra<sup>2‡</sup>

<sup>1</sup> Centre of Biomedical Research, Sanjay Gandhi Post-Graduate Institute of Medical Sciences, Lucknow, India, <sup>2</sup> Department of Chemistry, Indian Institute of Technology Kharagpur, Kharagpur, India

First catalytic and enantioselective conjugate addition of nitromethane to benzylidene-2-benzoyl acetate has been developed using dihydroquinine derived squaramide catalyst with moderate to high selectivities. Asymmetric total synthesis of ABT-627, a potent ETA receptor antagonist is accomplished utilizing the developed method in overall 15.7% yield.

Keywords: nitromethane, conjugate addition, organocatalytic, asymmetric synthesis, ABT - 627

# INTRODUCTION

The nitro compounds due to their easy transformations into other diverse functional groups, role as valuable reagents as well as their presence in many natural products occupy a distinct position in organic synthesis (Ono, 2001). Particularly, synthesis of nitrogen containing heterocyclic compounds such as pyrroles, indoles, pyrrolidines, and their derivatives have often been achieved via the intermediacy of suitable nitro compounds. Among the five-membered nitrogen heterocycles, the pyrrolidine-3-carboxylic acid and its aryl substituted analogs are privileged structural motifs present in a wide range of biologically active therapeutic agents (Pandey et al., 2006; Royer, 2009). Specially, the 2,4-disubstituted pyrrolidine-3-carboxylic acids are of particular interest owing to their preclinical and clinical activities toward endothelin-A receptor antagonists such as ABT 627 and ABT 546 (**Figure 1**; Bhagwat et al., 1996; Winn et al., 1996; Tasker et al., 1997; Liu et al., 1998; Wu-Wong et al., 1999; Jae et al., 2001; Young et al., 2007; He et al., 2010). The important biological profile coupled with the *trans-trans* stereo disposition of the -CO<sub>2</sub>H group with adjacent substituents have generated substantial synthetic challenges to organic chemists for the asymmetric synthesis of these 2,4-disubstituted pyrrolidine-3-carboxylic acids.

From a retrosynthetic view point, 2,4-diaryl pyrrolidine-3-carboxylic acids 1 can be obtained from  $\alpha$ -benzoyl- $\beta$ -aryl- $\gamma$ -nitro butyric acid derivative 2, which can be synthesized either by Michael addition of 1,3-dicarbonyl compounds to nitrostyrenes (route A, Scheme 1) or by nitromethane addition to benzylidene-2-benzoyl acetate (route B, Scheme 1). Till date, there are several reports on metal (Ji et al., 1999; Barnes et al., 2002; Evans and Seidel, 2005; Evans et al., 2007) or organocatalyzed (Okino et al., 2005; Malerich et al., 2008; Han et al., 2009; Jiang et al., 2009; Dong et al., 2012; Chen et al., 2013; Jia et al., 2013) asymmetric conjugate addition of malonates to nitroolefins. However, the addition of ethyl benzoyl acetate or its derivatives to nitro styrene, particularly toward the synthesis of ABT-627 and ABT-546 are not explored much. In 2002,

#### OPEN ACCESS

Edited by:

Alexey Sukhorukov, N. D. Zelinsky Institute of Organic Chemistry (RAS), Russia

#### Reviewed by:

Subhas Chandra Pan, Indian Institute of Technology Guwahati, India Luca Bernardi, University of Bologna, Italy Mariafrancesca Fochi, University of Bologna, Italy

#### \*Correspondence:

Saumen Hajra saumen.hajra@cbmr.res.in; saumen.hajra@gmail.com

<sup>†</sup>These authors have contributed equally to this work

#### <sup>‡</sup>Present address:

Sk Mohammad Aziz, Department of Chemistry, Narajole Raj College, Narajole, India Sunit Hazra, Department of Applied Chemistry, Graduate School of Engineering, Osaka University, Suita, Japan

#### Specialty section:

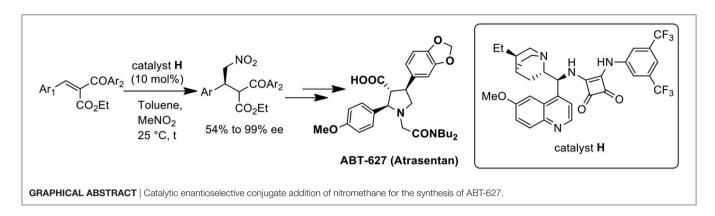
This article was submitted to Organic Chemistry, a section of the journal Frontiers in Chemistry

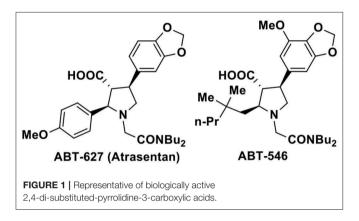
Received: 14 November 2019 Accepted: 13 February 2020 Published: 05 March 2020

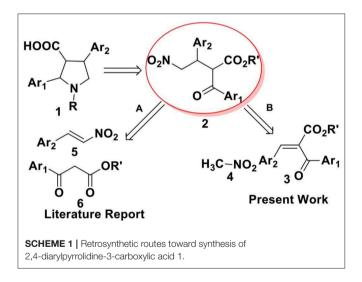
#### Citation:

Hajra S, Aziz SM, Jana B and Hazra S (2020) Organocatalytic Enantioselective Conjugate Addition of Nitromethane to Benzylidene-2-Benzoyl Acetate: Asymmetric Synthesis of ABT – 627, an Endothelin Receptor Antagonist. Front. Chem. 8:135. doi: 10.3389/fchem.2020.00135

1







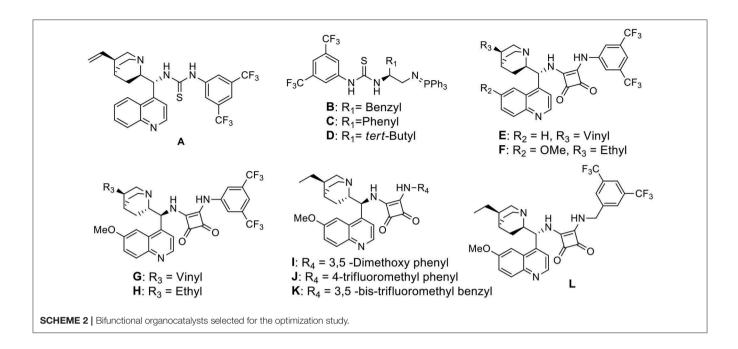
Barnes and co-workers reported an efficient bis(oxazoline)-Mg(OTf)<sub>2</sub> complex mediated addition of ketoesters to nitroolefins for the synthesis of ABT-546 with 88% selectivity and the adduct for ABT-627 with 70% selectivity (Barnes et al., 2002). The second strategy to synthesize  $\alpha$ -acyl- $\beta$ aryl- $\gamma$ -amino butyric acid esters **2** includes the addition of nitromethane to benzylidene-2-benzoyl acetate **3**. We (Hajra et al., 2013) and others (Ooi et al., 2004; Chiarucci et al., 2012) reported the asymmetric conjugate addition of nitroalkane to alkylidenemalonates with good to excellent enantioselectivity. However, the addition of nitromethane to benzylidene benzoyl acetate **3** toward the synthesis of 2,4-disubstituted pyrrolidine-3-carboxylic acid derivatives **1** has not been investigated in details. Herein, we report an organocatalytic asymmetric conjugate addition of nitromethane to benzylidene-2-benzoyl acetate for the synthesis of  $\alpha$ -benzoyl- $\beta$ -aryl- $\gamma$ -nitro butyric acid derivatives and its application for the total synthesis of ABT-627, an endothelin receptor antagonist.

# **RESULTS AND DISCUSSION**

Our previous report (Hajra et al., 2013) on enantioselective nitromethane addition to alkylidenemalonates catalyzed by cinchona-alkaloid derived thiourea based organocatalyst offered a simple but efficient route to the non-racemic synthesis of 3-substituted pyrrolidine/pyrrolidone class of compounds. The regular occurrence of aryl groups in many pyrrolidine/pyrrolidone based natural products provoked us to further extend the protocol to the enantioselective conjugate addition of nitromethane to benzyledine-2-benzoyl acetate.

In recent decade, the library of chiral bifunctional hydrogen bond donor organocatalysts have been enriched by the pioneering discoveries of Jacobsen (Yoon and Jacobsen, 2005), Takemoto (Okino et al., 2005), Rawal (Malerich et al., 2008), Dixon (Núñez et al., 2013), and others (Vakulya et al., 2005; Yang and Du, 2010). These vast arrays of catalysts along with their unique activation mode toward nitroalkanes allured us to identify the effective organocatalyst for our reaction.

We started our investigation by studying the nitromethane addition to substrate **3a** using various organocatalysts (**Scheme 2, Table 1**). To our delight, the initial experiment with catalyst **A** gave good yield (71%) of the product with encouraging enantioselectivity (47% ee, of major diastereisomer) (**Table 1**, entry 1). Then effect of increasing basicity of the catalysts was checked using bifunctional iminophosphorane organocatalysts. The chiral amino acids derived catalysts **B-D** gave better yields (82, 80, and 85%, respectively), but the diastereo- and enantioselectivities were poor (entries 2–4). We also examined some chiral squaramide based hydrogen bonding organocatalysts **E-L** (entries 5–12).



The cinchonine derived squaramide catalyst E gave 61% yield of the product with better dr (4:1) and slightly higher ee (58%) (entry 5) whereas a quinine derived squaramide catalyst G further improved the yield (72%) and enantioselectivity (64%) with reverse asymmetric induction (entry 7) but the diastereoselectivity was not good (dr 1.2:1). On the other hand, the dihydroquinidine derived catalyst F afforded similar yield (72%) of the product with a bit higher selectivity (dr 1.9:1, ee 75%) (entry 6) and its pseudoenantiomeric catalyst H afforded the best result among the catalysts screened with 74% yield and 81% enantioselectivity in favor of the major isomer (dr 4:1) (entry 8). Variation in aryl moieties of the squaramide motifs (catalysts I-L), however, were found to be inferior to catalyst H on the stereochemical outcome of the reaction (entries 9–12).

With the optimized catalyst **H**, we then turned our attention to find the suitable solvent for the reaction and thus a solvent screening study was performed (**Table 2**). The study revealed the effect of different solvents on the diastereoselectivity and enantioselectivity of the reaction. We found toluene to be the best solvent of choice in terms of overall yield (74%), diastereoselectivity (dr = 4:1) and enantioselectivity [ee = 81/69 (major/ minor)] of the desired product **2a** (entry 6, **Table 2**).

Having optimized the reaction conditions, the applicability of current method was then checked with various aromatic and heterocyclic benzylidene-2-benzoyl acetate substrates (Scheme 3; NMR spectra and HPLC chromatograms of all new compounds are disclosed in the **Supplementary Material**). All the substrates **3a-n** investigated underwent smooth reaction to provide the corresponding products **2a-n** in good yields with moderate diastereoselectivity. In general, yields were higher with substituted aromatic groups on substrates. The *para*-substituent on benzene ring lowered the diaseteroselectivity (**2b-e**) except for 
 TABLE 1 | Catalyst screening study<sup>a</sup>.

|       | COF<br>3a | Ph Tol                 | alyst<br>NO <sub>2</sub><br>uene,<br>C, 72 h | → CO <sub>2</sub> Et<br>2a |
|-------|-----------|------------------------|--|----------------------------|
| Entry | catalyst  | Yield <sup>b</sup> (%) | dr   | ee <sup>c</sup> (major)(%) |
| 1     | А         | 71                     | 4:1  | 47                         |
| 2     | В         | 82                     | 1:1  | 25                         |
| 3     | С         | 80                     | 1:1  | 33                         |
| 4     | D         | 85                     | 1.5:1  | 40                         |
| 5     | Е         | 61                     | 4:1  | 58                         |
| 6     | F         | 72                     | 1.9:1  | 75                         |
| 7     | G         | 72                     | 1.2:1  | ( <b>-</b> )64             |
| 8     | н         | 74                     | 4:1  | (–)81                      |
| 9     | I         | 56                     | 1.2:1  | ( <b>-</b> )54             |
| 10    | J         | 64                     | 1.2:1  | (–)58                      |
| 11    | К         | 64                     | 1.5:1  | ( <b>-</b> )33             |
| 12    | L         | 62                     | 2.3:1  | 58                         |

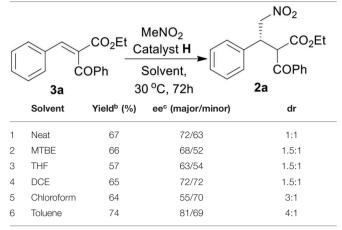
<sup>a</sup>Reaction conditions: **3a** (0.40 mmol), catalyst (10 mol%) in nitromethane (0.4 ml, 20 equiv.) and toluene (0.8 ml) was stirred at room temperature (30°C). <sup>b</sup>Isolated yields after column chromatography; 10–20% substrate was recovered.

<sup>c</sup>Enantioselectivity was determined by HPLC using chiral column.

Bold values indicate the optimized reaction conditions

*p*-methyl substrate where the diaseteroselectivity was good (**2f**, 4:1). Substrates with electron donating group at *para*-position showed slightly higher enantioselectivity compared to those with electron withdrawing groups. Substrate with a methoxy group at *meta*-position showed moderate selectivity (**2g**, dr 1.4:1, ee 68%). The best enantioselection was observed in case of *ortho*-fluoro

TABLE 2 | Solvent screening with optimized catalyst Ha.



<sup>a</sup>Reaction conditions: **3a** (0.357 mmol), catalyst (10 mol%) in nitromethane (0.4 ml, 20 equiv), and solvent (0.7 ml) was stirred at room temperature (30°C).

<sup>b</sup> Isolated yields after column chromatography; 10–20% substrate **3a** was recovered. <sup>c</sup> Enantioselectivity was determined by HPLC using chiral column.

substrate (**2h**, ee>99%) with moderate diastereoselectivity (dr 1.5:1). The 3,5-dimethoxy (**2i**, dr 1.1:1, ee 62%) and quinoline (**2n**, dr.1.2:1, ee 68%) derived substrates showed comparable results. Moderate dr with good enantioselectivity of the addition product was obtained in case of 2-thienyl substrate (**2j**, dr 1.5:1, ee 85%) and *N*-nosyl-3-indolyl substrate (**2m**, dr 1.9:1, ee 87%). Both dr and ee were found to be low for aliphatic 2-benzoyl acetate substrates **2k** (dr 1.1:1, ee 54%) and **2l** (dr 1.1:1, ee 57%). The stereochemistry of the products **2** was assigned based on the analogy of our earlier work (Hajra et al., 2013).

The nitromethane addition product 2 could be the key precursor for the synthesis of 2,4-diaryl-pyrrolidine-3-carboxylic acids or esters by common synthetic transformation. One of these classes of compounds is atrasentan (ABT 627), a potent selective antagonist of endothelin-A (ETA) receptor, inhibits angiogenesis and tumor cell proliferation by down regulating the endothelin-A (ETA) receptor signaling. Previously the total synthesis of ABT-627 had been achieved by employing chiral auxiliary mediated acylation (Winn et al., 1996), aldol reaction (Wittenberger and McLaughlin, 1999), and hetero Diels-Alder reaction (Buchholz and Reißig, 2003). Our journey for the catalytic enantioselective synthesis of ABT-627 began with the 1.0 mmol scale reaction of 30 with nitromethane under optimized condition. Catalyst F was used in this reaction for stereochemical requirement of the addition product (Scheme 4). Raney nickel mediated hydrogenation of the nitromethane addition product 20 produced intermediated imine compound, which was then subjected to sodium cyanoborohydride reduction to yield the pyrrolidine 7 in 84% yield over two steps (crude reaction mixture showed 2.6:1 dr, major product separated by column chromatography to obtain 56% of desired diastereoisomer of 7). Pyrrolidine 7 was then alkylated to get compound 8 (yield 63%). Finally, the synthesis of ABT-627 was completed by saponification of 8 in ethanol/water with overall 15.7% yield and 67% enantioselectivity.

# CONCLUSION

In conclusion, we disclose the first catalytic and enantioselective conjugate addition of nitromethane to benzylidene-2-benzoyl acetate. Dihydroquinine derived squaramide catalyst was found to render good yields with moderate to excellent selectivities. The methodology was further elaborated by transformation of the appropriate addition product to a potent ETA receptor antagonist ABT-627 in overall 15.7% yield with moderate enantioselectivity.

## MATERIALS AND METHODS

# **Experimental Section**

#### General Information

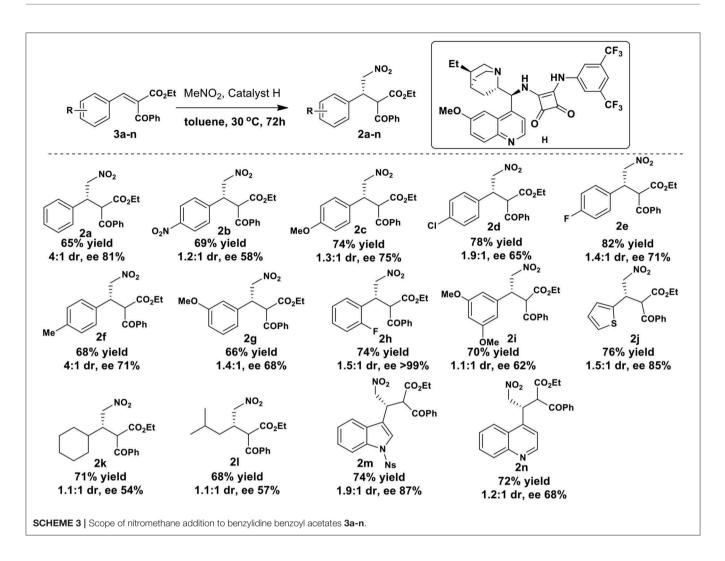
All the reactions were carried out using oven dried glass wares under an atmosphere of Argon (Ar). Commercially available reagents were used without further purification. Solvents were dried and distilled following standard procedure. Flash column chromatography was performed in all the cases using silica gel (230-400 mesh) purchased from SRL India. Analytical TLC was performed on aluminum-backed plates coated with silica gel 60 with F254 indicator and compounds were visualized by irradiation of UV light. The <sup>1</sup>H NMR and <sup>13</sup>C NMR spectra were measured with Bruker-200 (200 MHz) and Bruker-400 (400 MHz) using CDCl<sub>3</sub>.<sup>1</sup>H NMR chemicals shift are expressed in ppm( $\delta$ ) relative to CDCl<sub>3</sub> ( $\delta$  = 7.26) and <sup>13</sup>C NMR chemical shift are expressed in ppm( $\delta$ ) relative to CDCl<sub>3</sub> resonance ( $\delta = 77.00$ ). Electron spray ionization (ESI) mass spectrometry (MS) experiment were performed on Agilent Technologies 6530 Accurate- Mass Q-TOF LC/MS. High performance liquid chromatography (HPLC) analyses were conducted in CHIRALPAK AD-3 column using two different catalysts (H and F).

#### General procedure for the synthesis of (3R)-ethyl 2-benzoyl-4-nitro-3-phenylbutanoate (2a)

Under argon atmosphere to a stirred solution of benzylidene-2-benzoyl acetate **3a** (0.112 g, 0.40 mmol) and nitromethane (0.4 mL, 20 equiv) in toluene (0.8 ml) was added organocatalyst **H** (0.022 g, 0.040 mmol) at room temperature ( $30^{\circ}$ C). The resulting mixture was stirred at the same temperature and monitored by TLC. After being stirred for 3 days, the reaction mixture was concentrated in vacuum under rt. The residue was purified by flash column chromatography on silica gel (Hexanes/EtOAc = 9/1) to afford the desired product **2**(0.10 g, 74%).

# (3R)-ethyl 2-benzoyl-4-nitro-3-phenylbutanoate (2a; Jiang et al., 2009)

The product was prepared by following the general procedure and was obtained as a white solid in 65% yield. <sup>1</sup>H NMR (400 MHz, Chloroform-*d*)  $\delta$  8.07 (d, J = 7.6 Hz, 2H), 7.64 (t, J = 7.4 Hz, 1H), 7.51 (t, J = 7.7 Hz, 2H), 7.37 - 7.28 (m, 5H), 4.96 (d, J = 10.0 Hz, 1H), 4.88 - 4.73 (m, 3H), 4.51 (ddd, J = 9.9, 8.2, 4.9 Hz, 1H), 3.89 (qd, J = 7.1, 2.2 Hz, 2H), 0.91 (t, J = 7.1 Hz, 3H) 0.1<sup>3</sup>C NMR (100 MHz, Chloroform-*d*)  $\delta$  192.7, 167.0, 136.2, 135.8, 134.3, 128.9, 128.35,



128.29, 78.0, 61.9, 57.0, 43.1, 13.6. HRMS (ESI-TOF) m/z:  $[M+Na]^+$  Calcd for C<sub>19</sub>H<sub>19</sub>NO<sub>5</sub> 364.1161; found 364.1151. HPLC analysis: *ee* 81% (major diastereoisomer); 25 cm Chiralpak AD-3 column, *n*-hexane/*i*-PrOH = 60/40 (v/v), flow rate: 1 mL/min, 254 nm;  $t_R$ (major) = 5.58 min,  $t_R$ (minor) = 8.47 min; *ee* 67% (minor diasteroisomer)  $t_R$  (major) = 7.6 min,  $t_R$  (minor) = 11.44 min.

#### (3R)-ethyl

#### 2-benzoyl-4-nitro-3-(4-nitrophenyl)butanoate (2b)

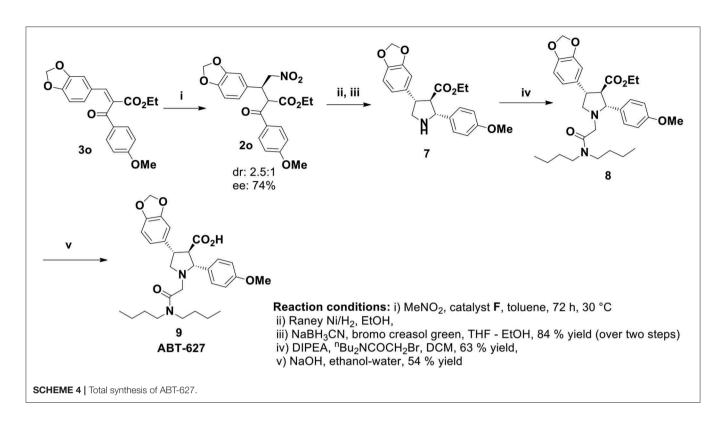
The product was prepared by following the general procedure and was obtained as a pale yellow solid in 69% yield. <sup>1</sup>H NMR (400 MHz, Chloroform-*d*)  $\delta$  8.23 (d, J = 8.3 Hz, 2H), 8.07 (d, J = 7.8 Hz, 2H), 7.68 (t, J = 7.4 Hz, 1H), 7.56 – 7.51 (m, 4H), 4.98 – 4.94 (m, 1H), 4.88 – 4.81 (m, 3H), 4.68 – 4.61 (m, 1H), 3.93 (q, J = 7.1 Hz, 2H), 0.95 (td, J = 7.1, 1.8 Hz, 3H). <sup>13</sup>C NMR (100 MHz, Chloroform-*d*)  $\delta$  192.0, 166.5, 147.8, 143.8, 135.4, 134.6, 129.5, 129.0, 128.9, 124.1, 77.3, 62.4, 56.34, 42.7, 13.7. HRMS (ESI-TOF) m/z: [M+Na]<sup>+</sup> Calcd for C<sub>19</sub>H<sub>18</sub>N<sub>2</sub>O<sub>7</sub> 409.1012; found 409.0997. HPLC analysis: *ee* 58% (major diastereoisomer); 25 cm Chiralpak AD-3 column, *n*-hexane/*i*-PrOH = 60/40 (v/v), flow rate: 1

mL/min, 254 nm;  $t_R(major) = 8.96 \text{ min}$ ,  $t_R(minor) = 18.95 \text{ min}$ ; ee 56% (minor diastereoisomer);  $t_R(major) = 11.71 \text{ min}$ ,  $t_R(minor) = 21.86 \text{ min}$ .

#### (3R)-ethyl

#### 2-benzoyl-3-(4-methoxyphenyl)-4-nitrobutanoate (2c)

The product was prepared by following the general procedure and was obtained as a white solid in 74% yield. <sup>1</sup>H NMR (400 MHz, Chloroform-*d*)  $\delta$  7.87 (d, *J* = 7.4 Hz, 2H), 7.43 (t, *J* = 7.7 Hz, 2H), 7.24 (d, *J* = 8.6 Hz, 2H), 7.15 - 7.12 (d, *J* = 8.6 Hz, 2H), 6.85 (s, 1H), 4.77 - 4.73 (m, 4H), 4.41 (dt, *J* = 9.2, 4.8 Hz, 1H), 4.19 (q, *J* = 7.1 Hz, 2H), 3.79 (s, 3H), 1.19 (t, *J* = 7.1 Hz, 3H). <sup>13</sup>C NMR (100 MHz, Chloroform-*d*)  $\delta$  192.8, 167.8, 159.9, 135.8, 133.8, 129.1, 128.9, 126.0, 128.6, 114.9, 76.9, 62.2, 56.5, 55.3, 42.5, 13.9. HRMS (ESI-TOF) m/z: [M+Na]<sup>+</sup> Calcd for C<sub>20</sub>H<sub>21</sub>NO<sub>6</sub> 371.1369 found 371.1351. HPLC analysis: *ee* 78% (major diastereoisomer); 25 cm Chiralpak AD-3 column, *n*-hexane/*i*-PrOH = 80/20 (v/v), flow rate: 1 mL/min, 254 nm; *t*<sub>R</sub>(major) = 10.49 min, *t*<sub>R</sub>(minor) = 19.32 min; *ee* 70% (minor diastereoisomer); *t*<sub>R</sub>(major) = 17.14 min, *t*<sub>R</sub>(minor) = 27.15 min.



# (3R)-ethyl 2-benzoyl-3-(4-chlorophenyl)-4-nitrobutanoate (2d; Jiang et al., 2009)

The product was prepared by following the general procedure and was obtained as colorless semisolid in 78% yield. Major Diastereoisomer: <sup>1</sup>H NMR (200 MHz, Chloroform-d) & 8.11 -7.98 (m, 2H), 7.56 - 7.44 (m, 3H), 7.32 - 7.23 (m, 4H), 4.96 -4.83 (m, 3H), 4.49 – 4.38 (m, 1H), 3.90 (q, J = 7.1 Hz, 2H), 0.94 (t, J = 7.1 Hz, 3H). <sup>13</sup>C NMR (50 MHz, Chloroform-*d*)  $\delta$  192.4, 166.8, 134.8, 134.3, 134.0, 129.7, 129.4, 129.1, 128.92, 128.87, 128.81, 128.5, 77.8, 62.1, 56.8, 42.5, 13.6. Minor Diastereoisomer: <sup>1</sup>H NMR (200 MHz, Chloroform-d) δ 7.91 – 7.81 (m, 1H), 7.67 – 7.56 (m, 2H), 7.18 (d, J = 2.6 Hz, 2H), 4.79 – 4.69 (m, 2H), 4.54 - 4.48 (m, 1H), 4.19 (q, J = 7.1 Hz, 1H), 1.18(t, J = 7.1 Hz, 2H). <sup>13</sup>C NMR (50 MHz, Chloroform-d)  $\delta$ 192.3, 167.4, 135.8, 135.6, 135.3, 129.7, 129.4, 128.92, 128.8, 62.4, 56.2, 42.6, 13.9. HRMS (ESI-TOF) m/z: [M+Na]<sup>+</sup> Calcd for C19H18ClNO5 375.0874 found 375.0863. HPLC analysis: ee 65% (major diastereoisomer); 25 cm Chiralpak AD-3 column, n-hexane/*i*-PrOH = 60/40 (v/v), flow rate: 1 mL/min, 254 nm;  $t_{\rm R}$ (major) = 6.29 min,  $t_{\rm R}$ (minor) = 10.59 min; *ee* 64% (minor diastereoisomer);  $t_R$  (major) = 8.67 min,  $t_R$  (minor) = 13.10 min.

#### (3R)-ethyl

#### 2-benzoyl-3-(4-fluorophenyl)-4-nitrobutanoate (2e)

The product was prepared by following the general procedure and was obtained as a colorless sticky solid in 82% yield. Major Diastereoisomer: <sup>1</sup>H NMR (200 MHz, Chloroform-*d*)  $\delta$  8.11 – 7.99 (m, 2H), 7.51 – 7.39 (m, 3H), 7.28 (dd, *J* = 6.1, 2.5 Hz, 2H), 7.09 – 6.99 (m, 2H), 4.95 – 4.84 (m, 3H), 4.50 – 4.40 (m, 1H), 3.89 (q, *J* = 7.2 Hz, 2H), 0.93 (t, *J* = 7.1 Hz, 3H). <sup>13</sup>C

NMR (50 MHz, Chloroform-d) δ 192.5, 166.8, 135.7, 134.3, 133.9, 130.1, 129.9, 129.8, 129.6, 128.91, 128.86, 128.78, 128.5, 116.1, 115.7, 78.0, 62.0, 57.0, 42.4, 13.6. Minor Diastereoisomer: <sup>1</sup>H NMR (200 MHz, Chloroform-d) & 7.91 - 7.79 (m, 2H), 7.59 (d, J = 3.6 Hz, 1H), 7.45 – 7.38 (m, 2H), 7.22 – 7.12 (m, 2H), 6.91 (t, J = 8.6 Hz, 2H), 4.80 - 4.71 (m, 2H), 4.55 - 4.49 (m, 1H),4.19 (q, J = 7.1 Hz, 2H), 1.18 (t, J = 7.2 Hz, 2H) 0.1<sup>3</sup>C NMR (50 MHz, Chloroform-d) & 192.5, 167.5, 135.9, 135.7, 134.3, 133.9, 132.5, 131.9, 130.1, 129.9, 129.8, 129.6, 128.9, 128.8, 128.8, 128.5, 116.1, 115.7, 77.9, 62.3, 56.3, 42.4, 13.9.HRMS (ESI-TOF) m/z: [M+Na]<sup>+</sup> Calcd for C<sub>19</sub>H<sub>18</sub>FNO<sub>5</sub> 382.1067; found 382.1044. HPLC analysis:ee 70% (major diastereoisomer); 25 cm Chiralpak AD-3 column, *n*-hexane/*i*-PrOH = 80/20 (v/v), flow rate: 1 mL/min, 254 nm;  $t_R$ (major) = 8.84 min,  $t_R$ (minor) = 16.23 min; ee 67% (minor diastereoisomer);  $t_R$  (major) = 15.30 min,  $t_R$ (minor) = 23.18 min.

# (3*R*)-ethyl 2-benzoyl-4-nitro-3-(p-tolyl)butanoate (2*f*; Jiang et al., 2009)

The product was prepared by following the general procedure and was obtained as a colorless gummy liquid in 68% yield. Major Diastereoisomer: <sup>1</sup>H NMR (400 MHz, Chloroform-*d*)  $\delta$  8.08 – 7.99 (m, 2H), 7.65 – 7.58 (m, 1H), 7.49 (t, *J* = 7.8 Hz, 2H), 7.18 (d, *J* = 8.1 Hz, 2H), 7.11 (d, *J* = 8.1 Hz, 2H), 4.94 – 4.88 (m, 2H), 4.81 – 4.76 (m, 1H), 4.48 – 4.39 (m, 1H), 3.88 (qd, *J* = 7.1, 1.8 Hz, 2H), 2.30 (s, 3H), 0.92 (t, *J* = 7.1 Hz, 3H). <sup>13</sup>C NMR (100 MHz, Chloroform-*d*)  $\delta$  193.1, 167.2, 138.3, 134.4, 129.8, 129.9, 129.1, 129.07, 128.3, 128.0, 78.3, 62.1, 57.3, 43.0, 21.3, 13.8. Minor Diastreoisomer:<sup>1</sup>H NMR (400 MHz, Chloroform-*d*)  $\delta$  7.89 – 7.84 (m, 1H), 7.58 – 7.52 (m, 1H), 7.42

(t, J = 7.7 Hz, 1H), 7.31 – 7.26 (m, 1H), 7.09 (d, J = 8.0 Hz, 1H), 7.02 (d, J = 7.9 Hz, 1H), 4.94 – 4.88 (m, 2H), 4.41 (ddd, J = 14.4, 6.8, 3.7 Hz, 1H), 2.23 (s, 1H), 1.17 (t, J = 7.1 Hz, 1H). <sup>13</sup>C NMR (100 MHz, Chloroform-*d*)  $\delta$  192.9, 167.9, 136.1, 133.3, 129.9, 129.9, 128.9, 128.8, 128.3, 127.9, 78.3, 62.4, 56.7, 42.9, 21.2, 14.1. HRMS (ESI-TOF) m/z: [M+Na]<sup>+</sup> Calcd for C<sub>20</sub>H<sub>21</sub>NO<sub>5</sub> 378.1317; found 378.1324. HPLC analysis: *ee* 73% (major diastereoisomer); 25 cm Chiralpak AD-3 column, *n*-hexane/*i*-PrOH = 70/30 (v/v), flow rate: 1 mL/min, 254 nm;  $t_R$ (major) = 5.71 min,  $t_R$ (minor) = 7.64 min; *ee* 73% (minor diastereoisomer)  $t_R$  (major) = 6.71 min,  $t_R$  (minor) = 8.82 min.

#### (3R)-ethyl

#### 2-benzoyl-3-(3-methoxyphenyl)-4-nitrobutanoate (2g)

The product was prepared by following the general procedure and was obtained as a pale yellow semisolid in 66% yield. Major Diastreoisomer: <sup>1</sup>H NMR (400 MHz, Chloroform-d) δ 8.08 -8.00 (m, 2H), 7.65 – 7.58 (m, 1H), 7.48 (t, J = 7.6 Hz, 2H), 7.23 (t, J = 7.8 Hz, 1H), 6.87 (dd, J = 7.6, 1.4 Hz, 1H), 6.83 - 6.77(m, 2H), 4.95 - 4.89 (m, 3H), 4.45 (ddd, J = 12.7, 8.9, 4.6 Hz, 1H), 3.95 - 3.84 (m, 2H), 3.77 (s, 3H), 0.93 (td, J = 7.1, 1.0 Hz, 3H). <sup>13</sup>C NMR (100 MHz, Chloroform-*d*) δ 193.0, 167.1, 160.0, 138.0, 136.0, 134.4, 130.1, 129.1, 128.9, 120.5, 114.5, 113.8, 78.2, 62.2, 57.1, 55.4, 43.3, 13.8. Minor Diastreoisomer: <sup>1</sup>H NMR (400 MHz, Chloroform-d)  $\delta$  7.87 (dt, J = 8.3, 1.2 Hz, 2H), 7.58 – 7.52 (m, 1H), 7.42 (t, J = 7.7 Hz, 2H), 7.13 (t, J = 7.9 Hz, 1H), 6.78 (d, J = 7.5 Hz, 1H), 6.74 - 6.68 (m, 2H), 4.83 - 4.72 (m, 2H), 4.39 (dd, J = 8.8, 5.2 Hz, 1H), 4.18 (qd, J = 7.2, 1.0 Hz, 2H), 3.69 (d, J = 1.0 Hz, 2H), 1.17 (td, J = 7.2, 1.0 Hz, 2H). <sup>13</sup>C NMR (100 MHz, Chloroform-*d*) δ 192.8, 167.9, 160.0, 138.5, 136.2, 134.0, 130.2, 129.1, 128.8, 120.2, 114.2, 113.7, 78.2, 62.4, 56.4, 55.3, 43.28, 14.1. HRMS (ESI-TOF) m/z: [M+Na]<sup>+</sup> Calcd for C<sub>20</sub>H<sub>21</sub>NO<sub>6</sub> 394.1267; found 394.1276. HPLC analysis: ee 70% (major diastereoisomer); 25 cm Chiralpak AD-3 column, n-hexane/*i*-PrOH = 70/30 (v/v), flow rate: 1 mL/min, 254 nm;  $t_{\rm R}$ (major) = 7.08 min,  $t_{\rm R}$ (minor) = 9.97 min; ee 52% (minor diastereoisomer);  $t_R(major) = 8.35 \text{ min}, t_R(minor) = 12.14 \text{ min}.$ 

#### (3R)-ethyl

#### 2-benzoyl-3-(2-fluorophenyl)-4-nitrobutanoate (2h)

The product was prepared by following the general procedure and was obtained as a colorless sticky solid in 74% yield. Major Diastreoisomer: <sup>1</sup>H NMR (400 MHz, Chloroform-d) δ 8.10 -8.01 (m, 2H), 7.65 – 7.57 (m, 1H), 7.48 (t, J = 7.8 Hz, 2H), 7.32 - 7.24 (m, 2H), 7.11 - 7.04 (m, 2H), 5.10 - 4.97 (m, 3H), 4.74 - 4.67 (m, 1H), 3.85 (qd, J = 7.1, 3.0 Hz, 2H), 0.89 (t, J = 7.1 Hz, 3H). <sup>13</sup>C NMR (100 MHz, Chloroform-*d*)  $\delta$  192.4, 166.9, 134.5, 134.1, 130.4, 130.4, 130.2, 130.1, 129.0, 129.0, 128.9, 128.7, 124.71, 124.68, 116.3, 116.2, 116.0, 116.0, 76.69, 76.67, 62.1, 55.5, 39.2, 13.7. Minor Diastreoisomer: <sup>1</sup>H NMR (400 MHz, Chloroform-d) & 7.90 - 7.82 (m, 1H), 7.57 - 7.52 (m, 1H), 7.41 (t, J = 7.8 Hz, 1H), 7.24 - 7.19 (m, 1H), 7.15 (tdd, J = 7.3, 5.3,1.7 Hz, 1H), 6.99 (td, J = 7.5, 1.2 Hz, 1H), 6.91 (ddd, J = 11.3, 8.2, 1.2 Hz, 1H), 4.86 - 4.75 (m, 2H), 4.63 (td, J = 9.3, 4.8 Hz, 1H), 4.17 (q, J = 7.0 Hz, 1H), 1.16 (t, J = 7.1 Hz, 2H). <sup>13</sup>C NMR (100 MHz, Chloroform-d) & 192.9, 167.7, 162.7, 162.2, 135.9, 135.8, 131.4, 131.3, 131.2, 131.2, 129.1, 129.0, 128.9, 128.7, 124.76, 124.72, 123.6, 123.5, 116.3, 116.2, 116.0, 115.9, 76.5, 76.5, 62.4, 54.6, 39.23, 14.0. HRMS (ESI-TOF) m/z:  $[M+Na]^+$  Calcd for C<sub>19</sub>H<sub>18</sub>FNO<sub>5</sub> 382.1067; found 382.1049. HPLC analysis: *ee* 99% (major diastereoisomer); 25 cm Chiralpak AD-3 column, *n*-hexane/*i*-PrOH = 70/30 (v/v), flow rate: 1 mL/min, 254 nm;  $t_R(major) = 7.61 \text{ min}, t_R(minor) = 9.47 \text{ min};$ *ee* $72% (minor diastereoisomer) <math>t_R(major) = 8.67 \text{ min}, t_R(minor) = 6.11 \text{ min}.$ 

#### (3R)-ethyl

#### 2-benzoyl-3-(3,5-dimethoxyphenyl)-4-nitrobutanoate (2i)

The product was prepared by following the general procedure and was obtained as a yellow semisolid in 70% yield. Major Diastreoisomer: <sup>1</sup>H NMR (400 MHz, Chloroform-d) & 8.06 -7.97 (m, 2H), 7.61 (td, J = 7.3, 1.3 Hz, 1H), 7.51 – 7.45 (m, 2H), 6.42 (d, J = 2.3 Hz, 2H), 6.35 (s, 1H), 4.91 (dt, J = 8.4, 3.3 Hz, 3H), 4.41 (td, J = 8.8, 8.4, 4.5 Hz, 1H), 3.94 (q, J = 7.1 Hz, 2H), 3.74 (s, 6H), 0.99 - 0.92 (m, 3H). <sup>13</sup>C NMR (100 MHz, Chloroform-d) & 192.9, 167.9, 161.2, 139.3, 136.3, 134.4, 129.1, 128.9, 106.6, 100.2, 78.0, 62.2, 57.0, 56.3, 55.5, 43.5, 13.8. Minor Diastreoisomer: <sup>1</sup>H NMR (400 MHz, Chloroform-d) § 7.90 – 7.85 (m, 2H), 7.55 (dd, *J* = 7.3, 1.4 Hz, 1H), 7.44 – 7.38 (m, 2H), 6.32 (d, J = 2.2 Hz, 2H), 6.25 (d, J = 2.2 Hz, 1H), 4.81 - 4.71 (m, J)2H), 4.34 (dd, J = 8.7, 5.1 Hz, 1H), 4.21 – 4.13 (m, 2H), 3.66 (d, *J* = 1.1 Hz, 5H), 1.17 (td, *J* = 7.1, 1.1 Hz, 3H). HRMS (ESI-TOF) m/z: [M+Na]<sup>+</sup> Calcd for C<sub>21</sub>H<sub>23</sub>NO<sub>7</sub> 424.1372; found 424.1349. HPLC analysis: ee 60% (major diastereoisomer); 25 cm Chiralpak AD-3 column, *n*-hexane/*i*-PrOH = 80/20 (v/v), flow rate: 1  $mL/min, 254 nm; t_{R}(major) = 10.74 min, t_{R}(minor) = 15.55 min;$ *ee* 61% (minor diastereoisomer);  $t_R$  (major) = 11.94 min,  $t_R$ (minor) = 18.37 min.

(3S)-ethyl 2-benzoyl-4-nitro-3-(thiophen-2-yl)butanoate (2j) The product was prepared by following the general procedure and was obtained as a brown semisolid in 76% yield. Major Diastreoisomer: <sup>1</sup>H NMR (400 MHz, Chloroform-d) δ 8.04 (d, J = 8.2 Hz, 2H), 7.46 (dd, J = 15.7, 7.9 Hz, 3H), 7.22(d, J = 5.1 Hz, 1H), 6.97 (d, J = 3.3 Hz, 1H), 6.94 - 6.91 (m, 1H), 5.01 - 4.94 (m, 3H), 4.73 (td, J = 8.3, 4.7 Hz, 1H), 3.98 (q, J = 7.1 Hz, 2H), 1.01 (t, J = 7.1 Hz, 3H). <sup>13</sup>C NMR (100 MHz, Chloroform-d) & 192.7, 167.0, 138.9, 135.9, 134.5, 129.1, 128.9, 127.2, 127.1, 125.6, 78.5, 62.4, 57.8, 38.7, 13.9. Minor Diastreoisomer: <sup>1</sup>H NMR (400 MHz, Chloroform-d) δ 7.92 (d, J = 7.8 Hz, 2H), 7.60 (dt, J = 14.7, 7.3 Hz, 2H), 7.13 (d, J = 5.1 Hz, 1H), 6.83 (t, J = 4.4 Hz, 1H), 4.82 (ddd,  $J = 17.9, 7.2, 4.2 \,\text{Hz}, 3 \text{H}$ ), 4.17 (q,  $J = 7.2 \,\text{Hz}, 2 \text{H}$ ), 1.17 (t, J = 7.1 Hz, 2H). <sup>13</sup>C NMR (100 MHz, Chloroform-d)  $\delta$  192.9, 167.5, 139.3, 136.0, 134.2, 129.1, 128.9, 127.2, 127.1, 125.5, 78.6, 62.5, 57.1, 38.8, 14.1. HRMS (ESI-TOF) m/z: [M+Na]<sup>+</sup> Calcd for C<sub>17</sub>H<sub>17</sub>NO<sub>5</sub>S 370.0725; found 370.0706. HPLC analysis: ee 84% (major diastereoisomer); 25 cm Chiralpak AD-3 column, n-hexane/*i*-PrOH = 60/40 (v/v), flow rate: 1 mL/min, 254 nm;  $t_{\rm R}({\rm major}) = 11.87 \,{\rm min}, t_{\rm R}({\rm minor}) = 7.17 \,{\rm min}; ee 83\%$  (minor diastereoisomer);  $t_R$  (major) = 13.07 min,  $t_R$  (minor) = 8.54 min.

#### (3S)-ethyl 2-benzoyl-3-cyclohexyl-4-nitrobutanoate (2k)

The product was prepared by following the general procedure and was obtained as a colorless liquid in 71% yield. <sup>1</sup>H NMR

(400 MHz, Chloroform-*d*)  $\delta$  7.98 (d, J = 7.5 Hz, 2H), 7.62 (q, J = 7.5 Hz, 1H), 7.50 (q, J = 7.9 Hz, 2H), 4.86 – 4.66 (m, 3H), 4.19 – 4.10 (m, 2H), 2.96 (ddt, J = 21.4, 10.0, 6.1 Hz, 1H), 1.79 (dt, J = 28.7, 15.3 Hz, 3H), 1.66 (d, J = 13.5 Hz, 2H), 1.53 (ddd, J = 14.7, 11.5, 3.2 Hz, 1H), 1.18 (td, J = 7.1, 4.7 Hz, 6H), 1.08 – 0.97 (m, 2H). <sup>13</sup>C NMR (100 MHz, Chloroform-d)  $\delta$  195.0, 168.8, 135.8, 134.2, 129.2, 128.8, 75.4, 62.0, 53.1, 42.3, 40.3, 30.7, 30.2, 26.5, 26.4, 26.2, 14.1. HRMS (ESI-TOF) m/z: [M+Na]<sup>+</sup> Calcd for C<sub>19</sub>H<sub>25</sub>NO<sub>5</sub> 370.1630; found 370.1661. HPLC analysis: *ee* 56% (major diastereoisomer); 25 cm Chiralpak AD-3 column, *n*-hexane/*i*-PrOH = 70/30 (v/v), flow rate: 1 mL/min, 254 nm;  $t_{\rm R}$ (major) = 13.81 min,  $t_{\rm R}$ (major) = 12.99 min,  $t_{\rm R}$ (minor) = 9.299 min.

#### (3R)-ethyl

#### 2-benzoyl-5-methyl-3-(nitromethyl)hexanoate (2l)

The product was prepared by following the general procedure and was obtained as a colorless liquid in 68% yield. <sup>1</sup>H NMR (400 MHz, Chloroform-d)  $\delta$  7.99 (t, J = 7.3 Hz, 2H), 7.62 (q, J = 6.6 Hz, 1H), 7.50 (q, J = 7.5 Hz, 2H), 4.81 – 4.69 (m, 1H), 4.68 - 4.56 (m, 2H), 4.20 - 4.09 (m, 2H), 3.08 (dp, J = 14.6, 6.4 Hz, 1H), 1.71 (tt, J = 14.4, 7.2 Hz, 1H), 1.38 (ddd, J = 24.5, 12.2, 5.8 Hz, 1H), 1.29 - 1.23 (m, 1H), 1.20 - 1.13 (m, 3H), 0.95 -0.90 (m, 3H), 0.88 (d, J = 6.4 Hz, 3H). <sup>13</sup>C NMR (100 MHz, Chloroform-d) & 194.5, 168.5, 136.4, 134.2, 129.1, 128.8, 76.8, 62.0, 54.7, 39.4, 35.3, 25.4, 22.9, 22.1, 14.1. HRMS (ESI-TOF) m/z:  $[M+Na]^+$  Calcd for  $C_{17}H_{23}NO_5$  344.1474; found 344.1452. HPLC analysis: ee 50% (major diastereoisomer); 25 cm Chiralpak AD-3 column, *n*-hexane/*i*-PrOH = 95/05 (v/v), flow rate: 1 mL/min, 254 nm;  $t_{\rm R}$ (major) = 7.92 min,  $t_{\rm R}$ (minor) = 12.53 min; ee 52% (minor diastereoisomer  $t_R$  (major) = 7.40 min,  $t_R$ (minor) = 10.11 min.

#### (3R)-ethyl 2-benzoyl-4-nitro-3-(1-((4-nitrophenyl)sulfonyl)-1H-indol-3-yl)butanoate (2m)

The product was prepared by following the general procedure and was obtained as a yellow solid in 74% yield. Major Diastreoisomer: <sup>1</sup>H NMR (400 MHz, Chloroform-d) δ 8.20 (d, J = 8.9 Hz, 2H), 7.96 – 7.90 (m, 3H), 7.75 (d, J = 8.9 Hz, 1H), 7.65 - 7.55 (m, 4H), 7.52 - 7.42 (m, 3H), 5.12 (dd, J = 9.4, 3.4 Hz, 1H), 4.90 (dd, J = 12.8, 7.3 Hz, 1H), 4.82 (dd, J = 12.7, 4.2 Hz, 1H, 4.74 - 4.64 (m, 1H), 3.85 (qt, J = 6.9, 3.6 Hz, 2H), 0.82 (t, J = 7.1 Hz, 3H). <sup>13</sup>C NMR (100 MHz, Chloroform-d) δ 192.9, 167.1, 150.8, 142.7, 135.7, 134.7, 129.2, 128.8, 128.2, 126.3, 125.1, 124.7, 119.6, 114.0, 77.1, 62.4, 55.8, 34.2, 13.7. Minor Diastreoisomer: <sup>1</sup>H NMR (400 MHz, Chloroform-d) δ 8.10 - 8.06 (m, 1H), 8.05 - 7.99 (m, 2H), 7.88 (dd, I = 7.7, 1.5 Hz, 1H), 7.78 – 7.72 (m, 1H), 7.34 (dddd, J = 13.8, 7.5, 6.0, 1.6 Hz, 3H), 5.13 (d, J = 3.5 Hz, 1H), 5.02 (dd, J = 12.9, 7.7 Hz, 1H), 4.97 - 4.93 (m, 1H), 4.16 (q, J = 7.1 Hz, 1H), 1.13 (t, J = 7.1 Hz, 1H). <sup>13</sup>C NMR (100 MHz, Chloroform-d) δ 192.3, 167.4, 150.6, 142.7, 135.0, 134.5, 129.8, 128.8, 128.0, 126.3, 125.1, 124.6, 119.9, 113.9, 77.1, 62.6, 54.9, 34.3, 14.0. HRMS (ESI-TOF) m/z:  $[M+Na]^+$  Calcd for  $C_{27}H_{30}N_3O_9S$  588.1053; found 588.1020. HPLC analysis: ee 87% (major diastereoisomer); 25 cm Chiralpak AD-3 column, *n*-hexane/*i*-PrOH = 50/50

(v/v), flow rate: 1 mL/min, 254 nm;  $t_R(major) = 17.70 \text{ min}$ ,  $t_R(minor) = 11.00 \text{ min}$ ; *ee* 54% (minor diastereoisomer);  $t_R(major) = 18.51 \text{ min}$ ,  $t_R(minor) = 11.45 \text{ min}$ .

#### (3R)-ethyl

#### 2-benzoyl-4-nitro-3-(quinolin-4-yl)butanoate (2n)

The product was prepared by following the general procedure and was obtained as a blackish semisolid in 70% yield. Major Diastreoisomer: <sup>1</sup>H NMR (400 MHz, Chloroform-*d*) δ 8.82 (dd, J = 4.5, 1.5 Hz, 1H), 8.29 (d, J = 8.4 Hz, 1H), 8.17 – 8.12 (m, 1H), 8.03 - 7.97 (m, 2H), 7.80 - 7.71 (m, 2H), 7.49 - 7.39 (m, 3H), 7.36 (dd, J = 4.6, 1.5 Hz, 1H), 5.44 (td, J = 8.6, 4.3 Hz, 1H), 5.22 -5.08 (m, 3H), 3.76 (qd, J = 7.1, 1.5 Hz, 2H), 0.73 (td, J = 7.1, 1.6 Hz, 3H). <sup>13</sup>C NMR (100 MHz, Chloroform-d) δ 192.7, 166.8, 149.7, 148.7, 142.9, 135.7, 134.7, 130.6, 130.1, 129.1, 128.8, 127.8, 126.6, 122.7, 119.5, 62.5, 56.1, 36.6, 13.5. Minor Diastreoisomer: <sup>1</sup>H NMR (400 MHz, Chloroform-*d*)  $\delta$  8.71 (dd, J = 4.6, 1.5 Hz, 1H), 8.22 (d, J = 8.5 Hz, 1H), 8.11 (d, J = 8.3 Hz, 1H), 7.88 – 7.82 (m, 1H), 7.71 - 7.65 (m, 2H), 7.62 - 7.53 (m, 2H), 7.20 (dd, J = 4.6, 1.6 Hz, 1H), 5.35 (td, J = 8.0, 4.9 Hz, 1H), 5.04 -4.90 (m, 2H), 4.17 (qd, J = 7.1, 1.6 Hz, 1H), 1.14 (td, J = 7.1, 1.6 Hz, 2H). <sup>13</sup>C NMR (100 MHz, Chloroform-d) δ 192.3, 167.5, 149.5, 148.7, 143.6, 135.6, 134.4, 130.6, 130.1, 129.0, 128.8, 127.9, 126.4, 122.6, 119.5, 62.7, 55.6, 36.6, 14.0. HRMS (ESI-TOF) m/z: [M+Na]<sup>+</sup> Calcd for C<sub>22</sub>H<sub>21</sub>N<sub>2</sub>O<sub>5</sub> 393.1450; found 393.1427. HPLC analysis: ee 70% (major diastereoisomer); 25 cm Chiralpak AD-3 column, *n*-hexane/*i*-PrOH = 75/25 (v/v), flow rate: 1 mL/min, 254 nm;  $t_R(major) = 16.17 \text{ min}, t_R(minor) = 10.86 \text{ min};$ *ee* 35% (minor diastereoisomer),  $t_R$  (major) = 13.76 min,  $t_R$ (minor) = 10.20 min.

# (3S)-ethyl 3-(benzo[d][1,3]dioxol-5-yl)-2-(4-

# *methoxybenzoyl*)-4-*nitrobutanoate* (20; *Barnes et al.*, 2002)

The product was prepared with 1.0 mmol scale of 30 following the general procedure with catalyst F and product 20 was obtained as a reddish gummy liquid in 55% yield (0.228 g). Major Diastreoisomer: <sup>1</sup>H NMR (400 MHz, Chloroform-d) δ 7.89 (d, J = 8.9 Hz, 2H), 6.91 (d, J = 9.0 Hz, 2H), 6.70 (d, J = 1.7 Hz, 1H), 6.68 - 6.61 (m, 2H), 5.90 - 5.83 (m, 2H), 4.95 - 4.85 (m, 2H), 4.83 - 4.78 (m, 1H), 4.34 (td, J = 8.8, 5.0 Hz, 1H), 4.18(q, J = 7.0 Hz, 2H), 3.86 (s, 3H), 1.19 (t, J = 7.1 Hz, 3H). <sup>13</sup>C NMR (100 MHz, Chloroform-d) δ 191.0, 167.3, 164.7, 148.1, 147.7, 131.6, 130.1, 129.0, 122.0, 114.3, 108.7, 101.4, 78.5, 62.1, 57.0, 55.8, 43.1, 29.9, 13.9. Minor Diastreoisomer: <sup>1</sup>H NMR (400 MHz, Chloroform-d)  $\delta$  8.05 (d, J = 8.9 Hz, 1H), 6.96 (d, J = 8.9 Hz, 1H), 6.78 - 6.73 (m, 1H), 5.94 (s, 1H), 4.75 (dd,  $J = 12.6, 4.4 \,\mathrm{Hz}, 1 \mathrm{H}$ , 4.66 (dd,  $J = 12.6, 8.7 \,\mathrm{Hz}, 1 \mathrm{H}$ ), 3.96 -3.91 (m, 1H), 3.89 (s, 1H), 0.98 (t, J = 7.1 Hz, 1H). <sup>13</sup>C NMR (100 MHz, Chloroform-d) & 191.0, 167.3, 164.7, 148.1, 147.7, 131.3, 130.1, 129.0, 122.0, 114.2, 108.7, 101.4, 78.4, 62.3, 56.9, 56.3, 43.1, 29.9, 14.1. HRMS (ESI-TOF) m/z: [M+Na]<sup>+</sup> Calcd for C21H21NO8 438.1165; found 438.1162. HPLC analysis: ee 74% (major diastereoisomer); 25 cm Chiralpak AD-3 column, *n*-hexane/*i*-PrOH =40/60 (v/v), flow rate: 1 mL/min, 254 nm;  $t_{\rm R}({\rm major}) = 16.71 \,{\rm min}, t_{\rm R}({\rm minor}) = 9.90 \,{\rm min}; \, ee \, 76\% \,\,({\rm minor})$ diastereoisomer);  $t_R$  (major) = 12.59 min,  $t_R$  (minor) = 9.26 min.

#### (2R,3R,4S)-ethyl 4-(benzo[d][1,3]dioxol-5-yl)-2-(4methoxyphenyl)pyrrolidine-3-carboxylate (7)

The nitro ester 20 (0.20 g, 0.482 mmol) in 5 mL of ethanol was hydrogenated at high pressure with 0.50 g of Raney nickel (washed with ethanol three times before use). After full conversion of the starting material the catalyst was filtered and the solution was concentrated and the residue was directly taken for the next step. This compound must be kept away from air as it is easily hydroxylated at the 3-position and this byproduct could not be separated by chromatography. The imine (0.166 g, 0.452 mmol) was dissolved in 3 mL of THF and 6 mL of ethanol. Sodium cyanoborohydride (0.032 g, 0.50 mmol) and pinch of bromocresol green were added. To this blue solution was added dropwise a solution of concentrated HCl in ethanol (1:2), at such a rate that the color was kept at light yellow-green. After the yellow color persisted without additional HCl, the solution was stirred an additional 20 min. The solution was concentrated in vacuum and then partitioned between CHCl<sub>3</sub> and KHCO<sub>3</sub> solution. The organic phase was separated, dried (Na<sub>2</sub>SO<sub>4</sub>) and concentrated. The residue was chromatographed on silica gel eluting with 80% EtOAc-20% hexanes to give 0.152 g of yellow gummy liquid, yield 84% over two steps. <sup>1</sup>H NMR (400 MHz, Chloroform-*d*)  $\delta$  7.29 (d, J = 6.7 Hz, 2H), 6.86 (d, J = 7.1 Hz, 2H), 6.79 (s, 1H), 6.74 (s, 2H), 5.92 (s, 2H), 4.62 (d, J = 5.1 Hz, 1H), 3.88 - 3.81 (m, 1H), 3.79 (d, J = 1.3 Hz, 3H), 3.69 (q, J = 7.4, 5.9 Hz, 3H), 3.59 – 3.48 (m, 2H), 3.39 (s, 1H), 0.81 (td, J = 7.1, 1.3 Hz, 3H). <sup>13</sup>C NMR (100 MHz, Chloroform-*d*) δ 171.4, 158.8, 147.7, 146.4, 132.7, 131.0, 127.6, 121.1, 113.8, 108.5, 108.2, 101.0, 66.1, 59.9, 56.4, 55.4, 50.5, 49.6, 14.0. HRMS (ESI-TOF) m/z:  $[M+Na]^+$  Calcd for C<sub>21</sub>H<sub>24</sub>NO<sub>5</sub> 370.1654; found 374.1647.

#### N,N-Dibutylbromoacetamide

Using the method of Weaver and Whaley (1947) bromoacetyl bromide (1.0 g, 5 mmol) was dissolved in 2 mL of dichloroethane and added over a 2 min period to 1.3 g (10 mmol) of dibutylamine dissolved in 5 mL of dichloroethane cooled to  $-45^{\circ}$ C. The mixture was stirred at  $-30^{\circ}$ C for 20 min and at room temp for 30 min. Additional (10 mL) dichloroethane was added and the solution was washed with 4 mL of water twice. The solvents were removed in vacuum, and the heptane (15 mL) was added to the residue. Some insoluble material was removed by filtration, and the solution was concentrated in vacuum to yield 1.15 g (92%) of the desired product.

#### (2R, 3R, 4S)-ethyl

# 4-(benzo[d][1,3]dioxol-5-yl)-1-(2-(dibutylamino)-2-

oxoethyl)-2-(4-methoxyphenyl)pyrrolidine-3-carboxylate (8) The pyrrolidine 7 (55 mg, 0.15 mmol) was combined with 38 mg (0.15 mmol) of the *N*,*N*-dibutylbromoacetamide in 3 mL of acetonitrile; 0.5 mL (2.9 mmol) of DIPEA was added, and the solution was allowed to stir overnight at ambient temperature. Solvents were removed in vacuum; the residue was partitioned between EtOAc and aqueous 1 N phosphoric acid. The organic layer was washed with sodium bicarbonate solution and brine, then dried over sodium sulfate, filtered and concentrated. The residue was purified by flash chromatography on silica gel, eluting with 2:1 hexanes/EtOAc afforded compound **8** as a gummy liquid, yield 63%. <sup>1</sup>H NMR (400 MHz, Chloroform-*d*)  $\delta$  7.33 (d, J = 8.5 Hz, 2H), 6.84 (d, J = 8.6 Hz, 2H), 6.79 (s, 1H), 6.71 (d, J = 2.3 Hz, 2H), 5.90 (s, 2H), 4.80 (d, J = 6.1 Hz, 1H), 4.08 (td, J = 9.3, 6.4 Hz, 1H), 3.98 (dd, J = 9.9, 8.0 Hz, 1H), 3.79 (s, 3H), 3.70 – 3.58 (m, 3H), 3.53 – 3.45 (m, 2H), 3.36 (d, J = 16.2 Hz, 1H), 3.27 (t, J = 7.7 Hz, 2H), 3.14 – 3.04 (m, 2H), 1.48 (ddd, J = 9.8, 5.9, 2.6 Hz, 2H), 1.34 – 1.26 (m, 4H), 1.18 (q, J = 7.4 Hz, 2H), 0.93 (t, J = 7.3 Hz, 3H), 0.84 (t, J = 7.3 Hz, 3H), 0.77 (t, J = 7.1 Hz, 3H). <sup>13</sup>C NMR (100 MHz, Chloroform d)  $\delta$  170.8, 170.3, 159.2, 147.5, 146.0, 133.7, 131.4, 129.0, 120.8, 113.6, 108.4, 108.1, 100.9, 69.2, 59.7, 57.8, 55.4, 55.3, 51.7, 46.9, 45.7, 45.3, 31.1, 30.0, 20.5, 20.1, 14.1, 13.9. HRMS (ESI-TOF) m/z: [M+Na]<sup>+</sup> Calcd for C<sub>31</sub>H<sub>43</sub>N<sub>2</sub>O<sub>6</sub> 539.3121; found 539.3128.

#### (2R,3R,4S)-4-(benzo[d][1,3]dioxol-5-yl)-1-(2-(dibutylamino)-2-oxoethyl)-2-(4-

#### *methoxyphenyl)pyrrolidine-3-carboxylic acid (9, ABT-627; Winn et al., 1996)*

The product 8 (0.051 g, 0.095 mmol) was dissolved in 4 mL of ethanol; 1 mL of 2.5 N aqueous sodium hydroxide (2.5 mmol) was added, and the resultant solution was stirred overnight at ambient temperature. Solvents were removed in vacuum; the residue was taken up in water and extracted with ether. The aqueous phase was acidified to pH 5 with aqueous 1 N phosphoric acid and extracted with EtOAc. The organic extracts were washed with brine, dried over sodium sulfate, and filtered. The solvents were removed in vacuum to give 26 mg of the title compound 9 (ABT-627) as colorless sticky liquid, yield 54%. <sup>1</sup>H NMR (400 MHz, Chloroform-d)  $\delta$  7.32 (d, J = 8.3 Hz, 2H), 7.04 (d, J = 1.7 Hz, 1H), 6.88 - 6.82 (m, 3H), 6.75 - 6.71 (m, 1H), 5.95 - 5.92 (m, 2H), 3.79 (s, 3H), 3.75 (d, *J* = 9.5 Hz, 1H), 3.60 (ddd, J = 9.6, 6.9, 3.0 Hz, 1 H), 3.53 - 3.46 (m, 1H), 3.43 - 3.34 (m, 1H)3H), 3.02 (tdd, *J* = 16.7, 11.8, 6.1 Hz, 5H), 2.76 (d, *J* = 13.2 Hz, 1H), 1.48 – 1.43 (m, 2H), 1.26 (q, J = 7.3 Hz, 4H), 1.07 (q, J = 7.5 Hz, 2H), 0.88 (t, J = 7.3 Hz, 3H), 0.82 (t, J = 7.3 Hz, 3H). <sup>13</sup>C NMR (100 MHz, Chloroform-*d*) δ 177.5, 169.7, 159.4, 147.9, 146.1, 139.2, 131.0, 129.5, 120.4, 116.1, 114.0, 108.1, 107.5, 100.8, 72.6, 61.4, 60.3, 55.2, 55.2, 46.9, 45.8, 45.3, 31.0, 29.6, 20.2, 19.9, 13.84, 13.79. HRMS (ESI-TOF) m/z: [M+Na]<sup>+</sup> Calcd for C<sub>29</sub>H<sub>39</sub>N<sub>2</sub>O<sub>6</sub> 511.2808; found 511.2807. HPLC analysis: ee 67% (major diastereoisomer); 25 cm Chiralpak AD-3 column, nhexane/*i*-PrOH = 20/80 (v/v), flow rate: 0.4 mL/min, 254 nm;  $t_{\rm R}({\rm major}) = 19.59 \,{\rm min}, t_{\rm R}({\rm minor}) = 11.21 \,{\rm min}.$ 

### DATA AVAILABILITY STATEMENT

All datasets generated for this study are included in the article/**Supplementary Material**.

### **AUTHOR CONTRIBUTIONS**

SHaj conceived the project. SA, BJ, and SHaz carried out the chemical synthesis and analysis of data. All authors were involved in manuscript writing and revision. Also have made substantial, direct and intellectual contributions to the work, and approved it for publication.

## FUNDING

This research was supported by SERB, New Delhi (SR/S1/OC-97/2012 and EMR/2016/001161).

## ACKNOWLEDGMENTS

We thank DST, New Delhi (SR/S1/OC-97/2012) and SERB, New Delhi (EMR/2016/001161) for providing financial support. SA

## REFERENCES

- Barnes, D. M., Ji, J., Fickes, M. G., Fitzgerald, M. A., King, S. A., Morton, H. E., et al. (2002). Development of a catalytic enantioselective conjugate addition of 1,3-Dicarbonyl compounds to nitroalkenes for the synthesis of endothelin-A antagonist ABT-546. scope, mechanism, and further application to the synthesis of the antidepressant rolipram. *J. Am. Chem. Soc.* 124, 13097–13105. doi: 10.1021/ja026788y
- Bhagwat, S. S., Gude, C., and Chan, K. (1996). Synthesis of enantiomerically pure pyrrolidinones as endothelin receptor antagonists. *Tetrahedron Lett.* 37, 4627–4630. doi: 10.1016/0040-4039(96)00919-7
- Buchholz, M., and Reißig, H.-U. (2003). Enantioselective synthesis of the pyrrolidine core of endothelin antagonist ABT-627 (Atrasentan) via 1,2oxazines. Eur. J. Org. Chem. 2003, 3524–3533. doi: 10.1002/ejoc.200300234
- Chen, D.-F., Wu, P.-Y., and Gong, L.-Z. (2013). Rhodium/chiral urea relay catalysis enables an enantioselective semipinacol rearrangement/Michael addition cascade. *Org. Lett.* 15, 3958–3961. doi: 10.1021/ol4017386
- Chiarucci, M., Lombardo, M., Trombini, C., and Quintavalla, A. (2012). Enantioselective conjugate addition of nitroalkanes to alkylidenemalonates promoted by thiourea-based bifunctional organocatalysts. *Adv. Synth. Catal.* 354, 364–370. doi: 10.1002/adsc.201100732
- Dong, Z., Qiu, G., Zhou, H.-B., and Dong, C. (2012). Chiral squaramide as multiple H-bond donor organocatalysts for the asymmetric Michael addition of 1,3dicarbonyl compounds to nitroolefins. *Tetrahedron Asymmet.* 23, 1550–1556. doi: 10.1016/j.tetasy.2012.10.016
- Evans, D. A., Mito, S., and Seidel, D. (2007). scope and mechanism of enantioselective Michael additions of 1,3-dicarbonyl compounds to nitroalkenes catalyzed by nickel(II)-diamine complexes. J. Am. Chem. Soc. 129, 11583–11592. doi: 10.1021/ja0735913
- Evans, D. A., and Seidel, D. (2005). Ni(II)–Bis[(R, R)- N, N '-dibenzylcyclohexane-1,2-diamine]Br 2 catalyzed enantioselective Michael additions of 1,3dicarbonyl compounds to conjugated nitroalkenes. J. Am. Chem. Soc. 127, 9958–9959. doi: 10.1021/ja052935r
- Hajra, S., Aziz, S. M., and Maji, R. (2013). Organocatalytic enantioselective conjugate addition of nitromethane to alkylidenemalonates: asymmetric synthesis of pyrrolidine-3-carboxylic acid derivatives. *RSC Adv.* 3:10185. doi: 10.1039/c3ra42014k
- Han, X., Luo, J., Liu, C., and Lu, Y. (2009). Asymmetric generation of fluorine-containing quaternary carbons adjacent to tertiary stereocenters: uses of fluorinated methines as nucleophiles. *Chem. Commun.* 2044–4. doi: 10.1039/b823184b
- He, S., Ye, Z., Dobbelaar, P. H., Bakshi, R. K., Hong, Q., Dellureficio, J. P., et al. (2010). Discovery of highly potent and efficacious MC4R agonists with spiroindane N-Me-1,2,4-triazole privileged structures for the treatment of obesity. *Bioorg. Med. Chem. Lett.* 20, 6524–6532. doi: 10.1016/j.bmcl.2010.09.049
- Jae, H.-S., Winn, M., von Geldern, T. W., Sorensen, B. K., Chiou, W. J., Nguyen, B., et al. (2001). Pyrrolidine-3-carboxylic acids as endothelin antagonists. 5. highly selective, potent, and orally active ET A antagonists. J. Med. Chem. 44, 3978–3984. doi: 10.1021/jm0102371
- Ji, J., Barnes, D. M., Zhang, J., King, S. A., Wittenberger, S. J., and Morton, H. E. (1999). Catalytic enantioselective conjugate addition of 1,3dicarbonyl compounds to nitroalkenes. J. Am. Chem. Soc. 121, 10215–10216. doi: 10.1021/ja992314w

thanks CSIR, New Delhi, and BJ and SHaz thank UGC, New Delhi for their fellowships. We thank the Director, CBMR for research facilities.

### SUPPLEMENTARY MATERIAL

The Supplementary Material for this article can be found online at: https://www.frontiersin.org/articles/10.3389/fchem. 2020.00135/full#supplementary-material

- Jia, C., Chen, D., Zhang, C., Zhang, Q., Cao, B., and Zhao, Z. (2013). Mechanosynthesis of γ-nitro dicarbonyl compounds via CaCl2-catalyzed Michael addition. *Tetrahedron* 69, 7320–7324. doi: 10.1016/j.tet.2013.06.089
- Jiang, X., Zhang, Y., Liu, X., Zhang, G., Lai, L., Wu, L., et al. (2009). Enantioand diastereoselective asymmetric addition of 1,3-dicarbonyl compounds to nitroalkenes in a doubly stereocontrolled manner catalyzed by bifunctional rosin-derived amine thiourea catalysts. *J. Org. Chem.* 74, 5562–5567. doi: 10.1021/jo9009276
- Liu, G., Henry, K. J., Szczepankiewicz, B. G., Winn, M., Kozmina, N. S., Boyd, S. A., et al. (1998). Pyrrolidine-3-carboxylic acids as endothelin antagonists. 3. discovery of a potent, 2-nonaryl, highly selective ET A antagonist (A-216546). J. Med. Chem. 41, 3261–3275. doi: 10.1021/jm980217s
- Malerich, J. P., Hagihara, K., and Rawal, V. H. (2008). Chiral squaramide derivatives are excellent hydrogen bond donor catalysts. J. Am. Chem. Soc. 130, 14416–14417. doi: 10.1021/ja805693p
- Núñez, M. G., Farley, A. J. M., and Dixon, D. J. (2013). Bifunctional iminophosphorane organocatalysts for enantioselective synthesis: application to the ketimine nitro-mannich reaction. J. Am. Chem. Soc. 135, 16348–16351. doi: 10.1021/ja409121s
- Okino, T., Hoashi, Y., Furukawa, T., Xu, X., and Takemoto, Y. (2005). Enantioand diastereoselective michael reaction of 1,3-dicarbonyl compounds to nitroolefins catalyzed by a bifunctional thiourea. *J. Am. Chem. Soc.* 127, 119–125. doi: 10.1021/ja044370p
- Ono, N. (2001). The Nitro Group in Organic Synthesis. New York, NY: John Wiley & Sons, Inc. doi: 10.1002/0471224480
- Ooi, T., Fujioka, S., and Maruoka, K. (2004). Highly enantioselective conjugate addition of nitroalkanes to alkylidenemalonates using efficient phase-transfer catalysis of N -spiro chiral ammonium bromides. J. Am. Chem. Soc. 126, 11790–11791. doi: 10.1021/ja047047v
- Pandey, G., Banerjee, P., and Gadre, S. R. (2006). Construction of enantiopure pyrrolidine ring system via asymmetric [3+2]-cycloaddition of azomethine ylides. *Chem. Rev.* 106, 4484–4517. doi: 10.1021/cr050011g
- Royer, J. (2009). Asymmetric Synthesis Of Nitrogen-Hetercycles. Wiley: Weinheim. doi: 10.1002/9783527625505
- Tasker, A. S., Sorensen, B. K., Jae, H.-S., Winn, M., von Geldern, T. W., Dixon, D. B., et al. (1997). Potent and selective non-benzodioxole-containing endothelin-A receptor antagonists. J. Med. Chem. 40, 322–330. doi: 10.1021/jm960077r
- Vakulya, B., Varga, S., Csámpai, A., and Soós, T. (2005). Highly enantioselective conjugate addition of nitromethane to chalcones using bifunctional cinchona organocatalysts. Org. Lett. 7, 1967–1969. doi: 10.1021/ol050431s
- Weaver, W. E., and Whaley, W. M. (1947). Organic Fungicides, the preparation of some  $\alpha$ -bromoacetamides. J. Am. Chem. Soc. 69, 515–516. doi: 10.1021/ja01195a012
- Winn, M., von Geldern, T. W., Opgenorth, T. J., Jae, H.-S., Tasker, A. S., Boyd, S. A., et al. (1996). 2,4-Diarylpyrrolidine-3-carboxylic acidspotent ET A selective endothelin receptor antagonists. 1. discovery of A-127722. J. Med. Chem. 39, 1039–1048. doi: 10.1021/jm9505369
- Wittenberger, S. J., and McLaughlin, M. A. (1999). Preparation of endothelin antagonist ABT-627. *Tetrahedron Lett.* 40, 7175–7178. doi: 10.1016/S0040-4039(99)01497-5
- Wu-Wong, J. R., Dixon, D. B., Chiou, W. J., Dayton, B. D., Novosad, E. I., Adler, A. L., et al. (1999). Pharmacology of A-216546: a highly selective antagonist for endothelin ETA receptor. *Eur. J. Pharmacol.* 366, 189–201. doi: 10.1016/S0014-2999(98)00891-7

- Yang, W., and Du, D.-M. (2010). Highly enantioselective michael addition of nitroalkanes to chalcones using chiral squaramides as hydrogen bonding organocatalysts. Org. Lett. 12, 5450–5453. doi: 10.1021/ol1 02294g
- Yoon, T. P., and Jacobsen, E. N. (2005). Highly enantioselective thioureacatalyzed nitro-mannich reactions. *Angew. Chemie Int. Ed.* 44, 466–468. doi: 10.1002/anie.200461814
- Young, J. R., Eid, R., Turner, C., DeVita, R. J., Kurtz, M. M., Tsao, K.-L. C., et al. (2007). Pyrrolidine-carboxamides and oxadiazoles as potent hNK1 antagonists. *Bioorg. Med. Chem. Lett.* 17, 5310–5315. doi: 10.1016/j.bmcl.2007. 08.028

**Conflict of Interest:** The authors declare that the research was conducted in the absence of any commercial or financial relationships that could be construed as a potential conflict of interest.

Copyright © 2020 Hajra, Aziz, Jana and Hazra. This is an open-access article distributed under the terms of the Creative Commons Attribution License (CC BY). The use, distribution or reproduction in other forums is permitted, provided the original author(s) and the copyright owner(s) are credited and that the original publication in this journal is cited, in accordance with accepted academic practice. No use, distribution or reproduction is permitted which does not comply with these terms.