

International Journal of *Environmental Research and Public Health*



Article IQOSTM vs. e-Cigarette vs. Tobacco Cigarette: A Direct Comparison of Short-Term Effects after Overnight-Abstinence

Karolien Adriaens ^{1,*}, Dinska Van Gucht ^{1,2}, and Frank Baeyens ¹

- ¹ Faculty of Psychology and Educational Sciences, KU Leuven—University Leuven, Tiensestraat 102, 3000 Leuven, Belgium; dinska.vangucht@thomasmore.be (D.V.G.); frank.baeyens@kuleuven.be (F.B.)
- ² Applied Psychology Unit, Thomas More University of Applied Sciences, Molenstraat 8, 2018 Antwerp, Belgium
- * Correspondence: karolien.adriaens@kuleuven.be; Tel.: +32-16-329-088

Received: 13 November 2018; Accepted: 14 December 2018; Published: 18 December 2018



Abstract: Introduction: Research from Philip Morris International's science division on its Heat-not-Burn product IQOSTM focused on its chemical, toxicological, clinical, and behavioral aspects. Independent research on the experiences and behavioral aspects of using IQOSTM, and how it compares to e-cigarettes, is largely lacking. The current randomized, cross-over behavioral trial tried to bridge the latter gaps. *Methods*: Participants (n = 30) came to the lab on three consecutive days after being overnight smoking abstinent. During each session, participants used one of three products (cigarette, e-cigarette, or IQOSTM) for five minutes. Exhaled CO (eCO) measurements and questionnaires were repeatedly administered throughout the session. Results: Smoking a cigarette for five minutes resulted in a significant increase of eCO, whereas using an IQOSTM resulted in a small but reliable increase (0.3 ppm). Vaping did not affect eCO. Cigarette craving reduced significantly after product use, with the decline being stronger for smoking than for e-cigarettes or IQOSTM. Withdrawal symptoms declined immediately after smoking or using IQOSTM, and with some delay after vaping. IQOSTM scored higher in terms of subjective reward/satisfaction and was slightly preferred to the e-cigarette. *Discussion*: Short-term use of IQOSTM has a minimal impact on eCO, is equally effective in reducing cigarette craving and withdrawal symptoms as an e-cigarette, and is slightly preferred.

Keywords: tobacco harm reduction; electronic cigarettes; heat-not-burn tobacco products

1. Introduction

People who choose to smoke, subject themselves to one of the leading causes of years of potential life lost (YPLL) [1–3]. Many smokers try to quit, but traditional smoking cessation aids, or solely relying on willpower, unfortunately, only help a small minority to quit successfully and, especially, to remain smoking abstinent [4–7]. More specifically, after one particular quit-attempt only 3–5% of smokers solely relying on willpower achieve long-term (six to 12 months) smoking abstinence [7], whereas these rates double or at best triple when using Nicotine Replacement Therapy (NRT) or smoking cessation medication [5,6]. For example, in a recent analysis of the long-term outcomes of the Stop Smoking Services in England (standardly providing a combination of behavioral counseling plus NRT or smoking cessation medication), quit rates after one year were only around 8% [4]. Tobacco Harm Reduction (THR)—encouraging the substitution of low-risk alternatives—may be an alternative, more feasible way of attaining smoking cessation, especially for those smokers who cannot or do not want to cease all tobacco and/or nicotine consumption [8–11]. Alternative low-risk

nicotine products include smokeless-tobacco (e.g., Swedish snus), long-term use of NRT, and electronic cigarettes (e-cigarettes) [2,11,12].

Almost a decade of extensive research on e-cigarettes has recently been evaluated and summarized in several comprehensive reviews [13–15]. These reviews, as well as individual studies, unanimously concluded that, beyond any doubt, using an e-cigarette ("vaping") presents substantially less health risks than smoking; and suggested that "e-cigarette health risks are unlikely to exceed 5% of those associated with smoked tobacco products, and may well be substantially lower" [13–18]. In addition, there is convincing evidence that for many smokers, e-cigarettes are a valuable tool to assist in quitting smoking [13–15,19–21]. As reported in the majority of the well-conducted prospective observational cohort studies, the odds ratios of (self-reported) quitting (OR 2.69–7.88; 20–42% quitters) are substantially higher in smokers who self-select to use e-cigarettes in a quit-attempt compared to those who do not [22–25]. An important contributor to quit-smoking success seems to be regular (daily) and/or long-term use of efficient e-cigarettes. In the same vein, according to national (UK/France) and EU cross-sectional population data, about half (41–52%) of the current daily e-cigarette users report to have quit smoking, completely [26–29].

However, the prevalence of current e-cigarette use in the EU population (15 years and older) centers around no more than about 2% (4% in current smokers, 4% in ex-smokers, 0% in never smokers) [30]. Among the US population, prevalence of current adult e-cigarette use is estimated at about 3% [31]. Additionally, among current e-cigarette users, a considerable percentage (about 50%) use both cigarettes and e-cigarettes ("dual use"), and many of those dual users do not seem able, nor willing to completely quit smoking by switching to vaping [26,32]. From a health perspective, reducing smoking is a step in the good direction, but smoking no more than a few cigarettes per day still has significant effects on premature mortality and overall morbidity [33,34].

A partial explanation of dual use, and of the relatively low uptake of vaping by smokers, more generally, could be that vaping is not a satisfactory alternative for some smokers who want to switch to a low-risk alternative [35,36]. For example, a recent study with confirmed smokers found that 59% of the participants had tried out vaping but indicated several aspects they did not like about vaping, such as the (sensory and behavioral aspects of the) vaping experience, the material of which the e-cigarette is composed, the "chemical composition" of the e-liquids and the technical complexity of vaping [35]. This indicates that not all smokers may benefit from trying out vaping. As the THR vision implies offering (that is, developing, correctly informing about, and encouraging the use of) any tool that reduces the harms caused by smoking, it is our position that the availability of several different alternatives for smoking should be welcomed, rather than seen as a threat. This allows smokers to freely choose, try out, and find products that are sufficiently attractive and suit them best to reduce the harmful effects from smoking [9].

One other alternative could be the new Modified-Risk Tobacco Products (MRTPs), or more specifically, the Heat-not-Burn tobacco products (HnB products) developed by several tobacco companies [37,38]. Different HnB products exists, but one of the most prominent is the IQOSTM, developed by Philip Morris International (PMI) [38]. The IQOSTM contains a holder which heats a tobacco stick (HEETS or heatsticks) below 350 °C, such that an aerosol is produced which the user can inhale; using an IQOSTM closely mimics the smoking experience [38]. Based on their own research, PMI concluded (i) that no combustion occurs when the IQOSTM is used, (ii) that the aerosol from the IQOSTM contains substantially less (around 90%) Harmful and Potentially Harmful Constituents (HPHCs), compared to cigarettes, (iii) that this reduction in the HPHCs levels in the aerosol leads to reduced exposure and to reduced (in vitro and in vivo) toxicological effects, (iv) and that the risk of smoking-related diseases is probably reduced [38–43].

A substantial part of the research conducted by PMI included the clinical assessment of the IQOSTM in humans [38]. First, three open-label, randomized, cross-over studies investigated nicotine pharmacokinetics and concluded that in smokers using the IQOSTM, a similar pharmacokinetic profile is obtained compared to smoking (IQOSTM: Cigarette ratios for maximal concentration,

C_{max}; and overall nicotine exposure (area under the concentration-time curve), AUC_{0-last} and AUC_{0- ∞}, varied between 88–104%) [44,45]. In line with this, the IQOSTM appeared to be equally effective in controlling cigarette craving (urge-to-smoke measurements) as smoking cigarettes [44,45]. Second, several PMI studies investigated biomarkers of exposure to the HPHCs, as well as self-reported subjective measures (e.g., urge-to-smoke, product evaluation) in smokers switching to the IQOSTM, continuing smoking or quitting smoking, using randomized and controlled confinement studies in Europe and Japan [46–49]. In general, these studies included a four-week screening period, a confinement period of five days in which randomization took place, a safety follow-up period, and sometimes an ambulatory period (follow-up period of 90 days). These studies concluded that, compared to continuing smoking and already after five days, switching to the IQOSTM resulted in significant reductions (34–94%) in the biomarkers of exposure to several HPHCs [46,47]. This effect was maintained upon follow-up and was comparable with reductions in biomarkers of exposure, due to complete smoking abstinence [46-49]. In addition, participants switching to the IQOSTM reported similar and stable levels in the urge to smoke compared to continuing smoking. Product evaluations of the IQOSTM and cigarettes differed across studies, but a longitudinal study showed that from day 1 to 30, the cigarette was rated better, whereas from day 30 onwards, the IQOSTM achieved similar scores [49].

A recent systematic literature review confirmed that most of the research involving HnB products, so far, has been conducted by tobacco companies, such as PMI and British American Tobacco (BAT), themselves (20 out of the 31 included studies), and highlighted that the few independent research conducted, mainly focused on the chemical aspects of the HnB aerosol [50]. A comparison of results is complicated by the heterogeneity of the HnB products studied and by the different measurement methods used [50]. Nevertheless, the overall picture that emerges from independent aerosol studies largely confirmed PMI's findings, with respect to the levels of nicotine, carbon monoxide (CO), total particulate matter (TPM), and the main other HPHCs in the IQOSTM aerosol (e.g., volatile organic compounds, VOCs; aldehydes; polycyclic aromatic hydrocarbons; and tobacco-specific nitrosamines, TSNAs) [50–58]. Independent research with respect to (in vitro and in vivo) IQOSTM toxicology is rare (an exception being a study by Leigh and colleagues), whereas, human clinical and behavioral/experiential studies focusing on the IQOSTM use is virtually nonexistent [50,59].

Caponnetto and colleagues were the first to independently investigate the effects of using IQOSTM on exhaled CO (eCO) levels, using a randomized cross-over trial in smokers [60]. A comparison was made between the two different HnB products (IQOSTM or GLOTM, with the latter being a HnB product similar to IQOSTM but developed by BAT) and the cigarette brand regularly smoked by participants [37,60]. First, participants were trained on how to use the HnB products at screening. Next, participants were instructed to abstain from smoking for 12 h before each of the three study days, on which they could use one of the three products following a specific puffing regime [60]. Measurements were obtained at specific times throughout the sessions. The authors concluded that, unlike what is observed when smoking a cigarette, using the HnB products did not result in increased eCO levels [60]. Two limitations of this study were that no data concerning craving and subjective experiences were obtained, and that no comparisons with vaping were made. Therefore, we conducted a three-day randomized cross-over trial, focusing on the behavioral and experiential effects of the short-term use of the HnB product IQOSTM, versus an e-cigarette, versus a regular cigarette, in current smokers who were novice users for both IQOSTM and e-cigarettes. The two main research aims of the study reported here were: (1) to investigate the effect of using an IQOSTM on eCO, acute cigarette craving, withdrawal symptoms, and subjective positive and negative experiences after overnight smoking abstinence, compared to using an e-cigarette or a regular tobacco cigarette; and (2) to investigate which product (e-cigarette or IQOSTM) would be preferred.

2. Materials and Methods

2.1. Participants

We recruited Dutch and English speaking participants via various channels around the University of Leuven (i.e., distribution of flyers in University buildings and local newspaper shops, social media). Inclusion criteria, based on (own) previous research [60,61], were, being a smoker for at least three years, smoking at least 10 cigarettes per day (CPD), having no intention to quit smoking in the following three months, and willing/accepting to try out several less harmful alternatives. Exclusion criteria were currently using any kind of smoking cessation therapy (e.g., smoking cessation medication, NRT, counseling), ever having owned and used an e-cigarette and/or an HnB product, having tried out an e-cigarette and/or an HnB product, during the past month, being pregnant or breast feeding, and having one or more severe medical conditions (i.e., a psychiatric condition, respiratory or heart disease, drug use other than nicotine, diabetes).

A total of 46 interested individuals signed up for the intake session, of whom 34 completed all sessions. After data collection, another four participants were excluded due to not complying with the critical inclusion criteria (i.e., e-cigarette use in recent past, number of CPD substantially <10, eCO level >10 at start of laboratory session). Two participants were not excluded despite minor violations of inclusion criteria (CPD = 9; conflicting answers on two questions assessing intention to quit smoking in the next three months). The main results did not differ when excluding or including these two participants who slightly deviated from the (secondary) inclusion criteria, but including them allowed to maintain the perfectly balanced design. The final sample size, thus, consisted of 30 participants.

2.2. Materials

Three products were used during the laboratory sessions—a regular tobacco cigarette, an e-cigarette and the IQOSTM HnB tobacco product. Participants were asked to bring their habitual tobacco cigarettes, so that they could use one in the corresponding session (see Section 2.3. Study Design and Procedure).

During the session in which participants were asked to use the e-cigarette or IQOSTM, we provided each participant with the same product. We used an Eleaf iStick Power 5000 mAh battery, fixed at 8 W, with an Aspire Nautilus 2 tank containing a 1.6 Ohm coil. The e-liquid ("Base Aurora") contained 18 mg/mL nicotine, a PG/VG ratio of 70/30, to which either a tobacco flavor ("7 Leaves", 3 vol%) or a menthol flavor ("Mild Winter-Peppermint", 3 vol%) was added. Both base liquid and flavors were purchased online (https://www.clubderdampfer.de and https://flavourart.com, respectively). Clearomizer type and wattage settings, as well as nicotine concentrations, were based on the results of a study by Farsalinos and colleagues, in which they found that these settings can—conditional on longer puff duration—deliver similar nicotine levels to the aerosol (0.82 mg/12 puffs at 2 s vs. 1.84 mg/12 puffs at 4 s) as combustible tobacco cigarettes (1.99 mg/12 puffs at 2 s) and slightly more than the IQOSTM HnB product (1.40 mg/12 puffs at 2 s vs. 1.41 mg/12 puffs at 4 s) [53].

The IQOSTM was purchased in an official IQOS-shop in the Netherlands, since HnB products are not available in the Belgian market. Both regular and menthol-flavored heat-sticks were purchased. The menthol e-liquid and heat-sticks were only destined for regular menthol cigarette smokers; however, because nobody happened to smoke menthol cigarettes, the menthol products were not used in this study.

2.3. Study Design and Procedure

The research protocol was approved by the Societal and Social Ethics Committee of the University of Leuven before the start of the study (G-2017 08 900) and the protocol was preregistered on aspredcited.org (#6896).

Prior to the study, interested individuals could contact the first author for more information about the study. Those willing to participate decided, through self-selection, if they were eligible to participate and subsequently subscribed for the intake session via the Experiment Management System (EMS) of the Faculty of Psychology and Educational Sciences [62].

Depending on the enrolments, intake sessions were carried out in group (with a maximum of six participants) or individually, and lasted approximately 30 min. All participants were provided with a brief explanation about the safety and practical use of the products, and the course of the study. Next, participants signed the informed consent form, filled out the intake questionnaire, and performed an eCO-measurement. At the end of the session, we scheduled the three laboratory sessions with each participant.

We used a cross-over, counterbalanced, within-subjects design for the laboratory sessions. Participants came to the lab (individually or in group, with a maximum of three participants) on three consecutive days, each time at the same hour of the day; each session lasted 70 to 80 min and followed the same procedure (see Figure 1 for all procedure details). Before each laboratory session, participants needed to abstain from smoking for 12 h. At the start of the session (T0), participants filled out questionnaires and performed an eCO-measurement. In the corresponding session, participants received a brief rehearsal on how to use the e-cigarette or IQOSTM. Next, participants could use one of the three products ad lib for five minutes outside the building (only one cigarette or heat-stick were allowed). In each session, only one product was used and the order of product use over the days was completely counterbalanced between participants to control for order effects. Finally, at fixed moments (T1, T2, T3, T4, and T5; see Figure 1) participants filled out questionnaires and performed eCO measurements. Participants who completed all sessions received a compensation of 50 \in or, if applicable, five credits for a mandatory research course within the psychology training.

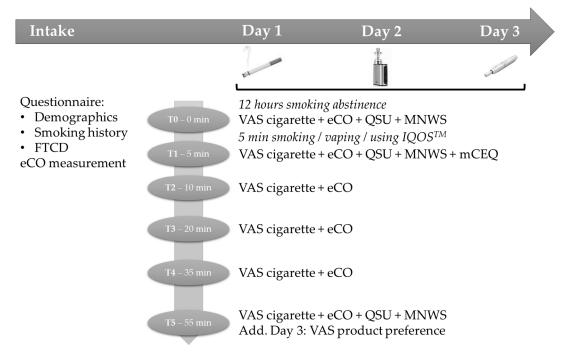


Figure 1. Study design and procedure.

2.4. Outcome Measures

2.4.1. Physiological Measures

eCO measurements were collected during the intake session and laboratory sessions (T0 to T5), using a piCO+ Smokerlyzer[®] [63]. The concentration in parts per million (ppm) was noted by the researcher.

2.4.2. Subjective Effect Questionnaires

Questionnaires and instructions on how to fill them out were displayed on the computer screen using Affect 5 [64]. Participants answered by clicking or entering text on the computer keyboard. The intake questionnaire assessed socio-demographics (age, gender, highest educational degree, occupation, marital status, net income per month in ℓ , nationality—all predefined categories except for age and nationality), smoking history ('age started smoking', 'age started regular smoking', 'how long smoking'—all open ended), current smoking behavior ('situations when smoking', 'reasons why smoking'—predefined categories; 'current average smoked CPD', 'most important cigarette of the day', 'brand/type of smoked cigarettes'—open ended), motivation to quit smoking period'—open ended; 'quit-smoking attempts in the past ('number of attempts', 'longest quit-smoking period'—open ended; 'quit-smoking aids used', including those used during the longest quit-smoking period—predefined categories), experienced negative health effects of smoking (e.g., "As a smoker I suffer from headaches"; on Likert scales from 1 "Never" to 5 "Always"), mental health status (i.e., suffering from any psychological/psychiatric condition; predefined categories), and tobacco cigarette dependence, using the Fagerström Test for Cigarette Dependence (FTCD) [65]; see Appendix A, Table A1.

The questionnaires used during the laboratory sessions included (see Figure 1): A visual analogue scale (VAS) assessing cigarette craving, the brief Questionnaire on Smoking Urges (QSU-Brief), the Revised Minnesota Nicotine Withdrawal Scale (MNWS-R), and the modified Cigarette Evaluation Questionnaire (mCEQ, also adapted for e-cigarette and IQOSTM) [66–69]. The VASs were 100 mm, with on the left "No craving at all" and on the right "Very strong craving", and were administered at each moment (T0 to T5). The QSU-Brief measures the multidimensional aspects of craving, using 10 items rated on a 7-point scale, going from "Strongly disagree" to "Strongly agree", and was administered at T0, T1, and T5 [66]. The scale allows for the calculation of a general average score, as well as two specific factors (i.e., "The desire and intention to smoke with an anticipation of pleasure from smoking" and "The relief from nicotine withdrawal or negative affect with an urgent and overwhelming desire to smoke"). The MNWS-R measures nicotine withdrawal symptoms using fifteen items rated on a 5-point scale, going from "None" to "Severe", and was assessed at T0, T1, and T5 [67,68]. The mCEQ assesses the reinforcing effects of smoking and contains three multi-item-domains ("Smoking satisfaction", "Psychological reward", "Aversion") and two single-item-domains ("Enjoyment of respiratory tract sensations", "Craving reduction") [69]. All twelve items were scored on a 7-point scale going from "Not at all" to "Extremely". We adjusted the questionnaire so it was also applicable for the e-cigarette and IQOSTM and assessed the questionnaire solely at T1. Finally, participants were provided with some additional questions (VASs and open-ended questions) on the last day, regarding their preference for the e-cigarette or IQOSTM. For each theme ("Willing to use the product for another five minutes", "Willing to keep trying or start using the product", "Desire/intention to go and buy the product", "Willing to consider using the product to (try to) quit smoking") we used three VASs, one for the e-cigarette and one for the IQOSTM, with, for each on the left, "Not at all" and on the right "Very much so", and one VAS that assessed the participants' preferred choice with on the left "*E-cigarette*" and on the right "IQOS". The left and right label of the latter VAS were counterbalanced across participants, and the same was true for the presentation sequence of the first two VASs. Finally, four open-ended questions assessed the weaknesses and strengths of the e-cigarette and IQOSTM, each compared to cigarettes; with, again, a counterbalancing across participants.

2.5. Statistical Analyses

We used descriptive statistics (frequencies, means, and standard deviations) to analyze the main variables assessed at Intake and the open questions (weaknesses and strengths of the products), on the last day. Before analyzing the results from the laboratory sessions, we checked the normality assumption. Normality was violated for some individual variables but due to the fact that group sizes were equal (within-subjects design), we decided to still conduct ANOVAs (because of the robustness of the statistic against violations of normality with equal sample sizes) [70]. For most variables of the

laboratory sessions we carried out 3 (Condition: cigarette vs. e-cigarette vs. IQOSTM) × 6 (Moment: T0 to T5) ANOVAs, with subsequent planned comparisons. The additional VASs from day 3 were analyzed using *t*-tests for paired samples. For all analyses conducted, an α -level of 0.05 was used and all analyses were carried out using "Statistica 13.1" (TIBCO Software Inc., Palo Alto, CA, USA) [71].

3. Results

3.1. Participants

Participants (n = 30) were on average 22 years old (SD = 3.09) and mostly male (67%). Almost all (93%) were students with at least a high school degree (100%), having a net income of less than 1000 \notin (73%), and being single (73%). Almost half of the participants were of Belgian nationality (47%) with the remaining being of other nationalities (e.g., Italian, Pakistani, Indian, etc.).

Regarding smoking history, participants started smoking on average at the age of 16 (SD = 1.84) and started smoking regularly at the age of 18 (SD = 1.77). One-third had tried (M = 2.00 times, SD = 0.94) to quit smoking in the past, mainly using willpower (90%). The longest quit-smoking period (with all using willpower) had lasted on average five months (SD = 9.02), with a minimum of one month and a maximum of 30 months.

Currently, participants smoked, on average, 13 CPD (SD = 3.62), mostly filter cigarettes (79%), they were low-to-moderate cigarette dependent (M FTCD-score = 3.50, SD = 1.96), experienced rare-to-occasional negative health effects of smoking (M = 2.23, SD = 0.48), and had an average eCO level of 7.37 (SD = 3.39). The top three situations when they smoked included drinking alcohol (97%), being with others (93%), and being alone (87%). Reasons why participants smoked were to relax (87%), because they felt like having a cigarette (83%) and for atmosphere and sociability (80%). Only four (13%) participants reported that they currently were trying to reduce smoking. Three of them reported no intention nor concrete plans to quit smoking, and only one expressed concrete plans to quit smoking in the next three months. See Appendix A, Table A1 for all details concerning smoking history and current smoking behavior.

3.2. Physiological Measures

Figure 2 displays the changes in eCO levels throughout the sessions (see also Appendix A, Table A2). In each laboratory session, participants showed a significant decrease in eCO levels going from 7 ppm at Intake to 3 ppm at the start of each session (T0), p < 0.001, for each condition. No TO differences in eCO levels were found between conditions, with all ps > 0.20. Smoking a cigarette resulted in increased eCO levels at each moment (T1–T5), compared to T0, all ps < 0.001. From T3 to T4, eCO levels slightly decreased, and continued doing so from T4 to T5, both ps < 0.001. A similar pattern was observed after using the IQOSTM (all ps < 0.05), though in absolute terms, the increase in eCO levels after vaping (all ps > 0.06). At each moment (T1–T5), throughout the laboratory session, smoking resulted in significantly higher eCO levels compared to vaping (all ps < 0.001) and using the IQOSTM (all ps < 0.001). At each moment (T1–T5), throughout the laboratory session, smoking resulted in significantly higher eCO levels compared to vaping (all ps < 0.001) and using the IQOSTM (all ps < 0.001). Vaping and using the IQOSTM did not lead to reliable differences in eCO levels at any moment (T1–T5; all ps > 0.06).



8 of 20

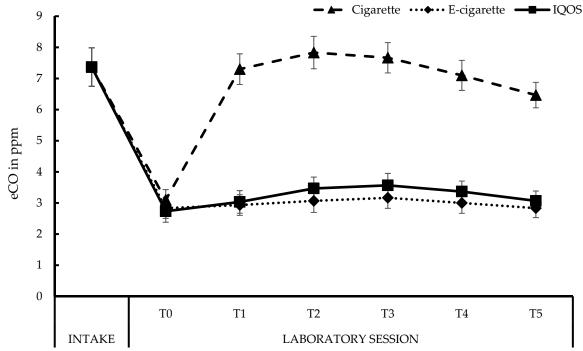


Figure 2. Exhaled CO (eCO) levels in ppm. Cigarette: M_{Intake} (*SE* between brackets) = 7.37 (0.62), M_{T0} = 3.10 (0.33), M_{T1} = 7.30 (0.49), M_{T2} = 7.83 (0.52), M_{T3} = 7.67 (0.49), M_{T4} = 7.10 (0.48), M_{T5} = 6.47 (0.41); E-cigarette: M_{Intake} = 7.37 (0.62), M_{T0} = 2.83 (0.33), M_{T1} = 2.93 (0.33), M_{T2} = 3.07 (0.37), M_{T3} = 3.17 (0.34), M_{T4} = 3.00 (0.33), M_{T5} = 2.83 (0.30); **IQOS**TM: M_{Intake} = 7.37 (0.62), M_{T0} = 2.73 (0.35), M_{T1} = 3.03 (0.36), M_{T2} = 3.47 (0.36), M_{T3} = 3.57 (0.38), M_{T4} = 3.37 (0.34), M_{T5} = 3.07 (0.32).

3.3. Subjective Effect Questionnaires

3.3.1. Cigarette Craving

The changes in cigarette craving throughout the sessions, are displayed in Figure 3 (see also Appendix A, Table A3). After 12 h of smoking abstinence, at the start of each day (T0), participants reported an average cigarette craving of 66 on a scale of 100, with no differences in craving between the three conditions (all ps > 0.27). After using each product (T0 to T1), craving for a cigarette reduced significantly (all ps < 0.001), with the decline being stronger after smoking than after vaping or after using the IQOSTM, both ps < 0.001. The decline observed for the latter two did not differ, F < 1. From T1 to T2, only vaping resulted in a significant increase in craving, F(1, 29) = 8.38, p < 0.01. Cigarette craving significantly increased at T3, T4, and T5 for all conditions, compared to T1, with all ps < 0.01. At each moment (T1–T5) throughout the laboratory session, smoking resulted in a lower cigarette craving compared to vaping (all ps < 0.01) and using the IQOSTM (all ps < 0.01). No differences were observed, at any moment, between using the e-cigarette and the IQOSTM (T1–T5: all ps > 0.43).

The QSU-Brief, which was presented at T0, T1, and T5, confirmed the results obtained with the VASs for cigarette craving (see Appendix A, Table A3). More specifically, at T0 no differences were found between conditions (all ps > 0.10). After using each product (T0 to T1), cigarette craving was reduced (all ps < 0.001), with the decline being stronger after smoking than after vaping, or after using the IQOSTM, both ps < 0.05. The decline observed, after vaping, and after using the IQOSTM, did not differ, F < 1. Cigarette craving increased towards the end of each session for each condition (T1 to T5; all ps < 0.001), with no differences in elevation between conditions (all ps > 0.15). At T1 and T5, smoking resulted in lower craving scores compared to vaping (all ps < 0.01) and compared to using the IQOSTM (all ps < 0.01). No differences were observed at any moment between using the e-cigarette and the IQOSTM (T1 and T5, all ps > 0.42). Overall, the same patterns were found for the subscale "*The eleief from smoking*". The subscale "*The relief from*

nicotine withdrawal or negative affect with an urgent and overwhelming desire to smoke", did not show an interaction-effect, between conditions and moments, F < 1.

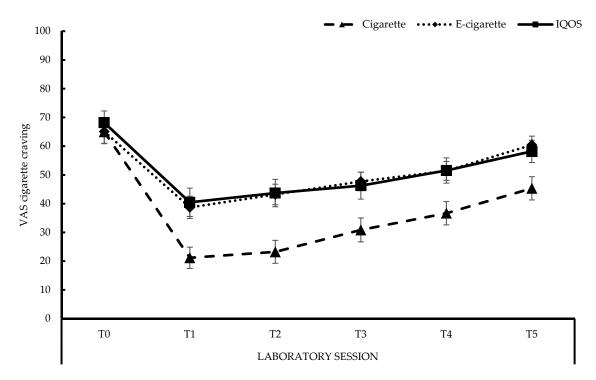


Figure 3. Visual Analogue Scale (VAS) cigarette craving. **Cigarette**: M_{T0} (*SE* between brackets) = 65.00 (4.13), M_{T1} = 21.17 (3.71), M_{T2} = 23.23 (4.01), M_{T3} = 30.87 (4.17), M_{T4} = 36.67 (4.06), M_{T5} = 45.33 (4.05); **E-cigarette**: M_{T0} = 65.07 (4.07), M_{T1} = 38.70 (3.88), M_{T2} = 43.20 (3.57), M_{T3} = 47.73 (3.21), M_{T4} = 51.40 (3.29), M_{T5} = 60.43 (3.05); **IQOSTM**: M_{T0} = 68.17 (4.08), M_{T1} = 40.47 (4.94), M_{T2} = 43.70 (4.77), M_{T3} = 46.27 (4.71), M_{T4} = 51.53 (4.40), M_{T5} = 58.20 (3.89).

3.3.2. Withdrawal Symptoms (MNWS-R)

At the start of each session (T0), participants reported relatively little withdrawal symptoms after 12 h of smoking abstinence ($M_{\text{CIG}} = 13.93$, $SE_{\text{CIG}} = 1.32$; $M_{E-CIG} = 15.20$, $SE_{E-CIG} = 1.58$; and $M_{\text{IQOS}} = 13.63$, $SE_{\text{IQOS}} = 1.42$), with no differences between conditions (all ps > 0.36; see Appendix A, Table A4). However, smoking and using the IQOSTM resulted in significant reductions in withdrawal symptoms (T0 to T1: both ps < 0.001), followed by a stagnation until the end of the session (T1 to T5: both ps > 0.10). Vaping did not result in an immediate reduction of withdrawal symptoms, F(1, 29) = 2.84, p = 0.10, but from T1 to the end of the study a decrease was observed, F(1, 29) = 15.31, p < 0.001. At T5, no differences in withdrawal symptoms were present between smoking and using the IQOSTM, nor between vaping and using the IQOSTM, both ps > 0.11, but vaping resulted in slightly higher withdrawal symptoms compared to smoking, F(1, 29) = 4.55, p < 0.05.

3.3.3. Product Evaluation and Preferences

At T1 of each session, the mCEQ was administrated to evaluate the reinforcing effects of using the different products. For each subscale, a main effect was found of the product that was used (all *ps* < 0.05; see Figure 4 and Appendix A, Table A5). First, "*Satisfaction*" was rated the highest after smoking, followed by using the IQOSTM and vaping. Smoking appeared to be more satisfying than both vaping and using the IQOSTM, and using the IQOSTM was also more satisfying than vaping. Second, "*Psychological reward*" was for all products rated between very little and moderately, with again the cigarette being superior, followed by the IQOSTM and then the e-cigarette. Third, the "*Aversion*" subscale was rated relatively low, with smoking resulting in the highest scores, similar to the scores after vaping. After using the IQOSTM, "*Aversion*" scores were significantly lower, compared to smoking

and to vaping. Fourth, the "*Enjoyment of respiratory tract sensations*" was experienced a lot after smoking, little to moderately after using the IQOSTM, and very little to not at all after vaping. Lastly, the results of the "*Craving reduction*" subscale were in line with the previously reported VASs and QSU-Brief results. More specifically, smoking resulted in the highest craving reduction, followed by using the IQOSTM, and vaping resulted in similar scores, with smoking showing significantly higher craving reduction scores, compared to vaping and using the IQOSTM.

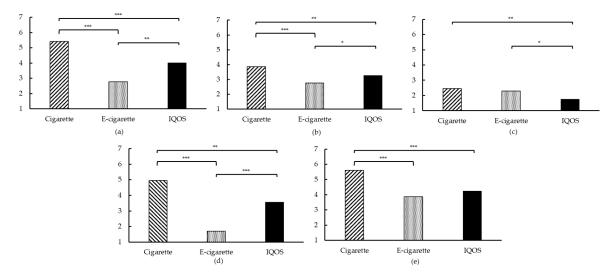


Figure 4. Modified Cigarette Evaluation Questionnaire (mCEQ) subscales. (a) "*Satisfaction*"; (b) "*Psychological reward*"; (c) "*Aversion*"; (d) "*Enjoyment of respiratory tract sensations*"; (e) "*Craving reduction*"; for (a–e): * p < 0.05, ** p < 0.01, *** p < 0.001.

On the individual VASs for the e-cigarette and IQOSTM, at the end of the laboratory sessions, participants reported only a significantly higher willingness to use the IQOSTM for another five minutes compared to the e-cigarette, see Figure 5a (see also Appendix A, Table A6). For all other items no differences were found, although in absolute terms the IQOSTM obtained higher scores. This pattern was also observed in the VASs, where participants indicated their preferred choice on the four items, see Figure 5b. The mean scores, indicating a preference for the IQOSTM, were 67.27 (*SD* = 39.23), 65.63 (*SD* = 39.90), 64.13 (*SD* = 41.28), and 69.37 (*SD* = 39.38), respectively. However, variation in product preferences was large among the participants.

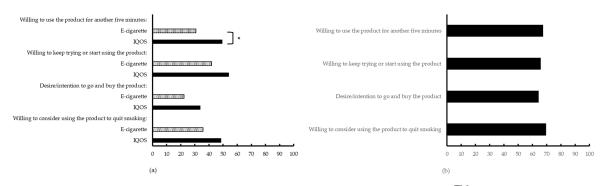


Figure 5. Additional VASs on Day 3. (a) Preferences for e-cigarette and IQOSTM, separately, with 0 being "*Not at all*" and 100 "*Very much so*"; (b) Product preference with 0 being "*E-cigarette*" and 100 being "*IQOS*"; for both (a and b) * p < 0.05.

Participants reported aspects they missed when using the e-cigarette and the IQOSTM compared to tobacco cigarettes. Mentioned themes, including frequency of reporting by participants, were the following: (a) the taste, aroma, flavor, or smell (e-cigarette: 63% of participants; IQOSTM: 63%);

(b) the psychophysiological effects of having used the product, such as experiencing relaxing effects (e-cigarette: 43%; IQOSTM: 27%); (c) the feeling/sensations of inhalation in the throat and lungs (e-cigarette: 27%; IQOSTM: 27%); (d) the nicotine and throat hit (e-cigarette: 23%; IQOSTM: 20%); and (e) the handling/gesture of smoking (e-cigarette: 17%; IQOSTM: 23%). Six participants (20%) reported no missing aspects for the e-cigarette and nobody (0%) did so for the IQOSTM. Secondly, also the strengths of both products were questioned. Themes reported included (a) better for health or less harmful (e-cigarette: 47%; IQOSTM: 53%); (b) the taste, aroma, flavor or smell (e-cigarette: 27%; IQOSTM: 17%); (c) the lack of any odor/smell after use (e-cigarette: 13%; IQOSTM: 20%); and (d) the psychophysiological effect (e-cigarette: 0%; IQOSTM: 23%). Seven participants (23%) reported no strengths of the e-cigarette and three (10%) reported no strengths of the IQOSTM.

4. Discussion

The current study, using a randomized, cross-over, counterbalanced, within-subjects design, investigated the effects of using the IQOSTM HnB product compared to smoking and vaping, in overnight-abstinent regular smokers, who were novice users of e-cigarettes and HnB products. First, eCO levels decreased significantly from Intake to T0, with at T0 average eCO levels (about 3 ppm) approaching that of nonsmokers. These results seemed to confirm compliance to the abstinence rule. However, some participants spontaneously mentioned at Intake that they also did not smoke before that session, potentially explaining the relatively low eCO levels at Intake for these regular smokers. Perhaps the recruitment information was confusing concerning the abstinence rules. In addition, as observed in several other studies, our data reconfirmed that vaping does not result in any change of eCO levels [13]. As expected, after five minutes of smoking eCO levels increased significantly until T2, after which the levels slowly started to decrease again. Surprisingly, a similar pattern was observed after using the IQOSTM, but the increase in the eCO levels was only 11% (0.3 ppm) of the baseline values (T0 to T1), with a maximum increase of 27% (T0 to T2; 0.8 ppm), whereas, these percentages after smoking reached 135% (4.2 ppm) and 153% (4.7 ppm) of the baseline values, respectively. At first sight, these results seemed to conflict with those obtained in the study of Caponnetto and colleagues, where no significant increase was found in the eCO levels after using the two HnB products [60]. However, looking at the absolute eCO levels after the IQOSTM use in the Caponnetto study, a small increase occurred up to 15 min, after using the IQOSTM (maximum level during session: 4.9 ppm vs. 3.5 ppm in our study), after which the eCO levels started to decline again [60]. A plausible explanation for this nominal increase not reaching significance, is a lack of statistical power in the study of Caponnetto and colleagues-they only included 12 participants, whereas we included 30. This minor and clinically non-significant increase in the eCO levels after using the $IQOS^{TM}$, is in line with the previously documented presence of CO in the aerosol of the IQOSTM, albeit at a low level of 0.53 mg/stick (which is only 1.6% of the CO in the aerosol of the 3R4F reference cigarette (32.8 mg/stick)) [38,42,60]. Namely, although no combustion takes place due to the limited heating up to 350°C when an IQOSTM is used, CO may also be generated by (low-temperature) pyrolysis [72–74].

Second, after 12 h of smoking abstinence, participants reported moderate cigarette craving at the start of each session. Five minutes of use of each product resulted in significant decreases in cigarette craving, but smoking resulted in a craving reduction of 44%, whereas vaping and using the IQOSTM only resulted in a reduction of 26% and 28%, respectively. Throughout the remaining time of the session, cigarette craving slightly increased again. These results were confirmed by the QSU-Brief questionnaire. Comparison with the studies from the PMI is difficult due to the very nature of our short-term, cross-over design, whereas PMI mainly used confinement studies to investigate the effects of the IQOSTM over the course of several days of use [44–49]. In these multi-day studies, it was observed that using an IQOSTM can be equally effective in controlling cigarette craving as smoking cigarette-craving was substantially reduced after five minutes of IQOSTM use, and about as much as that after five minutes of vaping, but clearly less than that after smoking.

Third, although moderate levels of cigarette craving were reported by participants in each session, little withdrawal symptoms were reported. Nevertheless, after smoking and using the IQOSTM alike, withdrawal symptoms decreased immediately, while for vaping this occurred with some delay. In one of the confinement studies, Lüdicke and colleagues also found that using the IQOSTM resulted in similar reductions in withdrawal symptoms, as that after smoking [48]. A possible explanation for the delay in a reduction of the withdrawal symptoms for vaping, is that the blood nicotine delivery of an e-cigarette may be slower than that of a combustible cigarette, and possibly also slower than that of an IQOSTM [44,75]. In addition, participants were novice users and only had five minutes time to familiarize with the e-cigarette, which can also have resulted in less nicotine uptake and, in turn, a slower decrease of withdrawal symptoms [75]. It has been shown that longer puffs (4 s) from an e-cigarette are needed to deliver nicotine to the aerosol at levels approaching those of cigarettes, a behavior topography which probably is lacking in novice users [53]. Interestingly, in the same study, nicotine delivery to the aerosol of the IQOSTM was shown not to be affected by puff duration, such that cigarette-like puffing behavior (e.g., short 2 s puffs) would not adversely affect nicotine delivery [53]. In other words, a plausible hypothesis may be that using an IQOSTM, but not an e-cigarette, in a smoking-like fashion (in terms of puff-topography) would result in nicotine pharmacokinetics closely mimicking those of smoking, such that a learning curve plays less of a role than for vaping.

Fourth and lastly, each product was evaluated by participants after a first-time, five-minutes-use (T1). All subscales of the mCEQ ("*Smoking satisfaction*", "*Psychological reward*", "*Aversion*", "*Enjoyment of respiratory tract sensations*", and "*Craving reduction*") were rated lower for the IQOSTM than for the tobacco cigarette. At the same time, IQOSTM was evaluated better, compared to the e-cigarette concerning "*Smoking satisfaction*", "*Psychological reward*", and "*Enjoyment of respiratory tract sensations*". These results are in line with results from PMI; more specifically, across a period of five days of confinement or across a 30-day period, all subscales of the mCEQ were also scored lower for the IQOSTM and e-cigarette. In general, the IQOSTM was rated slightly higher than the e-cigarette on all preference scales, but only for "wanting to use the product another five minutes" there was a reliable difference.

All results obtained should be seen in the light of the following limitations. First, the results and interpretations of these results are based on a small convenience sample. It is possible that this sample is not representative for the average regular smoker. Almost all participants were students, relatively young, and not highly cigarette dependent. Second, participants only received a brief explanation on how to use the two products, which were new for them, and they got no more than five minutes to use each product as much or as little as they wanted. This short-term use can as well have had an impact on the results. In the studies of PMI, participants were five days in confinement, and needed to switch completely to the IQOSTM. In that case, participants got the opportunity to become more familiar with the product and to gain more knowledge on how to use the IQOSTM in the most effective way. Finally, and probably most importantly, for both the HnB product and the e-cigarette, we used just one specific type. Whereas the offer of the different HnB products is rather limited, a plethora of types of e-cigarettes and of flavors of e-liquids, with various nicotine concentrations exists, which may well differ with respect to the effect on the behavioral and experiential variables studied here. Therefore, one should be very cautious extrapolating these results to other types of HnB products and most of all, to other types of e-cigarettes.

5. Conclusions

To conclude, within the framework of THR, in which smokers ideally should be able to freely choose from a variety of less harmful alternatives for smoking, HnB products seem to have the potential of a promising new offering. Our study namely showed that short-term use of a specific HnB product, IQOSTM, can be effective to momentarily reduce acute cigarette craving and withdrawal symptoms,

while having a minimal impact on the eCO levels, and being slightly more liked by novice users than an e-cigarette. While these short-term effects are promising, they do of course not guarantee that craving/withdrawal reduction will also be sustained over longer time spans or in case of repeated use, nor do they provide assurance that these effects are sufficient to lead to smoking reduction or cessation in smokers willing to quit or cut down on cigarettes. Therefore, it will be important to further independently investigate the effects of HnB products in the long-term, not only with respect to health-effects, but also with respect to their potential as a (partial, or preferably, complete) substitute for smoking cigarettes.

Author Contributions: K.A. developed the study design together with F.B. and D.V.G., and all authors contributed to the establishment of the analysis plan. K.A. was responsible for the data collection, conducted the analyses, and all authors contributed to the interpretation of the results. K.A. drafted the main manuscript and all authors revised, read, and approved the final manuscript.

Funding: This research received no external funding.

Acknowledgments: The authors would like to thank Juan Felipe Gutiérrez Pineda for his extensive assistance in collecting the data.

Conflicts of Interest: The authors declare no conflict of interest but are advocates for Tobacco Harm Reduction (THR).

Appendix A.

Variable	n	<i>M</i> (<i>SD</i>) or %
Smoking history		
Age start smoking	30	16.17 (1.84)
Age start smoking regularly	30	17.90 (1.77)
Number of years smoking regularly	30	4.47 (1.98)
Tried to quit smoking in the past (no/yes)	20/10	66.67/33.33
Number of past quit smoking attempts	10	2.00 (0.94)
Quit-smoking aids used *	10	
E-cigarette	1	10.00
NRT	0	0.00
Smoking cessation medication	0	0.00
Counseling	0	0.00
None-willpower	9	90.00
Other (e.g., book)	2	20.00
Longest period quit smoking in months	10	5.20 (9.02)
Quit-smoking aids used longest quit smoking period	10	× ,
E-cigarette	0	0.00
NRT	0	0.00
Smoking cessation medication	0	0.00
Counseling	0	0.00
None-willpower	10	100.00
Other (e.g., book)	0	0.00
Current smoking behavior		
CPD	30	12.73 (3.62)
eCO	30	7.37 (3.39)
Situations when smoking *	30	
Drinking alcohol	29	96.67
With others	28	93.33
After a meal	26	86.67
Alone	25	83.33
Going somewhere (car, walking,)	22	73.33
At a café	19	63.33
At home	18	60.00
Drinking coffee	14	46.67
At work/school	13	43.33

Table A1. Smoking history and current smoking behavior.

Tabl	e A1.	Cont.
------	-------	-------

Variable	n	<i>M</i> (<i>SD</i>) or %
Immediately after getting up	12	40.00
During stress	10	33.33
Other (e.g., during breaks, when waiting)	10	33.33
Watching TV	5	16.67
Reasons why smoking *	30	
For relaxation	26	86.67
Feeling like having a cigarette	25	83.33
For atmosphere and sociability	24	80.00
Out of habit	23	76.67
For pleasure and enjoyment of it	21	70.00
For stress reduction	20	66.67
Out of boredom	12	40.00
Other (e.g., pastime, gesture/handling)	9	30.00
For nicotine	8	26.67
Most important cigarette	30	
First one of the day	8	26.67
After a meal	6	20.00
Last one of the day	6	20.00
After class/work	4	13.33
Other (e.g., with coffee, with friends)	6	20.00
Cigarette brand	25	20100
Lucky strike	7	28.00
Marlboro	7	28.00
Camel or Lucky strike	3	12.00
Camel	3	12.00
Other (e.g., Tigra, Wintson)	5	20.00
Cigarette type	29	20.00
Filter cigarette	23	79.31
Self-rolled cigarette	5	17.24
Filter and self-rolled cigarettes	1	3.45
Currently trying to reduce smoking (no/yes)	26/4	86.67/13.33
Motivation to quit smoking	30	00.07713.35
No intention of quitting at all	26	86.67
No intention of quitting at all, but open for less	20	80.07
harmful alternatives	1	3.33
Considering quitting smoking, but no concrete plans	2	6.67
	2	3.33
Concrete plans to quit smoking in next 3 months		
Experienced negative health effects of smoking	30	2.23 (0.48)
FTCD-score	30	3.50 (1.96)
Suffering from any psychological/psychiatric	30	
condition	20	
No	29	96.67
Yes	0	0.00
Prefer not to say	1	3.33

Note: * multiple responses were possible.

Table A2.	ANOVA summary table for eCO level.	

Source	df	MS	F	р
Intercept	1	13897.91	215.56	0.0000 ***
Error	29	64.47		
Product	2	628.11	71.00	0.0000 ***
Error	58	8.85		
Moment	6	162.97	37.40	0.0000 ***
Error	174	4.36		
Product × Moment	12	38.95	70.39	0.0000 ***
Error	348	0.55		

Note: *** significant with α level 0.001; Product includes IQOSTM, e-cigarette, and tobacco cigarette; Moment includes intake and laboratory session T0–T5.

	VAS Cigarette Craving					
Source	df	MS	F	p		
Intercept	1	1167987.03	243.41	0.000 ***		
Error	29	4798.49				
Product	2	12092.99	12.49	0.000 ***		
Error	58	968.26				
Moment ^a	5	13317.59	54.20	0.000 ***		
Error	145	245.73				
Product \times Moment	10	462.33	5.75	0.000 ***		
Error	290	80.45				
		QSU-Brief–Total score				
Source	df	MS	F	p		
Intercept	1	2857.73	392.44	0.0000 ***		
Error	29	7.28				
Product	2	9.23	10.29	0.0001***		
Error	58	0.90				
Moment ^b	2	88.68	82.98	0.0000 ***		
Error	58	1.07				
Product \times Moment	4	1.38	3.61	0.0082 **		
Error	116	0.38				
QSU-Brief–Subscale "T	he desire and in	tention to smoke with ar	n anticipation of ple	asure from smokin		
Source	df	MS	F	p		
Intercept	1	4612.80	518.69	0.0000 ***		
Error	29	8.89				
Product	2	16.11	11.45	0.0001 ***		
Error	58	1.41				
Moment ^b	2	154.21	107.43	0.0000 ***		
Error	58	1.44				
Product \times Moment	4	3.48	5.79	0.0002 ***		
Error	116	0.60				
QSU-Brief–Subsca		m nicotine withdrawal o		th an urgent and		
Source	df	rwhelming desire to smo MS	F			
				<i>p</i>		
Intercept	1	1266.06	179.51	0.0000 ***		
Error	29	7.05		0.0105.4		
Product	2	2.87	4.30	0.0182 *		
Error	58	0.67				
Moment ^b	2	29.98	36.32	0.0000 ***		
Error	58	0.83				
Product \times Moment	4	0.16	0.60	0.6635		
Error	116	0.27				

Table A3. ANOVA summary table for cigarette craving.

Note: * significant with α level 0.05; ** significant with α level 0.01; *** significant with α level 0.001. Product includes IQOSTM, e-cigarette, and tobacco cigarette; Moment ^a includes laboratory session T0–T5; Moment ^b includes laboratory session T0, T1, and T5.

Table A4. ANOVA summary table for the Revised Minnesota Nicotine Withdrawal Scale (MNWS-R) total scores.

Source	df	MS	F	р
Intercept	1	34138.13	129.52	0.0000 ***
Error	29	263.58		
Product	2	238.14	5.80	0.0050 **
Error	58	41.03		
Moment	2	622.34	32.60	0.0000 ***
Error	58	19.09		
Product imes Moment	4	42.52	3.78	0.0063 **
Error	116	11.24		

Note: ** significant with α level 0.01; *** significant with α level 0.001; Product includes IQOSTM, e-cigarette, and tobacco cigarette; Moment includes laboratory session T0, T1, and T5.

		Subscale "Satisfaction"	"	
Source	df	MS	F	p
Intercept	1	1491.11	765.65	0.0000 ***
Error	29	1.95		
Product	2	52.06	37.87	0.0000 ***
Error	58	1.37		
	Subs	scale "Psychological rev	ward″	
Source	df	MS	F	р
Intercept	1	978.78	405.23	0.0000 ***
Error	29	2.42		
Product	2	9.21	14.01	0.0000 ***
Error	58	0.66		
		Subscale "Aversion"		
Source	df	MS	F	р
Intercept	1	422.50	165.20	0.0000 ***
Error	29	2.56		
Product	2	4.08	4.62	0.0138 *
Error	58	0.88		
	Subscale "Enj	oyment of respiratory t	ract sensations"	
Source	df	MS	F	р
Intercept	1	1047.21	513.67	0.0000 ***
Error	29	2.04		
Product	2	80.58	36.65	0.0000 ***
Error	58	2.20		
	Su	bscale "Craving reduct	ion″	
Source	df	MS	F	р
Intercept	1	1876.90	673.92	0.0000 ***
Error	29	2.79		
Product	2	25.03	11.78	0.0001 ***
Error	58	2.13		

Table A5. ANOVA summary table for mCEQ.

Note: * significant with α level 0.05; *** significant with α level 0.001; Product includes IQOSTM, e-cigarette and tobacco cigarette.

Table A6. T-test results for additional VASs day 3	3.
--	----

Variable–VAS	E-CIG M (SD)	HnB Product M (SD)	Statistic	<i>p</i> -Value
Willing to use the product for another five minutes	30.70 (27.87)	49.47 (29.34)	t(29) = -2.36	0.0251 *
Willing to keep trying or start using the product	41.93 (30.82)	53.90 (29.52)	t(29) = -1.42	0.1673
Desire/intention to go and buy the product	22.43 (26.90)	33.83 (27.38)	t(29) = -1.79	0.0842
Willing to consider using the product to (try to) quit smoking	35.83 (29.64)	48.60 (34.63)	t(29) = -1.56	0.1286

Note: * significant with α level 0.05.

References

- 1. Smoking & Tobacco Use—Fast Facts. Available online: https://www.cdc.gov/tobacco/data_statistics/fact_sheets/fast_facts/index.htm (accessed on 15 October 2018).
- 2. Utter Innumeracy: Six Impossible Claims about Tobacco Most "Public Health" People Believe before Breakfast. Available online: https://antithrlies.com/2015/12/23/utter-innumeracy-six-impossible-claims-about-tobacco-most-public-health-people-believe-before-breakfast/ (accessed on 15 October 2018).
- 3. Fact Sheets—Tobacco. Available online: http://www.who.int/news-room/fact-sheets/detail/tobacco (accessed on 27 August 2018).

- Bauld, L.; Hiscock, R.; Dobbie, F.; Aveyard, P.; Coleman, T.; Leonardi-Bee, J.; McRobbie, H.; McEwen, A. English stop-smoking services: One-year outcomes. *Int. J. Environ. Res. Public Health* 2016, 13, 1175. [CrossRef] [PubMed]
- Cahill, K.; Stevens, S.; Lancaster, T. Pharmacological treatments for smoking cessation. JAMA 2014, 311, 193–194. [CrossRef] [PubMed]
- 6. Hughes, J.R.; Keely, J.; Naud, S. Shape of the relapse curve and long-term abstinence among untreated smokers. *Addiction* **2004**, *99*, 29–38. [CrossRef] [PubMed]
- Schlam, T.T.; Baker, T.B. Interventions for tobacco smoking. *Annu. Rev. Clin. Psychol.* 2013, *9*, 675–702. [CrossRef] [PubMed]
- 8. McNeill, A.; Munafò, M.R. Reducing harm from tobacco use. *J. Psychopharmacol.* **2013**, 27, 13–18. [CrossRef] [PubMed]
- 9. What Is Tobacco Harm Reduction? Available online: https://antithrlies.com/2017/09/18/what-is-tobaccoharm-reduction/ (accessed on 15 October 2018).
- 10. Rodu, B.; Godshall, W.T. Tobacco harm reduction: An alternative cessation strategy for inveterate smokers. *Harm Reduct. J.* **2006**, *3*. [CrossRef] [PubMed]
- 11. Warner, K.E. How to think—Not feel—About tobacco harm reduction. *Nicotine Tob. Res.* 2018, 1–11. [CrossRef] [PubMed]
- 12. Rodu, B. The scientific foundation for tobacco harm reduction, 2006-2011. Harm Reduct. J. 2011, 8. [CrossRef]
- McNeill, A.; Brose, L.S.; Calder, R.; Bauld, L.; Robson, D. Evidence Review of E-Cigarettes and Heated Tobacco Products 2018; A report commissioned by Public Health England London; Public Health England: London, UK, 2018.
- 14. *Public Health Consequences of E-Cigarettes*; The National Academies Press: Washington, DC, USA; Available online: https://www.nap.edu/catalog/24952/public-health-consequences-of-e-cigarettes (accessed on 27 August 2018).
- 15. Royal College of Physicians. Nicotine without Smoke: Tobacco Harm Reduction; RCP: London, UK, 2016.
- 16. Burstyn, I. Peering through the mist: Systematic review of what the chemistry of contaminants in electronic cigarettes tells us about health risks. *BMC Public Health* **2014**, *14*, 18. [CrossRef] [PubMed]
- Goniewicz, M.L.; Knysak, J.; Gawron, M.; Kosmider, L.; Sobczak, A.; Kurek, J.; Prokopowicz, A.; Jablonska-Czapla, M.; Rosik-Dulewska, C.; Havel, C.; et al. Levels of selected carcinogens and toxicants in vapor from electronic cigarettes. *Tob. Control* 2014, 23, 133–139. [CrossRef] [PubMed]
- Shahab, S.; Goniewicz, M.L.; Blount, B.C.; Brown, J.; McNeill, A.; Alwis, U.; Feng, J.; Wang, L.; West, R. Nicotine, carcinogen, and toxin exposure in long-term e-cigarette and nicotine replacement therapy users. *Ann. Int. Med.* 2017, 166, 390–400. [CrossRef] [PubMed]
- 19. Beard, E.; West, R.; Michie, S.; Brown, J. Association between electronic cigarette use and changes in quit attempts, success of quit attempts, use of smoking cessation pharmacotherapy, and use of stop smoking services in England: Time series analysis of population trends. *BMJ* **2016**, *354*. [CrossRef] [PubMed]
- 20. Hartmann-Boyce, J.; McRobbie, H.; Bullen, C.; Begh, R.; Stead, L.F.; Hajek, P. Can electronic cigarettes help people stop smoking, and are they safe to use for this purpose? *Cochrane Database Syst. Rev.* **2016**, 9. [CrossRef]
- Malas, M.; van der Tempel, J.; Schwartz, R.; Minichiello, A.; Lightfoot, C.; Noormohamed, A.; Andrews, J.; Zawertailo, L.; Ferrence, R. Electronic cigarettes for smoking cessation: A systematic review. *Nicotine Tob. Res.* 2016, *18*, 1926–1936. [CrossRef] [PubMed]
- 22. Berry, K.M.; Reynolds, L.M.; Collins, J.M.; Siegel, M.B.; Fetterman, J.L.; Hamburg, N.M.; Bhatnagar, A.; Benjamin, E.J.; Stokes, A. E-cigarette initiation and associated changes in smoking cessation and reduction: The Population Assessment of Tobacco and Health Study, 2013–2015. *Tob. Control* **2018**, *1*–7. [CrossRef]
- 23. Biener, L.; Hargraves, J.L. A longitudinal study of electronic cigarette use among a population-based sample of adult smokers: Association with smoking cessation and motivation to quit. *Nicotine Tob. Res.* **2015**, 127–133. [CrossRef]
- 24. Hitchman, S.C.; Brose, L.S.; Brown, J.; Robson, D.; McNeill, A. Associations between e-cigarette type, frequency of use, and quitting smoking: Findings from a longitudinal online panel survey in Great Britain. *Nicotine Tob. Res.* **2015**, *17*, 1187–1194. [CrossRef]
- 25. Zhuang, Y.; Cummins, S.E.; Sun, J.Y.; Zhu, S. Long-term e-cigarette use and smoking cessation: A longitudinal study with US population. *Tob. Control* **2016**, *25*, i90–i95. [CrossRef]

- 26. ASH Factsheet: Use of E-Cigarettes (Vapourisers) among Adults in Great Britain. Available online: http://ash.org.uk/category/information-and-resources/fact-sheets/ (accessed on 15 October 2018).
- 27. Farsalinos, K.E.; Poulas, K.; Voudris, V.; Le Houezec, J. Electronic cigarette use in the European Union: Analysis of a representative sample of 27,460 Europeans from 28 countries. *Addiction* **2016**, *111*, 2032–2040. [CrossRef]
- Farsalinos, K.E.; Poulas, K.; Voudris, V.; Le Houezec, J. Prevalence and correlates of current daily use of electronic cigarettes in the European Union: Analysis of the 2014 Eurobarometer survey. *Int. Emerg. Med.* 2017, 12, 757–763. [CrossRef]
- 29. Pasquereau, A.; Gautier, A.; Andler, R.; Guignard, R.; Richard, J.-B.; Nguyen-Thanh, V. Tabac et e-cigarette en France: Niveaux d'usage d'après les premiers résultats du Baromètre Santé 2016. *Bull. Epidémiol. Hebd.* **2017**, *12*, 214–222.
- 30. Special Eurobarometer 458: Attitudes of Europeans towards Tobacco and Electronic Cigarettes. Available online: http://ec.europa.eu/commfrontoffice/publicopinion/index.cfm/Survey/getSurveyDetail/instruments/SPECIAL/surveyKy/2146 (accessed on 27 August 2018).
- Wang, T.W.; Asman, K.; Gentzke, A.S.; Cullen, K.A.; Holder-Hayes, E.; Reyes-Guzman, C.; Jamal, A.; Neff, L.; King, B.A. Tobacco product use among adults—United States, 2017. *MMWR Morb. Mortal. Wkly. Rep.* 2018, 67, 1225–1232. [CrossRef] [PubMed]
- 32. 2016 CDC Data Shows E-Cigarette Use Declines Again. Available online: https://rodutobaccotruth.blogspot. com/2017/09/2016-cdc-data-shows-e-cigarette-use.html (accessed on 27 August 2018).
- 33. Inoue-Choi, M.; Hartge, P.; Liao, L.M.; Caporaso, N.; Freedman, N.D. Association between long-term low-intensity cigarette smoking and incidence of smoking-related cancer in the national institutes of health-AARP cohort. *Int. J. Cancer* **2018**, *142*, 271–280. [CrossRef] [PubMed]
- 34. Inoue-Choi, M.; Liao, L.M.; Reyes-Guzman, C.; Hartge, P.; Caporaso, N.; Freedman, N.D. Association of long-term, low-intensity smoking with all-cause and cause-specific mortality in the national institutes of health-AARP diet and health study. *JAMA Int. Med.* **2016**. [CrossRef] [PubMed]
- 35. McKeganey, N.; Dickson, T. Why don't more smokers switch to using e-cigarettes: The views of confirmed smokers. *Int. J. Environ. Res. Public Health* **2017**, *14*, 647. [CrossRef] [PubMed]
- 36. Robertson, L.; Hoek, J.; Blank, M.-L.; Richards, R.; Ling, P.; Popova, L. Dual use of electronic nicotine delivery systems (ENDS) and smoked tobacco; A qualitative analysis. *Tob. Control* **2018**, 1–7. [CrossRef] [PubMed]
- 37. Tobacco Heating Products. Available online: http://www.bat-science.com/groupms/sites/BAT_9GVJXS. nsf/vwPagesWebLive/DO9PRKM9?opendocument (accessed on 27 August 2018).
- 38. Smith, M.; Haziza, C.; Hoeng, J.; Lüdicke, F.; Maeder, S.; Vanscheeuwijck, P.; Peitsch, M.C. The Science behind the Tobacco Heating System: A Summary of Published Scientific Articles. Available online: https://www.pmiscience.com/resources/docs/default-source/Library_Documents_latest/pmi-scienceths-executive-summary20e4a5852f88696a9e88ff040043f5e9.pdf?sfvrsn=f06ccc06_0 (accessed on 27 August 2018).
- Jaccard, G.; Djoko, D.T.; Moennikes, O.; Jeannet, C.; Kondylis, A.; Belushkin, M. Comparative assessment of HPHC yields in the tobacco heating system THS2.2 and commercial cigarettes. *Regul. Toxicol. Pharm.* 2017, 90, 1–8. [CrossRef] [PubMed]
- 40. Kogel, U.; Titz, B.; Schlage, W.K.; Nury, C.; Martin, F.; Oviedo, A.; Lebrun, S.; Elamin, A.; Guedj, E.; Trivedi, K.; et al. Evaluation of the tobacco heating system 2.2. part 7: Systems toxicological assessment of a mentholated version revealed reduced cellular and molecular exposure effects compared with mentholated and non-mentholated cigarette smoke. *Regul. Toxicol. Pharm.* **2016**, *81*, S123–S138. [CrossRef] [PubMed]
- Pratte, P.; Cosandey, S.; Ginglinger, G. Investigation of solid particles in the mainstream aerosol of the tobacco heating system THS2.2 and mainstream smoke of a 3R4F reference cigarette. *Hum. Exp. Toxicol.* 2017, *36*, 1115–1120. [CrossRef]
- 42. Schaller, J.-P.; Keller, D.; Poget, L.; Pratte, P.; Kaelin, E.; McHugh, D.; Cudazzo, G.; Smart, D.; Tricker, A.R.; Gautier, L.; et al. Evaluation of the tobacco heating system 2.2. Part 2: Chemical composition, genotoxicity, cytotoxicity, and physical properties of the aerosol. *Regul. Toxicol. Pharm.* **2016**, *81*, S27–S47. [CrossRef]
- 43. Wong, E.T.; Kogel, U.; Veljkovic, E.; Martin, F.; Xiang, Y.; Boue, S.; Vuillaume, G.; Leroy, P.; Guedj, E.; Rodrigo, G.; et al. Evaluation of the tobacco heating system 2.2. part 4: 90-day OECD 413 rat inhalation study with systems toxicology endpoints demonstrates reduced exposure effects compared with cigarette smoke. *Regul. Toxicol. Pharm.* **2016**, *81*, S59–S81. [CrossRef] [PubMed]

- 44. Brossard, P.; Weitkunat, R.; Poux, V.; Lama, N.; Haziza, C.; Picavet, P.; Baker, G.; Lüdicke, F. Nicotine pharmacokinetic profiles of the tobacco heating system 2.2, cigarettes and nicotine gum in Japanese smokers. *Regul. Toxicol. Pharm.* **2017**, *89*, 193–199. [CrossRef]
- Picavet, P.; Haziza, C.; Lama, N.; Weitkunat, R.; Lüdicke, F. Comparison of the pharmacokinetics of nicotine following single and ad libitum use of a tobacco heating system or combustible cigarettes. *Nicotine Tob. Res.* 2016, 557–563. [CrossRef] [PubMed]
- 46. Haziza, C.; de La Bourdonnaye, G.; Merlet, S.; Benzimra, M.; Ancerewicz, J.; Donelli, A.; Baker, G.; Picavet, P.; Lüdicke, F. Assessment of the reduction in levels of exposure to harmful and potentially harmful constituents in Japanese subjects using a novel tobacco heating system compared with conventional cigarettes and smoking abstinence: A randomized controlled study in confinement. *Regul. Toxicol. Pharm.* 2016, *81*, 489–499. [CrossRef]
- 47. Haziza, C.; de La Bourdonnaye, G.; Skiada, D.; Ancerewicz, J.; Baker, G.; Picavet, P.; Lüdicke, F. Evaluation of the tobacco heating system 2.2. Part 8: 5-Day randomized reduced exposure clinical study in Poland. *Regul. Toxicol. Pharm.* **2016**, *81*, S139–S150. [CrossRef]
- 48. Lüdicke, F.; Picavet, P.; Baker, G.; Haziza, C.; Poux, V.; Lama, N.; Weitkunat, R. Effects of switching to the tobacco heating system 2.2 menthol, smoking abstinence, or continued cigarette smoking on biomarkers of exposure: A randomized, controlled, open-label, multicenter study in sequential confinement and ambulatory settings (part 1). *Nicotine Tob. Res.* 2016, *5*, 161–172. [CrossRef] [PubMed]
- 49. Lüdicke, F.; Picavet, P.; Baker, G.; Haziza, C.; Poux, V.; Lama, N.; Weitkunat, R. Effects of switching to the menthol tobacco heating system 2.2 menthol, smoking abstinence, or continued cigarette smoking on clinically relevant risk markers: A randomized, controlled, open-label, multicenter study in sequential confinement and ambulatory settings (part 2). *Nicotine Tob. Res.* **2017**, *5*, 173–182. [CrossRef]
- 50. Simonavicius, E.; McNeill, A.; Shahab, L.; Brose, L.S. Heat-not-burn tobacco products: A systematic literature review. *Tob. Control* **2018**, 1–13. [CrossRef]
- 51. Auer, R.; Concha-Lozano, N.; Jacot-Sadowski, I.; Cornuz, J.; Berthet, A. Heat-not-burn tobacco cigarettes: Smoke by any other name. *JAMA Int. Med.* **2017**, *177*, 1050–1052. [CrossRef]
- 52. Bekki, K.; Inaba, Y.; Uchiyama, S.; Kunugita, N. Comparison of chemicals in mainstream smoke in heat-not-burn tobacco and combustion cigarettes. *J. UOEH* **2017**, *39*, 201–207. [CrossRef]
- Farsalinos, K.E.; Yannovits, N.; Sarri, T.; Voudris, V.; Poulas, K. Nicotine delivery to the aerosol of a heat-not-burn tobacco product: Comparison with a tobacco cigarette and e-cigarettes. *Nicotine Tob. Res.* 2018, 20, 1004–1009. [CrossRef] [PubMed]
- Farsalinos, K.E.; Yannovits, N.; Sarri, T.; Voudris, V.; Poulas, K.; Leischow, S.J. Carbonyl emissions from a novel heated tobacco product (IQOS): Comparison with an e-cigarette and a tobacco cigarette. *Addiction* 2018, 113, 2099–2106. [CrossRef] [PubMed]
- Li, X.; Luo, Y.; Jiang, X.; Zhang, H.; Zhu, F.; Hu, S.; Hou, H.; Hu, Q.; Pang, Y. Chemical analysis and simulated pyrolysis of tobacco heating system 2.2 compared to conventional cigarettes. *Nicotine Tob. Res.* 2018, 1–8. [CrossRef] [PubMed]
- 56. Leigh, N.J.; Palumbo, M.N.; Marino, A.M.; O'Connor, R.J.; Goniewicz, M.L. Tobacco-specific nitrosamines (TSNA) in heated tobacco product IQOS. *Tob. Control* **2018**, *27*, s37–s38. [CrossRef]
- 57. Mallock, N.; Böss, L.; Burk, R.; Danziger, M.; Welsch, T.; Hahn, H.; Trieu, H.-L.; Hahn, J.; Pieper, E.; Henkler-Stephani, F.; et al. Levels of selected analytes in the emissions of "heat not burn" tobacco products that are relevant to assess human health risks. *Arch. Toxicol.* **2018**, *92*, 2145–2149. [CrossRef]
- 58. Pieper, E.; Mallock, N.; Henkler-Stephani, F.; Luch, A. Tabakerhitzer als neues product der tabakindustrie: Gesundheitliche risiken. *Bundesgesundheitsblatt Gesundh. Gesundh.* 2018, 61, 1422–1428. [CrossRef]
- 59. Leigh, N.J.; Tran, P.L.; O'Connor, R.J.; Coniewicz, M.L. Cytotoxic effects of heated tobacco products (HTP) on human bronchial epithelial cells. *Tob. Control* **2018**, *27*, s26–s29. [CrossRef]
- 60. Caponnetto, P.; Maglia, M.; Prosperini, G.; Busà, B.; Polosa, R. Carbon monoxide levels after inhalation from new generation heated tobacco products. *Respir. Res.* **2018**, *19*. [CrossRef]
- 61. Adriaens, K.; Van Gucht, D.; Declerk, P.; Baeyens, F. Effectiveness of the electronic cigarette: An eight-week Flemish study with six-month follow-up on smoking reduction, craving and experienced benefits and complaints. *Int. J. Environ. Res. Public Health* **2014**, *11*, 11220–11248. [CrossRef]
- 62. Experiment Management System (Computer software); Sona Systems, Ltd.: Tallinn, Estonia, 2018.
- 63. piCOTM Smokerlyzer[®] (Apparatus and Software); Bedftont Scientific Ltd.: Maidstone, UK, 2017.

- 64. Affect 5 (Computer Software). 2018. Available online: https://ppw.kuleuven.be/apps/clep/affect5/ (accessed on 6 November 2017).
- 65. Fagerström, K. Determinants of tobacco use and renaming the FTND to the Fagerström Test for Cigarette Dependence. *Nicotine Tob. Res.* 2011, 14, 75–78. [CrossRef]
- 66. Little, M.; Franken, I.H.A.; Muris, P. Psychometric properties of the brief Questionnaire on Smoking Urges (QSU-Brief) in a Dutch smoker population. *Neth. J. Psychol.* **2011**, *66*, 44–49.
- 67. Etter, J.-F.; Ussher, M.; Hughes, J.R. A test of proposed new tobacco withdrawal symptoms. *Addiction* **2012**, *108*, 50–59. [CrossRef] [PubMed]
- 68. Toll, B.A.; O'Malley, S.S.; McKee, S.A.; Salovey, P.; Krishnan-Sarin, S. Confirmatory factor analysis of the Minnesota Nicotine Withdrawal Scale. *Psychol. Addict. Behav.* **2007**, *21*, 216–225. [CrossRef] [PubMed]
- Cappelleri, J.C.; Bushmakin, A.G.; Baker, C.L.; Merikle, E.; Olufade, A.O.; Gilbert, D.G. Confirmatory factor analyses and reliability of the modified cigarette evaluation questionnaire. *Addict. Behav.* 2007, 32, 912–923. [CrossRef] [PubMed]
- 70. Glass, G.V.; Peckham, P.D.; Sanders, J.R. Consequences of failure to meet assumptions underlying the fixed effects analyses of variance and covariance. *Rev. Educ. Res.* **1972**, *42*, 237–288. [CrossRef]
- 71. Statistica (Version 13) (Computer Software); TIBCO Software Inc.: Palo Alto, CA, USA, 2018.
- 72. Baker, R.R. The formation of the oxides of carbon by the pyrolysis of tobacco. *Beiträge Tab.* **1975**, *8*, 16–27. [CrossRef]
- 73. Herod, A.A.; Kandiyoti, R. Pyrolysis. 2011. Available online: http://www.thermopedia.com/content/1068/ (accessed on 15 October 2018).
- 74. Maeder, S.; Peitsch, M. Comments on the Article Entitled "Heat-Not-Burn Tobacco Cigarettes: Smoke by Any Other Name" by Auer R. 2017. Available online: https://www.pmiscience.com/resources/docs/ default-source/news-documents/review_of_auer_et_al-_-jama_2017_-_pc-final.pdf?sfvrsn=afc8cb06_2 (accessed on 15 October 2018).
- 75. Farsalinos, K.E.; Spyrou, A.; Stefopoulos, C.; Tsimopoulou, K.; Kourkoveli, P.; Tsiapras, D.; Kyrzopoulos, S.; Poulas, K.; Voudris, V. Nicotine absorption from electronic cigarette use: Comparison between experienced consumers (vapers) and naïve users (smokers). *Sci. Rep.* **2015**, 5. [CrossRef]



© 2018 by the authors. Licensee MDPI, Basel, Switzerland. This article is an open access article distributed under the terms and conditions of the Creative Commons Attribution (CC BY) license (http://creativecommons.org/licenses/by/4.0/).