

GOPEN ACCESS

Citation: Nguyen NT, Chinn J, Kirby K, Hohmann SF, Amin A (2022) Outcomes of COVID-19 adults managed in an outpatient versus hospital setting. PLoS ONE 17(2): e0263813. https://doi.org/10.1371/journal.pone.0263813

Editor: Juan F. Orueta, Osakidetza Basque Health Service, SPAIN

Received: March 8, 2021

Accepted: January 27, 2022

Published: February 14, 2022

Copyright: © 2022 Nguyen et al. This is an open access article distributed under the terms of the Creative Commons Attribution License, which permits unrestricted use, distribution, and reproduction in any medium, provided the original author and source are credited.

Data Availability Statement: We are unable to share the Vizient data utilized in this report given its proprietary nature and risk of HIPAA noncompliance. In order to access our dataset, another researcher would need to log on to http://www. vizientinc.com and utilize their Clinical Data Base. The report that was run in our manuscript can be replicated by entering the same search parameters of date, diagnosis code, and age/sex restrictors. The methods section of our manuscript allows anyone with Vizient database access to replicate our findings. The authors of the present study have no special privileges in accessing these datasets. **RESEARCH ARTICLE**

Outcomes of COVID-19 adults managed in an outpatient versus hospital setting

Ninh T. Nguyen^{1*}, Justine Chinn¹, Katherine Kirby², Samuel F. Hohmann³, Alpesh Amin⁴

1 From the Department of Surgery, University of California, Irvine Medical Center, Orange, California, United States of America, 2 From the Department of Statistics, University of California, Irvine Medical Center, Orange, California, United States of America, 3 From Vizient, Centers for Advanced Analytics and Informatics and Department of Health Systems Management Rush University, Chicago, Illinois, United States of America, 4 From the Department of Medicine, University of California, Irvine Medical Center, Orange, California, United States of America

* ninhn@uci.edu

Abstract

Introduction

The coronavirus disease 2019 (COVID-19) pandemic continues to spread globally and as of February 4, 2021, there are more than 26 million confirmed cases and more than 440,000 deaths in the United States (US). A top priority of the Centers for Disease Control and Prevention (CDC) is to identify risk factors for severe COVID-19 illness. The objective of this study was to analyze the characteristics and outcomes of COVID-19 adults who were managed in an outpatient setting compared to patients who required hospitalization at US academic centers.

Methods

Using the Vizient clinical database, Discharge records of adults with a diagnosis of COVID-19 between March 1, 2020 and January 31, 2021 were reviewed. Outcome measures included demographics, characteristics, rate of hospitalization, and mortality, and data were analyzed based on inpatient versus outpatient management.

Results

Among COVID-19 adults, 1,360,078 patients were managed in an outpatient setting while 545,635 patients required hospitalization. Compared to hospitalized COVID-19 adults, COVID-19 adults who were managed in an outpatient setting were more likely to be female (56.1% vs 47.5%, p <0.001), white (57.7% vs 54.8%, p <0.001), within younger age group of 18–50 years (p<0.001) and have lower rate of comorbidities. Mortality was significantly lower in outpatient group compared to hospitalized group (0.2% vs 12.2%, respectively, p <0.01%). For outpatient group, mortality increased with increasing age group: 0.02% (52 of 295,112) for patients 18–30 years and 1.2% (1,373 of 117,866) for patients >75 years. The rate of hospitalization was lowest for age group 18–30 years at 10.6% (35,607 of 330,719) and highest for age group >75 years at 56.1% (150,381 of 268,247).

Funding: The author(s) received no specific funding for this work.

Competing interests: I have read the journal's policy and the authors of this manuscript have the following competing interests: Alpesh Amin reported serving as PI or co-I of clinical trials sponsored by NIH/NIAID, NeuroRx Pharma, Pulmotect, Blade Therpeutics, Novartis, Takeda, Humanigen, Eli Lilly, PTC Therapeutics, OctaPharma, Fulcrum Therapeutics, Alexion. He has served as speaker and/or consultant for BMS, Pfizer, BI, Portola, Sunovion, Mylan, Salix, Alexion, AstraZeneca, Novartis, Nabriva, Paratek, Bayer, Tetraphase, Achogen LaJolla, Millenium, HeartRite, Aseptiscope, Sprightly. Ninh Nguyen reported serving as a speaker for Olympus and Endogastric Solutions. This does not alter our adherence to PLOS ONE policies on sharing data and materials.

Abbreviations: CDC, Centers for Disease Control and Prevention; COVID-19, Coronavirus 2019; US, United States.

Conclusion

This analysis of US academic centers showed that 28.6% of COVID-19 adults who sought care at one of the hospitals reporting data to the Vizient clinical database required in-patient treatment. The rate of hospitalization in our study was lowest for the youngest age group of 18–30 years and highest for age group >75 years. Beside older age, other factors associated with outpatient management included female gender, white race, and having commercial insurance.

Introduction

The coronavirus disease 2019 (COVID-19) pandemic continues to spread globally and as of February 4, 2021, there are more than 26 million confirmed cases and more than 440,000 deaths in the United States (US) [1]. One of the top priorities of the Centers for Disease Control and Prevention (CDC) is to identify risk factors for severe COVID-19 illness that can lead to hospitalization [1]. Some of the current known risk factors include older adults and patients with certain underlying medical conditions [1]. In a study of 44,672 confirmed COVID-19 cases in China, Wu and colleague reported the spectrum of disease as mild/moderate in 81%, severe in 14%, and critical in 5% of cases with age being a strong predictor for complications and death [2]. The decision for hospitalization often depends on the clinical presentation, risk factors for severe disease and its progression, and the presence of COVID-19 complications such as pneumonia, respiratory failure, sepsis, or cardiac and kidney injury. The objective of this study was to analyze the characteristics and outcomes of COVID-19 adults who were managed in an outpatient setting compared to patients who required hospitalization at US academic centers.

Methods

The data for this study were obtained from the Vizient clinical database/resource manager (CDB/RM[™]) which is an administrative, clinical, and financial database of more than 650 academic centers and their affiliates. Approval for the use of the data was obtained from Vizient and from the Institutional Review Board of the University of California, Irvine as exempted status due to lack of patient-level data and absence of any patient-identifying information. Discharge records of adults 18 years or older with a diagnosis of COVID-19 who were managed in an outpatient versus hospital setting between March 1, 2020 and January 31, 2021 were reviewed. COVID-19 patients were identified using International Classification of Disease, Tenth edition code of U07.1. Outpatient management was defined as management in an outpatient setting including emergency room or 23 hours management without conversion to an inpatient hospital admission. Outcome measures included demographics, characteristics, rate of hospitalization, and mortality. Chi-Square Test of Independence and Student's T-tests were performed to determine if statistically significant associations exist between categorical variables. No post hoc analyses were performed. p-values were not adjusted for multiple comparisons. Significance was set at P<0.05. R version 4.0.3 was used for statistical analysis. Mann-Whitney test was used to compare median length of stay between outpatient and hospitalized patients.

Results

Among COVID-19 adults, 1,360,078 patients were managed in an outpatient setting while 545,635 patients required hospitalization. The rate of hospitalization for COVID-19 was 28,6%

	Hospitalized (n = 545,635)	Outpatient (n = 1,360,078)	P Values
Sex, No (%)			< 0.001
Female	259,269 (47.5)	763,133 (56.1)	
Male	286,324 (52.5)	596,660 (43.9)	
Age group, No. (%)			< 0.001
18–30	35,607 (6.5)	295,112 (21.7)	
31-50	101,753 (18.6)	464,876 (34.2)	
51-64	141,501 (25.9)	325,762 (24.0)	
65-74	116,393 (21.3)	156,462 (11.5)	
≥ 75	150,381 (27.6)	117,866 (8.7)	
Race/Ethnicity, No. (%)			< 0.001
White	299,081 (54.8)	785,383 (57.7)	
Black	121,331(22.2)	250,355 (18.4)	
Asian	18,553 (3.4)	39,988 (2.9)	
Hispanic*	107,431 (19.7)	258,132 (19.0)	
Other	106,670 (19.5)	284,352 (20.9)	
Payer, No. (%)			< 0.001
Commercial	136,182 (25.0)	716,643 (52.7)	
Medicare/Medicaid/State-assisted	386,907 (70.9)	611,203 (44.9)	
Other	22,543 (4.1)	32,232 (2.4)	
Existing comorbidities, No. (%)			
Obesity	156,645 (28.7)	34,929 (2.6)	< 0.001
Hypertension	341,525 (62.6)	154,305 (11.3)	< 0.001
Diabetes	208,711 (38.3)	115,411 (8.5)	< 0.001
Anemia	113,675 (20.8)	5,984 (0.44)	< 0.001
Chronic pulmonary disease	118,176 (21.7)	19,201 (1.4)	< 0.001
Renal failure	116,063 (21.3)	9,438 (0.69)	< 0.001
Congestive heart failure	86,764 (15.9)	18,651 (1.4)	< 0.001
Liver disease	28,682 (5.3)	8,371 (0.62)	< 0.001
Valvular disease	25,856 (4.7)	163 (0.02)	< 0.001
Peripheral vascular disease	23,039 (4.2)	1915 (0.14)	< 0.001

Table 1. Summary of characteristics of COVID-19 patients required management in an outpatient vs. hospital setting.

[†] Chi-square tests.

* Including White Hispanic, Black Hispanic, Asian Hispanic, and other Hispanic.

https://doi.org/10.1371/journal.pone.0263813.t001

(545,635 of 1,905,713). Characteristics of COVID-19 adults managed in an outpatient vs. hospital setting is depicted in Table 1. Compared to hospitalized COVID-19 adults, COVID-19 adults who were managed in an outpatient setting were more likely to be female (56.1% vs 47.5%, p <0.01), white patients (57.7% vs 54.8%, p <0.001), within younger age group of 18–50 years (p<0.01), and have lower rate of comorbidities. Of the 1,360,078 patients who sought outpatient care, 333,137 (24.5%) were seen in the Emergency Department and not admitted to inpatient care. Outcomes of COVID-19 adults managed in an outpatient vs. hospital setting are depicted in Table 2. Mortality was significantly lower in outpatient group compared to hospitalized group (0.2% vs 12.2%, respectively, p <0.01%).

%). For outpatient group, mortality increased with increasing age group: 0.02% (52 of 295,112) for patients 18–30 years and 1.2% (1,373 of 117,866) for patients >75 years.

The percentage of COVID-19 adults requiring hospitalization according to age group is depicted in Fig 1. The rate of hospitalization was lowest for age group 18–30 years at 10.6%

Outcomes	Hospitalized (n = 545,635)	Outpatient (n = 1,360,078)	P Value* <0.01	
Overall mortality, n (%)	66,507 (12.2)	2,767 (0.20)		
In-hospital mortality according to sex, n (%)				
Female	26,563 of 259,269 (10.2)	1,198 of 763,133 (0.16)	< 0.01	
Male	39,935 of 286,324 (13.9)	(13.9) 1,559 of 596,660 (0.26)		
In-hospital mortality according to age group, n (%)				
18–30	524 of 35,607 (1.5)	52 of 295,112 (0.02)	< 0.01	
31–50	4,194 of 101,753 (4.1)	263 of 464,876 (0.06)	< 0.01	
51-64	13,089 of 141,501 (9.3)	510 of 325,762 (0.16)	< 0.01	
65-74	17,723 of 116,393 (15.2)	17,723 of 116,393 (15.2) 569 of 156,462 (0.36)		
\geq 75	30,977 of 150,381(20.6)	30,977 of 150,381(20.6) 1,373 of 117,866 (1.2)		
Median length of hospital stay (days)	5 days, IQR 3–10 day	1 day, IQR 1–1 day	< 0.0001	

Table 2. Outcomes for COVID-19	patients required	management in a	n outpatient vs	hospital setting.

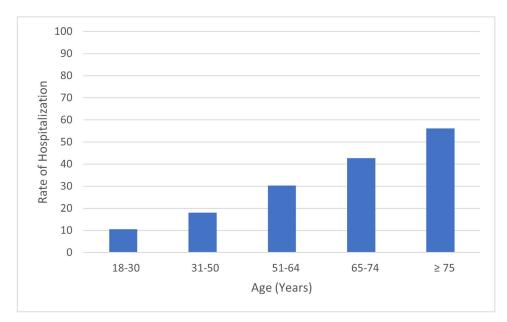
* Chi-squared or Student's t-tests with unequal variance.

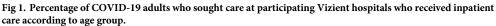
https://doi.org/10.1371/journal.pone.0263813.t002

(35,607 of 330,719) and highest for age group >75 years at 56.1% (150,381 of 268,247). The median length of stay for inpatient care was 5 days (IQR 3–10 days) and for outpatient care was 1 day (IQR 1–1 day). The percentage of COVID-19 adults requiring hospitalization according to the month of the pandemic is depicted in Fig 2.

Discussion

This analysis of US academic centers showed that 28.6% of patients who sought medical care at one of the hospitals within our database were hospitalized. The reported rate of hospitalization for COVID-19 has been variable ranging between 14.0–39.7% [2–5]. The rate of hospitalization in our study was lowest for the youngest age group of 18–30 years and highest for age





https://doi.org/10.1371/journal.pone.0263813.g001

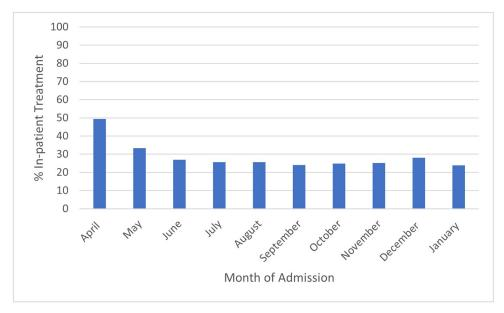


Fig 2. Percentage of COVID-19 adults who sought care at participating Vizient hospitals who received inpatient care according to month of the pandemic from April 2020 through January 2021.

https://doi.org/10.1371/journal.pone.0263813.g002

group \geq 75 years. Beside older age, other factors associated with outpatient management included female gender, white race, and having commercial insurance. Our finding is in concordance with studies showing that hospitalized COVID-19 patients are commonly older, male, and of black race [5, 6]. As expected, the mortality in our study was much higher for hospitalized patients compared to patients managed in an outpatient setting. As described in Fig 2, the percentage of adults with COVID-19 required hospitalization was much higher at the start of the pandemic. We hypothesize that this is likely due to improvements in outpatient treatment of COVID-19. At the start of the pandemic, proven treatments such as steroids and anticoagulation were not widely utilized or proven effective Additionally, treatments such as remdesivir can now be administered in an outpatient infusion center, decreasing the number of people requiring inpatient care [7]. Similarly, more hospitals have engaged the use of selfmonitoring at home with pulse oximetry and telehealth rather than inpatient observation. There are several limitations to this retrospective study including misclassification and accuracy of coding and missing data. Input of preexisting comorbidities in the outpatient setting is not as complete as that of the inpatient setting. There could be patients managed in the outpatient setting that also required hospitalization and their data would be present in both groups. Despite these limitations, this study provides data on the high association between increasing age with increasing need for hospitalization and the reduction in the rate of hospitalization as pandemic progressed.

Acknowledgments

Data was provided by Vizient Inc. No funding was received for this study.

Author Contributions

Conceptualization: Ninh T. Nguyen, Alpesh Amin.

Data curation: Ninh T. Nguyen, Justine Chinn.

Formal analysis: Ninh T. Nguyen, Justine Chinn, Katherine Kirby.

Investigation: Ninh T. Nguyen, Justine Chinn, Samuel F. Hohmann.

Methodology: Ninh T. Nguyen.

Project administration: Ninh T. Nguyen, Justine Chinn.

Resources: Ninh T. Nguyen, Samuel F. Hohmann.

Software: Samuel F. Hohmann.

Supervision: Ninh T. Nguyen, Samuel F. Hohmann, Alpesh Amin.

Validation: Katherine Kirby, Samuel F. Hohmann.

Visualization: Ninh T. Nguyen, Justine Chinn.

Writing - original draft: Ninh T. Nguyen, Justine Chinn.

Writing – review & editing: Ninh T. Nguyen, Justine Chinn, Katherine Kirby, Samuel F. Hohmann, Alpesh Amin.

References

- 1. Centers for Disease Control and Prevention Coronavirus Disease 2019 (COVID-19). Accessed January 25, 2021. https://covid.cdc.gov/covid-data-tracker/#cases_casesper100klast7days.
- Wu Z, McGoogan JM. Characteristics of and Important Lessons From the Coronavirus Disease 2019 (COVID-19) Outbreak in China: Summary of a Report of 72314 Cases From the Chinese Center for Disease Control and Prevention. *JAMA*. 2020 Feb 24; 323(13):1239–42. <u>https://doi.org/10.1001/jama</u>. 2020.2648 PMID: 32091533
- Stokes EK, Zambrano LD, Anderson KN, et al. Coronavirus Disease 2019 Case Surveillance—United States, January 22–May 30, 2020. MMWR. 2020 Jun 19; 69:759–765. https://doi.org/10.15585/mmwr. mm6924e2 PMID: 32555134
- Killerby ME, Link-Gelles R, Haight SC, et al. Characteristics Associated with Hospitalization Among Patients with COVID-19—Metropolitan Atlanta, Georgia, March–April 2020. MMWR. 2020 Jun 26; 69:790–794. https://doi.org/10.15585/mmwr.mm6925e1 PMID: 32584797
- Price-Haywood EG, Burton J, Fort D, Seoane L. Hospitalization and Mortality among Black Patients and White Patients with Covid-19. N Engl J Med. 2020 Jun 25; 382(26):2534–2543. <u>https://doi.org/10. 1056/NEJMsa2011686</u> Epub 2020 May 27. PMID: 32459916.
- Yehia BR, Winegar A, Fogel R, Fakih M, Ottenbacher A, Jesser C, et al. Association of Race With Mortality Among Patients Hospitalized With Coronavirus Disease 2019 (COVID-19) at 92 US Hospitals. JAMA Netw Open. 2020 Aug 3; 3(8):e2018039. https://doi.org/10.1001/jamanetworkopen.2020.18039 PMID: 32809033.
- COVID-19 Treatment Guidelines Panel. Coronavirus Disease 2019 (COVID-19) Treatment Guidelines. National Institutes of Health. <u>https://www.covid19treatmentguidelines.nih.gov/</u>. Accessed June 19, 2021.