

OPEN ACCESS

EDITED BY Hui Zhang.

South China Agricultural University, China

REVIEWED BY

Renhong Wan, Tianjin University of Traditional Chinese Medicine, China

Changchun University of Chinese Medicine, China

*CORRESPONDENCE

Jinhong Guo gjh1008611@126.com Chuanbiao Wen wcb106981630@126.com Biao Huang 863653778@qq.com

[†]These authors have contributed equally to this work and share first authorship

SPECIALTY SECTION

This article was submitted to Microorganisms in Vertebrate Digestive Systems, a section of the journal Frontiers in Microbiology

RECEIVED 26 July 2022 ACCEPTED 19 August 2022 PUBLISHED 07 September 2022

CITATION

Zhang L, Xiong S, Jin F, Zhou F, Zhou H, Guo J, Wen C and Huang B (2022) Global trends in intestinal flora and ulcerative colitis research during the past 10 years: A bibliometric analysis. *Front. Microbiol.* 13:1003905. doi: 10.3389/fmicb.2022.1003905

COPYRIGHT

© 2022 Zhang, Xiong, Jin, Zhou, Zhou, Guo, Wen and Huang. This is an openaccess article distributed under the terms of the Creative Commons Attribution License (CC BY). The use, distribution or reproduction in other forums is permitted, provided the original author(s) and the copyright owner(s) are credited and that the original publication in this journal is cited, in accordance with accepted academic practice. No use, distribution or reproduction is permitted which does not comply with these terms.

Global trends in intestinal flora and ulcerative colitis research during the past 10 years: A bibliometric analysis

Lu Zhang^{1†}, Shuai Xiong^{1†}, Fengchen Jin^{1†}, Fan Zhou^{2†}, Hongjun Zhou¹, Jinhong Guo^{1*}, Chuanbiao Wen^{1*} and Biao Huang^{3*}

¹Chengdu University of Traditional Chinese Medicine, Chengdu, China, ²North Sichuan Medical College, Nanchong, China, ³Affiliated Hospital of Jiangxi University of Traditional Chinese Medicine, Nanchang, China

Background and aim: Ulcerative colitis is a chronic inflammatory bowel disease, and intestinal flora plays an important role in ulcerative colitis. In this study, we conducted a bibliometric analysis of publications in the field of intestinal flora and ulcerative colitis research in the past 10 years to summarize the current status of the field and analyze the trends in the field.

Methods: On July 15, 2022, we chose the Web of Science Core Collection database as the study's data source. CiteSpace.5.8.R3 and VOSviewer 1.6.17 were used to examine publications of research on intestinal flora and ulcerative colitis that were published between 2012 and 2021. We looked through the papers for journals, organizations, nations and regions, authors, and key terms.

Results: This analysis covered a total of 2,763 papers on studies into intestinal flora and ulcerative colitis. There were 13,913 authors, 93 nations, 3,069 organizations, and 759 journals in all of the articles. In the USA, 767 publications were the most. The university with the most publications was Harvard Medical School. The author with the most articles was Antonio Gasbarrini.

Conclusion: This study summarizes the global research trends in intestinal flora and ulcerative colitis. Publications in this field have increased year by year in the last decade and the field of research on intestinal flora and ulcerative colitis has good prospects for growth.

KEYWORDS

intestinal flora, ulcerative colitis, trends, CiteSpace, VOSviewer

Introduction

Ulcerative colitis is a chronic inflammatory bowel disease, the pathogenesis of which is still unclear (Sonnenberg and Siegmund, 2016). The typical trait of ulcerative colitis is diffuse mucosal inflammation confined to the colonic region (Fell et al., 2016). Ulcerative colitis presents with bloody diarrhea, abdominal pain, fecal incontinence and fatigue (Segal

et al., 2021). The incidence and prevalence of ulcerative colitis is highest in North America and Northern Europe. The incidence of ulcerative colitis is bimodal in character, with the first peak between the ages of 15–30 years and the second peak between the ages of 50–70 years (Burisch and Munkholm, 2015). Treatment of ulcerative colitis includes corticosteroids (Rhen and Cidlowski, 2005), aminosalicylates (Habens et al., 2005) and immunosuppressive agents (van Dieren et al., 2006). The etiology of ulcerative colitis involves interactions between the environment, the immune system, the gut microbiota, and genetic susceptibility to disease (Kobayashi et al., 2020). Imbalance of the intestinal flora can lead to intestinal inflammation. Recent studies have highlighted the role of intestinal flora in ulcerative colitis (Khan et al., 2019). Regulation of intestinal flora can treat ulcerative colitis (Damaskos and Kolios, 2008).

In bibliometrics, publications in a certain topic are quantitatively analyzed using statistical techniques (Ellegaard and Wallin, 2015). In 1969, American academics developed bibliometric analysis (Ma C. 2021). Researchers may easily understand the trends in their field of study with the aid of bibliometrics (Ma D. 2021). It evaluates a field's state in terms of nations or regions, writers, institutions, etc. Numerous domains, such as cancer (Wang et al., 2021), pain (Luo et al., 2021), and infectious illnesses (Yang et al., 2020), have used bibliometrics. However, there has not been any bibliometric analysis done in the study on intestinal flora and ulcerative colitis. A bibliometric analysis of studies on intestinal flora and ulcerative colitis is necessary. We conducted a bibliometric analysis of publications on intestinal flora and ulcerative colitis from 2012 to 2021 with the intention of understanding the research trends in the area of intestinal flora and ulcerative colitis research during the last 10 years. We will summarize the current state of the field and analyze the trends in the field.

Materials and methods

Data collection and retrieval strategies

We obtained information from Clarivate Analytics' Web of Science Core Collection (WoSCC) database. We were able to accurately analyze the papers since the WoSCC offers more information than other databases (Ma et al., 2022). The Social Sciences Citation Index (SSCI), Arts and Humanities Citation Index (A&HCI), Conference Proceedings Citation Index—Social Sciences and Humanities (CPCI-SSH), and Emerging Science Citation Index were among the versions of WoSCC that we searched (ESCI). Topic = ("gastrointestinal microbiome*" or "gut microbiome*" or "gut microflora" or "gut microbiota" or "gastrointestinal flora" or "gastrointestinal microbial communit* "or "gastrointestinal microflora" or "gastric microbiome*" or "intestinal microbiome*" or "intestinal flora" "gastrointestinal microbial communit* "OR "gastrointestinal flora" OR "gastrointestinal microbiota*") AND Topic = ("ulcerative colitis" or "ulcerative colitis" or "ulcerous colitis "or "ulcerative colonitis" or "colitis ulcerosa" or "idiopathic proctocolitis" or "colitis gravis").

The article must be published between 2012-01-01 and 2021-12-31. The article can only be read in English. Only Article and Review articles could be found, and two researchers independently conducted the search. To lessen the bias brought on by automated database updates, the search was finished on July 15, 2022. Figure 1 depicts the literature screening procedure.

Data analysis

To analyze the data from the literature, we utilized VOSviewer 1.6.17 and CiteSpace 5.8.R3. The literature's authors, organizations, keywords, and journals were examined. CiteSpace's specifications were configured, including the number of years in each slice (slice length = 1) and time slices from January 2012 to December 2021. The phrase "top 50 levels" is used as the threshold for the most commonly mentioned or cited in the relevant time slice, and all choices in the terminology source are verified. One node type is then chosen at a time based on particular criteria.

Results

Analysis of publication trends

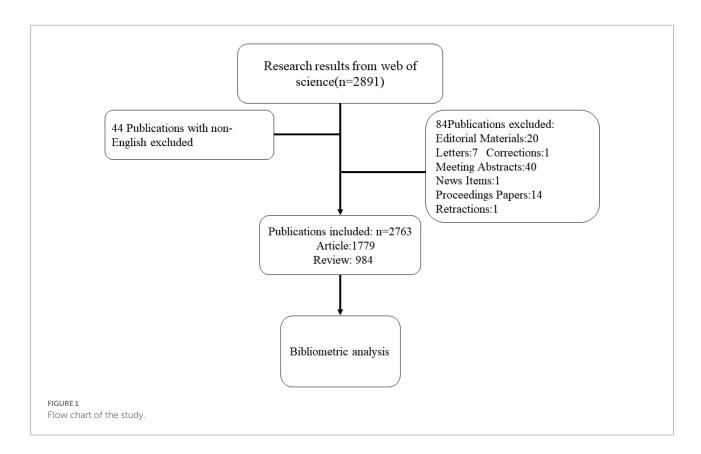
Finally, we incorporated 2,763 papers, comprising 1779 articles and 984 reviews, on research into intestinal flora and ulcerative colitis. Figure 2 depicts a general upward trend in the number of publications on research into intestinal flora and ulcerative colitis from the years 2012 to 2021. Between 2016 and 2018, there were 200 and 300 yearly publications. The number of yearly publications grew from 366 to 570 between 2019 and 2021.

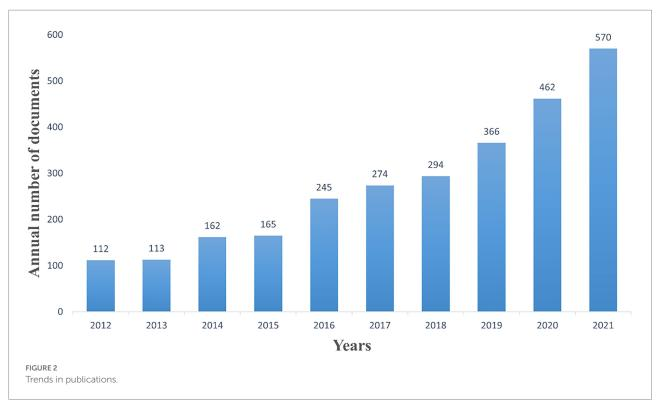
Analysis of the contribution of major countries

Between 2012 and 2021, 93 nations will participate in research on gut flora and ulcerative colitis. Table 1 lists the top 10 nations in the previous 10 years for research on intestinal flora and ulcerative colitis publications. The two biggest contributions were the United States and China. China came in second with 621 publications, trailing the United States with 767. Three nations made up the Asian region: China, Australia, and Japan. Italy, the United Kingdom, Germany, France, and Netherlands are among the five countries in Europe. The United States and Canada are located in the Americas. The strength of the cooperation may be shown by centrality. The United Kingdom, Canada, and Netherlands have the highest centrality of 0.15 out of the top 10 nations.

Analysis of major institutions

A total of 3,069 institutions were involved in studies related to intestinal flora and ulcerative neo-colitis from 2012 to 2021. The





10 institutions with the highest number of publications are counted in Table 2. Those with > 30 publications were Harvard Medical School (n=47), Massachusetts Hospital (n=43), Harvard

University (Walker et al., 2011), Nanjing Medical University (Kedia et al., 2021), University of Toronto (Cammarota et al., 2015), University of Alberta (n=31) and Icahn School of Medicine

at Mount Sinai (n=31). Figure 3 shows the network of collaborative relationships among the major publishing institutions in this field. Larger centrality indicates stronger

TABLE 1 The ten countries with the most publications.

| Ranking | Countries | Centrality | Year | Publications |
|---------|---------------|------------|------|--------------|
| 1 | United States | 0.06 | 2012 | 767 |
| 2 | China | 0.00 | 2012 | 621 |
| 3 | Italy | 0.12 | 2012 | 197 |
| 4 | England | 0.15 | 2012 | 184 |
| 5 | Canada | 0.15 | 2012 | 180 |
| 6 | Germany | 0.00 | 2012 | 148 |
| 7 | Australia | 0.00 | 2012 | 129 |
| 8 | Japan | 0.06 | 2012 | 119 |
| 9 | France | 0.03 | 2012 | 109 |
| 10 | Netherlands | 0.15 | 2012 | 87 |
| | | | | |

TABLE 2 Top ten institutions with the most publications.

collaborative relationships at that institution. Icahn School of Medicine at Mount Sinai has the largest centrality of 0.24, followed by Massachusetts State Hospital at 0.16.

Analysis of the main authors

Between 2012 and 2021, research on intestinal flora and ulcerative colitis had 13,913 authors in total. Table 3 includes a list of the top ten writers based on publications. Four of them, including Antonio Gasbarrini (Sokol et al., 2009), Ramnik J. Xavier (Marchesi et al., 2016), Ashwin N. Ananthakrishnan (Ma et al., 2022), and Harry Sokol (Ma et al., 2022), have published more than 15 publications. Figure 4 depicts the network of relationships that the leading authors in this subject have with one another. Collaboration exists between Jeanfrederic Colombel and Thomas J Borody. Benjamin H Mullish and Ailsa L Hart are

| Ranking | Institution | Centrality | Year | Publications |
|---------|---|------------|------|--------------|
| 1 | Harvard Medical School | 0.00 | 2016 | 47 |
| 2 | Massachusetts General Hospital | 0.16 | 2012 | 43 |
| 3 | Harvard University | 0.04 | 2012 | 36 |
| 4 | Nanjing Medical University | 0.03 | 2016 | 35 |
| 5 | University of Toronto | 0.09 | 2012 | 32 |
| 6 | University of Alberta | 0.04 | 2012 | 31 |
| 7 | Icahn School of Medicine at Mount Sinai | 0.24 | 2014 | 31 |
| 8 | Sun Yat-sen University | 0.01 | 2015 | 28 |
| 9 | Università Cattolica del Sacro Cuore | 0.03 | 2014 | 26 |
| 10 | Zhejiang University | 0.01 | 2012 | 26 |

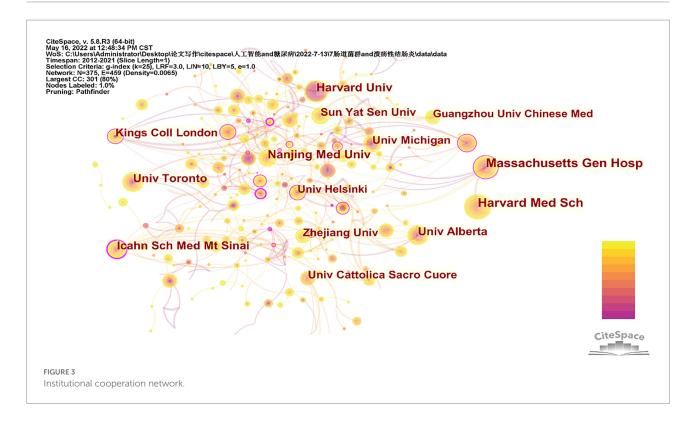



TABLE 3 The ten authors with the highest number of articles.

| Ranking | Author | Centrality | Year | Publications |
|---------|--------------------------|------------|------|--------------|
| 1 | Antonio Gasbarrini | 0.02 | 2014 | 29 |
| 2 | Ramnik J Xavier | 0.05 | 2012 | 21 |
| 3 | Ashwin N Ananthakrishnan | 0.03 | 2013 | 17 |
| 4 | Harry Sokol | 0.04 | 2012 | 17 |
| 5 | Giovanni Cammarota | 0.03 | 2014 | 15 |
| 5 | Gerhard Rogler | 0.00 | 2014 | 14 |
| 7 | Jeanfrederic Colombel | 0.00 | 2017 | 13 |
| 8 | Eugene B Chang | 0.00 | 2013 | 12 |
| 9 | Wei Chen | 0.00 | 2019 | 12 |
| 10 | Gianluca Ianiro | 0.00 | 2014 | 11 |



working together. Hao Zhang, Wei Chen, and Jianxin Zhao work together on projects.

Keyword analysis

The 7,808 keywords were found in the 2,763 papers on intestinal flora and ulcerative colitis research during the last 10 years. The top 20 terms in this field by frequency are listed in Table 4. There are four of them that have frequencies >300, including the terms "ulcerative colitis," "crohn's disease," "inflammatory bowel illness," and "gut microbiota." Figure 5 shows the co-occurrence network of keywords with frequencies over 100 in studies related to gut microbiota and ulcerative colitis. The 25 terms in the field with the greatest epidemic intensity are

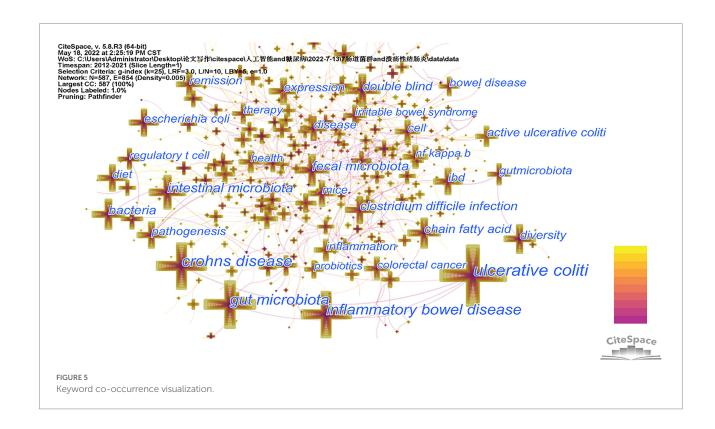
listed in Figure 6. Active ulcerative colitis, insulin sensitivity, and anxiety are a few of the epidemic keywords that started to surface after 2018. Figure 7 shows the relationship between keyword clustering and time. The top ten keyword clusters in the field of intestinal flora and ulcerative colitis research are "#0 th17," "#1 risk," "#2 diarrhea," "#3 probiotics," "#4 colitis," "#5 expression," "#6 host," "#7 ibd," "#8 remission" and "#9 sulfate-reducing bacteria."

Analysis of high yielding journals

Figure 8 lists the journals with less than 20 publications out of the total 2,763 papers on intestinal flora and ulcerative colitis research that were published in 759 journals worldwide between

TABLE 4 The 20 keywords with the highest frequency.

| Ranking | Keywords | Centrality | Year | Count |
|---------|---------------------------------|------------|------|-------|
| 1 | ulcerative colitis | 0.02 | 2012 | 1,471 |
| 2 | crohn's disease | 0.00 | 2012 | 781 |
| 3 | inflammatory bowel disease | 0.00 | 2012 | 764 |
| 4 | gut microbiota | 0.00 | 2012 | 754 |
| 5 | intestinal microbiota | 0.03 | 2012 | 334 |
| 6 | fecal microbiota | 0.00 | 2012 | 265 |
| 7 | bacteria | 0.00 | 2012 | 218 |
| 8 | chain fatty acid | 0.04 | 2012 | 206 |
| 9 | clostridium difficile infection | 0.07 | 2012 | 188 |
| 10 | double blind | 0.01 | 2012 | 186 |
| 11 | active ulcerative colitis | 0.00 | 2015 | 179 |
| 12 | ibd | 0.03 | 2012 | 173 |
| 13 | diversity | 0.02 | 2012 | 164 |
| 14 | expression | 0.05 | 2012 | 160 |
| 15 | Escherichia coli | 0.00 | 2012 | 156 |
| 16 | pathogenesis | 0.03 | 2012 | 148 |
| 17 | remission | 0.05 | 2012 | 147 |
| 18 | inflammation | 0.05 | 2012 | 147 |
| 19 | disease | 0.21 | 2012 | 142 |
| 20 | mice | 0.06 | 2012 | 131 |



2012 and 2021. Table 5 lists the ten journals that have published the most papers in this topic. Inflammatory Bowel Diseases (n=123), World Journal of Gastroenterology (n=69), Plos One (n=68), Nutrients (n=67), and Frontiers in Immunology (n=58)

were five journals with less than 50 articles. Inflammatory Bowel Diseases (n=4,648), World Journal of Gastroenterology (n=3,498), and Plos One (n=3,453) were three journals with less than 3,000 citations each.

Top 25 Keywords with the Strongest Citation Bursts

| Keywords | Year | Strength Begin | End | 2012 - 2021 |
|------------------------------|------|------------------|------|-------------|
| bacteriotherapy | 2012 | 9.66 2012 | 2016 | |
| mucosa associated microbiota | 2012 | 7.57 2012 | | |
| flora | 2012 | 6.4 2012 | 2014 | |
| susceptibility | 2012 | 6.15 2012 | | |
| toll like receptor | 2012 | 5.94 2012 | 2015 | |
| genome wide association | 2012 | 5.25 2012 | 2015 | |
| diversity | 2012 | 5.11 2012 | | |
| cigarette smoking | 2012 | 4.85 2012 | 2016 | |
| early life | 2012 | 4.75 2012 | | |
| microflora | 2012 | 4.46 2012 | 2014 | |
| human gut microbiota | 2012 | 4.46 2012 | 2015 | |
| lactobacillus gg | 2012 | 6 2013 | | |
| diarrhea | 2012 | 5.11 2013 | 2015 | |
| 16s ribosomal rna | 2012 | | | |
| placebo controlled trial | 2012 | 11.17 2014 | 2016 | |
| dendritic cell | 2012 | 4.72 2014 | 2015 | |
| hydrogen sulfide | 2012 | 4.69 2014 | 2017 | |
| germinated barley foodstuff | 2012 | 4.61 2014 | 2017 | |
| randomized controlled trial | 2012 | 7.34 2015 | | |
| pediatric crohns disease | 2012 | 5.77 2015 | 2018 | |
| randomizedcontrolled trial | 2012 | 5.77 2015 | | |
| immune system | 2012 | 4.92 2015 | 2017 | |
| active ulcerative coliti | 2012 | 13.1 2018 | 2019 | |
| insulin sensitivity | 2012 | 5.95 2019 | | |
| anxiety | 2012 | 4.31 2019 | 2021 | |
| - | | | | |

FIGURE 6

Keyword burst chart.

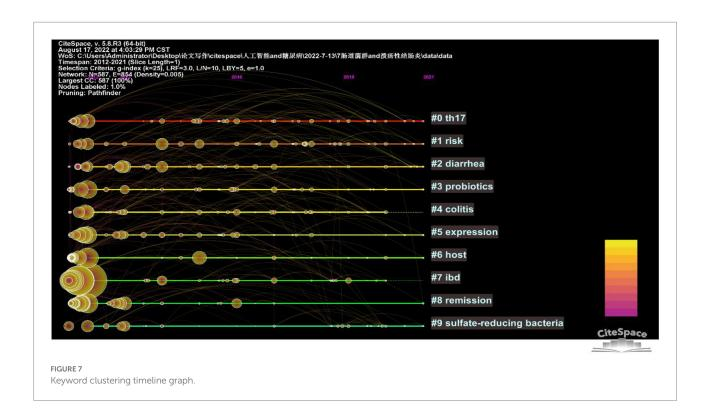
Analysis of highly-cited papers

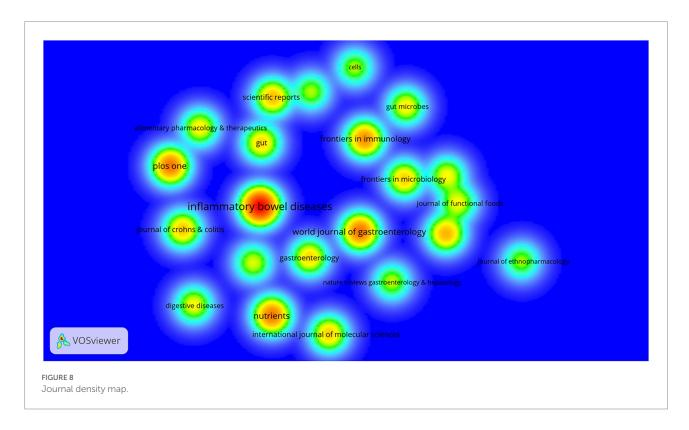
From 2012 to 2021, there were 2,763 articles on the topic of gut microbiota and ulcerative colitis. Of those, 23 studies had more than 500 citations. Table 6 displays the top ten articles in this field with the most citations. Four of them have citations in more than 1,000 publications. Include the article "The function of shortchain fatty acids in the interaction between food, gut microbiota, and host energy metabolism," by den Besten et al. (2013), which has 2070 citations in the Journal of Lipid Research. Clemente et al. (2012) article "The influence of the gut microbiota on human health: an integrated picture" from the journal Cell was mentioned in 1961. The article "Dysfunction of the intestinal microbiota in inflammatory bowel disease and therapy" by Morgan et al. (2012) had 1,576 citations. With 1,132 citations, Marchesi et al. (2016) published "The gut microbiota and host health: a new clinical frontier" in the Gut Journal.

Discussion

It is crucial to research gut flora and ulcerative colitis. The bibliometric analysis of works in this topic has never been done before. We considered a total of 2,763 papers from 2012 to 2021 that dealt with studies on intestinal flora and ulcerative colitis. We discovered that there are more research being conducted in this area each year. In 2019, there were more publications than 300. One of the reasons of ulcerative colitis, according to theory, is dysbiosis of the gut flora (Venegas et al., 2019). The rise in publications indicates that this field of study is currently one of the most popular research hot topics.

From 2011 to 2021, the United States and China made the most progress in the field of research on intestinal flora and ulcerative colitis. 767 publications total, with 621 coming from China, were the most. Researchers from the United States examined the reduced variety and richness of gut flora in children with ulcerative colitis (Michail et al., 2012). In children with ulcerative colitis, the gut microbiome's composition and temporal alterations are linked to the disease process (Schirmer et al., 2018). Ursolic acid has been investigated by Chinese researchers to control the intestinal microbiota and inflammatory cell infiltration to avoid ulcerative colitis (Sheng et al., 2021). In ulcerative colitis patients, there was a reduction in beneficial bacteria and an increase in dangerous bacteria (He et al., 2021). In Xinjiang Uyghur, China, ulcerative colitis patients have lower levels of Clostridium, Bifidobacterium, Fusarium, and Proteus than





healthy people (Yao et al., 2016). Harvard Medical School was the organization with the most amount of research papers on intestinal flora and ulcerative colitis published in this area47. The United States created the esteemed medical institution known as

Harvard Medical School. DNA sequencing was used by researchers at Harvard Medical School to examine the gut flora in ulcerative colitis (Morgan et al., 2012). Changes in the gut flora can forecast how ulcerative colitis will develop (Ananthakrishnan

TABLE 5 Ten top journals.

| Ranking | Journal | Citations | Publications |
|---------|---|-----------|--------------|
| 1 | Inflammatory Bowel Diseases | 4,648 | 123 |
| 2 | World Journal of Gastroenterology | 3,498 | 69 |
| 3 | Plos one | 3,453 | 68 |
| 4 | Nutrients | 2,029 | 67 |
| 5 | Frontiers in Immunology | 2,809 | 58 |
| 6 | Food and Function | 514 | 46 |
| 7 | Scientific Reports | 1,238 | 44 |
| 8 | Journal of Crohn's and Colitis | 1,557 | 41 |
| 9 | Frontiers in Microbiology | 1,721 | 39 |
| 10 | International Journal of Molecular Sciences | 612 | 39 |

TABLE 6 Ten highly cited articles.

| Rank | Title | Journals | First author | Year | Citations |
|------|--|---------------------------------|-----------------|------|-----------|
| 1 | The role of short-chain fatty acids in the interplay | Journal of Lipid Research | Den Besten | 2013 | 2,070 |
| | between diet, gut microbiota, and host energy | | | | |
| | metabolism | | | | |
| 2 | The impact of the gut microbiota on human health: | Cell | Clemente | 2012 | 1,961 |
| | an integrative view | | | | |
| 3 | Dysfunction of the intestinal microbiome in | Genome Biology | Morgan | 2012 | 1,576 |
| | inflammatory bowel disease and treatment | | | | |
| 4 | The gut microbiota and host health: a new clinical | Gut | Marchesi | 2016 | 1,132 |
| | frontier | | | | |
| 5 | The microbiome in inflammatory bowel disease: | Gastroenterology | Kostic | 2014 | 971 |
| | current status and the future ahead | | | | |
| 6 | The microbial metabolite butyrate regulates | Proceedings of the National | Chang | 2014 | 939 |
| | intestinal macrophage function via histone | Academy of Sciences of the | | | |
| | deacetylase inhibition | United States of America | | | |
| 7 | Short Chain Fatty Acids (SCFAs)-mediated gut | Frontiers in Immunology | Parada Venegas | 2019 | 833 |
| | epithelial and immune regulation and its relevance | | | | |
| | for inflammatory bowel diseases | | | | |
| 8 | Crohn's disease | Lancet | Torres | 2017 | 810 |
| 9 | Epidemiology and risk factors for IBD | Nature Reviews Gastroenterology | Ananthakrishnan | 2015 | 760 |
| | | and Hepatology | | | |
| 10 | Multi-omics of the gut microbial ecosystem in | Nature | Lloyd-price | 2019 | 733 |
| | inflammatory bowel diseases | | | | |
| | | | | | |

et al., 2017). With 123 articles, Inflammatory Bowel Diseases is the journal with the most publications in this area. Prausnitzii in Colitis Microbiota" (Sokol et al., 2009) and "Phylogenetic Analysis of Dysbiosis in Ulcerative Colitis During Remission" (Rajilic-Stojanovic et al., 2013). ANTONIO GASBARRINI, who has published the most articles on intestinal flora and ulcerative colitis, has investigated the beneficial effects of antibiotics in regulating intestinal flora (Ianiro et al., 2016). In the treatment of ulcerative colitis, ciprofloxacin is crucial (Cammarota et al., 2015).

The high frequency keywords in this field are "chain fatty acid" and "clostridium difficile infection." Intestinal flora and ulcerative colitis research both benefit from an understanding of chain fatty acids (Binder, 2010). According to research by laserna-Mendieta

et al., a decline in chain fatty acids may be related to the onset of ulcerative colitis (Laserna-Mendieta et al., 2018). Anaerobic gut microbes fermenting generate chain fatty acids. Interestingly, ulcerative colitis has a diversified gut flora (Kedia et al., 2021). In acute ulcerative colitis, the gut flora is extremely unstable. In contrast to individuals with inflammatory bowel disease, the makeup of the intestinal flora fluctuates over time in normal persons. The microbial makeup of intestinal mucosa and feces differs significantly (Walker et al., 2011). Patients with ulcerative colitis are susceptible to clostridium difficile infection (Ananthakrishnan et al., 2013). Clostridium difficile infection is a gastrointestinal disease caused by Clostridium difficile, a Gram-positive, bacteriophage and toxin-producing anaerobic bacillus (Almeida et al., 2016). Escherichia coli

may induce ulcerative colitis in immunosuppressed hosts or when the natural gastrointestinal barrier is impaired (Darfeuille-Michaud and Colombel, 2008). The growth of research has enhanced the study of gut flora and ulcerative colitis.

Our one bibliometric analysis of the field of intestinal flora and ulcerative colitis, like other bibliometric studies, has some limitations. Our data were derived from the Web of Science Core Collection database, and automatic updates of the database can affect differences in data volume. In general, the trends in the field will not change much.

Conclusion

For this study, we used CiteSpace.5.8.R3 and VOSviewer1.6.17 to evaluate the previous 10 years' worth of papers on intestinal flora and ulcerative colitis. 93 nations, 3,069 organizations, 13,913 authors, and 759 journals were represented in all articles. In the United States, there may be a maximum of 767 publications. With the most articles, Harvard Medical School tops the list of institutions. With the most articles, Antonio Gasbarrini is the author. The last 10 years have seen a rise in publications in this area, and the future of research on intestinal flora and ulcerative colitis is promising.

Data availability statement

The original contributions presented in the study are included in the article/Supplementary material, further inquiries can be directed to the corresponding authors.

Author contributions

SX and LZ wrote the manuscript and it was then revised by CW and BH. Additionally, FJ and HZ conducted a literature review and data analysis. All authors contributed to the article and approved the submitted version.

References

Almeida, R., Gerbaba, T., and Petrof, E. O. (2016). Recurrent Clostridium difficile infection and the microbiome. *J. Gastroenterol.* 51, 1–10. doi: 10.1007/s00535-015-1099-3

Ananthakrishnan, A. N., Luo, C. W., Yajnik, V., Khalili, H., Garber, J. J., Stevens, B. W., et al. (2017). Gut microbiome function predicts response to anti-integrin biologic therapy in inflammatory bowel diseases. *Cell Host Microbe* 21, 603–610.e3. doi: 10.1016/j.chom.2017.04.010

Ananthakrishnan, A. N., Oxford, E. C., Nguyen, D. D., Sauk, J., Yajnik, V., and Xavier, R. J. (2013). Genetic risk factors for Clostridium difficile infection in ulcerative colitis. *Aliment. Pharmacol. Ther.* 38, 522–530. doi: 10.1111/apt.12425

Binder, H. J. (2010). Role of colonic short-chain fatty acid transport in diarrhea. Annu. Rev. Physiol. 72, 297–313. doi: 10.1146/annurev-physiol-021909-135817

Burisch, J., and Munkholm, P. (2015). The epidemiology of inflammatory bowel disease. *Scand. J. Gastroenterol.* 50, 942–951. doi: 10.3109/00365521.2015. 1014407

Funding

This work was supported by the National Natural Science Foundation of China (82174236), Jiangxi Provincial Natural Science Foundation Youth Fund (20202BAL216065), Jiangxi Provincial Education Department Science Program (GJJ201259), and Jiangxi Provincial Science and Technology Department (20212BAG70037).

Acknowledgments

We appreciate the data's availability *via* the Web of Science Core Ensemble Data as well as the cooperation of all authors.

Conflict of interest

The authors declare that the research was conducted in the absence of any commercial or financial relationships that could be construed as a potential conflict of interest.

Publisher's note

All claims expressed in this article are solely those of the authors and do not necessarily represent those of their affiliated organizations, or those of the publisher, the editors and the reviewers. Any product that may be evaluated in this article, or claim that may be made by its manufacturer, is not guaranteed or endorsed by the publisher.

Supplementary material

The Supplementary material for this article can be found online at: https://www.frontiersin.org/articles/10.3389/fmicb.2022.1003905/full#supplementary-material

Cammarota, G., Ianiro, G., Cianci, R., Sibbo, S., Gasbarrini, A., and Curro, D. (2015). The involvement of gut microbiota in inflammatory bowel disease pathogenesis: potential for therapy. *Pharmacol. Ther.* 149, 191–212. doi: 10.1016/j.pharmthera.2014.12.006

Clemente, J. C., Ursell, L. K., Parfrey, L. W., and Knight, R. (2012). The impact of the gut microbiota on human health: An integrative view. *Cell* 148, 1258–1270. doi: 10.1016/j.cell.2012.01.035

Damaskos, D., and Kolios, G. (2008). Probiotics and prebiotics in inflammatory bowel disease: microflora 'on the scope'. *Br. J. Clin. Pharmacol.* 65, 453–467. doi: 10.1111/j.1365-2125.2008.03096.x

Darfeuille-Michaud, A., and Colombel, J. F. (2008). Pathogenic Escherichia coli in inflammatory bowel diseases. *J. Crohns Colitis* 2, 255–262. doi: 10.1016/j. crohns.2008.02.003

den Besten, G., van Eunen, K., Groen, A. K., Venema, K., Reijngoud, D. J., and Bakker, B. M. (2013). The role of short-chain fatty acids in the interplay between diet, gut microbiota, and host energy metabolism. *J. Lipid Res.* 54, 2325–2340. doi: 10.1194/jlr.R036012

Ellegaard, O., and Wallin, J. A. (2015). The bibliometric analysis of scholarly production: how great is the impact? Scientometrics 105, 1809–1831. doi: 10.1007/s11192-015-1645-z

- Fell, J. M., Muhammed, R., Spray, C., Crook, K., Russell, R. K., and Grp, B. I. W. (2016). Management of ulcerative colitis. *Arch. Dis. Child.* 101, 469–474. doi: 10.1136/archdischild-2014-307218
- Habens, F., Srinivasan, N., Oakley, F., Mann, D. A., Ganesan, A., and Packham, G. (2005). Novel sulfasalazine analogues with enhanced NF-kB inhibitory and apoptosis promoting activity. *Apoptosis* 10, 481–491. doi: 10.1007/s10495-005-1877-0
- He, X. X., Li, Y. H., Yan, P. G., Meng, X. C., Chen, C. Y., Li, K. M., et al. (2021). Relationship between clinical features and intestinal microbiota in Chinese patients with ulcerative colitis. *World J. Gastroenterol.* 27, 4722–4737. doi: 10.3748/wjg.v27. 128.4722
- Ianiro, G., Tilg, H., and Gasbarrini, A. (2016). Antibiotics as deep modulators of gut microbiota: between good and evil. *Gut* 65, 1906–1915. doi: 10.1136/gutjnl-2016-312297
- Kedia, S., Ghosh, T. S., Jain, S., Desigamani, A., Kumar, A., Gupta, V., et al. (2021). Gut microbiome diversity in acute severe colitis is distinct from mild to moderate ulcerative colitis. *J. Gastroenterol. Hepatol.* 36, 731–739. doi: 10.1111/jgh.15232
- Khan, I., Ullah, N., Zha, L. J., Bai, Y. R., Khan, A., Zhao, T., et al. (2019). Alteration of gut microbiota in inflammatory bowel disease (IBD): cause or consequence? IBD treatment targeting the gut microbiome. *Pathogens* 8:126. doi: 10.3390/pathogens8030126
- Kobayashi, T., Siegmund, B., Le Berre, C., Wei, S. C., Ferrante, M., Shen, B., et al. (2020). Ulcerative colitis. *Nat. Rev. Dis. Primers* 6:74. doi: 10.1038/s41572-020-0205-x
- Laserna-Mendieta, E. J., Clooney, A. G., Carretero-Gomez, J. F., Moran, C., Sheehan, D., Nolan, J. A., et al. (2018). Determinants of reduced genetic capacity for butyrate synthesis by the gut microbiome in Crohn's disease and ulcerative colitis. *J. Crohns Colitis* 12, 204–216. doi: 10.1093/ecco-jcc/jjx137
- Luo, H. F., Cai, Z. L., Huang, Y. Y., Song, J. T., Ma, Q., Yang, X. W., et al. (2021). Study on pain Catastrophizing From 2010 to 2020: A Bibliometric analysis via CiteSpace. *Front. Psychol.* 12:6048. doi: 10.3389/fpsyg.2021.759347
- Ma, L., Ma, J. X., Teng, M. Z., and Li, Y. M. (2022). Visual analysis of colorectal cancer immunotherapy: A Bibliometric analysis From 2012 to 2021. *Front. Immunol.* 13:1386. doi: 10.3389/fimmu.2022.843106
- Ma, C. Q., Su, H., and Li, H. J. (2021). Global research trends on prostate diseases and erectile dysfunction: a Bibliometric and visualized study. *Front. Oncol.* 10:356. doi: 10.3389/fonc.2020.627891
- Ma, D., Yang, B., Guan, B. Y., Song, L. X., Liu, Q. Y., Fan, Y. X., et al. (2021). A Bibliometric analysis of pyroptosis from 2001 to 2021. *Front. Immunol.* 12:731933. doi: 10.3389/fimmu.2021.731933
- Marchesi, J. R., Adams, D. H., Fava, F., Hermes, G. D. A., Hirschfield, G. M., Hold, G., et al. (2016). The gut microbiota and host health: a new clinical frontier. Gut 65, 330–339. doi: 10.1136/gutjnl-2015-309990
- Michail, S., Durbin, M., Turner, D., Griffiths, A. M., Mack, D. R., Hyams, J., et al. (2012). Alterations in the gut microbiome of children with severe ulcerative colitis. *Inflamm. Bowel Dis.* 18, 1799–1808. doi: 10.1002/ibd.22860

- Morgan, X. C., Tickle, T. L., Sokol, H., Gevers, D., Devaney, K. L., Ward, D. V., et al. (2012). Dysfunction of the intestinal microbiome in inflammatory bowel disease and treatment. *Genome Biol.* 13, R79. doi: 10.1186/gb-2012-13-9-r79
- Rajilic-Stojanovic, M., Shanahan, F., Guarner, F., and de Vos, W. M. (2013). Phylogenetic analysis of Dysbiosis in ulcerative colitis During remission. *Inflamm. Bowel Dis.* 19, 481–488. doi: 10.1097/MIB.0b013e31827fec6d
- Rhen, T., and Cidlowski, J. A. (2005). Antiinflammatory action of glucocorticoidsnew mechanisms for old drugs. *N. Engl. J. Med.* 353, 1711–1723. doi: 10.1056/ NEIMra050541
- Schirmer, M., Denson, L., Vlamakis, H., Franzosa, E. A., Thomas, S., Gotman, N. M., et al. (2018). Compositional and temporal changes in the gut microbiome of pediatric ulcerative colitis patients are linked to disease course. *Cell Host Microbe* 24, 600–610.e4. doi: 10.1016/j.chom.2018.09.009
- Segal, J. P., LeBlanc, J. F., and Hart, A. L. (2021). Ulcerative colitis: an update. *Clin. Med.* 21, 135–139. doi: 10.7861/clinmed.2021-0080
- Sheng, Q. S., Li, F., Chen, G. P., Li, J. C., Li, J., Wang, Y. F., et al. (2021). Ursolic acid regulates intestinal microbiota and inflammatory cell infiltration to prevent ulcerative colitis. *J. Immunol. Res.* 2021, 1–16. doi: 10.1155/2021/6679316
- Sokol, H., Seksik, P., Furet, J. P., Firmesse, O., Nion-Larmurier, L., Beaugerie, L., et al. (2009). Low counts of *Faecalibacterium prausnitzii* in colitis microbiota. *Inflamm. Bowel Dis.* 15, 1183–1189. doi: 10.1002/ibd.20903
- Sonnenberg, E., and Siegmund, B. (2016). Ulcerative colitis. *Digestion* 94, 181–185. doi: 10.1159/000452621
- van Dieren, J. M., Kuipers, E. J., Samsom, J. N., Nieuwenhuis, E. E., and van der Woude, C. J. (2006). Revisiting the immunomodulators tacrolimus, methotrexate, and mycophenolate mofetil: their mechanisms of action and role in the treatment of IBD. *Inflamm. Bowel Dis.* 12, 311–327. doi: 10.1097/01.Mib.0000209787. 19952 53
- Venegas, D. P., De la Fuente, M. K., Landskron, G., Gonzalez, M. J., Quera, R., Dijkstra, G., et al. (2019). Short chain fatty acids (SCFAs)-mediated gut epithelial and immune regulation and its relevance for inflammatory bowel diseases. *Front. Immunol.* 10:277. doi: 10.3389/fimmu.2019.00277
- Walker, A. W., Sanderson, J. D., Churcher, C., Parkes, G. C., Hudspith, B. N., Rayment, N., et al. (2011). High-throughput clone library analysis of the mucosa-associated microbiota reveals dysbiosis and differences between inflamed and non-inflamed regions of the intestine in inflammatory bowel disease. *BMC Microbiol.* 11:7. doi: 10.1186/1471-2180-11-7
- Wang, X. Y., Li, D., Huang, X. H., Luo, Q., Li, X., Zhang, X. Q., et al. (2021). A bibliometric analysis and visualization of photothermal therapy on cancer. *Transl. Cancer Res.* 10, 1204–1215. doi: 10.21037/tcr-20-2961
- Yang, W. T., Zhang, J. T., and Ma, R. L. (2020). The prediction of infectious diseases: A Bibliometric analysis. *Int. J. Environ. Res. Public Health* 17:6218. doi: 10.3390/ijerph17176218
- Yao, P., Cui, M., Wang, H. K., Gao, H. L., Wang, L., Yang, T., et al. (2016). Quantitative analysis of intestinal Flora of Uygur and Han ethnic Chinese patients with ulcerative colitis. *Gastroenterol. Res. Pract.* 2016, 1–8. doi: 10.1155/2016/9186232