INTERFACE

royalsocietypublishing.org/journal/rsif

Research



Cite this article: Attard MRG, Bowen J, Corado R, Hall LS, Dorey RA, Portugal SJ. 2021 Ecological drivers of eggshell wettability in birds. *J. R. Soc. Interface* **18**: 20210488. https://doi.org/10.1098/rsif.2021.0488

Received: 13 June 2021 Accepted: 13 September 2021

Subject Category:

Life Sciences-Engineering interface

Subject Areas: evolution, biomaterials, ecosystems

Keywords:

avian, cuticle, eggshells, life-history, hydrophobic, wettability

Author for correspondence:

Marie R. G. Attard e-mail: marie.attard@rhul.ac.uk

Electronic supplementary material is available online at https://doi.org/10.6084/m9.figshare. c.5632611.



Ecological drivers of eggshell wettability in birds

Marie R. G. Attard^{1,2}, James Bowen², René Corado³, Linnea S. Hall³, Robert A. Dorey⁴ and Steven J. Portugal^{1,5}

¹Department of Biological Sciences, School of Life and Environmental Sciences, Royal Holloway University of London, Egham, Surrey TW20 0EX, UK

 $^2 {\rm School}$ of Engineering and Innovation, Open University, Milton Keynes MK7 6AA, UK

³Western Foundation of Vertebrate Zoology, Camarillo, CA 93012-8506, USA

⁴Department of Mechanical Engineering Sciences, University of Surrey, Guildford, Surrey GU2 7XH, UK ⁵The Natural History Museum, Tring, Herts HP23 6AP, UK

MRGA, 0000-0002-8509-3677; JB, 0000-0002-8452-0139; RC, 0000-0002-2532-6395; LSH, 0000-0001-5404-631X; RAD, 0000-0003-3361-5872; SJP, 0000-0002-2438-2352

Complex and at times extreme environments have pushed many bird species to develop unique eggshell surface properties to protect the embryo from external threats. Because microbes are usually transmitted into eggs by moisture, some species have evolved hydrophobic shell surfaces that resist water absorption, while also regulating heat loss and the exchange of gases. Here, we investigate the relationship between the wettability of eggshells from 441 bird species and their life-history traits. We measured the initial contact angle between sessile water droplets and the shell surface, and how far the droplet spread. Using phylogenetic comparative methods, we show that body mass, annual temperature and eggshell maculation primarily explained variance in water contact angle across eggshells. Species nesting in warm climates were more likely to exhibit highly hydrophobic eggshells than those nesting in cold climates, potentially to reduce microbial colonization. In non-passerines, immaculate eggs were found to have more hydrophobic surfaces than maculate eggshells. Droplets spread more quickly on eggshells incubated in open nests compared to domed nests, likely to decrease heat transfer from the egg. Here, we identify clear adaptations of eggshell wettability across a diverse range of nesting environments, driven by the need to retain heat and prevent microbial adhesion.

1. Introduction

Avian eggshells are fine tuned to the needs of the embryo and fulfil multiple adaptive functions, including crypsis, mechanical and microbial protection, gas and water exchange and providing calcium for bone growth [1,2]. For the eggshell to successfully fulfil these roles, it has to deal with environmental factors, particularly rain or incubating parents with wet plumage [1]. Bird species differ greatly in their ability to retain or repel water droplets on their eggshell surfaces [3,4]. Water-attracting (hydrophilic) eggshells may become covered by a water film, while non-wettable (hydrophobic) eggshells repel water, forming almost spherical droplets [3]. Differences in eggshell wettability reflect distinct approaches to assist embryonic development in different nesting environments, and under different parental incubation strategies. The eggshell outer surface contains thousands of microscopic pores essential for the exchange of respiratory gases, yet provide a route for pathogens to enter and infect the embryo, a key cause of disease and mortality [5]. Hydrophobic eggshells minimize water and debris coverage on the surface, and are expected to be more prevalent in those species which experience a high bacterial load in their nests, either due to nest location or parental behaviour [6]. As the presence of a water film on the shell surface reduces gas diffusion across the eggshell

© 2021 The Authors. Published by the Royal Society under the terms of the Creative Commons Attribution License http://creativecommons.org/licenses/by/4.0/, which permits unrestricted use, provided the original author and source are credited.

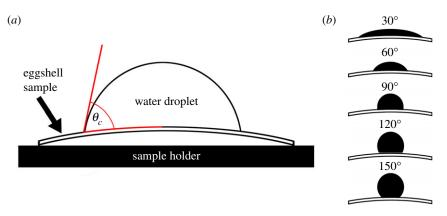


Figure 1. (*a*) Determination of the contact angle (θ_c) between the baseline and the point of contact of a 9 µl water droplet with the surface of an eggshell sample. (*b*) When θ_c is lower than 90°, the eggshell surface is termed 'hydrophilic', if θ_c is higher than 90° and less than 150° it is termed hydrophobic. The baseline for curved eggshell surfaces uses a logarithmic function.

resulting in embryo asphyxiation [7], a strong selective pressure to repel water droplets from the shell surface, especially for eggs incubated in wet or humid areas, is expected.

Surface wettability is characterized by the contact angle between a water droplet and the surface [8] and how quickly a droplet spreads across the surface [9]. A surface is hydrophilic when its static contact angle, θ_c is less than 90°, hydrophobic when θ_c is between 90° and 150°, and superhydrophobic when θ_c is greater than 150° (figure 1) [10]. This categorization for eggshell wettability is standard practice and has been applied to numerous experimental, numerical and theoretical studies ([11], and references therein). Water-repellency and wetting phenomena on the surfaces of other natural materials provide vital clues to potential functional roles of wettability in eggshells. For example, the hydrophobic surface of bird feathers (90-120°) and superhydrophobic behaviour of lotus (Nelumbo nucifera) leaves (approx. 160°) enable water droplets to roll off the surface, carrying contaminants with them [12,13]. This is the 'lotus-leaf effect' or the 'self-cleaning effect' [13]. The eggs of greater flamingos (Phoenicopterus roseus) have evolved strongly hydrophobic shell surfaces ($\theta_c = 113.0 \pm 3.8^\circ$) [3], potentially in response to incubating their eggs in mudplatform nests that are both wet and highly humid [14]. Mound-nesting Australian bush-turkeys (Alectura lathami) have almost superhydrophobic eggshells ($\theta_c = 135.3 \pm 2.7^\circ$) that cause spherical water droplets to pin to the surface, trapping bacteria at the top of the droplet, preventing water from spreading and ultimately disrupting gas exchange [4]. Their highly hydrophobic eggshells have evolved in response to the microbial decomposition of the organic matter in the nest and the heat it produces [15] and is pivotal in keeping infection rates low [16]. Potential self-cleaning properties of relatively hydrophobic eggshells were not observed in common guillemots (Uria aalge) (approx. 91°) [3], as their eggs typically present a large amount of debris which builds up on the surface [17]. Hydrophilic eggshells have so far been reported in three bird species (brown boobies Sula leucogaster, domestic chickens Gallus gallus domesticus and helmeted guineafowl Numida meleagris) [3], yet only the booby nests in wet conditions, suggesting that additional factors likely influence the biological diversity of eggshell wetting properties in birds.

Eggshell wettability studies have been limited to seven species of open and ground, or mound-nesting birds [3,4], precluding any broad-scale phylogenetically informed conclusions to be drawn. Here, we encompass 441 modern bird species in 98 families to examine broad-scale patterns in shell wettability and test whether there are consistent trends with respect to life-history strategies in explaining this variation. Birds as a whole represent a highly heterogeneous group in terms of breeding locations (e.g. ground versus arboreal nesters; open versus semi-open versus dense habitats), body mass (1.9 g to 111 kg) [18] and geographic distribution [19]. Life-history traits included in our analysis covered different phases during the life of a bird, relating to embryo development, attributes of the nest and habitat, and incubation behaviour of the adult bird (table 1).

First, (i) we examined whether eggshell wettability is influenced by shared evolutionary history between species. Secondly, (ii) we explore whether eggshell wettability is associated with life-history strategies of species, after accounting for phylogeny. We expected, under the hypothesis of eggshell surface properties being important in the evolution of bird life-history strategies, that species clustering together because of similar life-history traits would share similar degrees of eggshell surface wettability. We predicted that species breeding in hotter and wetter environments will tend to have more hydrophobic eggshell surfaces to protect their eggs against microbial infection [3]. Similarly, eggs in exposed, unsheltered nests are more vulnerable to heat loss due to exposure to wind [34], therefore were expected also to have more hydrophobic surfaces.

2. Material and methods

2.1. Eggshell sampling

Eggshells from 441 species (1508 eggs) were sampled from the Western Foundation of Vertebrate Zoology at Camarillo (USA) and the Class II (i.e. data poor) egg collection at Natural History Museum at Tring (UK). Combined, these museums hold the largest research collection of blown bird eggs worldwide [36,37]. This dataset incorporates species across a range of body masses, from hummingbirds to ratites. We excluded eggs that were too small to rest a water droplet on (minimum egg length used was 1.5 cm).

We previously determined that old eggs can be used [38] as detailed in the electronic supplementary material. Only eggs from early stages of incubation were selected for this study, based on the size of the blow hole [39] or information on the incubation stage stored with the clutch. For sample collection, whole emptied eggshells were either cut in half along with the **Table 1.** Putative predictions and definitions for possible explanations for variation in eggshell wettability in birds. Source lists references for definitions and primary databases used to compile bird life-history traits. Hypotheses for variation in eggshell wettability are differentiated as either a proximate or ultimate cause. Ultimate explanations address evolutionary function (i.e. why eggshell wettability exists) and proximate explanations address the way in which the functionality is achieved (i.e. how interspecific differences in surface wettability are achieved by the eggshell). These two types of explanations complement each other and are not mutually exclusive. Hypotheses are numbered 1 to 14.

≘	predictor	cause	hypothesis	definition	source
-	body mass	proximate	as adult body mass is correlated to egg mass, eggshells of heavier birds will be less hydrophobic due to lower shell curvature.	mean body mass (g) of adult birds.	data from Dunning <i>et al.</i> [20], with updates from Wilman <i>et al.</i> [21] and Pigot <i>et al.</i> [22]. Database compiled by Sheard <i>et al.</i> [18].
2	dutch size	ultimate	evaporation from multiple eggs will create a nest atmosphere of greater humidity, so the water contact angle will be higher for species with larger dutches. More hydrophobic eggs among species with larger clutches would help reduce microbial infection.	number of eggs per brood, measured as geometric mean of the typical minimum and maximum dutch size.	databases from Jetz, Sekercioglu and Bohning-Gaese [23], Lislevand <i>et al.</i> [24] and Myhrvold <i>et al.</i> [25]. Gaps were filled in using HBW Alive [14] and other sources.
e	diet	proximate	the composition of the eggshell is influenced by diet. Plants and insects have low calcium content, so species that rely on these foods are expected to have thinner eggshells compared to species that feed on vertebrates. As microbes can more easily enter the egg of thinner eggshells, species that consume plants or insects will develop more hydrophobic eggshell surfaces to minimize microbial adhesion.	 plant: diet primarily consists of fruit, buds, seeds or plants (2) insectivore: diet primarily consists of insects (3) omnivore/carnivore: diet is omnivorous, carnivorous or a scavenger 	category based on Wilman <i>et al.</i> [21], updated from HBW Alive [14] and other sources. Database from Sheard <i>et al.</i> [18].
4	mode of development	ultimate	longer incubation duration will promote the accumulation of microbes on the eggshell surface. Precocial species require more incubation time than altricial species, thus are expected to possess more hydrophobic eggshell surfaces.	 altricial: newly bom young are relatively immobile, naked, and usually require care and feeding by the parents. precocial: newly born young are relatively mobile, covered in feathers, and independent. 	category based on Augustine <i>et al.</i> [26], Stark [27] and Stark & Ricklefs [28]. Data from HBW Alive [14] and other sources.
2	egg maculation	proximate	maculated eggs are expected to be less hydrophobic if foreground and background colour have different surface roughness. Surface roughness appears to be inhomogeneous across the surface of maculated eggs [29], which may potentially increase the velocity at which water spreads across the surface.	 immaculate: no spotting or markings on eggshell surface. maculation: maculation present on eggshell surface. 	category based on Portugal <i>et al.</i> [30]. Data from online museum catalogues, HBW Alive [14] and other sources.
9	nest type	ultimate	nests in cavities or burrows have a higher relative humidity than open-top nests [31] and are more insulated [32]. As the level of bacterial penetration through the shell increases with higher temperature and relative humidity [33], the shell surfaces of eggs laid in enclosed nests will be more hydrophobic than eggs laid in semi-enclosed and exposed nests.	 exposed: next is open above and has no side walls (no next, scrape, saucer, platform, heap). c2) semi-enclosed: next is partially open and has side walls (cup, bowl, pendant, sphere, dome, pouch). (3) enclosed: next is entirely enclosed (cavity, burrow, crevice). 	category from this paper. Data from HBW Alive [14] and other sources.
~	nest location	ultimate	elevated nests have lower risk of flooding, water accumulation or exposure to dirt and animal faeces, therefore will have lower eggshell hydrophobicity compared to burrows and ground-nesting species, due to reduced risk of infections.	 ground: nest location in or on the ground. water: floating on water. elevated: nest located in tree, bush, shrub, wall, cave nof, cliff or attached to reed. 	category based on Portugal <i>et al.</i> [30]. Data from HBW Alive [14] and other sources.

royalsocietypublishing.org/journal/rsif J. R. Soc. Interface 18: 20210488

3

(Continued.)

9	predictor	cause	hypothesis	definition	source
×	habitat	ultimate	eggs of species breeding in open habitats are more vulnerable to heat loss due to exposure to wind [34], therefore their eggshells are expected to have more hydrophobic surfaces to reduce heat loss compared to eggs of species breeding in semi-open and dense habitats.	 open: species primarily occurs in desert, grassland, open water, open moorland, low shrubs, rocky habitats, seashores and cities. semi-open: species primarily occurs in open shrubland and bushland, scattered bushes, parkland, forest edge. dense: species primarily occurs in forest with a dosed canopy, or in the lower vegetation strata of dense thickets, shrubland, mangroves or marshland. 	habitat scores from Tobias <i>et al.</i> [35]. Database compiled by Sheard <i>et al.</i> [18].
6	nest lining	ultimate	incorporation of next lining will trap moisture, resulting in higher eggshell hydrophobicity.	(1) lined: next lining is always or sometimes present.(2) not lined: next lining is absent.	category from this paper. Data from HBW Alive [14] and other sources.
10	incubating parent	ultimate	eggs are more prone to microbial penetration when the parent leaves the nest uncovered. This is more likely to occur if incubation is not shared between parents, hence these eggs are more likely to have more hydrophobic eggshells.	 (1) not shared: contact incubation of eggs by single adult. (2) shared: contact incubation of eggs by two adults. 	category from Portugal <i>et al.</i> [30]. Data from HBW Alive [14] and other sources.
5	parental contact	ultimate	the wet incubating parent returning to the nest will increase the nest's humidity, thus eggshells of these species are expected to have higher hydrophobicity.	 (1) wet plumage: adults return habitually to the nest with wet plumage. This included species that feed on freshwater or marine prey, or use nests built on water. (2) dry plumage: adults did not return habitually to the nest with wet plumage. 	category from Portugal <i>et al.</i> [30]. Data from HBW Alive [14] and other sources.
12	parental care	ultimate	the eggshells of species that provide biparential care are expected to be less hydrophobic, as nest humidity and temperature can be better maintained when both parents assist.	 (1) uniparental: the brood is provisioned and/or defended by one adult (2) biparental: the brood is provisioned and/or defended by at least two adults 	category from Portugal <i>et al.</i> [30]. Data from HBW Alive [14] and other sources.
13	annual temperature	ultimate	as the level of bacterial penetration through the shell increases with higher temperature [33], eggshells of eggs incubated in warmer climates will be more hydrophobic to avoid microbial colonization.	average annual mean temperature (BIO1) of breeding/ resident range.	from Sheard <i>et al.</i> [18], based on WorldClim v1 data [18].
14	annual precipitation	ultimate	eggshells incubated in environments with higher annual precipitation will be more hydrophobic, to combat temporary periods of excessive rain.	average annual mean precipitation (Bl012) of breeding/ resident range.	from Sheard <i>et al.</i> [18], based on WorldClim v1 data [18].

Table 1. (Continued.)

→ royalsocietypublishing.org/journal/rsif J. R. Soc. Interface 18: 20210488

longitudinal-axis (pole-to-pole) or a square (approx. $1.5 \text{ cm} \times 1.5 \text{ cm}$) was cut from the equatorial region of each shell using a micro-tool rotary saw with a diamond-coated cutting wheel (Dremel 4000, Bosch Leinfelden, GER). Fragments from up to 24 eggs were sampled per species. Eggshells were gently cleaned with a cotton bud dipped in distilled water, then dried for at least 24 h at room temperature.

2.2. Wettability measurements

Eggshell wettability was quantified using contact angle goniometry. Contact angles were measured by the sessile drop method, using a Krüss (Germany) Drop Shape Analysis System (Easy-Drop Standard) and Advance software (version 1.8-01). A drop of liquid placed onto a solid surface shows a characteristic wetting angle (contact angle θ_c) between the baseline of the drop and the tangent line at the liquid-solid intersection and is compliant with curved surfaces including eggshells [40] (figure 1). To create the baseline, the Advance software applied a trigonometric function to describe the curved eggshell surface. The wettability of a solid is defined as: hydrophilic = $\theta_c < 90^\circ$ hydrophobic = $90^{\circ} < \theta_c < 150^{\circ}$; superhydrophobic = $\theta_c > 150^{\circ}$ [10]. We measured the contact angle behaviour of a 9 µl droplet of deionized water (dispense rate: $3 \mu l s^{-1}$) on the surface of the eggshell equator. This region was chosen as it has less variation in shell curvature [41] and thickness [42] than either end of the egg. This droplet volume was chosen in a previous study [3] to give droplet diameters (approx. 2.5 mm) several orders of magnitude greater than the length scale of cuticle roughness/ nanospheres [43]. Once the droplet formed at the syringe tip, the stage holding the shell fragment was gently moved upwards until the droplet base touched the eggshell surface. The fragment was then lowered away from the syringe tip, taking the droplet with it. Images were recorded over the next 25 s at 2 Hz (see video in electronic supplementary material). We used the Young-Laplace fitting model to determine the static contact angle, which applies a surface curvature to the droplet [10]. At each time point, contact angle at the left and right side of the droplet was averaged to obtain θ_c . On occasion, the Advance software was momentarily unable to locate the water droplet; therefore, θ_c was averaged across the first 2 s of contact between the droplet and shell fragment. This measurement was repeated at two locations on the same fragment for a subset of samples to assess the repeatability of measurements from the fragment level. We first calculated within-fragment repeatability using the rpt.aov function in package 'rptR' for Gaussian data distribution using 1000 permutations [44]. Paired t-tests were used to compare wettability measures between paired locations on the same fragment.

According to Wenzel [45], a liquid droplet resting on a solid surface will have a specific energy content that will be different for the wetted area under the drop, than the dry area around it. If the wetted area has lower specific energy, the water droplet will spread, thereby increasing the surface area under the droplet and the surface area of the liquid-air interface. Thus, spreading of the droplet immediately after contact forms a wetting characteristic of a solid. A low viscosity liquid such as water is expected to achieve equilibrium relatively quickly, with additional spreading indicating time-dependent phenomena such as the infiltration of liquid into sub-surface pores and through surface asperities, both of which are expected for the heterogeneous topographies presented by these eggshells. The decrease in θ_c over time can also be explained by evaporation [45], and the initial droplet shape determines the evaporation time [46]. Hence, the difference in contact angle between 0 s and 20 s was used to quantify the wetting of the surface, herein called spreadability ($\Delta \theta_{\rm C}$), where $\Delta \theta_c = \theta_{c(t=0)} \theta_{c(t=20{\rm s})}$. Positive values for $\Delta \theta_c$ indicate that θ_c decreases. For example, if $\theta_{c(t=0)}$ was 100° and $\Delta \theta_c$ is 30°, after 20 sec $\theta_{c(t=20s)}$ is 70°.

2.3. Life-history and ecological data

We collected literature data on 21 key life-history traits (table 1; electronic supplementary material, table S1) for different ultimate (ecological) and proximate (mechanistic) causes of eggshell wettability across modern birds. Ultimate explanations are concerned with why eggshell wettability exists (e.g. parental nesting and foraging behaviours can influence the humidity and microbial load in the nest [30], which enhances fitness benefits of the trait), and proximate explanations are concerned with how it works (e.g. is eggshell wettability caused by differences in roughness or structural features on the shell surface, or curvature of the egg). These two types of explanation are complementary, and we must consider both to completely understand evolutionary explanations of trait divergence [47].

Of the life-history traits considered, 14 of these were included in the final analysis following removal of parameters due to multi-collinearity based on paired correlations (electronic supplementary material, figure S1) and variance inflation factor (electronic supplementary material, tables S2–S5) (see electronic supplementary material for details). Table 1 lists the hypotheses, causes and definitions of the final predictors. The number of species in each category is listed in the electronic supplementary material, table S6. All data and R scripts are in the Figshare repository (doi:10.6084/m9.figshare.14685744) and all sources for life-history data are in the electronic supplementary material and Figshare repository.

2.4. Statistical analysis

Analyses and plots were processed using R v3.6.1 [48]. Cook's distance was applied to specimen θ_c values to identify outliers and/or influential values, which were subsequently removed from analysis. Phylogenetic signal is the extent that trait covariation reflects their shared evolutionary history, as approximated by Brownian motion [49]. Pagel's lambda (λ) was used to determine the extent of phylogenetic signal for each response variable using the *phylosig* function in the package 'phytools' [50]. At $\lambda = 0$ the trait of interest may vary randomly across a phylogeny while at $\lambda = 1$, closely related species tend to exhibit more similarity in trait expression [51].

Adult body mass accounts for much of the variation in lifehistory patterns among birds [52]. To control for the effects of body mass, separate analyses were performed whereby wettability measures were regressed against body mass, then the residuals from the regression were compared across life-history traits. To achieve this, we ran two series of phylogenetic analyses for θ_c and $\Delta \theta_c$. Our first set of phylogenetic analyses includes adult body mass as a predictor, and θ_c or $\Delta \theta_c$ as the response. We then ran separate phylogenetic generalized least-squares (PGLS) regressions for θ_c and $\Delta \theta_c$ against log(body mass) (slope = -4.32 ± 0.73 s.e.; intercept = 111.95 ± 1.50 s.e.; $\lambda = < 0.001$ for θ_c and slope = 1.59 ± 1.10 s.e.; intercept = 15.19 ± 4.91 s.e.; $\lambda = 0.58$ for $\Delta \theta_c$; electronic supplementary material, figure S2) to extract their residuals. These residuals, herein called relative contact angle $(R\theta_c)$ and relative spreadability $(R\Delta\theta_c)$, represent masscorrected values and were used as response variables for the second series of phylogenetic analyses whereby adult body mass was removed as a predictor. Phylogenetic comparative analyses using the residual response variables enabled us to ascertain how well one or more predictors influences the eggshell wettability properties of a species than expected for its adult body mass. All numeric predictors, except annual temperature, were log₁₀-transformed prior to phylogenetic analysis to reduce skewness, as determined through visual inspection of histograms and using the skewness function in package 'moments' [48].

The association between eggshell wettability properties and life-history traits was assessed using PGLS regression to correct for phylogenetic non-independence of the data [53]. We

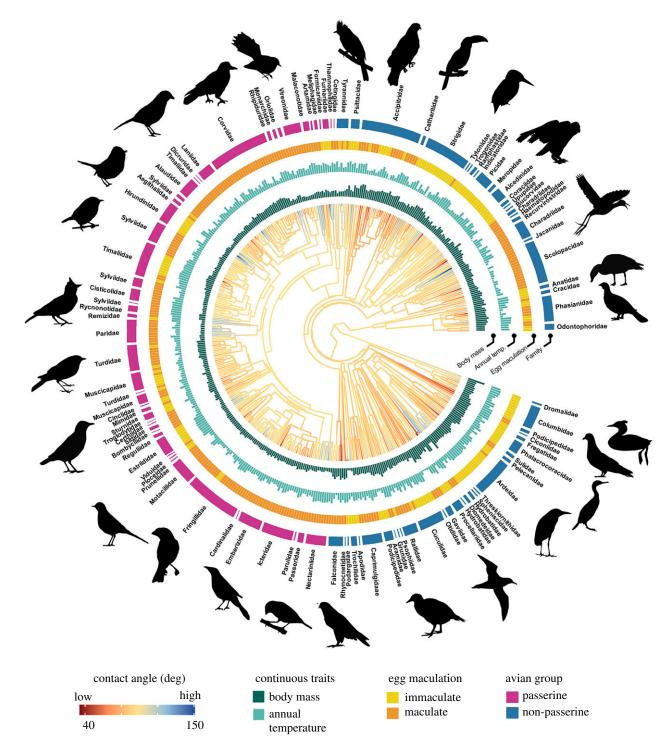


Figure 2. Phylogenetic tree of contact angle of eggshells for 441 bird species. Bar plots and rings around the phylogeny represent significant predictors of water contact angle (θ_c) in conditionally averaged models. Branch colours show the diversification in θ_c across the phylogeny and branch lengths show ancestral trait estimates. Passerines (pink) and non-passerines (blue) were analysed both together and separately. The bar plots and other rings around the phylogeny represent significant predictors of θ_c in conditionally averaged models. Silhouette illustrations came from PhyloPic (http://phylopic.org), contributed by various authors under public domain licence (see electronic supplementary material).

generated a set of 10 000 trees constructed online (http://www. birdtree.org) using the primary backbone tree of Hackett *et al.* [47] for all species in our dataset and summarized these into a single consensual tree (figures 2 and 3). PGLS models were fitted in the package 'phylolm' using the *phylolm* function [54]. We first ran a full model containing all traits as predictor variables, then fitted all possible model combinations with a maximum of five predictors using the *pdredge* function in package 'MuMIn' [55]. This included a null model comprising only the intercept. We retained all models with Δ AICc < 2 from the model with the lowest AICc [56]. Conditional model averaging was then used to quantify the importance of each trait present in the retained models [57]. We first analysed all species as a whole, then examined whether any traits we found to be significant for all birds varied between non-passerines (n = 209) and passerines (n = 232) by analysing these taxonomic subdivisions separately. Mode of development and parental care was excluded as predictors from phylogenetic analyses within passerines as all species are altricial and most show biparental care (electronic supplementary material, table S6).

To confirm that our main results are robust to the error generated by uncertainties due to within-species variation in eggshell wettability, we ran generalized linear mixed models with Markov chain Monte Carlo (MCMCglmm) estimation

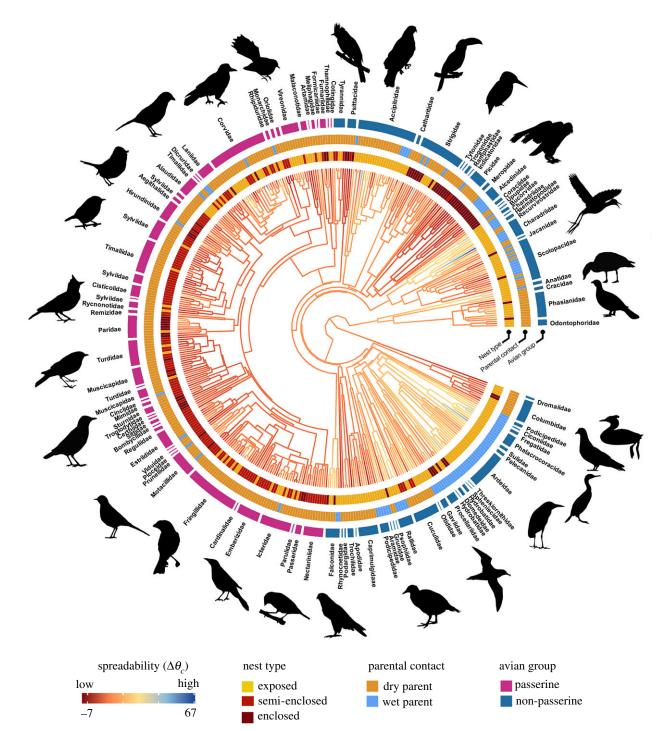


Figure 3. Phylogenetic tree of water droplet spreadability ($\Delta \theta_c$) on eggshell surfaces across 441 bird species. Branch colours show diversity in $\Delta \theta_c$ and branch lengths show ancestral trait estimates. Passerines (pink) and non-passerines (blue) were analysed both together and separately. Other rings around the phylogeny represent the most influential predictors of $\Delta \theta_c$. Silhouette illustrations came from PhyloPic (http://phylopic.org), contributed by various authors under public domain licence (see electronic supplementary material).

methods implemented in the 'MCMCglmm' package [58]. This approach, based on Bayesian mixed effect models, enabled us to incorporate within-species variation in θ_c and $\Delta \theta_c$ by fitting individual-level data and, at the same time, to control for non-independences in species traits due to common ancestry [59]. We used a single consensual tree, and applied 130 000 iterations, 100 thinning intervals and 30 000 burnin. Phylogeny was included in the models as a random effect, together with species level, to control for phylogenetic non-independence and non-independence due to factors unrelated to phylogeny [59]. In the main model, individual-level wettability values were set as a dependent variable and the life-history traits were included as fixed effects.

3. Results

3.1. Repeatability within eggshell fragments

We found that both θ_c (r = 0.44 + 0.03, 95% CI: 0.37, 0.50, p.aov < 0.001, p.permut = 0.001 n = 1196 droplets, 598 fragments) and $\Delta \theta_c$ (r = 0.44 + 0.03, 95% CI: 0.37, 0.50, p.aov < 00.001, p.permut = 0.001, n = 1156 droplets, 578 fragments) were significantly repeatable between locations on the same shell fragment. Paired *t*-tests confirmed no significant difference in θ_c (t = -0.66, d.f. = 619, p = 0.51) or $\Delta \theta_c$ (t = 1.32, d.f. = 577, p = 0.19) between paired locations on the same fragment. All values from the same fragment were thus averaged

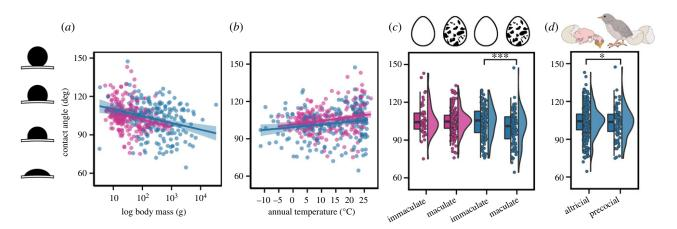


Figure 4. Contact angle (θ_c) of a water droplet to eggshell surface plotted as a function of (*a*) adult body mass, (*b*) annual temperature, (*c*) eggshell maculation and (*d*) mode of development. Passerines (pink) and non-passerines (blue) were analysed separately, and each data point represents the mean θ_c for a given species. Linear regressions for each avian group are applied in (*a*) and (*b*). Within each avian group and across all birds, θ_c significantly decreased with larger body mass and increased with higher annual temperature. In the hybrid box plots (*c*,*d*), species θ_c are shown as filled circles, vertical line indicates the median, box shows the interquartile range (IQR) and the whiskers are $1.5 \times IQR$ and their distribution are shown as histograms. Significant differences between categorical variables based on conditionally averaged models are given in asterisks with ***p < 0.001, **p < 0.01 *p < 0.05.

Table 2. Estimates of phylogenetic signal in contact angle (θc) and spreadability ($\Delta \theta c$) in all birds. Phylogenetic signal was analysed separately for residual response variables. The *p*-value tests the null hypothesis for both no phylogenetic signal ($\lambda = 0$) and a Brownian motion model ($\lambda = 1$) of evolution.

response variable	Pagel's λ	log likelihood	log likelihood for $\lambda = 0$	log likelihood for $\lambda = 1$	p for $\lambda = 0$	p for $\lambda = 1$
contact angle	0.08	-1710.13	-1710.79	—1894.91	0.25	<0.001
residual contact angle	0.07	—1691.50	—1695.46	-1889.88	<0.01	<0.001
spreadability	0.68	—1611.08	—1668.05	—1762.51	<0.001	<0.001
residual spreadability	0.64	—1611.04	—1654.79	—1762.69	<0.001	<0.001

to a single specimen value. Mean θ_c and $\Delta \theta_c$ were calculated for each species using single specimen values.

3.2. Inter-species variation in water contact angle

The θ_c and $\Delta \theta_c$ of water on eggshell surfaces varied significantly across bird species (electronic supplementary material, figure S3). Of the 441 species analysed, 89% had hydrophobic eggshells and 11% had hydrophilic eggshells, based on prior definitions (see Methods). The spreading rates of sessile water droplets on most eggs was highest immediately after the droplet formed on the surface, then gradually reduced over time (see video in electronic supplementary material). In most eggs, we observed that droplet shape reached a steady state at approximately 15–20 s after initial contact.

3.3. Phylogenetic signal

Pagel's λ for θ_c ($\lambda = 0.08$) and $R\theta_c$ ($\lambda = 0.07$) were significantly different from 1 (p < 0.001); however, only $R\theta_c$ was significantly different from 0 (p = 0.25 for θ_c and p < 0.01 for $R\theta_c$), indicating that θ_c has evolved independently of phylogeny, but to a slightly lesser extent after accounting for allometry. Thus, close relatives are not more similar on average than distant relatives for this trait (table 2). Pagel's λ was intermediate and significantly different from 0 and 1 for $\Delta\theta_c$ ($\lambda = 0.68$, p < 0.001 for null hypothesis that $\lambda = 0$ or $\lambda = 1$) and $R\Delta\theta_c$ ($\lambda = 0.64$, p < 0.001 for null hypothesis that $\lambda = 0$ or $\lambda = 1$), indicating that trait variation is associated with phylogeny and

evolutionary processes other than pure Brownian motion (where a trait value changes randomly in both direction and distance over time) [60].

3.4. Phylogenetic comparative analysis across birds 3.4.1. Water droplet contact angle

We found strong support for the hypotheses that variation in θ_c in modern birds is influenced by body mass, annual temperature, eggshell maculation, mode of development and nest type (figure 4; electronic supplementary material, table S7-S11). Across all phylogenetic models fitted to the global dataset, θ_c was negatively associated with adult body mass (*pgls* and *MCMCglmm*, p < 0.001; electronic supplementary material, table S7-S9). As adult body mass is strongly and positively correlated to eggshell thickness ($R^2 = 0.96$) and fresh egg mass ($R^2 = 0.97$) (electronic supplementary material, figure S1), this would suggest that smaller, thinner eggshells are more likely to have a higher θ_c than larger, thicker eggshells. The annual temperature ranged from -11°C (snowy owls, Bubo scandiaca) to 27°C (common gonoleks, Laniarius barbarus) among species included in this study. Overall, the eggs of species in warmer climates had a higher θ_c and $R\theta_c$ than species breeding in cooler climates (*pgls*, p < 0.001; figure 3b). In general, species with immaculate (i.e. non-patterned) eggs had a higher θ_c and $R\theta_c$ (*pgls*, *p*=0.01 for θ_c and $R\theta_c$) than maculated (i.e. patterned) eggs. Contact angle was significantly higher in precocial species than altricial species both before and after accounting for body mass

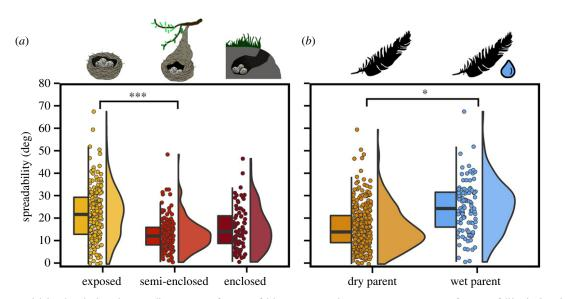


Figure 5. Water spreadability ($\Delta \theta_c$) plotted across all species as a function of (*a*) nest type, and across non-passerines as a function of (*b*) whether the incubating bird returned to the nest with wet or dry plumage. In hybrid box plots, species mean contact angle are shown as filled circles, vertical line indicates the median, box shows the IQR and the whiskers are $1.5 \times IQR$ and their distribution is shown as histograms. Significant differences between categorical variables based on conditionally averaged models are given in asterisks with ***p < 0.001, **p < 0.01 and *p < 0.05.

(*pgls*, p = 0.01). MCMCglmm models also indicate that species with semi-enclosed nests lay eggs with higher θ_c than species with exposed nests (p = 0.03; electronic supplementary material, table S9).

3.4.2. Water droplet spreadability

Variation in $\Delta \theta_c$ across bird species was primarily associated with nest type and whether the incubating parent returns to the nest with wet or dry plumage (figure 5; electronic supplementary material, table S12-S17). The significantly low $\Delta \theta_c$ of droplets in semi-enclosed nests compared to exposed nests (pgls, p < 0.001; MCMCglmm, p = 0.001; figure 5a) persisted after accounting for differences in adult body mass (*pgls*, p < 0.001; electronic supplementary material, table S13). MCMCglmm results further showed that eggs in enclosed nests have significantly low $\Delta \theta_c$ compared to exposed nests (p = 0.04, electronic supplementary material, table S14). Droplets also spread more rapidly on eggshells of species where parents typically return to the nest with wet plumage (*pgls*, p = 0.02 for $\Delta \theta_c$ and p = 0.03 for $R\Delta \theta_c$). Other features of the nest, such as the presence of nest lining or nest location (water, ground or elevated) had no significant influence on θ_c or $\Delta \theta_c$ in all phylogenetic analyses (electronic supplementary material, table S7-S16).

3.5. Phylogenetic comparative analysis within passerines and non-passerines

3.5.1. Water droplet contact angle

When passerines and non-passerines were analysed separately (electronic supplementary material, table S17–S36), both groups experienced higher θ_c with decreased adult body mass (*pgls*, *p* < 0.01 and MCMCglmm, *p* = 0.01 for passerines; *pgls* and MCMCglmm, *p* < 0.001 for non-passerines) and increased average annual temperature of their breeding range (*pgls*, *p* = 0.01 for passerines and non-passerines). Contact angle among non-passerines was also significantly higher for species with immaculate eggs (*pgls*, *p* = 0.01 figure 4*c*), precocial young (*pgls*, *p* < 0.05) or located in open habitats compared to semi-open (*pgls*, p = 0.01) (electronic supplementary material, table S29). MCMCglmm models also indicate that non-passerines with semi-enclosed nests lay eggs with higher θ_c than species with exposed nests (p = 0.03; electronic supplementary material, table S35).

3.5.2. Water droplet spreadability

Annual temperature and nest type influenced $\Delta\theta_c$ in passerines, both before and after accounting for differences in body mass (electronic supplementary material, table S21– S24). Among passerines, $\Delta\theta_c$ was significantly lower in eggs of species that use semi-enclosed nests than both other nest types (*pgls*, *p* < 0.001 and MCMCglmm, *p* = 0.02 for exposed nests, and *pgls*, *p* = 0.02 for enclosed nests), even after accounting for differences in body mass (*pgls*, *p* < 0.001 for exposed nests, and *pgls*, *p* = 0.02 for enclosed nests). Increased annual temperature resulted in higher $\Delta\theta_c$ and $R\Delta\theta_c$ among passerine eggs (*pgls*, *p* = 0.02 for $\Delta\theta_c$ and *p* = 0.01 for $R\Delta\theta_c$) (electronic supplementary material, table S21 and S23).

Among non-passerines, species that return to the nest with wet plumage had significantly higher $\Delta \theta_c$ of droplets on their eggs compared to species that return to the nest with dry plumage (*pgls*, *p* = 0.04; electronic supplementary material, table S31), but was not significant after accounting for adult body mass (*pgls*, *p* = 0.09; electronic supplementary material, table S33).

4. Discussion

Variation in eggshell wettability across birds was influenced by phylogenetic relatedness and differences in life history. We found support for the hypotheses that species breeding in warmer climates, with precocial young or with immaculate shells had less wettable surfaces. Birds with lighter body masses also produced eggs that exhibited greater θ_c . Moreover, the influence of body mass and annual temperature on θ_c persisted when non-passerines and passerines were analysed separately. Eggshell pigmentation was a significant predictor of θ_c for all birds, but when separate, not for

passerines. Among non-passerines, eggs of species with precocial young had higher θ_c than altrical young after accounting for differences in adult body mass. Habitat type was another significant predictor of θ_c in non-passerines, with eggs of species in open habitats having more hydrophobic properties than eggs of species in semi-open habitats. By contrast, variation in $\Delta \theta_c$ on eggs across bird species was primarily associated with nest type and whether the incubating parent habitually returns to the nest with wet or dry plumage. Species with wet plumage are those that feed on marine or freshwater prey or use nests built on water.

4.1. Anti-microbial defence

Functionally, the formation of more spherical water droplets due to greater water repellence ensures that minimal water is in direct contact with the shell surface [4], thereby eliminating microbial film formation on the shell surface itself or in/ over pores. Hydrophobic eggshells may be particularly advantageous for species breeding in warm and wet environments where microbes are more prolific [61]. Among the most hydrophobic eggs were common gonoleks (Laniarius *barbarus*) ($\theta_c = 122.39$, $\Delta \theta_c = 3.37$) and African paradise-flycatchers (*Terpsiphone viridius*) ($\theta_c = 122.56$, $\Delta \theta_c = 3.48$), both of which breed in wooded savannas during the wet season [14], thus anti-microbial surface properties would be advantageous. Budgerigars (Melopsittacus undulatus) breed in open habitats (open forests and plains, savanna and deserts) any time of year after substantial rain when there is likely to be a lot of water present in the environment and likewise have highly hydrophobic eggshells ($\theta_c = 129.69$, $\Delta \theta_c = 11.32$). Most grebes and coots lay eggs in nests floating on water, and it has been noted that these eggs come in contact with, and often partially submerged in water [62]. American coots (Fulica americana) had hydrophobic eggshells (θ_c = 98.58, $\Delta \theta_c = 30.08$) and three of the four grebe species included in our study had hydrophobic eggshells ($\theta_c =$ 107.73–113.93, $\Delta \theta_c = 10.14$ –16.00) based on θ_c , while eggshells of the black-necked grebe (Podiceps nigricollis) were nearly hydrophobic ($\theta_c = 89.34$, $\Delta \theta_c = 22.56$). Overall, these findings are consistent with the idea that species incubating their eggs in warm, humid conditions are more likely to display hydrophobic surfaces to assist in reducing the risk of microbial infection [4]. Increased incubation duration also promotes the accumulation of microbes on the eggshell surface; therefore more hydrophobic eggshells reported among precocial species will be beneficial given their longer incubation time compared to altricial species.

4.2. Eggshell maculation and roughness

Many studies have shown direct and indirect impacts of pigmentation on eggshell properties, including shell ultrastructure [63,64], shell thickness distribution [2,65] and eggshell permeability [66]. We propose that the degree of maculation (spotting) on an eggshell has a direct impact on its wettability in non-passerines. Rough surfaces produce matte eggshells [67] and require a greater decrease in energy than smooth surfaces to induce spreading. Eggshells with higher surface roughness also spread droplets more rapidly than a smooth eggshell [68] and have a lower droplet height [69]. Surface roughness has not previously been quantified between background pigmentation (base colour) and foreground (top colour) pigmentation of maculated bird eggs; however, heterogeneity in surface structure has been reported in maculated eggshells. Mróz et al. [64] observed that the pigmentcovered areas of turkey eggshells have a different surface structure than the base colour of maculated eggs, while the base colour of maculated eggs was similar in surface structure to immaculate eggs. This suggests surface roughness is inhomogeneous across the surface of patterned eggs, which may increase the water spreading velocity across the surface [29]. Velocity would also depend on the type of pattern. For example, if the pattern was isolated (e.g. some eggs have a ring of foreground pigmentation concentrated towards the blunt end), there could be a local advancement of a water drop, but the velocity would still largely depend on the base colour. If the pattern was evenly distributed throughout the eggshell, the spreading velocity would depend on both background and foreground pigmentation. As θ_c was higher in immaculate eggshells than maculate eggshells, we would predict that immaculate eggshells are smoother than maculated eggs, and foreground pigmentation has greater surface roughness than the background pigmentation of maculated eggs. Both the topographical and chemical properties of the eggshell surface are important for wetting and adhesion behaviour, requiring further attention to resolve the key mechanism behind these phenomena.

4.3. Contact angle associated with eggshell curvature

The strong negative association between θ_c on the eggshell and adult body mass indicates that smaller eggs tend to be more hydrophobic. The shape of water droplets varies between flat and curved surfaces [70], which may explain the disparity in θ_c between different sized eggs. A drop hitting a flat surface retains a circular symmetry throughout the impact process [71]. Flat surfaces with a smaller θ_c have a higher droplet spreading factor (ratio of length of twodimensional wetting arc and initial droplet diameter [72]) and reach equilibrium sooner than flat surfaces with a large θ_c [9]. The rate of droplet spreading becomes slower with decreasing curvature ratio (the ratio of the initial droplet diameter to the surface diameter) [73]. With droplet volume fixed, the θ_c for a spherical surface with a smaller diameter (high curvature ratio) is higher than with a larger diameter (low curvature ratio) [74]. This implies that a smaller θ_c is induced in larger eggs of a given egg shape. However, complete wetting of the surface is expected when the droplet-tosphere ratio is close to unity, so a higher curvature ratio in species with very small eggs, like red-breasted swallows (*Hirundo semirufa*; $\theta_c = 143^\circ$), does not necessarily protect the shell from water coverage. Staying wet means being colder as heat is withdrawn during evaporation of surface water [75], which must be considered disadvantageous for smaller eggs given their larger surface-to-volume ratio, so consequently will lose more heat when drying.

4.4. Nest type and heat transfer

We suggest that the high $\Delta \theta_c$ on the shell surfaces of species that incubate their eggs in exposed nests (cups, platforms, scrapes and depressions) may reflect their need to decrease heat transfer from the egg, yet further research is required to support our supposition. Wind has greater influence on heat loss than conduction and evaporation [76]. Reducing air movement over bird's eggs moderates their convective heat loss, which is achievable using sheltered microsites such as cavities and domed nests [77]. Water vapour

condenses on a surface either by 'dropwise' or 'filmwise' condensation [78], which influences heat transfer. Filmwise condensation forms a film of vapour across a wettable surface, increasing in thickness as it flows downwards, as additional vapour is picked up along the way. Dropwise condensation occurs when droplets form an acute angle to a non-wettable surface and will gather all the static droplets as it flows downwards, leaving behind a bare trail. The bare surface offers very little resistance to heat transfer and can result in high heat fluxes. Consequently, dropwise condensation on the eggshell surface (high θ_c and low $\Delta \theta_c$) is likely to produce a heat transfer coefficient an order of magnitude higher than the filmwise condensation (low θ_c or high $\Delta \theta_c$) [79]. Thus, heat loss from eggs can be reduced in unsheltered microsites by increasing the spreadability of droplets on their shell surface.

The influence of eggshell surface properties on evaporation and subsequent heat loss from the egg are complex, with multiple contributing factors. A rough shell surface is more likely to disturb the air movements across the shell surface and reduce the rate of droplet evaporation and heat transfer from the egg compared to a smooth surface, as demonstrated in other microstructures [80]. Natural evaporation of sessile water droplets on a hydrophilic surface is quicker than on a hydrophobic surface [81], thereby cooling the egg more rapidly. This is because the contact area between the water droplet and the eggshell surface is much higher for hydrophilic surfaces, and thus, these surfaces will experience a higher heat transfer rate and quicker evaporation. However, as mentioned earlier, a bare surface will be more vulnerable to high heat fluxes. Water droplets also evaporate more rapidly on a surface with high contact angle hysteresis, which would be advantageous in 'dirty' nests by quickly removing water required for microbial growth. The drying attributes of eggshells are further complicated by its porous surface, which likely comprise 'liquid' (water-filled) pores and 'gas' (empty) pores.

In the case of exposed nests, the formation of discrete water drops or water films on eggs can have multiple conflicting effects. The focusing properties of rounder water droplets on biological surfaces could become an issue for eggs in unsheltered nests due to their direct exposure to sunlight including UV [82]. Water droplets left on shell surfaces in direct sunlight may act to focus and increase the light intensity multiple times more directly beneath individual droplets [83], which then can penetrate the shell and damage the embryo [82]. Species in exposed nests (platforms, cups, scrapes and depressions) may benefit from hydrophilic eggshell properties by reducing light intensity on its surface if they become wet. However, water droplets also tend to dry faster in exposed locations, which could lead to evaporative cooling of the eggshells, while simultaneously reducing the potential 'focusing' effects of the sun. We speculate that this focusing effect is unlikely to be a natural selective driver in situations where eggshells do not stay wet for long. The importance of protecting embryos from UV-light transmission is likely to increase with decreasing shell thickness. Because eggshell thickness at a pigment spot is significantly thinner than the adjacent unpigmented shell region [2], we would anticipate that maculated eggs or those with thinner shells than expected for their size are more likely to develop hydrophilic surfaces to minimize embryo exposure to heat and harmful UV.

4.5. Wettability of other natural surfaces

The large range of eggshell wettability among the eggs of bird species likely has strong effects on gas exchange, embryo growth and risk of infections. Wettability variation also correlates with challenging environments, such as those where the eggs frequently become wet or are exposed to very dry air. The selective pressures promoting the evolution of hydrophobicity on the outmost layer of other organisms are highly varied, but like eggshells, are usually based on interactions with wet or dirty environments. Hydrophobic leaves with low water droplet retention are more commonly found in plants from arid/semi-arid regions, or open habitats where water availability is limited by allowing water to fall from leaves to the soil [84,85]. Tenebrionid beetles (Stenocara sp.) use patterned hydrophobic and hydrophilic surface structures on their backs to capture early-morning fog that rolls down into their mouth so they can survive arid environments [86]. Many insects living in or near aquatic environments, such as dragonflies [87] and termites [88], possess hydrophobic wings to maintain adequate mobility when wet. By contrast, the hydrophilic leafshaped wings of black cicadas (Gudanga sp.) retain condensed moisture to serve as camouflage in dense foliage and reflect their sedentary lifestyle, with limited flying [89]. Dense hydrophobic fur insulates semi-aquatic mammals without restricting terrestrial movement and increases floating capacity, but incurs a high energy demand for maintenance and limits diving depth [90]. Thus, it seems that the demands placed upon the eggshell surface shares some similarities with general patterns exhibited in other taxa. For future research, repeated measures in eggshell wettability over the incubation period across multiple ecologically diverse bird species would be beneficial to understanding (i) to what extent does eggshell surface properties change over the incubation period and (ii) how the embryo is impacted by transitional physiological and mechanical capabilities of the shell. Global variation in multiple avian eggshell surface properties (e.g. wettability, eggshell colour and luminescence [91]) is strongly predicted by the temperature of a species' breeding range. Climate-driving changes in breeding performance across birds are likely to be influenced by these traits, and species that persist in future climates may be able to do so in part owing to the adaptability of their eggshells to environmental challenges.

Data accessibility. Data and R scripts are available from the Figshare Repository (doi:10.6084/m9.figshare.14685744). All results for phylogenetic comparative analysis are provided in the electronic supplementary material [92].

Authors' contributions. S.J.P., J.B. and M.R.G.A. developed the project. M.R.G.A. collected and analysed the data and prepared figures. R.C. and L.S.H. assisted in sample collection and R.A.D. provided access to equipment. S.J.P., M.R.G.A., J.B., R.A.D. and L.H. contributed to the interpretation of the findings, with intensive discussion of wettability theories by S.J.P., J.B. and R.A.D. M.R.G.A. wrote the first draft of the manuscript after which it was worked on by co-authors. Competing interests. We declare we have no competing interests.

Funding. This project and M.R.G.A. were funded by a Research Project Grant (grant no. RPG-2018-332) from The Leverhulme Trust, awarded to S.J.P.

Acknowledgements. We thank Dr Steven Hinder at the University of Surrey for helping set-up the equipment, Dr Liliana D'Alba for useful discussions on experimental design and wettability measures and Douglas Russell at the Natural History Museum, Tring for access to the egg collections.

References

- Karlsson O, Lilja C. 2008 Eggshell structure, mode of development and growth rate in birds. *Zoology* **111**, 494–502. (doi:10.1016/j.zool.2007.11.005)
- Gosler AG, Higham JP, Reynolds SJ. 2005 Why are birds' eggs speckled? *Ecol. Lett.* 8, 1105–1113. (doi:10.1111/j.1461-0248.2005.00816.x)
- D'Alba L, Torres R, Waterhouse GIN, Eliason C, Hauber ME, Shawkey MD. 2017 What does the eggshell cuticle do? A functional comparison of avian eggshell cuticles. *Physiol. Biochem. Zool.* 90, 588–599. (doi:10.1086/693434)
- D'Alba L, Jones DN, Badawy HT, Eliason CM, Shawkey MD. 2014 Antimicrobial properties of a nanostructured eggshell from a compost-nesting bird. *J. Exp. Biol.* 217, 1116–1121. (doi:10.1242/jeb.098343)
- Hansen CM, Meixell BW, Van Hemert C, Hare RF, Hueffer K. 2015 Microbial infections are associated with embryo mortality in arctic-nesting geese. *Appl. Environ. Microbiol.* 81, 5583–5592. (doi:10.1128/ AEM.00706-15)
- D'Alba L, Oborn A, Shawkey MD. 2010 Experimental evidence that keeping eggs dry is a mechanism for the antimicrobial effects of avian incubation. *Naturwissenschaften* **97**, 1089–1095. (doi:10.1007/ s00114-010-0735-2)
- Board R. 1982 Properties of avian eggshells and their adaptive value. *Biol. Rev.* 57, 1–28. (doi:10. 1111/j.1469-185X.1982.tb00362.x)
- Wang G, Jia Z, Yang H. 2016 Stability of a water droplet on micropillared hydrophobic surfaces. *Colloid Polym. Sci.* 294, 851–858. (doi:10.1007/ s00396-016-3837-3)
- Liu X, Wang K, Fang Y, Goldstein RJ, Shen S. 2020 Study of the effect of surface wettability on droplet impact on spherical surfaces. *Int. J. Low-Carbon Technol.* 15, 414–420. (doi:10.1093/ijlct/ctz077)
- Zhang X, Shi F, Niu J, Jiang Y, Wang Z. 2008 Superhydrophobic surfaces: from structural control to functional application. *J. Mater. Chem.* 18, 621–633. (doi:10.1039/B711226B)
- Antonini C, Amirfazli A, Marengo M. 2012 Drop impact and wettability: from hydrophilic to superhydrophobic surfaces. *Phys. fluids* 24, 102104. (doi:10.1063/1.4757122)
- Rashid I, Hassan MU, Nazim M, Elsherif M, Dou Q, Hu D, Kamran M, Dai Q, Butt H. 2020 Structural colouration in the Himalayan monal, hydrophobicity and refractive index modulated sensing. *Nanoscale* **12**, 21 409–21 419. (doi:10. 1039/D0NR06382G)
- Barthlott W, Neinhuis C. 1997 Purity of the sacred lotus, or escape from contamination in biological surfaces. *Planta* **202**, 1–8. (doi:10.1007/ s004250050096)
- Billerman SM, Keeney BK, Rodewald PG, Schulenberg TS (eds). 2020 *Birds of the world*. Ithaca, NY: Cornell Laboratory of Ornithology. See https://birdsoftheworld.org/bow/home.
- 15. Jones DN. 1988 Construction and maintenance of the incubation mounds of the Australian brush-

turkey Alectura lathami. Emu – Austral. Ornithol. 88, 210–218. (doi:10.1071/MU9880210)

- Jones DN. 1988 Hatching success of the Australian brush-turkey *Alectura lathami* in south-east Queensland. *Emu – Austral. Ornithol.* 88, 260–263. (doi:10.1071/MU9880260)
- Jackson D, Thompson JE, Hemmings N, Birkhead TR. 2018 Common guillemot (*Uria aalge*) eggs are not self-cleaning. *J. Exp. Biol.* 221, jeb188466. (doi:10. 1242/jeb.188466)
- Sheard C, Neate-Clegg MHC, Alioravainen N, Jones SEI, Vincent C, MacGregor HEA, Bregman TP, Claramunt S, Tobias JA. 2020 Ecological drivers of global gradients in avian dispersal inferred from wing morphology. *Nat. Commun.* **11**, 2463. (doi:10. 1038/s41467-020-16313-6)
- Olson VA, Davies RG, Orme CDL, Thomas GH, Meiri S, Blackburn TM, Gaston KJ, Owens IPF, Bennett PM. 2009 Global biogeography and ecology of body size in birds. *Ecol. Lett.* **12**, 249–259. (doi:10.1111/j. 1461-0248.2009.01281.x)
- 20. Dunning JB. 2007 *CRC handbook of avian body masses*. Boca Raton, FL: CRC press.
- Wilman H, Belmaker J, Simpson J, de la Rosa C, Rivadeneira MM, Jetz W. 2014 EltonTraits 1.0: species-level foraging attributes of the world's birds and mammals. *Ecology* **95**, 2027–2027. (doi:10. 1890/13-1917.1)
- Pigot AL *et al.* 2020 Macroevolutionary convergence connects morphological form to ecological function in birds. *Nat. Ecol. Evol.* 4, 230–239. (doi:10.1038/ s41559-019-1070-4)
- Jetz W, Sekercioglu CH, Böhning-Gaese K. 2008 The worldwide variation in avian clutch size across species and space. *PLoS Biol.* 6, e303. (doi:10.1371/ journal.pbio.0060303)
- Lislevand T, Figuerola J, Szekely T. 2007 Avian body sizes in relation to fecundity, mating system, display behavior, and resource sharing. *Ecology* 88, 1605. (doi:10.1111/sifp.12091)
- Myhrvold NP, Baldridge E, Chan B, Sivam D, Freeman DL, Ernest SKM. 2015 An amniote lifehistory database to perform comparative analyses with birds, mammals, and reptiles. *Ecology* 96, 3109. (doi:10.1890/15-0846R.1)
- Augustine S, Lika K, Kooijman SALM. 2019 Altricial– precocial spectra in animal kingdom. *J. Sea Res.* 143, 27–34. (doi:10.1016/j.seares.2018.03.006)
- Starck JM. 1993 Evolution of avian ontogenies. In *Current ornithology* (eds DM Power), pp. 275–366. Boston, MA: Springer.
- Starck JM, Ricklefs RE. 1998 Patterns of development: the altricial-precocial spectrum. Oxford, UK: Oxford University Press.
- Wang A, Rogers WB, Manoharan VN. 2017 Effects of contact-line pinning on the adsorption of nonspherical colloids at liquid interfaces. *Phys. Rev. Lett.* **119**, 108004. (doi:10.1103/PhysRevLett.119.108004)
- Portugal SJ, Maurer G, Thomas GH, Hauber ME, Grim T, Cassey P. 2014 Nesting behaviour influences species-

specific gas exchange across avian eggshells. *J. Exp. Biol.* **217**, 3326–3332. (doi:10.1242/jeb.103291)

- Kern MD, Cowie RJ. 1995 Humidity levels in pied flycatcher nests measured using capsule hygrometers. *Auk* **112**, 564–570. (doi:10.1093/auk/ 112.3.564)
- Ke D, Lu X. 2009 Burrow use by Tibetan ground tits *Pseudopodoces humilis*: coping with life at high altitudes. *Ibis (Lond. 1859)* **151**, 321–331. (doi:10. 1111/j.1474-919X.2009.00913.x)
- Messens W, Grijspeerdt K, Herman L. 2005 Eggshell penetration by *Salmonella*: a review. *Worlds. Poult. Sci. J.* 61, 71–86. (doi:10.1079/WPS200443)
- Heenan CB, Seymour RS. 2012 The effect of wind on the rate of heat loss from avian cup-shaped nests. *PLoS ONE* 7, e32252. (doi:10.1371/journal. pone.0032252)
- Tobias JA, Sheard C, Seddon N, Meade A, Cotton AJ, Nakagawa S. 2016 Territoriality, social bonds, and the evolution of communal signaling in birds. *Front. Ecol. Evol.* 4, 74. (doi:10.3389/fevo. 2016.00074)
- Walters M. 2006 Colour in birds' eggs: the collections of the Natural History Museum, Tring. *Hist. Biol.* 18, 145–208. (doi:10.1080/ 08912960600640887)
- Marini MÂ *et al.* 2020 The five million bird eggs in the world's museum collections are an invaluable and underused resource. *Auk* **137**, ukaa036. (doi:10. 1093/auk/ukaa036)
- Portugal SJ, Maurer G, Cassey P. 2010 Eggshell permeability: a standard technique for determining interspecific rates of water vapor conductance. *Physiol. Biochem. Zool.* 83, 1023–1031. (doi:10. 1086/656287)
- Attard MRG, Portugal SJ. 2021 Climate variability and parent nesting strategies influence gas exchange across avian eggshells. *Proc. R. Soc. B* 288, 20210823. (doi:10.1098/rspb.2021.0823)
- 40. KRÜSS. 2014–2020 ADVANCE for drop shape analyzers. User manual. Version 1.13-01.
- García-Ruiz JM, Navarro AR, Kälin O. 1995 Textural analysis of eggshells. *Mater. Sci. Eng. C* 3, 95–100. (doi:10.1016/0928-4931(95)00107-7)
- 42. Romanoff A, Romanoff A. 1949 *The avian egg.* New York, NY: Wiley.
- Marmur A. 2006 Soft contact: measurement and interpretation of contact angles. *Soft Matter* 2, 12–17. (doi:10.1039/B514811C)
- Stoffel MA, Nakagawa S, Schielzeth H. 2017 rptR: repeatability estimation and variance decomposition by generalized linear mixed-effects models. *Methods Ecol. Evol.* 8, 1639–1644. (doi:10.1111/ 2041-210X.12797)
- Papierowska E, Szporak-Wasilewska S, Szewińska J, Szatyłowicz J, Debaene G, Utratna M. 2018 Contact angle measurements and water drop behavior on leaf surface for several deciduous shrub and tree species from a temperate zone. *Trees* 32, 1253–1266. (doi:10.1007/s00468-018-1707-y)

royalsocietypublishing.org/journal/rsif J. R. Soc. Interface 18: 20210488

- Pinon J, Frey P, Husson C. 2006 Wettability of poplar leaves influences dew formation and infection by *Melampsora larici-populina*. *Plant Dis*.
 90, 177–184. (doi:10.1094/PD-90-0177)
- Scott-Phillips TC, Dickins TE, West SA. 2011 Evolutionary theory and the ultimate–proximate distinction in the human behavioral sciences. *Perspect. Psychol. Sci.* 6, 38–47. (doi:10.1177/ 1745691610393528)
- R Core Team. 2020 *R: a language and environment for statistical computing*. Vienna, Austria: R Foundation for Statistical Computing. See https:// www.r-project.org/.
- Pagel M. 1999 Inferring the historical patterns of biological evolution. *Nature* **401**, 877–884. (doi:10. 1038/44766)
- Revell LJ. 2012 phytools: an R package for phylogenetic comparative biology (and other things). *Methods Ecol. Evol.* **3**, 217–223. (doi:10. 1111/j.2041-210X.2011.00169.x)
- Anderson D, Burnham K. 2002 Model selection and multi-model inference: a practical informationtheoretic approach, 2nd edn. New York, NY: Springer.
- Western D, Ssemakula J. 1982 Life history patterns in birds and mammals and their evolutionary interpretation. *Oecologia* 54, 281–290. (doi:10. 1007/BF00379994)
- Symonds MRE, Blomberg SP. 2014 A primer on phylogenetic generalised least squares. In *Modern* phylogenetic comparative methods and their application in evolutionary biology (eds L Garamszegi), pp. 105–130. Berlin, Germany: Springer.
- Ho LST, Ané C, Lachlan R, Tarpinian K, Feldman R, Yu Q, Ho MLST. 2014 Phylolm: phylogenetic linear regression. R package version 2.1.
- 55. Barton K, Barton MK. 2019 Package 'MuMln'. R package. Version 1.
- Angert AL, Crozier LG, Rissler LJ, Gilman SE, Tewksbury JJ, Chunco AJ. 2011 Do species' traits predict recent shifts at expanding range edges? *Ecol. Lett.* 14, 677–689. (doi:10.1111/j.1461-0248.2011.01620.x)
- Grueber CE, Nakawa S, Laws RJ, Jamieson IG. 2011 Multimodel inference in ecology and evolution: challenges and solutions. *J. Evol. Biol.* 24, 699–711. (doi:10.1111/j.1420-9101.2010.02210.x)
- Hadfield JD. 2010 MCMC methods for multiresponse generalized linear mixed models: the MCMCglmm R package. J. Stat. Softw. 33, 1–22. (doi:10.18637/jss.v033.i02)
- Garamszegi LZ. 2014 Uncertainties due to withinspecies variation in comparative studies: measurement errors and statistical weights. In Modern phylogenetic comparative methods and their application in evolutionary biology, pp. 157–199. Berlin, Germany: Springer.
- Kamilar JM, Cooper N. 2013 Phylogenetic signal in primate behaviour, ecology and life history. *Phil. Trans. R. Soc. B* 368, 20120341. (doi:10.1098/rstb. 2012.0341)
- Horrocks NPC, Hine K, Hegemann A, Ndithia HK, Shobrak M, Ostrowski S, Williams JB, Matson KD, Tieleman BI. 2014 Are antimicrobial defences in bird

eggs related to climatic conditions associated with risk of trans-shell microbial infection? *Front. Zool.* **11**, 49. (doi:10.1186/1742-9994-11-49)

- Sotherland P, Ashen M, Shuman R, Tracy C. 1984 The water balance of bird eggs incubated in water. *Physiol. Zool.* 57, 338–348. (doi:10.1086/physzool. 57.3.30163723)
- Darnell-Middleton SL. 1998 Observations on pigmentation, hatchability and ultrastructure in guinea fowl eggshells. *Br. Poult. Sci.* 39, 28–29. (doi:10.1080/00071669888197)
- Mróz E, Michalak K, Faruga A, Horbanczuk JO, Orłowska O. 2008 Shell microstructure and hatchability of turkey eggs. *Anim. Sci. Pap. Rep.* 26, 129–140.
- Rosenberger J, Łukaszewicz E, Kowalczyk A, Rzońca Z. 2018 Capercaillie (*Tetrao urogallus*) eggshell pigmentation, maculation and thickness. *Ornis Fenn.* 95, 160–170.
- Higham JPJP, Andrew GG, Gosler AG. 2006 Speckled eggs: water-loss and incubation behaviour in the great tit *Parus major*. *Oecologia* 149, 561–570. (doi:10.1007/s00442-006-0484-2)
- Igic B *et al.* 2015 A nanostructural basis for gloss of avian eggshells. *J. R. Soc. Interface* **12**, 20141210. (doi:10.1098/rsif.2014.1210)
- Wenzel RN. 1936 Resistance of solid surfaces to wetting by water. *Ind. Eng. Chem.* 28, 988–994. (doi:10.1021/ie50320a024)
- Kulsri S, Jaroensutasinee M, Jaroensutasinee K. 2006 Simulation of water droplet on horizontally smooth and rough surfaces using quasi-molecular modelling. *Int. J. Eng. Appl. Sci.* 2, 136–140. (doi:10.2004/wjst.v3i1.154)
- Bakshi S, Roisman IV, Tropea C. 2007 Investigations on the impact of a drop onto a small spherical target. *Phys. Fluids* **19**, 032102. (doi:10.1063/1.2716065)
- Liu Y, Andrew M, Li J, Yeomans JM, Wang Z. 2015 Symmetry breaking in drop bouncing on curved surfaces. *Nat. Commun.* 6, 10034. (doi:10.1038/ ncomms10034)
- Liu X, Zhang X, Min J. 2019 Maximum spreading of droplets impacting spherical surfaces. *Phys. Fluids* **31**, 092102. (doi:10.1063/1.5117278)
- Liu X, Chen H, Chen S, Shen S, Zhao X. 2018 Research progress of droplet impact on dry curve surfaces. *AIP Conf. Proc.* **1984**, 020036. (doi:10. 1063/1.5046620)
- Wu D, Wang P, Wu P, Yang Q, Liu F, Han Y, Xu F, Wang L. 2015 Determination of contact angle of droplet on convex and concave spherical surfaces. *Chem. Phys.* 457, 63–69. (doi:10.1016/j.chemphys.2015.05.020)
- Aryal B, Neuner G. 2010 Leaf wettability decreases along an extreme altitudinal gradient. *Oecologia* 162, 1–9. (doi:10.1007/s00442-009-1437-3)
- Webb DR, King JR. 1983 An analysis of the heat budgets of the eggs and nest of the white-crowned sparrow, *Zonotrichia leucophrys*, in relation to parental attentiveness. *Physiol. Zool.* 56, 493–505. (doi:10.1086/physzool.56.4.30155872)
- D'Alba L, Monaghan P, Nager RG. 2009 Thermal benefits of nest shelter for incubating female eiders. *J. Therm. Biol.* 34, 93–99. (doi:10.1016/j.jtherbio.2008.11.005)

- 78. Pandey S. 2012 Dropwise and filmwise condensation. *Int. J. Sci. Eng. Res.* **3**, 1–5.
- Bonner III RW. 2009 Dropwise condensation on surfaces with graded hydrophobicity. In ASME 2009 Heat Transfer Summer Conf. 19–23 July, San Francisco, CA. New York, NY: ASME.
- Misyura SY. 2019 The influence of convection on heat transfer in a water layer on a heated structured wall. *Int. Commun. Heat Mass Transf.* **102**, 14–21. (doi:10.1016/j.icheatmasstransfer. 2019.01.010)
- Hsu CC, Su TW, Wu CH, Kuo LS, Chen PH. 2015 Influence of surface temperature and wettability on droplet evaporation. *Appl. Phys. Lett.* **106**, 141602. (doi:10.1063/1.4917291)
- Maurer G, Portugal SJ, Cassey P. 2011 Review: an embryo's eye view of avian eggshell pigmentation. *J. Avian Biol.* 42, 494–504. (doi:10.1111/j.1600-048X.2011.05368.x)
- Brewer CA, Smith WK, Vogelmann TC. 1991 Functional interaction between leaf trichomes, leaf wettability and the optical properties of water droplets. *Plant. Cell Environ.* 14, 955–962. (doi:10. 1111/j.1365-3040.1991.tb00965.x)
- Brewer CA, Nuñez CI. 2007 Patterns of leaf wettability along an extreme moisture gradient in western Patagonia, Argentina. *Int. J. Plant Sci.* 168, 555–562. (doi:10.1086/513468)
- Holder CD. 2012 The relationship between leaf hydrophobicity, water droplet retention, and leaf angle of common species in a semi-arid region of the western United States. *Agric. For. Meteorol.* 152, 11–16. (doi:10.1016/j.agrformet.2011.08.005)
- Parker AR, Lawrence CR. 2001 Water capture by a desert beetle. *Nature* 414, 33–34. (doi:10.1038/ 35102108)
- Nguyen SHT, Webb HK, Hasan J, Tobin MJ, Crawford RJ, Ivanova EP. 2013 Dual role of outer epicuticular lipids in determining the wettability of dragonfly wings. *Colloids Surf. B Biointerfaces* **106**, 126–134. (doi:10.1016/j.colsurfb.2013.01.042)
- Watson GS, Cribb BW, Watson JA. 2010 How micro/nanoarchitecture facilitates anti-wetting: an elegant hierarchical design on the termite wing. ACS Nano 4, 129–136. (doi:10.1021/ nn900869b)
- Hu HM, Watson JA, Cribb BW, Watson GS. 2011 Fouling of nanostructured insect cuticle: adhesion of natural and artificial contaminants. *Biofouling* 27, 1125–1137. (doi:10.1080/08927014.2011.637187)
- Fish FE. 2000 Biomechanics and energetics in aquatic and semiaquatic mammals: platypus to whale. *Physiol. Biochem. Zool.* **73**, 683–698. (doi:10.1086/318108)
- Wisocki PA, Kennelly P, Rivera IR, Cassey P, Hanley D. 2019 Temperature drives the evolution and global distribution of avian eggshell colour. *bioRxiv*, 559435. (doi:10.1038/s41559-019-1003-2)
- Attard MRG, Bowen J, Corado R, Hall LS, Dorey RA, Portugal SJ. 2021 Ecological drivers of eggshell wettability in birds. FigShare.