Contents lists available at ScienceDirect

# Infectious Disease Modelling

journal homepage: www.keaipublishing.com/idm

# Mathematical modelling on phase based transmissibility of Coronavirus

M. Veera Krishna<sup>a,\*</sup>, J. Prakash<sup>b</sup>

<sup>a</sup> Department of Mathematics, Rayalaseema University, Kurnool, Andhra Pradesh, 518007, India
 <sup>b</sup> Department of Mechanical Engineering Science, Faculty of Engineering and the Built Environment, University of Johannesburg, Auckland Park Kingsway Campus, Johannesburg, South Africa

### ARTICLE INFO

Article history: Received 4 April 2020 Received in revised form 23 June 2020 Accepted 28 June 2020 Available online 30 June 2020 Handling editor: Dr. J Wu

Keywords: COVID-19 Corona virus Phase based model Next generation matrix Reproduction number Virus spread

# ABSTRACT

Mathematical and epidemiological simulation plays a pivotal role in predicting, anticipating, and controlling present and future epidemics. To better understand and model the dynamics of a specific infection, researchers need to consider the influence of many variables ranging from micro-host-pathogen interactions to host-to-host encounters, and the prevailing cultural, social, economic, and local customs worldwide. As reported by the WHO, a novel corona virus (COVID-19) is identified as the etiological virus through Wuhan pneumonia for unknown etiology with Chinese administration on Jan 7, 2020. This virus is designated as an unsympathetic SARS-Cov-2 by International Commission for Taxonomy of Viruses on Feb 11, 2020. The main aim is to enlarge a phase based mathematical modelling to specify the transferability of this disease. It is developed Reservoir-individuals spreading set of connections modelling for imitating the prospective broadcast as of the infectivity foundation in the direction of the person infectivity. In view of the fact that, the Reservoir has set of connections to rigid to see the sights obviously as well as communal anxieties are concentrating on top of the spreading starting reservoir to individuals. The subsequent generation matrix methodology is endorsed towards compute the fundamental reproduction number  $(R_0)$  through the RP modelling to measure the transferability by the COVID-19. The values of  $R_0$  are estimated from reservoir to human being as well as starting individual to individual, that is to say, the accepted quantity of less important diseases this consequence from presenting a solitary contaminated personality addicted to differently susceptible inhabitants. The present model demonstrated that the spreading of COVID-19 is superior to the Middle-East pulmonary infirmity during the Middle-East nationals, analogous to harsh sensitive pulmonary infirmity, but inferior than Middle-East pulmonary infirmity within the Republic of Korea. It can also extend this study to some other countries, including Saudi Arabia, Italy, and Germany etc. The COVID-19 pandemic has become the leading societal concern. The pandemic has shown that the public health concern is not only a medical problem, but also affects society as a whole; so, it has also become the leading scientific concern.

© 2020 The Authors. Production and hosting by Elsevier B.V. on behalf of KeAi Communications Co., Ltd. This is an open access article under the CC BY-NC-ND licenses (http://creativecommons.org/licenses/by-nc-nd/4.0/).

\* Corresponding author.


*E-mail addresses*: mvkmaths@rayalaseemauniversity.ac.in, veerakrishna\_maths@yahoo.com (M.V. Krishna), jagdishp@uj.ac.za, jagdishprakash108@ gmail.com (J. Prakash).

Peer review under responsibility of KeAi Communications Co., Ltd.

https://doi.org/10.1016/j.idm.2020.06.005

2468-0427/© 2020 The Authors. Production and hosting by Elsevier B.V. on behalf of KeAi Communications Co., Ltd. This is an open access article under the CC BY-NC-ND license (http://creativecommons.org/licenses/by-nc-nd/4.0/).







# Nomenclature

Sp	Susceptible persons
$\hat{E_p}$	Exposed persons
Îp	Symptomatically infectious persons
Â <sub>p</sub>	Asymptomatically infectious persons
$\hat{R_p}$	Removed people including recovered and death persons
Ńp	The sum of quantity of persons
$\Lambda_p$	The quantity of new infected persons
$n_p$	The birth rate invariable of persons
$m_p$	The death rate invariable of persons
$1/\omega_p$	The incubation duration of persons
$\frac{1/\omega_p}{1/\omega_p}$ $\frac{1/\gamma_p}{1/\gamma_p}$ $\frac{\beta_p}{\beta_p}$	The latent duration of persons
$1/\gamma_p$	The epidemic duration of symptomatically infections of persons
$1/\gamma_p$	The epidemic duration of asymptomatically infections of persons
$\beta_p$	The diffusion rate from $I_p$ to $S_p$
$\beta_W$	The diffusion rate from W to S <sub>p</sub>
а	The retail acquires rate of the hosts in the seafood bazaar
$\mu_p$	The delaminating coefficients from $I_p$ to $S_p$
$\mu_p \\ 1/arepsilon$	The delaminating coefficients from $A_p$ to $W$
	The lifespan of the coronavirus in W
$\delta_p$	The fraction of asymptomatically infections rate of persons
K	The manifold of the spreading of $A_p$ to $I_p$
R <sub>0</sub>	The fundamental or basic reproduction number
Subscrip	ots
Н	Hosts (unknown)
р	People
Ŵ	Reservoir (virus spreading location)

#### 1. Introduction

Many patients with pneumonia of unidentified cause appeared in some medical institutions in Hubei province, China in December 2019. A new corona virus, initially named 2019-ncov, was identified as the causative agent of pneumonia. The World Health Organization (WHO) named the pneumonia caused by the new coronavirus "COVID-19." At the same time, the International Committee on Taxonomy of Viruses announced that it was calling the new corona virus severe acute respiratory syndrome corona virus 2 (SARS-CoV-2). SARS-CoV-2 is a corona virus similar to SARS-CoV and MERS-CoV. SARS-CoV first occurred from November 2002 to June 2003 in Guangdong, China, and spread to many parts of the world. MERS-CoV was found in 2012 in Saudi Arabia. Its main outbreak areas were in the Middle East and South Korea, and it occurred occasionally elsewhere. The dynamics of SARS and MERS have made some progress. At present, there are two main mathematical models of epidemiological dynamics: the deterministic model and the stochastic model.

The WHO has declared the outbreak COVID-19 as a pandemic on March 11th, 2020. As of the end of April 2020, more than 3 million COVID-19 cases and 200 thousand deaths have been reported from more than 200 countries. It is therefore important to know what to expect in terms of the growth of the number of cases, and to understand what is needed to arrest the very worrying trends. In this disruptive period of the COVID-19 pandemic, scientists are investing an unprecedented effort to try to forecast and suggest measures to mitigate the ill-fated effects of the pandemic. Although recent literature indicates that travel control and restrictions of public activities are effective in delaying the spreading of the COVID-19 epidemic in world, there is still an urgent need for greater understanding of the intrinsic dynamics and effective control methods which can offer in emergency and pandemic management.

Medicine is continuously evolving in terms of refining, revising and discovering new knowledge. This is heightened in importance and compressed in timeframe during a crisis such as the current viral outbreak of the COVID-19. The COVID-19 that originated in China, has exceeded more than 84,970 confirmed cases and over 4645 deaths since the first case was detected in December 2019. In the following weeks, the disease spread widely in China mainland and other countries, which causes global panic. To block the spread of the virus, there are some strategies such as citywide lockdown, traffic halt, community management, social distancing, and propaganda of health education knowledge that have been adopted by the governments of China and other countries in the world.

All over the world, as of June 20, 2020, there have been 8,525,042 confirmed cases of COVID-19, including 456,973 deaths, reported to WHO. The number of confirmed cases in India has 3,95,048 and 12,948 deaths; USA has 21,72,212 and 1,18,205; Brazil 978,142 and 48,742 deaths, Spain has 2,45,575 and 28,315 deaths; Italy has 2,38,011 and 34,561 deaths; Australia has risen to 7409 and 102 deaths. The WHO has termed this current epidemic as a global emergency, and it is a public health responsibility at a massive scale. Knowledge is being discovered every day, and the acquisition of it needs to continue to be validated by evidence-based processes in order to ensure its credibility and usability.

Sometime air journey from as well as to China has diminished and holders of individuals contaminated through the COVID-19 corona virus (Fig. 1) come into view all over the international, virologist, epidemiologist as well as people physical condition specialists are disturbing that the COVID-19 might ultimately turn out to be widespread in the human inhabitants as it has previously spreading ahead of the Wuhan province, here the Chinese administration has enforced a severe quarantine. Towards no advantage though as new epidemics happened in Japan, Korea, Spain as well as Northern Italy. Along through patients are being hospitalized in Germany, Austria, New Zealand in addition to the other countries at the instant of inscription. Where, it appears too not on time to include the COVID-19 by the Wuhan constituency, the epidemic has tremendously stimulated exploration on the COVID-19 itself, in conjunction with a superior sympathetic of its pathogenicity index as well as vaccine improvement.

There might be persons who should not display any understandable medicinal symptoms of the epidemic and still might be capable to spreading it. Also it is intrinsically complicated to intention individuals. Our exploration proposes that ten to thirty percent of total broadcasts might be up coming from individuals who has not developing indications. Inhibition schemes focused on that screening sign. So that averagely it is misleading a moderately huge mass of persons who might spread. That might be solitary of the causes why inhibition has unsuccessful almost universally. One of the input main invariables in mathematical model is what it called the reproduction quantity. It's the quantity of resulting holders a mean infectious individual might reason in a entirely susceptible inhabitants. If that is superior to one, infects in excess of one person. Estimations diverge a small piece. The most primitive quantities displayed that one infectious individual might infects two to two and half individuals.

It is watching near the spreading as well as characteristics of the COVID-19, this is including the harshness. The epidemic on the travel ship by Yokohama located in Japan country helping us appreciate the diseases in a restricted setting where it has the aptitude to examination everybody. Which go ahead us to deem that the infections-to-fatalities fraction on the whole transversely age groups are in the approximate of one percent this is actually age reliant. The danger is a great deal inferior in youngster age groupings as well as augments significantly for adult persons. It slowly increase beginning fifty in addition to the scratch off is sixty above, here the danger is actually elevated when caught it. A pair of holders dropped through the netting as well as very near the beginning on conceded on the infection without anyone exercitation in Italy. If it has a initial human being died in a country this meaning that it has almost certainly forgotten a mean of concerning hundred persons near smallest amount fourteen days previous who are contaminated because it has taken whereas for a individual to improve signs to acquire harsh sufficient for the individual to really pass away. In the average time contaminations will have spreading with the reproducing rates of in relation to two and furthermore it is an exponentially intensification. Through the time it found demise, it has regarding 1000 holders. Even in same fashion is observed in Spain.

December 31st 2019, the WHO, China officially is intimated of about epidemics of pneumonia of unidentified etiology (indefinite reason) spotted into Wuhan town. Hubei prefecture of China, in addition to WHO announced that a novel coronavirus (2019-nCoV), this is designated as SARS-CoV-2 through the international committee on taxonomy of viruses on 11th Feb 2020, is recognized as the contributory disease by Chinese establishment on 7th Jan 2020 (WHO report (World Health Organization, 2020)). It is reporting that the corona virus may be bat resource (Zhou et al., 2020)), in addition

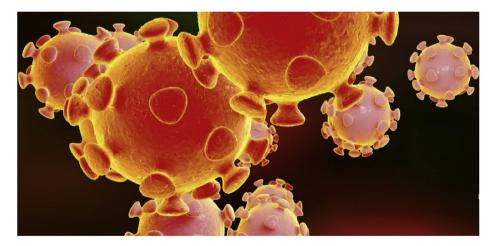


Fig. 1. COVID 19 virus.

to the transmitting of the this virus may correlated to a seafood bazaar publicity (Li et al., (Li et al., 2020) and Huang et al. (Huang et al., 2020)). The hereditary characteristics as well as a quantity of quantifiable and medicinal estimations of the infections have been indicated in recent days (Chan et al., 2020) and Zhu et al. (Zhu et al., 2019)). The potentialities for worldwide spreading though business-related air travelling have been measured (Bogoch et al., 2020)).

People physical condition apprehensions are being waged internationally resting on how numerous individuals are contaminated and suspicious. Two types of mathematical models applicable to a pandemic like COVID-19 are stochastic and SIR (susceptible-infected-recovered). Stochastic modelling entails all mathematical models with the random variable in the function assignment. That is, stochastic modelling uses random assignment for forecasting functions, which is helpful in the early stages of virus propagation. The SIR model has a reasonable predictive power applied to situations where individuals infect each other directly. However, in recent years spatial structures, and in particular network theory (as a model for road networks or fight connections) and metapopulation, have proved relevant in understanding the complexity of virus propagation. Hence, it is burning to improve a mathematical modelling to approximate the transferability as well as dynamical spirited of the transportation of the COVID-19. There are quite a few experiments concentrating on precise mathematical models (Li et al., 2020), Wu et al. (Wu et al., 2020)). Such types of investigates concentrated on evaluating the fundamental reproduction quantity by utilizing the sequential intervals as well as inherent intensification velocity (Zhao et al. (Zhao et al., 2020a) in addition with Zhao et al. (Zhao et al., 2020b)), or utilizing the regular differential equations and Markov-Chain-Monte-Carlo techniques. Nevertheless, the bat beginning and the diffusion way from the seafood bazaar to individuals are not deemed in the available modelling.

It is established that the plentiful estimations for the basic reproduction number ( $R_0$ ) of SARS-Cov-2, include mean enhancing very fast, the intensification rate determines supported on conditional or experimental holders near a particular span of time pointed out as well as near the beginning augmentation of the epidemic by China. Nevertheless, it is identifying no approximates of how the quantity  $R_0$  has distorted by Wuhan but the control estimates are introducing in behind Jan 2020 or determinates that collaboratively equipped the information inside the Wuhan to worldwide exporting holders as well as mass departure aeroplanes.

Yi-Cheng Chen et al. (Chen et al., 2020) analysed the independent cascade (IC) model for disease propagation in a random network specified by a degree distribution. By relating the propagation probabilities in the IC model to the transmission rates and recovering rates in the a time-dependent susceptible-infected-recovered (SIR) model, they have shown two approaches of social distancing that can lead to a reduction of  $R_0$ . Giulia Giordano et al. (Giordano et al., 2020) proposed a new model that predicts the course of the epidemic to help plan an effective control strategy. The results demonstrated that restrictive socialdistancing measures will need to be combined with widespread testing and contact tracing to end the ongoing COVID-19 pandemic. Kiesha Prem et al. (Prem et al., 2020) discussed to examine how changes in population mixing have affected outbreak progression in Wuhan, it is used synthetic location-specific contact patterns in Wuhan and adapted these in the presence of school closures, extended workplace closures, and a reduction in mixing in the general community. Using these matrices and the latest estimates of the epidemiological parameters of the Wuhan outbreak, they simulated the ongoing trajectory of an outbreak in Wuhan using an age-structured susceptible-exposed-infected-removed (SEIR) model for several physical distancing measures.

Ivorra et al. (Ivorra et al., 2020) developed a mathematical model for the spread of the corona virus disease. It is a new  $\theta$ -SEIHRD model (not a SIR, SEIR or other general purpose model), which takes into account the known special characteristics of this disease, as the existence of infectious undetected cases and the different sanitary and infectiousness conditions of hospitalized people. In particular, it includes a novel approach that considers the fraction  $\theta$  of detected cases over the real total infected cases, which allows studying the importance of this ratio on the impact of COVID-19. Kaihao Liang (Liang, 2020) discussed a mathematical model of infection kinetics and its analysis for COVID-19, SARS and MERS. By considering here, the growth rate and inhibition constant of infectious diseases, their propagation growth model is established. Based on the complex network theory, Fan et al. (Fan et al., 2020) established the SEIR dynamic model of 2019-ncov epidemic with incubation period, and predicted the epidemic inflection point through model parameter simulation. Based on Wuhan migration data, Yang et al. (Yang et al., 2020) estimated the number of people infected with SARS-CoV-2 in Wuhan by the number of confirmed people and found that the rate of confirmed patients in 15 cities in Hubei province was lower than that in 35 cities outside the province in terms of the mean and median. Lombardi et al. (Lombardi et al., 2020), showed that isolation of those affected and the use of personal protective equipment (PPE) were the mainstay to block transmission of this pathogen, which was presumed through respiratory droplets. Fanelli and Piazza (Fanelli & Piazza, 2020) analysed the temporal dynamics of the corona virus disease 2019 outbreak in China, Italy and France.

Keeping the above mentioned facts, as a new infectious disease, the transmission mechanism of COVID-19 is not yet clear. Although SARS-CoV-2 is a kind of corona virus similar to SARS-CoV and MERS-CoV, there are immobile numerous questions to be investigated about its infectious characteristics. In order to have an accurate prediction in a mathematical model, it is imperative to obtain a precise estimation of the involved parameters. Data fitting is the process of adjusting models to data and analyzing the accuracy of the fit. For reliable parameter estimation, it is critical to implement an accurate and transparent protocol for counting the number of infected, deceased, and recovered cases and for unifying different protocols at the international level. Therefore, in this paper, we developed a Reservoir-People (RP) spreading network model. The next generation matrix approach was adopted to calculate the basic reproduction number ( $R_0$ ) from the RP model to assess the spreading of the COVD 19.

#### 2. Development of mathematical model

It is developing a Reservoir-People (RP) diffusion network modelling for simulation. The capacity broadcast from the infectious resource (presumably exist bats) towards the individual infections. In view of the fact that, the Bats-Hosts-Reservoir network (Chen et al. (Tian-Mu et al., 2020)) is inflexible to investigate obviously as well as community apprehensions are concentrating on the broadcast from Seafood Bazaar (reservoir) to citizens, it is simplifying the representation as Reservoir-People (RP) broadcast network modelling, and the quantity  $R_0$  is evaluated by supported on the RP modelling to considered the spread by the COVID 19 (Fig. 2).

The COVID-19 in reservoir (the virus spreading location) is designated as *W*. It is presumed that put up for sales and purchases pace of the hosts in the seafood market is *a*, as well as that the frequency of COVID-19 inside the purchases is  $I_H/N_H$ , Hence, the rates of the COVID-19 by *W* foreign from the hosts is  $aW(I_H/N_H)$  here,  $N_H$  is the sum of quantity of hosts. It is in addition presumed that symptomatically infectious citizens as well as asymptomatically infectious individuals might exported the COVID-19 into *W* within the rates of  $\mu_p$  in addition to  $\mu_p$ , even though that presumption may occurs into a little possibility. The COVID-19 in *W* is subsequently disappear the *W* partition at a pace of eW, here 1/e is the life span of the COVID-19.

The citizens are partitioned into 5 compartments:  $S_p$ ,  $E_p$ ,  $I_p$ ,  $A_p$ , and  $R_p$ . It is defined  $A_p = n_p \times N_p$  in this modelling. The incubation duration as well as latent duration of human being infections is designated as  $1/\omega_p$  as well as  $1/\omega_p$ . The epidemic duration of  $I_p$  as well as  $A_p$  is designated as  $1/\gamma_p$  and  $1/\gamma_p$ . The fraction of asymptomatically infections is designated as  $\delta_p$ . The  $S_p$  is infected by adequate in touch with W addition to  $I_p$ , additionally the diffusion rates are designated as  $\beta_W$  and  $\beta_p$ , respectively. It is in addition presumed that the spread of  $A_p$  is K multiple times as of  $I_p$ , here  $0 \le K \le 1$ .

The reported cases of COVID-19, are composed by the previous investigations from a publishing documentation. It is reporting by Li et al. (Li et al., 2020), the inception day of the initial holder is on 7th Dec 2019, as well as the seafood bazaar is remains closing on 1st Jan 2020 (Chen et al. (Tian-Mu et al., 2020)). The outbreak curvature from 7th Dec 2019 to 1st Jan 2020 is brought together for present research, in addition to the simulating time stage is one day. It is presumed that, the COVID-19 may be foreign towards the seafood bazaar in a diminutive instant. Hence, it is introduced to the additional presumptions as the following. The broadcast network of bats-host is ignored. It is settled the preliminary quantity of *W* as subsequent impulse function, importation = impulse (n,  $t_0$ ,  $t_i$ ). In the function, n,  $t_0$ ,  $t_i$  referred to imported quantity of the COVID-19 to the seafood bazaar, initial time of the simulating, as well as the period of the immigration. As a consequence, the BHRP modelling is simplifying as RP modelling and is demonstrated like of the following,

$$\frac{dS_p}{dt} = A_p - m_p S_p - \beta_p S_p (I_p + KA_P) - \beta_W S_p W$$
<sup>(1)</sup>

$$\frac{dE_p}{dt} = \beta_p S_p (I_p + KA_p) + \beta_W S_p W - (1 - \delta_p) \omega_p E_p - \delta_p \omega_p E_p - m_p E_p$$
<sup>(2)</sup>

$$\frac{dI_p}{dt} = (1 - \delta_p) \,\omega_p E_p - (\gamma_p + m_p) I_p \tag{3}$$

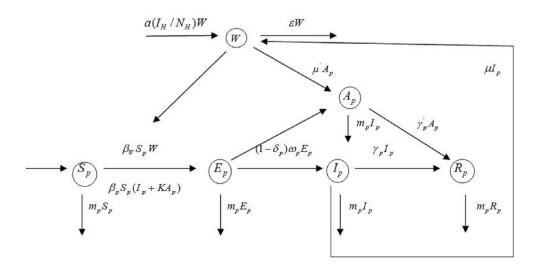


Fig. 2. Reservoir - People Spreading network model.

$$\frac{dA_p}{dt} = \delta_p \dot{\omega_p} E_p - (\dot{\gamma_p} + m_p) A_p \tag{4}$$

$$\frac{dR_p}{dt} = \gamma_p I_p + \dot{\gamma_p} A_p - m_p R_p \tag{5}$$

$$\frac{dW}{dt} = \mu_p A_p + \dot{\mu_p} A_p - \varepsilon W \tag{6}$$

At the epidemic duration, the usual birth velocity in addition to demise velocity in the inhabitants is in a qualified near to the ground stage. In the model, individuals and COVID-19 include dissimilar measurements. Emanated from our earlier exploration (Chen et al., 2014)), the following situates to execute the normalization,

$$\begin{split} s_p &= \frac{S_p}{N_p}, \ e_p = \frac{E_p}{N_p}, \ i_p = \frac{I_p}{N_p}, \ a_p = \frac{A_p}{N_p}, \ r_p = \frac{R_p}{N_p}, \ w = \frac{\varepsilon W}{\mu_p N_p}, \\ b_W &= \frac{\beta_W \mu_p N_p}{\varepsilon}, \ \mu_p = c \mu_p, \ b_p = \beta_p N_p \end{split}$$

According to the normalizing process, parameter c stands to the qualified shedding coefficient of  $A_p$  comparison to  $I_p$ . The normalized equations are for the modelling is as following,

$$\frac{ds_p}{dt} = n_p - m_p s_p - b_p s_p (i_p + Ka_P) - b_W s_p w \tag{7}$$

$$\frac{de_p}{dt} = b_p s_p (i_p + Ka_p) + b_W s_p w - (1 - \delta_p) \omega_p e_p - \delta_p \omega_p e_p - m_p e_p$$
(8)

$$\frac{d\iota_p}{dt} = (1 - \delta_p) \,\,\omega_p e_p - (\gamma_p + m_p)i_p \tag{9}$$

$$\frac{da_p}{dt} = \delta_p \dot{\omega_p} e_p - \left(\dot{\gamma_p} + m_p\right) a_p \tag{10}$$

$$\frac{dr_p}{dt} = \gamma_p i_p + \gamma_p a_p - m_p r_p \tag{11}$$

$$\frac{dw}{dt} = \varepsilon (i_p + ca_p - w) \tag{12}$$

The spreading of the COVID-19 established on the RP modelling, it is utilized  $R_0$  to this. Conventionally,  $R_0$  is determined as the anticipated quantity of derivative infections that outcome from presenting a sole infectious person into another susceptible inhabitants. Suppose the quantity  $R_0 > 1$ , the epidemic might appear to mind. If quantity  $R_0 < 1$ , the epidemics might towards closing stages. The quantity  $R_0$  is presumed from the present modelling through the subsequent generation matrix method (Cui et al. (Cui et al., 2020)). The invariables are calculated approximately incorporated on the subsequent piece of evidences as well as presumptions.

The average incubation duration is 5.20 days (95% confidence interval: 4.10–7.00). It is settled the identical quantity (5.20 days) of the incubation duration in addition to the latent phase in current research. Consequently,  $\omega_p = \omega_p^2 = 0.1923$ .

From the accessible information that, there is an average five day obstruction from symptoms inception to disclosure or hospital admission of each case set. The period from infirmity inception to earliest therapeutic visiting in favour of the 65 people affected with infirmity inception earlier than Jan 16th 2020 is approximated to encompass and an average of 5.80 days (95% confidence interval: 4.50–7.50). Consequently, it is presumed that the infectious duration of the holders as 5.80 days. Then,  $\gamma_p = 0.1923$ .

In sight of the details that there is no information on the fraction of asymptomatically infections of the COVID-19, it is simulating the foundation procession quantity of fraction of 0.50 ( $\delta_p = 0.50$ ).

Also, there is no confirmation concerning the spreading of asymptomatically infections, it is presumed that which is 0.5 multiple times those of symptomatically infections (K = 0.5), this is the analogous quantity as powerful influence (Longini et al. (Longini et al., 2005)). It is presumed that the qualified detaching rate of  $A_p$  comparison to  $I_p$  is 0.50. Thus, c = 0.50.

In view of the piece of information that, Jan 14, 2020, in China, Wuhan City has been strengthening the human body warmth recognition of traveller's departure Wuhan near terminals of airports, railway and extended-distance bus stations, as well as all types of passenger connections. Seeing that of Jan 17, 2020 a sum of virtually 0.30 million individuals have been experimented for body warmth. Especially, in Wuhan, there is concerning 2.87 million transportable inhabitants. It is presumed that there is 0.10 million individuals stirring away to Wuhan city for each date since Jan 10, 2020, as well as it believed

..

that such quantity might grow awaiting 24th Jan 2020. Which is the meaning of that 2.87 million might travel out from Wuhan city in concerning 14 days. Hence, it is settled the stirring quantity of 0.2 million for each day into current modelling. As the residents of Wuhan is regarding eleven million near the ending of 2018, the rapidity of citizens travelled away as of Wuhan city might be 0.018 for every day. Nevertheless, it is presumed that the customary inhabitant's freedom of movement before Jan 1st<sup>-</sup> 2020 is 0.1 multiple times seeing that after Jan 10th<sup>-</sup> 2020. Hence, it is settled the rapidity of citizens stirring into as well as moving away starting Wuhan city as 0.0018 for each day ( $n_p = m_p = 0.0018$ ).

The invariables  $b_p$  as well as  $b_W$  were approximated by fitted the modelling within the compiled information.

On the commencement of the simulation, it is presumed that the incidence of the COVID-19 inside the reservoir is 1/ 100,000.

While the COVID-19 is a ribonucleic acid disease, it is presumed that it might be passed away through the atmosphere in a diminutive instant, but it may perhaps be continue for a more time ten days within the unidentified hosts by the market place. It is presumed that  $\varepsilon = 0.1$ .

We supposed that the incubation period  $(1/\omega_p)$  was the same as latent period  $(1/\omega_p)$  of individual infections, hence  $\omega_p = \omega_p$ . Established on the equalities of present modelling, it might to acquired the disease free equilibrium point as,

and

$$V^{-1} = \begin{pmatrix} a_1 & 0 & 0 & 0 \\ a_2 & a_3 & 0 & 0 \\ a_4 & a_5 & a_6 & 0 \\ a_7 & a_8 & a_9 & a_{10} \end{pmatrix}$$
(14)

where,

$$\begin{aligned} a_1 &= \frac{1}{\omega_p + m_p}, \ a_2 &= \frac{(1 - \delta_p) \,\omega_p}{(\omega_p + m_p) \,(\gamma_p + m_p)}, \ a_3 &= \frac{1}{\gamma_p + m_p}, \ a_4 &= \frac{\delta_p \,\omega_p}{(\omega_p + m_p) \,\left(\dot{\gamma_p} + m_p\right)} \\ a_5 &= 0, \ a_6 &= \frac{1}{\gamma_p' + m_p}, \ a_7 &= \frac{(1 - \delta_p) \,\mu \,\omega_p}{\varepsilon(\omega_p + m_p) \,(\gamma_p + m_p)} + \frac{\delta_p \,\mu' \,\omega_p}{\varepsilon(\omega_p + m_p) \,\left(\dot{\gamma_p'} + m_p\right)}, \\ a_8 &= \frac{\mu}{\varepsilon(\gamma_p + m_p)}, \ a_9 &= \frac{\mu'}{\varepsilon(\dot{\gamma_p'} + m_p)}, \ a_{10} &= \frac{1}{\varepsilon}. \end{aligned}$$

Through the subsequent generating matrix technique, it is obtained the next generating matrix as well as the quantity  $R_0$  for this modelling as,

$$R_0 = \rho \ Q \ V^{-1} = \frac{\Lambda_p}{m_p} \left( \beta_p a_2 + \beta_p K a_4 + \beta_W a_7 \right)$$
(16)

The quantity  $R_0$  of the normalizing RP modelling is as of the following,

$$R_{0} = \frac{n_{p}}{m_{p}} \left( b_{p} \frac{(1-\delta_{p}) \omega_{p}}{\left(\left(1-\delta_{p}\right) \omega_{p} + \delta_{p} \omega_{p}^{'} + m_{p}\right) \left(\gamma_{p} + m_{p}\right)} + Kb_{p} \frac{\delta_{p} \omega_{p}^{'}}{\left(\left(1-\delta_{p}\right) \omega_{p} + \delta_{p} \omega_{p}^{'} + m_{p}\right) \left(\gamma_{p}^{'} + m_{p}\right)} + b_{W} \frac{c \ \delta_{p} \ \omega_{p}^{'}}{\left(\left(1-\delta_{p}\right) \omega_{p} + \delta_{p} \omega_{p}^{'} + m_{p}\right) \left(\gamma_{p}^{'} + m_{p}\right)} \right)$$

$$(17)$$

Berkeley Madonna 8.3.18 (BM) (Chen et al. (Tian-Mu et al., 2020)) is utilized in favour of the curve fitting, in addition to the fourth-order Runge–Kutta numerical technique along with forbearance position near 0.001, is engaged to execute the

curvature fitting, whereas the curve fitting is in progress, BM exhibits the roots mean squares deviation within the information as well as most excellent run as a result faraway. The factor of perseverance ( $R^2$ ) is applied to measure the integrity-ofrobust. The software statistical package for social sciences 13 is engaged to estimate the value of  $R^2$ , the relevant profiles plotted form Mathematica 10.4.

#### 3. Results and discussion

The computational results said that the normalized RP modelling equipped glowing to the reporting COVID-19 casing information (p < 0.001) (Figs. 3–5). Comparison of reported and simulated data has been seen in Table 1. The quantity of  $R_0$  was evaluated of 2.52, 3.65 and 1.12 from repository to individual, in addition as 3.72, 5.24 and 1.54 from individual to individual. From individual to individual this means that the accepted quantity of secondary resultant infections that outcome from introduce a particular infected personal into an other susceptible residents was 3.72, 5.24 and 1.54 in China, USA and India respectively.

It is developing RP spreading model, this taking into account the paths as of reservoir to individual as well as from individual to individual of COVID-19 accordingly. It was utilized the modelling to fitting the indicated information by WHO. The simulation upshots demonstrated that, the quantity  $R_0$  of COVID-19 is 3.58 starting individual to individual. Previous results demonstrated that the quantity  $R_0$  of COVID-19 is 2.68 (95% confidence interval: 2.47–2.86) (Wu et al. (Wu et al., 2020)). The other investigation displayed that the quantity  $R_0$  of COVID-19 is 2.20 (95% confidence interval: 1.40–3.90) (Li et al. (Li et al., 2020)).

The different values might be due to the different methods. The techniques in these, Li et al. (Li et al., 2020) were utilized on the foundation of outbreak intensification pace of the plague curvature as well as the sequential intermission. Also present outcomes depicts that the quantity  $R_0$  of COVID-19 was 2.52, 3.65 and 1.12 from repository to individual this is lesser than that of individual to individual. Hence the spreading direction is essentially commencing individual to individual slightly than starting repository to individual within the near beginning phase of the spreading in China, USA and India. However, these outcomes are established on the frontier information from a disseminated bibliography, as well as this could not display the genuine circumstances near the starting phase of the spreading. It has been demonstrated that, the quantity  $R_0$  of SARS is concerning 2.7–3.4 or 2.0–4.0 by HongKong, China (Riley et al. (Riley et al., 2003) and Dye and Gay (Dye & Gay, 2003)). The other study briefed that the quantity  $R_0$  of SARS is regarding 2.10 in HongKong, China, 2.70 in Singapore, as well as 3.80 by Beijing, China (Zhou as well as Yan (Zhou & Yan, 2003)). Hence, this believed that the customarily satisfactory mean quantity of  $R_0$  for SARS may be 2.90 (Peak et al., (Peak et al., 2017)). The spreading of the MERS is greatly lesser than SARS. The indicated quantity of  $R_0$  for MERS is as regards 0.80–1.30 (Cauchemez et al. (Cauchemez et al., 2014)), through the individual to individual spreading of the virus concerning 0.60 or 0.90 by the Middle-East nations (Breban et al. (Breban et al., 2013)). Nevertheless, MERS has a elevated spreading in the disease by the democracy of Korea along with the quantity  $R_0$  of 2.50–7.20 (Xia et al. (Xia et al., 2015) and Zhang et al. (Zhang et al., 2017)).

Therefore, the spreading of COVID-19 may be superior than MERS inside the Middle East nations, analogous in the trend of SARS, excluding inferior than MERS transmitting in the democracy of Korea. Towards include the spreading of the COVID-19, it is significant to diminishes  $R_0$ . Accordingly towards the equation of  $R_0$  presumed from the developed RP modelling,  $R_0$  is

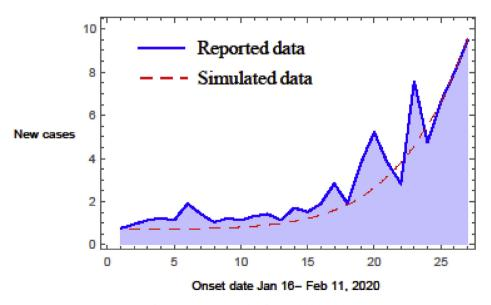


Fig. 3. Curve Fitting results of RP model (China).

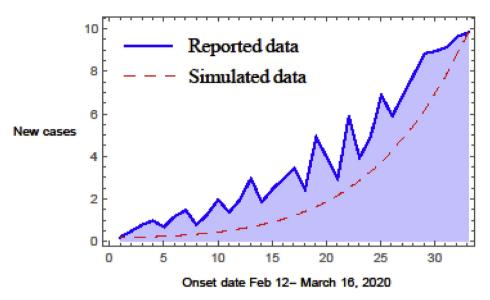


Fig. 4. Curve Fitting results of RP model (USA).

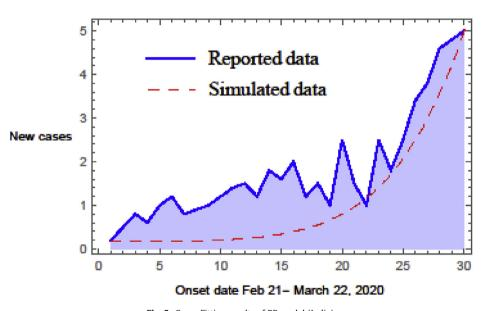


Fig. 5. Curve Fitting results of RP model (India).

Table 1	
Comparison of reported and simulated data.	

S.No.	Country	Reported data R <sub>0</sub>	Simulated data Reservoir to person R <sub>0</sub>	Expected number of derived infections From person to person
1	China	0.5120	2.52	3.69
2	USA	0.6588	3.65	5.24
3	India	0.2556	1.12	1.54

interrelated to numerous parameters, namely,  $b_p$ ,  $b_W$ , as well as  $\gamma$ . Implementation of the actions they as putting masks as well as growing social distance might reduced the  $b_p$ , the involvement that seal the reservoir might diminishes the  $b_W$ , and condense the interval form symptoms commencement to be diagnosing might reduce  $1/\gamma$ . Every one of that implementation of the actions might reduce the effectual reproduction quantity in addition to be useful to be in command of the spreading.

# 3.1. Limitations of the study

There are numerous parametric in RP modelling; some constraints survive within the investigation.

- 1. It has not used the comprehensive information of the COVID-19 in the direction of performance the assessment in its place of employing the information. It is simulated the normal record for the contamination that the percentage of asymptomatically infectivity is fifty percent, as well as the spreading of asymptomatically infections is shared of that of symptomatically infections, these are dissimilar to individuals of MERS in addition to SARS. This was recognized that the fraction of asymptomatically infections of MERS as well as SARS was lesser than ten percent.
- 2. The constraints of inhabitant's locomotion were not beginning of precise information set.
- 3. Because, there was not available information of the preliminary occurrence of the corona virus form the repository, it is presumed the preliminary quantity of 1/100,000. That presumption may show the way to the recreation been underneath or over-approximated.
- 4. We are not considered the altering pace for the personal's movement (they were on wearing pretences, growing social detachment, as well as no journey to China, USA and other infectious countries).
- 5. The inference of immigration of the covid-19 may not be accurate.

The above constraints will pilot to the ambiguity of present consequences. Moreover, the accurateness as well as the strength of the judgment should be improved if the modelling robust the primary-hand over information on the inhabitants motility in addition to the information on the expected history, the character of epidemiological diseases, as well as the spreading machinery of the COVID 19.

# 4. Conclusions

We developed a phase based mathematical model for spreading COVID-19 throughout the world. It is concentrated only for the spreading of COVID-19 inside China, USA and India. The conclusions are made as the following. The spreading of COVID-19 capacity is superior than MERS into the Middle East nationals, comparable to SARS, since lesser than MERS inside the Korea. The basic reproduction number  $R_0$  is estimated based on restricted data. The supplementary information is required to estimate the spreading virus precisely. However, this learning was still subject to limitations. This phase based model might be useful to another particular-region/towns/national, or be constructed addicted to single manifold-scrap modelling for modelling multiple particular-region//towns/nationals circumstance. This modelling might be built-into every day information when supplementary particulars are available. These numerical results have shown that, they are on the verge of COVID-19 outbreaks on Mach 22, 2020. It can also extend this study to some other countries, including Saudi Arabia, Italy, and Germany etc.

# **Declaration of competing interest**

The authors have not conflict of interest in this manuscript.

#### References

- Bogoch, I. I., Watts, A., Thomas-Bachli, A., Huber, C., Kraemer, M. U. G., & Khan, K. (2020). Pneumonia of unknown etiology in Wuhan, China: Potential for international spread via commercial air travel. *Journal of Travel Medicine*10.1093/jtm/taaa008.
- Breban, R., Riou, J., & Fontanet, A. (2013). Inter human transmissibility of Middle East respiratory syndrome corona virus: Estimation of pandemic risk. Lancet, 382, 694–699.

Cauchemez, S., Fraser, C., Van Kerkhove, M. D., Donnelly, C. A., Riley, S., & Rambaut, A. (2014). Middle East respiratory syndrome coronavirus: Quantification of the extent of the epidemic, surveillance biases, and transmissibility. *The Lancet Infectious Diseases*, 14, 50–56.

Chan, J. F., Yuan, S., Kok, K. H., To, K. K., Chu, H., & Yang, J. (2020). A familial cluster of pneumonia associated with the 2019 novel corona virus indicating person to person transmission: A study of a family cluster. *Lancet*10.1016/S0140-6736(20)30154-9.

Chen, T., Leung, R. K., Zhou, Z., Liu, R., Zhang, X., & Zhang, L. (2014). Investigation of key interventions for shigellosis outbreak control in China. PloS One, 9, Article e95006.

Chen, Y.-C., Lu, P.-E., Chang, C.-S., & Liu, T.-H. (April 2020). A time-dependent SIR model for COVID-19 with undetectable infected persons. http://gibbs1.ee.nthu. edu.tw/A\_TIME\_DEPENDENT\_SIRMODEL\_FOR\_COVID19.PDF.

Cui, J. A., Zhao, S., Guo, S., Bai, Y., Wang, X., & Chen, T. (2020). Global dynamics of an epidemiological model with acute and chronic HCV infections. *Applied Mathematics Letters*, 103, 106203.

Dye, C., & Gay, N. (2003). Epidemiology, modeling the SARS epidemic. Science, 300, 1884-1885.

Fanelli, D., & Piazza, F. (2020). Analysis and forecast of COVID-19 spreading in China, Italy and France, Chaos. Solitons Fractals, 134(3), 109-131.

Fan, R., Wang, Y., Luo, M., et al. (2020). SEIR-based novel pneumonia transmission model and inflection point prediction analysis. Journal of University Electron Science Technique, 2(1-6).

Giordano, G., Blanchini, F., Bruno, R., Colaneri, P., Di Filippo, A., Di Matteo, A., & Colaneri, M. (2020). Modelling the COVID-19 epidemic and implementation of population-wide interventions in Italy. *Nature Medicine Letters*10.1038/s41591-020-0883-7.

Huang, C., Wang, Y., Li, X., Ren, L., Zhao, J., & Hu, Y. (2020). Clinical features of patients infected with 2019 novel corona virus in Wuhan, China. Lancet10.1016/ S0140-6736(20)30183-5.

Ivorra, B., Ferrández, M. R., Vela-Pérez, M., & Ramos, A. M. (2020). Mathematical modeling of the spread of the corona virus disease 2019 (COVID-19) taking into account the undetected infections. The case of China. Communications in Nonlinear Science and Numerical Simulation, 88, 10530310.1016/10.1016/j. cnsns.2020.105303.

- Liang, K. (2020). Mathematical model of infection kinetics and its analysis for COVID-19, SARS and MERS. Infection, Genetics and Evolution, 8210.1016/j. meegid.2020.104306, 104306.
- Li, Q., Guan, X., Wu, P., Wang, X., Zhou, L., & Tong, Y. (2020). Early transmission dynamics in Wuhan, China, of novel corona virus infected pneumonia. New England Journal of Medicine 10.1056/NEJMoa2001316.
- Lombardi, A., Bozzi, G., Mangioni, D., et al. (2020). Duration of quarantine in hospitalized patients with severe acute respiratory syndrome coronavirus 2 (SARS-CoV-2) infection: A question needing an answer. *Journal of Hospital Infection*, 3.
- Longini, I. M., Jr., Nizam, A., Xu, S., Ungchusak, K., Hanshaoworakul, W., & Cummings, J. D. A. (2005). Containing pandemic influenza at the source. Science, 309, 1083–1087.
- Peak, C. M., Childs, L. M., & Grad, Y. H. (2017). Comparing non-pharmaceutical interventions for containing emerging epidemics. Proceedings of the National Academy of Sciences of the United States of America, 114, 4023–4028.
- Prem, K., Liu, Y., Russell, T. W., Kucharski, A. J., Eggo, R. M., & Davies, N. (2020). The effect of control strategies to reduce social mixing on outcomes of the COVID-19 epidemic in Wuhan, China: A modelling study. Lancet Public Health, 5, e261–27010.1016/S2468-2667(20)30073-6, 2020.
- Riley, S., Fraser, C., Donnelly, C. A., Ghani, A. C., Abu-Raddad, L. J., & Hedley, A. J. (2003). Transmission dynamics of the etiological agent of SARS in Hong Kong: Impact of public health interventions. *Science*, 300, 1961–1966.
- Tian-Mu, C., Rui, J., Wang, Q.-P., Zhao, Z.-Y., Cui, J.-A., & Yin, L. (2020). A mathematical model for simulating the phase-based transmissibility of a novel coronavirus. *Infectious Diseases of Poverty*, 9(24), 2–810.1186/s40249-020-00640-3.
- World Health Organization. (2020). Corona virus, world health organization, cited january 19. Available: https://www.who.int/health-topics/coronavirus.
   Wu, J. T., Leung, K., & Leung, G. M. (2020). Now casting and forecasting the potential domestic and international spread of the 2019-nCoV outbreak originating in Wuhan, China: A modelling study. *Lancet*10.1016/S0140-6736(20)30260-9.
- Xia, Z. Q., Zhang, J., Xue, Y. K., Sun, G. Q., & Jin, Z. (2015). Modeling the transmission of Middle East respirator syndrome Corona virus in the Republic of Korea. Plos One, 10, Article e0144778.
- Yang, Z., Yuan, Z., & Jia, Z. (2020). Estimating the number of people infected with COVID-19 in Wuhan based on migration data. *Journal of University Electron Science Technique*, 2(1-9).
- Zhang, X. S., Pebody, R., Charlett, A., de Angelis, D., Birrell, P., & Kang, H. (2017). Estimating and modelling the transmissibility of Middle East respiratory syndrome Corona Virus during the 2015 outbreak in the Republic of Korea. *Influenza Other Respir Viruses*, 11, 434–444.
- Zhao, S., Lin, Q., Ran, J., Musa, S. S., Yang, G., & Wang, W. (2020). Preliminary estimation of the basic reproduction number of novel corona virus (2019-nCoV) in China, from 2019 to 2020: A data-driven analysis in the early phase of the outbreak. *International Journal of Infectious Diseases*10.1016/j.ijid.2020.01. 050.
- Zhao, S., Musa, S. S., Lin, Q., Ran, J., Yang, G., & Wang, W. (2020). Estimating the unreported number of novel corona virus (2019-nCoV) cases in China in the first half of january 2020: A data-driven modelling analysis of the early outbreak. *Journal of Clinical Medicine*10.3390/jcm9020388.
- Zhou, G., & Yan, G. (2003). Severe acute respiratory syndrome epidemic in Asia. Emerging Infectious Diseases, 9, 1609-1610.
- Zhou, P., Yang, X. L., Wang, X. G., Hu, B., Zhang, L., & Zhang, W. (2020). A pneumonia outbreak associated with a new corona virus of probable bat origin. Nature10.1038/s41586-020-2012-7.
- Zhu, N., Zhang, D., Wang, W., Li, X., Yang, B., & Song, J. (2019). A novel corona virus from patients with pneumonia in China. New England Journal of Medicine10.1056/NEJMoa2001017, 2020.