COVID-19



Parkinson's disease and COVID-19: a systematic review and meta-analysis

Reza Jalili Khoshnood¹ · Alireza Zali¹ · Arash Tafreshinejad¹ · Mahsa Ghajarzadeh^{2,3} · Narges Ebrahimi⁴ · Saeid Safari¹ · Omid Mirmosayyeb^{5,6}

Received: 30 October 2021 / Accepted: 12 November 2021 / Published online: 17 November 2021 © Fondazione Società Italiana di Neurologia 2021, corrected publication 2021

Abstract

Background Patients with Parkinson's disease (PD) are at higher risk of COVID-19 infection as most of them are at older age. The goal of this study is to update the pooled prevalence of COVID-19 infection in patients with PD.

Methods Two researchers systematically searched PubMed, Scopus, EMBASE, Web of Science, Google Scholar, and also gray literature including references of the included studies which were published before September 2021. We extracted data regarding the total number of participants, first author, publication year, the country of origin, mean age, number with COVID-19, symptoms, hospitalization, and death.

Results We found 1693 articles by literature search; after deleting duplicates, 798 remained. Thirty articles remained for meta-analysis. The pooled prevalence of COVID-19 infection in PD cases was 5% (95%CI: 4–6%) ($I^2 = 98.1\%$, P < 0.001). The pooled prevalence of fever in cases with PD was 4% (95%CI: 2–6%) ($I^2 = 96\%$, P < 0.001). The pooled prevalence of cough in cases with PD was 3% (95%CI: 2–4%) ($I^2 = 95.9\%$, P < 0.001). The pooled prevalence of hospitalization in cases with COVID-19 infection was 49% (95%CI: 29–52%) ($I^2: 93.5\%$, P < 0.001). The pooled prevalence of mortality in COVID-19 cases was 12% (95%CI: 10–14%) ($I^2 = 97.6\%$, P < 0.001).

Conclusion The results of this systematic review and meta-analysis show that the pooled prevalence of COVID-19 infection in PD cases is 5% besides hospitalization and mortality rates which are 49% and 12%.

Keywords COVID-19 · Parkinson's disease · Prevalence

Saeid Safari drsafari.s@gmail.com

- ¹ Functional Neurosurgery Research Center, Shohada Tajrish Neurosurgical Comprehensive Center of Excellence, Shahid Beheshti University of Medical Sciences, Tehran, Iran
- ² Multiple Sclerosis Research Center, Neuroscience Institute, Tehran University of Medical Sciences, Tehran, Iran
- ³ Universal Council of Epidemiology (UCE), Universal Scientific Education and Research Network (USERN), Tehran University of Medical Sciences, Tehran, Iran
- ⁴ School of Medicine, Isfahan University of Medical Sciences, Isfahan, Iran
- ⁵ Department of Neurology, School of Medicine, Isfahan University of Medical Sciences, Isfahan, Iran
- ⁶ Isfahan Neurosciences Research Center, Isfahan University of Medical Sciences, Isfahan, Iran

Introduction

The new coronavirus was first introduced in December 2019, and now, it is in pandemic stage [1]. The most frequent manifestations are fever, cough, and malaise while underlying diseases, advanced age, and medications play an important role in prognosis [2]. Following Alzheimer's disease, Parkinson's disease (PD) is the second common neurodegenerative disease which could have a negative effect on COVID-19 prognosis in affected cases [3]. The prevalence of PD is between 113 and 873 cases per 100,000 people and is higher in Europe and lowest in Asia [4]. As the patients with PD are elderlies and they have underlying diseases, they are at higher risk of developing COVID-19 and quarantine will affect the presence of the symptoms [5].

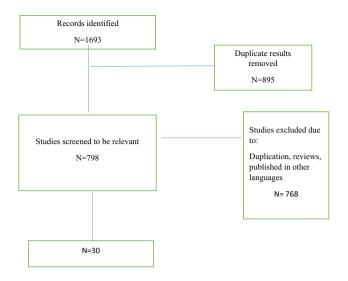


Fig. 1 Flow diagram summarizing the selection of eligible studies

Up to now, systematic reviews and meta-analysis have been done and reported various pooled prevalence of COVID-19 infection in patients with PD. The goal of this study is to update the pooled prevalence of COVID-19 infection in patients with PD.

Methods

Two researchers systematically searched PubMed, Scopus, EMBASE, Web of Science, Google Scholar, and also gray literature including references of the included studies which were published before September 2021.

The search strategy was as follows:

("Idiopathic Parkinson Disease" OR "Lewy Body Parkinson Disease" OR ("Parkinson Disease" AND Idiopathic) OR ("Parkinson Disease" AND "Lewy Body") OR ("Parkinson Disease" AND Idiopathic) OR "Parkinson Disease" OR "Idiopathic Parkinson Disease" OR "Lewy Body Parkinson Disease" OR "Primary Parkinsonism" OR (Parkinsonism AND Primary) OR "Paralysis Agitans" OR Parkinson) AND ("COVID 19" OR "COVID-19 Virus Disease" OR "COVID 19 Virus Disease*" OR "COVID-19 Virus Disease*" OR (Disease AND "COVID-19 Virus") OR ("Virus Disease" AND COVID-19) OR "COVID-19 Virus Infection*" OR "COVID 19 Virus Infection" OR (Infection AND "COVID-19 Virus") OR ("Virus Infection" AND COVID-19) OR "2019-nCoV Infection" OR "2019 nCoV Infection*" OR (Infection AND 2019-nCoV) OR "Coronavirus Disease-19" OR "Coronavirus Disease 19" OR "2019 Novel Coronavirus Disease" OR "2019 Novel Coronavirus Infection" OR "2019-nCoV Disease" OR "2019 nCoV Disease" OR "2019-nCoV Diseases" OR (Disease AND 2019-nCoV) OR "COVID19" OR

Basic characteristics of included studies

Table 1

| Author | Year | Year Country | Type. Study Total. PD Number. Covid ¹ | Total. PD | Number. Covid ¹ | Number confirm Number PCR ² | Ag Case ³ | Age. SD_Case | Female Case | Male Case | Disease. Duration case | Disease. Duration. SD Case | Fever | Cough | Dyspnea | Hospital- ized | Death | NOS Quality assessment |
|-------------------------------|------|--------------|---|-----------|-------------------------------|---|----------------------|-----------------|----------------|-----------|------------------------------|----------------------------------|-------|-------|---------|-------------------|-------|---------------------------|
| Heng Zhai [7] | 2021 | China | Retrospec- tive cohort | 10 | 10 | 10 | 72.1 | 11.46 | 7 | 3 | 8.6 | 5.9 | 8 | 10 | 3 | 10 | 3 | 5/9 |
| Lynda Nwabuobi 2021 [8] | 2021 | NSA | Retrospec- tive cohort | 25 | 25 | 25 25 | Median: 82 | IQR: 73–88 | 9 | 19 | NR | NR | 12 | 11 | NR | 17 | ~ | 5/9 |
| Raphael Scherbaum [9] | 2021 | Germany | Cross- sectional | 64,434 | 693 | 693 693 | NR | NR | NR | NR | NR | NR | NR | NR | NR | NR | 245 | 8/10 |
| Mehri Salari [10] 2021 | 2021 | Iran | Cross- sectional | 647 | 73 | 73 73 | 60.57 | 12.46 | NR | NR | NR | NR | 30 | 26 | 16 | 10 | NR | 6/10 |
| Ana C. Tahira [11] | 2021 | Brazil | Cross- sectional | 182 | 35 | 35 35 | NR | NR | NR | NR | NR | NR | NR | NR | NR | 25 | 14 | 5/10 |
| Maria Buc- cafusca [12] | 2021 | Italy | Cohort | 12 | 12 | 12 | 73.33 | 10.73 | 9 | 9 | 13.5 | 6.34 | 4 | 7 | - | 6 | 0 | 5/9 |
| Raminder Parihar 2021 [13] | 2021 | NSA | Cross- sectional | 70 | 53 | 53 53 | Mean: 78.7 | IQR: 12 | 22 | 31 | NR | NR | NR | NR | NR | NR | 19 | 5/10 |
| Valentina Leta [14] | 2021 | UK | Cross- sectional | 27 | 27 | 27 | 59 | 12.7 | 11 | 16 | 9.2 | 7.8 | NR | NR | NR | 6 | NR | 5/10 |
| Mehri Salari [15] 2021 | | Iran | Cross- sectional | 87 | 87 | NR | 75.8 | 7.3 | NR | NR | NR | NR | NR | NR | NR | 31 | 31 | 5/10 |

| Table 1 (continued) | inued) | | | | | | | | | | | | | | | | | |
|---|---------|------------------|-----------------------------------|-----------|-------------------------------|---|----------------------|-----------------|----------------|-----------|------------------------------|----------------------------------|-------|-------|---------|-------------------|-------|---------------------------|
| Author | Year | Country | Type. Study | Total. PD | Number. Covid ¹ | Number confirm Number PCR ² | Ag Case ³ | Age. SD_Case | Female Case | Male Case | Disease. Duration case | Disease. Duration. SD Case | Fever | Cough | Dyspnea | Hospital- ized | Death | NOS Quality assessment |
| Ousseny Zerbo [16] | 2021 | USA | Cross -sec- tional | 9100 | 325 | 325 325 | NR | NR | NR | NR | NR | NR | NR | NR | NR | 172 | 39 | 7/10 |
| Hossein Estiri [17] | 2021 | NSA | Cross- sectional | 165 | 165 | 165 165 | NR | NR | NR | NR | NR | NR | NR | NR | NR | NR | 32 | 6/10 |
| Megan P. Feeney [18] | 2021 | NSA | Cross- sectional | 1342 | 17 | NR | NR | NR | NR | NR | NR | NR | NR | NR | NR | NR | NR | 6/10 |
| Christian Ineichen [19] | 2021 | Switzer- land | Retrospec- tive cohort | 264 | 4 | NR | NR | NR | NR | NR | NR | NR | NR | NR | NR | NR | NR | 5/9 |
| Ladan Akbarian- Tefaghi [20] | 2020 | UK | Cross- sectional (abstract) | 28 | 12 | 12 12 | NR | NR | NR | NR | NR | NR | NR | NR | NR | NR | NR | NA |
| Joy Antonelle de Mar [21] | 2020 | United States | Retrospec- tive cohort | 21 | 21 | 21 21 | 75.19 | 5.41 | 8 | 13 | 9.95 | 6.45 | 10 | 6 | 14 | 16 | 9 | 5/9 |
| Jeanine J.S [22] | 2020 | Nether- lands | Prospective cohort | 280 | 66 | 66 66 | NR | NR | NR | NR | NR | NR | NR | NR | NR | NR | NR | 6/9 |
| Alfonso Fasano [23] | 2020 | Italy | Case-control | 1486 | 105 | NR | 70.5 | 10.1 | 50 | 55 | 9.9 | 6.4 | 74 | 62 | NR | 18 | 9 | 6/L |
| Carlo Alberto Artusi [24] | 2020 | Italy | Cross- sectional | 1407 | 8 | × × | 74 | 7.52 | 3 | 5 | 12.14 | 7.62 | 9 | 7 | 3 | × | 9 | 6/10 |
| Sainz-Amo [25] | 2020 | Spain | Case-control | 211 | 39 | NR | 75.9 | 6 | 16 | 23 | 8.9 | 6.2 | NR | NR | NR | 21 | × | 6/9 |
| Roberto Cilia [26] | 2020 | Italy | Case-control | 12 | 12 | NR | 65.5 | 8.9 | 7 | S | 6.3 | 3.6 | 10 | 6 | 4 | 1 | 0 | 5/9 |
| Santos García | 2020 | Spain | Cross- sectional | 568 | 15 | NR | 65.6 | 9.4 | 8 | 7 | 6.8 | 4.9 | NR | NR | NR | 5 | 0 | 6/10 |
| Mehri Salari | 2020 | Iran | Cross- sectional | 137 | 7 | 0 0 | NR | NR | NR | NR | NR | NR | NR | NR | NR | NR | NR | 5/10 |
| Angelo Antonini | 2020 | Italy, UK | Case series | 10 | 10 | NR | 78.3 | 0.0847 | 4 | 9 | 12.7 | 8.09 | 9 | 8 | 2 | 10 | 4 | NA |
| Eleonora Del Prete | 2020 | Italy | Case-con- trolled | 740 | ٢ | ۲ ۲ | 75.71 | 8.9 | б | 4 | 9.29 | 3.59 | NR | NR | NR | 4 | - | 6/L |
| Luca Vignatelli | 2020 | Italy | Cohort | 969 | 4 | NR | 76.5 | NR | 1 | 3 | NR | NR | NR | NR | NR | 4 | 1 | 6/9 |
| Alfonso Fasano | 2020 | Italy, Iran | Cohort | 2238 | 117 | NR | 71.4 | 10.8 | 43 | 74 | 9.4 | 5.8 | NR | NR | NR | 37 | 23 | 6/2 |
| Ethan G. Brown | 2020 | United States | Cross- sectional | 5429 | 51 | 22 17 | 65 | NR | 27 | 24 | NR | NR | 32 | 36 | NR | 5 | 0 | 6/10 |
| Qiang Zhang | 2020 | United States | Cross- sectional | 694 | 694 | NR | Median: 79 | NR | 276 | 418 | NR | NR | NR | NR | NR | NR | 148 | 6/10 |
| ¹ Number of PD patients who has effected by COVID-19 | D patie | nts who ha | s effected by | , COVID- | -19 | | | | | | | | | | | | | |

²Number of PD patients who has confirmed as COVID-19 case, by Polymerase chain reaction (PCR)

³Case means all PD patients who has effected by COVID-19

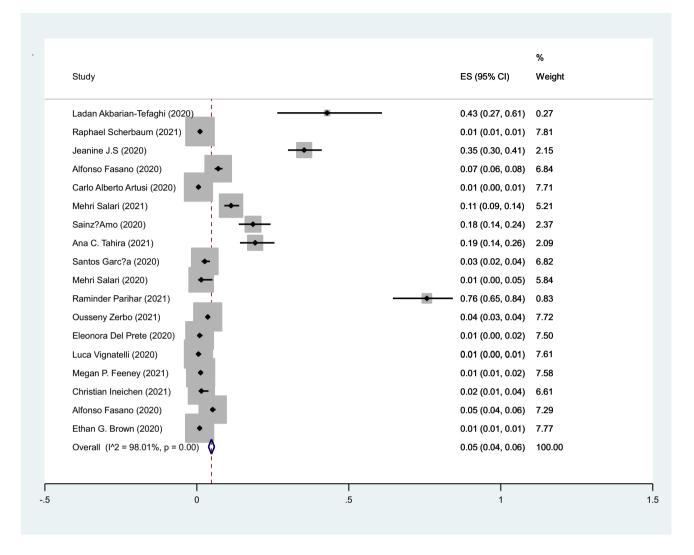


Fig. 2 The pooled prevalence of COVID-19 infection in PD cases

"Coronavirus Disease 2019" OR ("Disease 2019" AND Coronavirus) OR "SARS Coronavirus 2 Infection" OR "SARS-CoV-2 Infection" OR (Infection AND SARS-CoV-2) OR "SARS CoV 2 Infection*" OR "COVID-19 Pandemic*" OR "COVID 19 Pandemic" OR (Pandemic AND COVID-19)).

Inclusion criteria were as follows:

We included cross-sectional studies which had reported the number of patients with Parkinson's disease who had COVID-19 infection.

Exclusion criteria were as follows:

Letters to the editor, case–control, case reports, and crosssectional studies which had no clear data.

We extracted data regarding the total number of participants, first author, publication year, the country of origin, mean age, number with COVID-19, symptoms, hospitalization, and death.

Risk of bias assessment

Using Newcastle–Ottawa Quality Assessment scale (adapted for cross-sectional studies), we evaluated the risk of bias [6].

Statistical analysis

All statistical analyses were performed using STATA (Version 14.0; Stata Corp LP, College Station, TX, USA). We used random effects.

To determine heterogeneity, Inconsistency (l^2) was calculated.

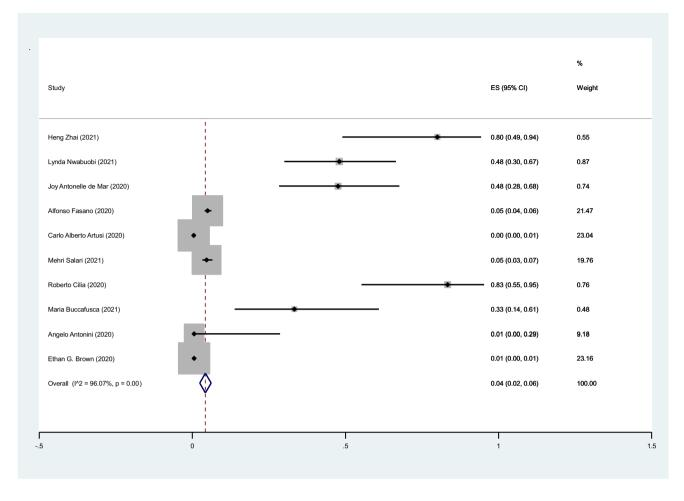


Fig. 3 The pooled prevalence of fever in cases with PD

Results

We found 1693 articles by literature search, after deleting duplicates 798 remained. Thirty articles remained for metaanalysis (Fig. 1).

Thirty articles were included. The number of included patients differed between 10 and 64,434, and mean disease duration varied between 6 and 13 years. Most studies were conducted in the United States of America (USA). Minimum and maximum quality assessment scores were 4–9.

The basic characteristics of the included studies are shown in Table 1.

The pooled prevalence of COVID-19 infection in PD cases was 5% (95%CI: 4–6%) (I^2 =98.1%, P<0.001) (Figure 2).

The pooled prevalence of fever in cases with PD was 4% (95%CI: 2–6%) ($I^2 = 96\%$, P < 0.001) (Fig. 3).

The pooled prevalence of cough in cases with PD was 3% (95%CI: 2–4%) ($I^2 = 95.9\%$, P < 0.001) (Fig. 4).

The pooled prevalence of hospitalization in cases with COVID-19 infection was 49% (95%CI: 29–52%) (I^2 : 93.5%, P < 0.001) (Fig. 5).

The pooled prevalence of mortality in COVID-19 cases was 12% (95%CI: 10–14%) ($I^2 = 97.6\%$, P < 0.001) (Fig. 6).

Discussion

The results of this systematic review and meta-analysis showed that the pooled prevalence of COVID-19 infection in patients with Parkinson's disease is 5% which is higher than the pooled prevalence reported in previous systematic reviews. In two previous systematic reviews,

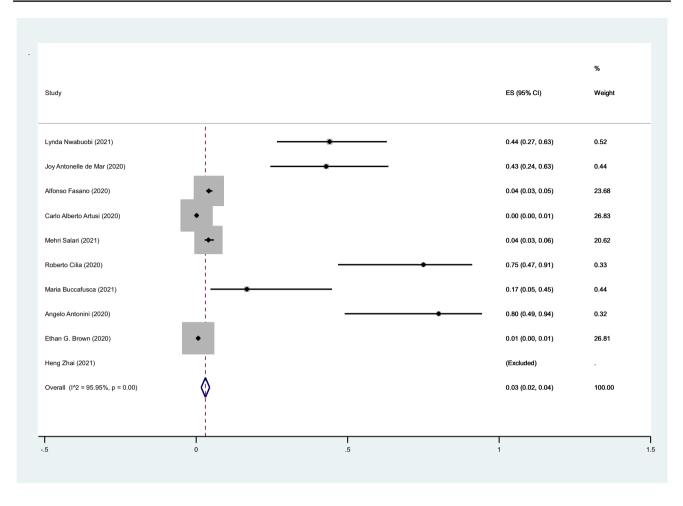


Fig. 4 The pooled prevalence of cough in cases with PD

the pooled prevalence of COVID-19 in PD reported was 2% [5, 27]. The difference could be due to the higher number of included studies. The prevalence of COVID-19 infection in PD cases ranged between 1 and 43% in different studies. We also found that the pooled hospitalization rate was 49% while the pooled mortality rate was 12%.

A recent systematic review and meta-analysis showed that the pooled prevalence of COVID-19 infection in patients with MS was 4% and pooled hospitalization rate was 10% [28]. The pooled hospitalization rate in this study for PD cases was 49% which is more higher than it was estimated for patients with MS. It could be due to higher age, advanced disease, and more comorbidities among patients with PD.

Zhang et al. found that patients with Alzheimer's disease (AD) had significantly higher odds of dying from COVID-19 compared with the no AD group [29].

El-Qushayri et al. published a systematic review and meta-analysis and reported the pooled hospitalization rate as 39.8% and the mortality rate as 25.1% [27].

Alberto Artusi et al. evaluated 1407 PD cases and reported COVID-19 infection in 8. They also found that six out of eight cases died due to COVID-19 infection while the fatality rate was 11.5%. The most common symptoms were fever and weakness [30].

Del Prete et al. enrolled 740 PD cases and reported COVID-19 infection in 7 (0.9%) and mortality rate as 0.13%. They reported hypertension and diabetes as predisposing factors of infection [31].

There are controversies regarding predisposing factors of COVID-19 infection in PD cases including higher susceptibility according to age and disease duration [23, 26, 32].

Patients with PD suffer from a wide range of comorbidities and they have twofold higher risk of hospitalization due

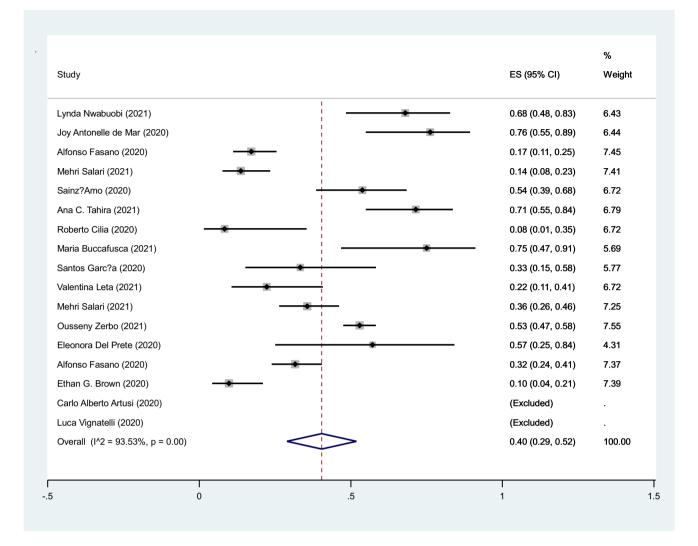


Fig. 5 The pooled prevalence of hospitalization in cases with COVID-19

to comorbidities [33]. On the other hand, PD may predispose cases to the risk of severe COVID-19 and higher rate of mortality based on disease complications such as delirium, drug adverse effects, syncope, aspiration pneumonia, falls, and fractures [34].

It should be considered that lock downs and social isolation during pandemic stage will result in reduction of outside activity which affects health being in PD cases. Being at home and having no activity affect motor function of patients with PD and also their psychological status. Literature shows that during COVID-19 pandemic stage, patients with PD suffer MORE from anxiety, and sleep disturbances [35–37].

On the other hand, case fatality rate is higher in PD cases after adjusting for different factors such as age, sex, and race and the mortality rate is reported as 30% which is more than general population [38].

SARS-CoV-2 enters the host through cellular receptor angiotensin-converting enzyme 2 (ACE2) which highly is expressed in human airway epithelia and also dopaminergic neurons [39]. On the other hand, brain angiotensin system has role in neurodegeneration in PD cases [36]. Literature also shows that antibodies against different forms of coronaviruses were detected in cerebrospinal fluid of PD patients [40]. All of these findings could show that PD patients are at higher risk of catching SARS-Co V-2 infection.

This study had some strength. First, the number of included studies is high. Second, we calculated the pooled prevalence of COVID-19 infection, hospitalization rate, and mortality in PD cases.

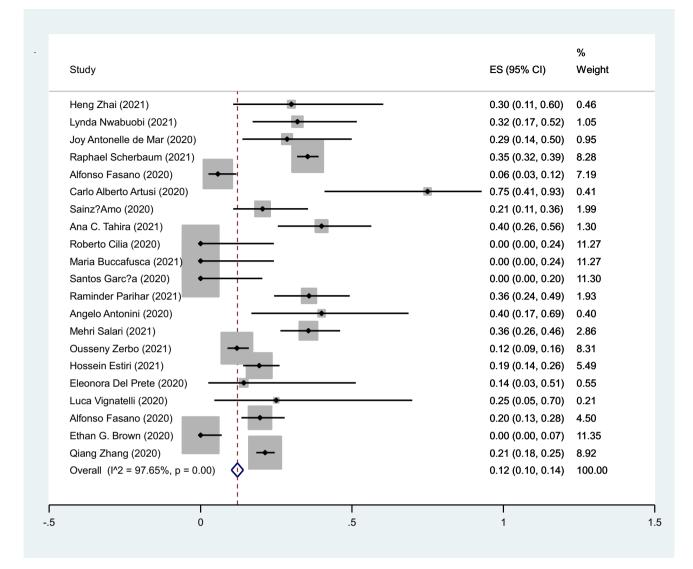


Fig. 6 The pooled prevalence of death in COVID-19 cases

Conclusion

The results of this systematic review and meta-analysis show that the pooled prevalence of COVID-19 infection in PD cases is 5% besides hospitalization and mortality rates are 49% and 12%.

Declarations

Ethical approval None.

Informed consent Not applicable.

Conflict of interest The authors declare no competing interests.

References

- 1. Moghadasi AN, Mirmosayyeb O, Barzegar M, Sahraian MA, Ghajarzadeh M (2021) The prevalence of COVID-19 infection in patients with multiple sclerosis (MS): a systematic review and meta-analysis. Neurol Sci 42(8):3093–3099
- Li J, Huang DQ, Zou B, Yang H, Hui WZ, Rui F et al (2021) Epidemiology of COVID-19: A systematic review and meta-analysis of clinical characteristics, risk factors, and outcomes. J Med Virol 93(3):1449–1458
- Wang D, Hu B, Hu C, Zhu F, Liu X, Zhang J et al (2020) Clinical characteristics of 138 hospitalized patients with 2019 novel coronavirus-infected pneumonia in Wuhan. China Jama 323(11):1061–1069
- Pringsheim T, Jette N, Frolkis A, Steeves TD (2014) The prevalence of Parkinson's disease: a systematic review and meta-analysis. Mov Disord 29(13):1583–1590
- Chambergo-Michilot D, Barros-Sevillano S, Rivera-Torrejón O, De la Cruz-Ku GA, Custodio N (2021) Factors associated with

COVID-19 in people with Parkinson's disease: a systematic review and meta-analysis. Eur J Neurol 28(10):3467–3477

- Modesti PA, Reboldi G, Cappuccio FP, Agyemang C, Remuzzi G, Rapi S et al (2016) Panethnic differences in blood pressure in Europe: a systematic review and meta-analysis. PloS one 11(1):e0147601
- Zhai H, Lv Y, Xu Y, Wu Y, Zeng W, Wang T et al (2021) Characteristic of Parkinson's disease with severe COVID-19: a study of 10 cases from Wuhan. J Neural Transm 128(1):37–48
- Nwabuobi L, Zhang C, Henchcliffe C, Shah H, Sarva H, Lee A et al (2021) Characteristics and outcomes of Parkinson's disease individuals hospitalized with COVID-19 in a New York City Hospital System. Mov Disord Clin Pract 8(7):1100–1106
- Scherbaum R, Kwon EH, Richter D, Bartig D, Gold R, Krogias C et al (2021) Clinical Profiles and Mortality of COVID-19 Inpatients with Parkinson's Disease in Germany. Mov Disord 36(5):1049–1057
- Salari M, Etemadifar M, Zali A, Aminzade Z, Navalpotro-Gomez I, Fateh ST (2021) Covid-19 in Parkinson's disease treated by drugs or brain stimulation. Neurologia (Engl Ed);S0213-4853(21)00123-7. https://doi.org/10.1016/j.nrl.2021.07.002
- Tahira AC, Verjovski-Almeida S, Ferreira ST (2021) Dementia is an age-independent risk factor for severity and death in COVID-19 inpatients. Alzheimers Dement;10.1002/alz.12352. https://doi.org/10.1002/alz.12352
- Buccafusca M, Micali C, Autunno M, Versace AG, Nunnari G, Musumeci O (2021) Favourable course in a cohort of Parkinson's disease patients infected by SARS-CoV-2: a single-centre experience. Neurol Sci 42(3):811–816
- Parihar R, Ferastraoaru V, Galanopoulou AS, Geyer HL, Kaufman DM (2021) Outcome of hospitalized Parkinson's disease patients with and without COVID-19. Mov Disord Clin Pract 8(6):859–867
- Leta V, Rodríguez-Violante M, Abundes A, Rukavina K, Teo JT, Falup-Pecurariu C et al (2021) Parkinson's Disease and Post– COVID-19 Syndrome: The Parkinson's Long-COVID Spectrum. Mov Disord 36(6):1287
- Salari M, Etemadifar M, Ashrafi F, Ommi D, Aminzade Z, Fateh ST (2021) Parkinson's disease patients may have higher rates of Covid-19 mortality in Iran. Parkinsonism Relat Disord 89:90–92
- Zerbo O, Lewis N, Fireman B, Goddard K, Skarbinski J, Sejvar JJ et al (2021) Population-based assessment of risks for severe COVID-19 disease outcomes. IInfluenza Other Respir Viruses. https://doi.org/10.1111/irv.12901
- Estiri H, Strasser ZH, Klann JG, Naseri P, Wagholikar KB, Murphy SN (2021) Predicting COVID-19 mortality with electronic medical records. NPJ digital medicine 4(1):1–10
- Feeney MP, Xu Y, Surface M, Shah H, Vanegas-Arroyave N, Chan AK et al (2021) The impact of COVID-19 and social distancing on people with Parkinson's disease: a survey study. npj Parkinson's Disease 7(1):1–10
- Ineichen C, Baumann-Vogel H, Sitzler M, Waldvogel D, Baumann CR (2021) Worsened Parkinson's disease progression: impact of the COVID-19 pandemic. J Parkinsons Dis 11(4):1579–1583
- Lisa V, Jean-Claude L, Sonja R, Kurt B, Ingo B (2020) Abstracts of the 16th International E-Congress of the European Geriatric Medicine Society: 7–9. Eur Geriatr Med 2020:1–309
- de Marcaida JA, Lahrmann J, Machado D, Bluth L, Dagostine M, Moro-de Casillas M et al (2020) Clinical characteristics of coronavirus disease 2019 (COVID-19) among patients at a movement disorders center. Geriatrics 5(3):54
- 22. Rutten JJ, van Loon AM, van Kooten J, van Buul LW, Joling KJ, Smalbrugge M et al (2020) Clinical suspicion of COVID-19 in nursing home residents: symptoms and mortality risk factors. Journal of the American Medical Directors Association. 21(12):1791–7.e1
- Fasano A, Cereda E, Barichella M, Cassani E, Ferri V, Zecchinelli AL et al (2020) COVID-19 in Parkinson's Disease Patients Living in Lombardy. Italy Movement Disorders 35(7):1089–1093

- Artusi CA, Romagnolo A, Imbalzano G, Marchet A, Zibetti M, Rizzone MG et al (2020) COVID-19 in Parkinson's disease: Report on prevalence and outcome. Parkinsonism Relat Disord 80:7–9
- Sainz-Amo R, Baena-Álvarez B, Pareés I, Sánchez-Díez G, Pérez-Torre P, López-Sendón J et al (2021) COVID-19 in Parkinson's disease: what holds the key? J Neurol 268(8):2666–2670
- Cilia R, Bonvegna S, Straccia G, Andreasi NG, Elia AE, Romito LM et al (2020) Effects of COVID-19 on Parkinson's disease clinical features: a community-based case-control study. Mov Disord 35(8):1287–1292
- El-Qushayri AE, Ghozy S, Reda A, Kamel AMA, Abbas AS, Dmytriw AA (2021) The impact of Parkinson's disease on manifestations and outcomes of Covid-19 patients: a systematic review and meta-analysis. Rev Med Virol;e2278. https://doi.org/10.1002/ rmv.2278
- Moghadasi AN, Mirmosayyeb O, Barzegar M, Sahraian MA, Ghajarzadeh M (2021) The prevalence of COVID-19 infection in patients with multiple sclerosis (MS): a systematic review and meta-analysis. Neurological sciences : official journal of the Italian Neurological Society and of the Italian Society of Clinical Neurophysiology 42(8):3093–3099
- Zhang Q, Schultz JL, Aldridge GM, Simmering JE, Kim Y, Ogilvie AC et al (2021) COVID-19 case fatality and Alzheimer's disease. J Alzheimers Dis. https://doi.org/10.3233/JAD-215161
- Artusi CA, Romagnolo A, Imbalzano G, Marchet A, Zibetti M, Rizzone MG et al (2020) COVID-19 in Parkinson's disease: Report on prevalence and outcome. Parkinsonism Relat Disord 80:7–9
- Del Prete E, Francesconi A, Palermo G, Mazzucchi S, Frosini D, Morganti R et al (2021) Prevalence and impact of COVID-19 in Parkinson's disease: evidence from a multi-center survey in Tuscany region. J Neurol 268(4):1179–1187
- Antonini A, Leta V, Teo J, Chaudhuri KR (2020) Outcome of Parkinson's disease patients affected by COVID-19. Mov Disord 35(6):905–908
- Temlett J, Thompson P (2006) Reasons for admission to hospital for Parkinson's disease. Intern Med J 36(8):524–526
- Lubomski M, Rushworth RL, Tisch S (2015) Hospitalisation and comorbidities in Parkinson's disease: a large Australian retrospective study. J Neurol Neurosurg Psychiatry 86(3):324–330
- Brown EG, Chahine LM, Goldman SM, Korell M, Mann E, Kinel DR et al (2020) The effect of the COVID-19 pandemic on people with Parkinson's disease. J Parkinsons Dis 10(4):1365–1377
- 36. Del Prete E, Francesconi A, Palermo G, Mazzucchi S, Frosini D, Morganti R et al (2021) Prevalence and impact of COVID-19 in Parkinson's disease: evidence from a multi-center survey in Tuscany region. J Neurol 268(4):1179–1187
- 37. Santos-García D, Oreiro M, Pérez P, Fanjul G, Paz González JM, Feal Painceiras MJ et al (2020) Impact of coronavirus disease 2019 pandemic on Parkinson's disease: a cross-sectional survey of 568 Spanish patients. Mov Disord 35(10):1712–1716
- Zhang Q, Schultz JL, Aldridge GM, Simmering JE, Narayanan NS (2020) Coronavirus Disease 201 9 Case Fatality and Parkinson's Disease. Mov Disord 35(11):1914–1915
- Rodriguez-Perez AI, Garrido-Gil P, Pedrosa MA, Garcia-Garrote M, Valenzuela R, Navarro G et al (2020) Angiotensin type 2 receptors: Role in aging and neuroinflammation in the substantia nigra. Brain Behav Immun 87:256–271
- Fazzini E, Fleming J, Fahn S (1992) Cerebrospinal fluid antibodies to coronavirus in patients with Parkinson's disease. Movement disorders: official journal of the Movement Disorder Society 7(2):153–158

Publisher's note Springer Nature remains neutral with regard to jurisdictional claims in published maps and institutional affiliations.