

► Additional material is published online only. To view, please visit the journal online (http://dx.doi.org/10.1136/injuryprev-2019-043296).

For numbered affiliations see end of article.

Correspondence to

Dr Spencer L James, Institute for Health Metrics and Evaluation, University of Washington, Seattle, WA 98121, USA; spencj@uw.edu

Received 3 May 2019 Revised 8 August 2019 Accepted 12 August 2019 Published Online First 8 January 2020

Burden of injury along the development spectrum: associations between the Socio-demographic Index and disability-adjusted life year estimates from the Global Burden of Disease Study 2017

Juanita A Haagsma, ¹ Spencer L James , ² Chris D Castle, ² Zachary V Dingels, ² Jack T Fox, ² Erin B Hamilton, ² Zichen Liu, ² Lydia R Lucchesi, ² Nicholas L S Roberts, ² Dillon O Sylte, ² Oladimeji M Adebayo, ³ Alireza Ahmadi, ⁴ Muktar Beshir Ahmed, ⁵ Miloud Taki Eddine Aichour, Fares Alahdab, Suliman A Alghnam, 8 Syed Mohamed Aljunid, ^{9,10} Rajaa M Al-Raddadi, ¹¹ Ubai Alsharif, ¹² Khalid Altirkawi, ¹³ Mina Anjomshoa, ¹⁴ Carl Abelardo T Antonio, ^{15,16} Seth Christopher Yaw Appiah, ^{17,18} Olatunde Aremu, ¹⁹ Amit Arora, ^{20,21} Hamid Asayesh, ²² Reza Assadi, ²³ Ashish Awasthi, ²⁴ Beatriz Paulina Ayala Quintanilla, ^{25,26} Shivanthi Balalla, ²⁷ Amrit Banstola, ²⁸ Suzanne Lyn Barker-Collo, ²⁹ Till Winfried Bärnighausen, ^{30,31} Shahrzad Bazargan-Hejazi, ^{32,33} Neeraj Bedi, ³⁴ Masoud Behzadifar, ³⁵ Navram Bahzadifar, ³⁶ Corina Paniet ³⁷ Darrick A Bannett ³⁸ Isahela M Bansanor ³⁹ Meysam Behzadifar,³⁶ Corina Benjet,³⁷ Derrick A Bennett,³⁸ Isabela M Bensenor,³⁹ Soumyadeep Bhaumik, ⁴⁰ Zulfiqar A Bhutta, ^{41,42} Ali Bijani, ⁴³ Guilherme Borges, ³⁷ Rohan Borschmann, ^{44,45} Dipan Bose, ⁴⁶ Soufiane Boufous, ⁴⁷ Alexandra Brazinova, ⁴⁸ Julio Cesar Campuzano Rincon, ^{49,50} Rosario Cárdenas, ⁵¹ Juan J Carrero, ⁵² Félix Carvalho, ⁵³ Carlos A Castañeda-Orjuela, ^{54,55} Ferrán Catalá-López, ^{56,57} Jee-Young J Choi,⁵⁸ Devasahayam J Christopher,⁵⁹ Christopher Stephen Crowe,⁶⁰ Koustuv Dalal, ^{61,62} Ahmad Daryani, ⁶³ Dragos Virgil Davitoiu, ^{64,65} Louisa Degenhardt, ^{2,66} Diego De Leo, ⁶⁷ Jan-Walter De Neve, ³⁰ Kebede Deribe, ^{68,69} Getenet Ayalew Dessie, ⁷⁰ Gabrielle Aline deVeber, ⁷¹ Samath Dhamminda Dharmaratne, ^{2,72} Linh Phuong Doan, ⁷³ Kate A Dolan, 74 Tim Robert Driscoll, 75 Manisha Dubey, 76 Ziad El-Khatib, 77,78 Christian Lycke Ellingsen, 79 Maysaa El Sayed Zaki, 80 Aman Yesuf Endries, 81 Sharareh Eskandarieh, 82 Andre Faro, 83 Seyed-Mohammad Fereshtehnejad, 84,85 Eduarda Fernandes, 86 Irina Filip, 87,88 Florian Fischer, 89 Richard Charles Franklin, 90 Takeshi Fukumoto, 91,92 Kebede Embaye Gezae, 93 Tiffany K Gill, 94 Alessandra C Goulart, 95,96 Ayman Grada, 97 Yuming Guo, 98,99 Rahul Gupta, 100,101 Hassan Haghparast Bidgoli, 102 Arvin Haj-Mirzaian, 103,104 Arya Haj-Mirzaian, 103,105 Randah R Hamadeh, 106 Samer Hamidi, 107 Josep Maria Haro, 108,109 Hadi Hassankhani, 110,111 Hamid Yimam Hassen, 112,113 Rasmus Havmoeller, 114 Delia Hendrie, ¹¹⁵ Andualem Henok, ¹¹² Martha Híjar, ^{116,117} Michael K Hole, ¹¹⁸ Enayatollah Homaie Rad, ^{119,120} Naznin Hossain, ^{121,122} Sorin Hostiuc, ^{123,124} Guoqing Hu, 125 Ehimario U Igumbor, 126,127 Olayinka Stephen Ilesanmi, 128 Seyed Sina Naghibi Irvani, 129 Sheikh Mohammed Shariful Islam, 130,131 Rebecca Q Ivers, ¹³² Kathryn H Jacobsen, ¹³³ Nader Jahanmehr, ^{134,135} Mihajlo Jakovljevic, ¹³⁶ Achala Upendra Jayatilleke, ^{137,138} Ravi Prakash Jha, ¹³⁹ Jost B Jonas, 140,141 Zahra Jorjoran Shushtari, 142 Jacek Jerzy Jozwiak, 143 Mikk Jürisson, ¹⁴⁴ Ali Kabir, ¹⁴⁵ Rizwan Kalani, ¹⁴⁶ Amir Kasaeian, ^{147,148} Abraham Getachew Kelbore, ¹⁴⁹ Andre Pascal Kengne, ^{150,151} Yousef Saleh Khader, ¹⁵² Morteza Abdullatif Khafaie, ¹⁵³ Nauman Khalid, ¹⁵⁴ Ejaz Ahmad Khan, ¹⁵⁵ Abdullah T Khoja, ^{156,157} Aliasghar A Kiadaliri, ¹⁵⁸ Young-Eun Kim, ¹⁵⁹ Daniel Kim, ¹⁶⁰ Adnan Kisa, ¹⁶¹ Ai Koyanagi, ^{162,163} Barthelemy Kuate Defo, ^{164,165}



© Author(s) (or their employer(s)) 2020. Re-use permitted under CC BY. Published by BMJ.

To cite: Haagsma JA, James SL, Castle CD, *et al*. *Inj Prev* 2020;**26**:i12–i26.

Burcu Kucuk Bicer, 166,167 Manasi Kumar, 168,169 Ratilal Lalloo, 170 Hilton Lam, 171 Faris Hasan Lami, 172 Van C Lansingh, ^{173,174} Janet L Leasher, ¹⁷⁵ Shanshan Li, ⁹⁸ Shai Linn, ¹⁷⁶ Raimundas Lunevicius, ^{177,178} Flavia R Machado, ¹⁷⁹ Hassan Magdy Abd El Razek, ¹⁸⁰ Muhammed Magdy Abd El Razek, ¹⁸¹ Narayan Bahadur Mahotra, ¹⁸² Marek Majdan, ¹⁸³ Azeem Majeed, ¹⁸⁴ Reza Malekzadeh, ^{185,186} Manzoor Ahmad Malik, ^{187,188} Deborah Carvalho Malta, ¹⁸⁹ Ana-Laura Manda, ¹⁹⁰ Mohammad Ali Mansournia, ¹⁹¹ Benjamin Ballard Massenburg, ⁶⁰ Pallab K Maulik, ^{192,193} Hailemariam Abiy Alemu Meheretu, ^{70,194} Man Mohan Mehndiratta, ^{195,196} Addisu Melese, ¹⁹⁷ Walter Mendoza, ¹⁹⁸ Melkamu Merid Mengesha, ¹⁹⁹ Tuomo J Meretoja, ^{200,201} Atte Meretoja, ^{202,203} Tomislav Mestrovic, 204,205 Tomasz Miazgowski, 206 Ted R Miller, 115,207 GK Mini, 208,209 Erkin M Mirrakhimov, ^{210,211} Babak Moazen, ^{30,212} Naser Mohammad Gholi Mezerji, ²¹³ Roghayeh Mohammadibakhsh, ²¹⁴ Shafiu Mohammed, ^{30,215} Mariam Molokhia, ²¹⁶ Lorenzo Monasta, ²¹⁷ Stefania Mondello, ^{218,219} Pablo A Montero-Zamora, ^{220,221} Yoshan Moodley, ²²² Mahmood Moosazadeh, ²²³ Ghobad Moradi, ^{224,225} Maziar Moradi-Lakeh, ²²⁶ Lidia Morawska, ²²⁷ Ilais Moreno Velásquez, ²²⁸ Shane Douglas Morrison, ²²⁹ Marilita M Moschos, ^{230,231} Seyyed Meysam Mousavi, ^{232,233} Srinivas Murthy, ²³⁴ Kamarul Imran Musa, ²³⁵ Gurudatta Naik, ²³⁶ Farid Najafi, ²³⁷ Vinay Nangia, ²³⁸ Bruno Ramos Nascimento, ²³⁹ Duduzile Edith Ndwandwe, ²⁴⁰ Ionut Negoi, ^{64,241} Trang Huyen Nguyen, ²⁴² Son Hoang Nguyen, ²⁴² Long Hoang Nguyen, ²⁴² Huong Lan Thi Nguyen, ²⁴³ Dina Nur Anggraini Ningrum, ^{244,245}
Yirga Legesse Nirayo, ²⁴⁶ Richard Ofori-Asenso, ^{247,248} Felix Akpojene Ogbo, ²⁴⁹ In-Hwan Oh, ²⁵⁰
Olanrewaju Oladimeji, ^{251,252} Andrew T Olagunju, ^{253,254} Tinuke O Olagunju, ²⁵⁵ Pedro R Olivares, ²⁵⁶
Heather M Orpana, ^{257,258} Stanislav S Otstavnov, ^{259,260} Mahesh P A, ²⁶¹ Smita Pakhale, ²⁶² Eun-Kee Park, ²⁶³
George C Patton, ^{264,265} Konrad Pesudovs, ²⁶⁶ Michael R Phillips, ^{267,268} Suzanne Polinder, ¹ Swayam Prakash, ²⁶⁹
Amir Radfar, ^{270,271} Anwar Rafay, ²⁷² Alireza Rafiei, ^{273,274} Siavash Rahimi, ²⁷⁵ Vafa Rahimi-Movaghar, ²⁷⁶
Muhammad Aziz Rahman, ^{277,278} Rajesh Kumar Rai, ^{279,280} Kiana Ramezanzadeh, ²⁸¹ Salman Rawaf, ^{184,282}
David Laith Pawaf ^{283,284} Andro M N Ranzaho ^{249,285} Sarga Rasnikoff ^{286,287} Shahah Razanian ²⁸⁸ David Laith Rawaf, ^{283,284} Andre M N Renzaho, ^{249,285} Serge Resnikoff, ^{286,287} Shahab Rezaeian, ²⁸⁸ Leonardo Roever, ²⁸⁹ Luca Ronfani, ²¹⁷ Gholamreza Roshandel, ^{185,290} Yogesh Damodar Sabde, ²⁹¹ Basema Saddik, ²⁹² Payman Salamati, ²⁷⁶ Yahya Salimi, ^{237,293} Inbal Salz, ²⁹⁴ Abdallah M Samy, ²⁹⁵ Juan Sanabria, ^{296,297} Lidia Sanchez Riera, ^{298,299} Milena M Santric Milicevic, ^{300,301} Maheswar Satpathy, ^{302,303} Monika Sawhney, ³⁰⁴ Susan M Sawyer, ^{44,264} Sonia Saxena, ³⁰⁵ Mete Saylan, ³⁰⁶ Ione J C Schneider, ³⁰⁷ David C Schwebel, ³⁰⁸ Soraya Seedat, ³⁰⁹ Sadaf G Sepanlou, ^{185,186} Masood Ali Shaikh, ³¹⁰ Mehran Shams-Beyranvand, ^{311,312} Morteza Shamsizadeh, ³¹³ Mahdi Sharif-Alhoseini, ²⁷⁶ Aziz Sheikh, ^{314,315} Liabin Shon ³¹⁶ Mika Shigematsu ³¹⁷ Pahman Shiri ³¹⁸ Iwa Shiga ³¹⁹ Jeão Podro Silva ⁵³ Jiabin Shen, ³¹⁶ Mika Shigematsu, ³¹⁷ Rahman Shiri, ³¹⁸ Ivy Shiue, ³¹⁹ João Pedro Silva, ⁵³ Jasvinder A Singh, ^{320,321} Dhirendra Narain Sinha, ^{322,323} Adauto Martins Soares Filho, ³²⁴ Joan B Soriano, ^{325,326} Sergey Soshnikov, ³²⁷ Ireneous N Soyiri, ^{328,329} Vladimir I Starodubov, ³³⁰ Dan J Stein, ^{323,331} Mark A Stokes, ³³² Mu'awiyyah Babale Sufiyan, ³³³ Jacob E Sunshine, ³³⁴ Bryan L Sykes, ³³⁵ Rafael Tabarés-Seisdedos, ^{336,337} Karen M Tabb, ³³⁸ Arash Tehrani-Banihashemi, ^{226,339} Gizachew Assefa Tessema, ^{340,341} Jarnail Singh Thakur, ³⁴² Khanh Bao Tran, 343,344 Bach Xuan Tran, 45 Lorainne Tudor Car, 60 Olalekan A Uthman, 647 Benjamin S Chudi Uzochukwu, 348 Pascual R Valdez, 349,350 Elena Varavikova, 351 Ana Maria Nogales Vasconcelos, 352,353 Narayanaswamy Venketasubramanian, 354,355 Francesco S Violante, ^{356,357} Vasily Vlassov, ³⁵⁸ Yasir Waheed, ³⁵⁹ Yuan-Pang Wang, ³⁶⁰ Tissa Wijeratne, ^{361,362} Andrea Sylvia Winkler, ^{363,364} Priyanka Yadav, ³⁶⁵ Yuichiro Yano, ³⁶⁶ Muluken Azage Yenesew, ¹⁹⁴ Paul Yip, ^{367,368} Engida Yisma, ³⁶⁹ Naohiro Yonemoto, ³⁷⁰ Mustafa Z Younis, ^{371,372} Chuanhua Yu, ^{373,374} Shamsa Zafar, ³⁷⁵ Zoubida Zaidi, ³⁷⁶ Sojib Bin Zaman, ^{377,378} Mohammad Zamani, ³⁷⁹ Yong Zhao, ³⁸⁰ Sanjay Zodpey, ³⁸¹ Simon I Hay, ^{2,382} Alan D Lopez, ^{2,383} Ali H Mokdad, ^{2,382} Theo Vos^{2,382}

ABSTRACT

Background The epidemiological transition of non-communicable diseases replacing infectious diseases as the main contributors to disease burden has been well documented in global health literature. Less focus, however, has been given to the relationship between sociodemographic changes and injury. The aim of this study was to examine the association between disability-adjusted life years (DALYs) from injury for 195 countries and territories at different levels along the development spectrum between 1990 and 2017 based on the Global Burden of Disease (GBD) 2017 estimates.

Methods Injury mortality was estimated using the GBD mortality database, corrections for garbage coding and CODEm—the cause of death ensemble modelling tool. Morbidity estimation was based on surveys and inpatient and outpatient data sets for 30 cause-of-injury with 47 nature-of-injury categories each. The Socio-demographic Index (SDI) is a composite indicator that includes lagged income per capita, average educational attainment over age 15 years and total fertility rate.

Results For many causes of injury, age-standardised DALY rates declined with increasing SDI, although road injury, interpersonal violence and self-harm did not follow this pattern. Particularly for self-harm opposing patterns were observed in regions with similar SDI levels. For road injuries, this effect was less pronounced.

Conclusions The overall global pattern is that of declining injury burden with increasing SDI. However, not all injuries follow this pattern, which suggests multiple underlying mechanisms influencing injury DALYs. There is a need for a detailed understanding of these patterns to help to inform national and global efforts to address injury-related health outcomes across the development spectrum.

INTRODUCTION

Injury is an important cause of morbidity and mortality in nations at any point of the development spectrum. Previous research has shown that in 2015, injuries accounted for 11% of the global burden of disease, expressed in disability-adjusted life years (DALYs), with an estimated 973 million people sustaining injuries warranting some type of healthcare and 4.7 million deaths. Globally, since 1990, focused injury burden research has documented a declining trend in the burden of injury of all the major causes of injury.

The epidemiological transition of non-communicable diseases (NCDs) replacing infectious diseases as the main contributors to disease burden has been well-documented. 134 However, less focus has been given to the relationship between sociodemographic changes and injury outcomes. Up till now, few studies have been performed that studied the relationship between sociodemographic changes and overall injury rates. There have been reports on the associations of gross domestic product and unemployment with suicides, homicides, road injury and unintentional injuries.⁵⁻¹² However, these studies focused on one specific cause of injury and on one type of injury outcome, mostly mortality. The findings of these studies indicated that the relationship between economic development and injury burden is not straightforward and mediated by many factors. A better understanding of this relationship may be achieved by investigating all causes of injury as well as looking at both fatal and non-fatal injury outcome.

Insight into the epidemiological transitions with regard to injuries can be achieved by a systematic analysis of the relationship between development and trends in mortality, incidence and burden of disease using a standardised approach. A systematic analysis may also reveal where health gains outpace or fall

behind changes in development and allow for the identification of determinants and mediating factors of injury burden. This information allows identification determinants of injury burden. This information serves as a crucial input for guiding health system investments and priority-setting at the global, regional, national and subnational levels.

The Global Burden of Disease (GBD) 2015 study introduced a measure of development, the Socio-demographic Index (SDI). SDI combines information on income per capita, education and fertility. Comparisons between DALYs and SDI showed that age-standardised DALY rates for many communicable diseases declined profoundly over time, whereas improvements in SDI correlated strongly with the increasing importance of NCDs.⁴

This paper aims to provide an overview of injury mortality, incidence and DALYs from the GBD 2017 study, with detailed information on a range of causes of injuries; to examine the association between years of life lost (YLLs), YLDs and DALYs from injury and development, as measured by SDI, cause of injury, GBD region and over time; and to assess in which regions injury DALYs outpace or fall behind changes in development.

METHODS GBD 2017 study

The GBD 2017 study methods and results have been described in extensive detail elsewhere, including description of the analytical estimation framework used to measure deaths, YLLs, YLDs and DALYs. A summary overview of the GBD study is provided in online supplementary appendix 1. The methodological components specific to injuries estimation and SDI calculation are summarised below.

Injury incidence and death are defined as ICD-9 codes E800-E999 and ICD-10 chapters V-Y, except for deaths and cases of drug overdoses and unintentional alcohol poisoning, which are classified under drug and alcohol use disorders. These external cause-of-injury codes or 'E codes' are designated as mutually exclusive and collectively exhaustive within the injuries estimation process. In terms of the nature-of-injury codes (eg, the lower extremity amputation that can occur with a road injury), injuries were categorised into 47 mutually exclusive and collectively exhaustive nature-of-injury categories using chapters S and T in International Classification of Disease (ICD) ICD-10 and codes 800-999 in ICD-9 to quantify the various disabling outcomes of each cause of injury. Some injuries are trivial and unlikely to account for an important number of DALYs; hence, we only included injuries in our morbidity analysis that warranted some form of healthcare.

Injury mortality and YLLs

The overall approach to estimate causes of death is provided in related publications. ¹³ ¹⁵ ¹⁶ A summary is as follows. We first mapped data sources using different versions of ICD or alternative classification systems to the GBD cause list. These data sources included vital registration, verbal autopsy, mortality surveillance, censuses, surveys, hospitals, police records and mortuary data. We then made adjustments for ill-defined causes of death such that they mapped to an underlying cause of death. Next, we conducted ensemble models using GBD cause of death ensemble modelling (CODEm) software to estimate cause-specific mortality by age, sex, country, year and cause. CODEm is described in more detail elsewhere but in summary explores a large variety of possible models to estimate trends in causes of death using an algorithm to select varying combinations of covariates that are run through several modelling classes. The

method then creates an ensemble of best-performing models that are determined by evaluating out-of-sample predictive validity. Deaths are then rescaled for each cause so that the sum equals the number of deaths from all causes to ensure internal consistency. YLLs were calculated by multiplying deaths by the residual life expectancy at the age of death based on the GBD 2017 standard model life table. ¹²

Injury incidence, prevalence and years lived with disability

Our method for estimating the incidence, prevalence and years lived with disability in non-fatal injury outcomes is provided in other GBD publications.² ¹⁴ A summary is as follows. We used DisMod-MR V.2.1 (a meta-regression tool for epidemiological modelling) to model injury incidence using data from emergency department and hospital records and survey data to produce cause-of-injury incidence by location, year, age and sex. Across every injury cause model, we used national income per capita as a covariate on excess mortality, which forces a negative relationship between income and mortality to take into account higher case fatality in lower-resource settings. After modelling incidence of each cause of injury, we used a severity hierarchy to identify the nature-of-injury category that would lead to the most long-term burden when an individual experiences multiple injuries. This hierarchy is based on pooled data sets of follow-up studies in which we translated each individual's health status measure at 1 year after injury into a disability weight. This process is described in more detail in the GBD literature. 12 14 17-22 Then, we generated matrices of the proportions of each cause of injury that are expected to lead to each nature of injury as determined in dual-coded (eg, both cause-of-injury and nature-of-injury coded) hospital and emergency department data sets and data from the Chinese National Injury Surveillance System.²³ These data sets were used because the data were available in microdata format and they included dual-coded data in the format required for this specific part of the analysis. The resulting cause-nature matrices varied by injury warranting hospital admission versus injury warranting other healthcare, high-income/low-income countries, male/female and age group. In the next stage, we estimated short-term disability by cause and nature-of-injury category based on average duration for treated cases for each nature-of-injury category and for inpatient and outpatient injuries from the Dutch Injury Surveillance System. 17 18 For 19 of the 47 nature-of-injury categories (eg, foreign body in ear, poisoning and fracture in ear), we supplemented these estimates with expert-driven estimates of short-term duration for nature-of-injury categories when the data set had insufficient information. For untreated injuries, the average factor by which the duration of short-term injury outcomes is increased for a given nature-of-injury category when the injury goes untreated was estimated.

For longer-term injuries, we calculated the proportion of injuries that would result in disability lasting more than a year for each nature-of-injury category by admission status and age. This calculation was based on an assumption that disability from injury affects all cases in the short term with a proportion having persistent disability 1 year after the injury greater than the preinjury health status. These probabilities of developing permanent health loss were based on a pooled data set of seven large follow-up studies from China, the Netherlands and the USA that used patient-reported outcome measures to assess health status. 17-22 24 25 We used the GBD healthcare access and quality (HAQ) index to estimate the ratio of treated to untreated injuries

for each country-year grouping.²⁶ The HAQ index is scaled from 0 to 100 and is based on 32 causes of death, covering a range of health service areas, which should not occur if effective care is present. Finally, we used DisMod-MR V.2.1 to compute the long-term prevalence (ie, 1 year or more) for each cause-nature combination from incidence, which also incorporated increased mortality risk of certain nature of injuries, such as traumatic brain injury based on meta-analyses of studies providing standardised mortality ratios of these conditions. YLDs were calculated as prevalence of a health state multiplied by a disability weight. These estimates were then corrected for comorbidity with other non-fatal diseases using methods described elsewhere in the GBD study.¹³

Socio-demographic Index

SDI is a composite indicator that includes income per capita, average educational attainment over age 15 years and total fertility rate under age 25 years. The SDI has a value that ranges from 0 to 1. 0 represents the lowest income per capita, lowest educational attainmentand highest fertility under age 25 years observed across all GBD geographies from 1980 to 2017. 1 represents the highest income per capita, highest educational attainment and lowest fertility under 25 years observed across all GBD geographies from 1980 to 2017. The average relationship between YLLs, YLDs and YLDs divided by DALYs was calculated with SDI using Gaussian process regression modelling. We used these estimates of expected DALY rates that were predicted based on the full range of SDI to determine whether observed health patterns deviated from trends associated with changes along the development spectrum.

GATHER compliance

This study complies with the GATHER (Guidelines for Accurate and Transparent Health Estimates Reporting) recommendations (online supplementary appendix 2).

RESULTS

Mortality, incidence and burden of injury, 2017

In 2017, worldwide 55.9 million (95% Uncertainty Interval (UI) 55.4 to 56.5 million) people died. Of these deaths, 4.5 million (95% UI 4.3 to 4.6 million), 8.0% (95% UI 7.7% to 8.2%), were due to injuries. Major causes of injury deaths were road injury (27.7%), self-harm (17.7%), falls (15.5%) and interpersonal violence (9.0%).

There were 521 million (95% UI 493 to 548 million) cases of non-fatal injuries in 2017, representing an increase of 167 million from the 354 million (95% UI 338 to 372 million) cases of non-fatal injuries in 1990. The global age-standardised injury death rate was 57.9 per 100 000 (95% UI 55.9 to 59.2), with highest death rates for road injury (15.8 deaths per 100 000 (95% UI 15.2 to 16.3)), self-harm (10.0 deaths per 100 000 (95% UI 9.4 to 10.3)) and falls (9.2 deaths per 100 000 (95% UI 8.5 to 9.8)) (see online supplementary appendix table 1). Injury death rates were over twice as high in men compared with women (80.9 per 100 000 (95% UI 77.7 to 83.0) and 35.5 per 100 000 (95% UI 33.9 to 36.5), respectively). The global age-standardised injury incidence rate was 6762.6 per 100 000 (95% UI 6412.0 to 7118.1)), with highest incidence rates for falls (2237.6 new cases per 100 000 (95% UI 1989.7 to 2532.3)) and mechanical forces (943.6 new cases per 100 000 (95% UI 808.7 to 1100.6)) (see online supplementary appendix table 1). Injury incidence rates were almost twice as high in men compared with women (7827.1 per 100 000 (95% UI 7435.3 to 8242.9) and 5654.5 per 100 000 (95% UI 5351.3 to 5962.1), respectively).

Injuries contributed 10.1% (9.7%-10.5%) to the global burden of disease in 2017 (3267.0 DALYs per 100 000 (95% UI 3058.2 to 3505.1)). YLLs were responsible for the majority of the injury DALYs (77%; 2548 YLLs per 100 000 (95% UI 2462 to 2610)). The main contributors to injury DALYs were road injuries (871.1 DALYs per 100 000 (95% UI 827.9 to 917.3); 26.7%), falls (459.5 DALYs per 100 000 (95% UI 387.1 to 547.5); 14.1%), self-harm (429.0 per 100 000 (95% UI 401.6 to 443.5); 13.1%), interpersonal violence (334.3 DALYs per 100 000 (95% UI 304.7 to 360.5); 10.2%) and drowning (230.0 DALYs per 100 000 (95% UI 219.1 to 241.2); 7.0%) (see online supplementary appendix table 2). The injury burden was highest in Syria (16 341.1 DALYs per 100 000 (95% UI 15 892.7 to 16 858.4), Central African Republic (11012.7 DALYs per 100 000 (95% UI 8807.9 to 12913.8)) and Lesotho (7951.3 DALYs per 100 000 (95% UI 6424.8 to 9407.4)) and lowest in Maldives (1282.4 DALYs per 100 000 (95% UI 1138.1 to 1572.9)), Bermuda (1432.2) DALYs per 100 000 (95% UI 1267.5 to 1606.7)) and Italy (1458.1 DALYs per 100 000 (95% UI 1237.2 to 1739.4)) (see online supplementary appendix table 3. SDI level for each country in 2017 is also provided).

Change over time

Between 1990 and 2017, the age-standardised injury DALY rates have declined from 4946 (95% UI 4655 to 5233) to 3267 DALYs (95% UI 3058 to 3505) per 100 000, with largest absolute declines in drowning (from 635 (95% UI 571 to 689) to 230 (95% UI 219 to 241) DALYs per 100 000), road injuries (from 1259 (95% UI 1182 to 1330) to 871 (95% UI 828 to 917) DALYs per 100 000), self-harm (from 687 (95% UI 621 to 723) to 429 (95% UI 402 to 443) DALYs per 100 000), and fire, heat and hot substances

(from 197 (95% UI 157 to 228) to 111 (95% UI 93 to 129) DALYs per 100 000). Between 1990 and 2017, the agestandardised rates of YLDs and YLLs from injuries declined by 7.8% and 38.8%, respectively, while incidence of injuries only declined by 0.9%.

Burden of injury by SDI level

The contribution of cause-of-injury category DALY rates to the total injury DALY rates differed by year, age category, sex and SDI level. The largest disparity in DALY rate by SDI level was found in 0–6 days olds, ranging from a high of 52 374 DALYs per 100 000 in the lowest SDI quintile to a low of 6109 DALYs per 100 000 in the highest SDI quintile. In men aged 15–49 years, conflict and terrorism stands out because of the high difference between highest and lowest DALY rates by level of SDI (countries with low SDI 496 DALYs (95% UI 414 to 589) per 100 000; countries with high SDI 2 DALYs (95% UI 1 to 2) per 100 000).

YLL and YLD rates by SDI level

For many causes of injury, age-standardised YLL and YLD rates declined strikingly with increasing SDI, with proportionally largest decreases in YLL rates for conflict and terrorism (low SDI level 163.4 YLLs per 100 000; high SDI level 0.06 YLLs per 100 000), animal contact (low SDI level 140.0 YLLs per 100 000; high SDI level 2 YLLs per 100 000) and other unintentional injuries (low SDI level 7993 YLLs per 100 000; high SDI level 8.4 YLLs per 100 000). Figure 1 shows the level of age-standardised YLLs and YLDs per 100 000 against SDI (all regions, all years 1990–2017) by cause-of-injury. Largest decreases in YLD rates were seen for cause-of-injury categories conflict and terrorism, exposure to forces of nature and adverse effects of medical treatment. Exceptions were road injuries, self-harm and interpersonal

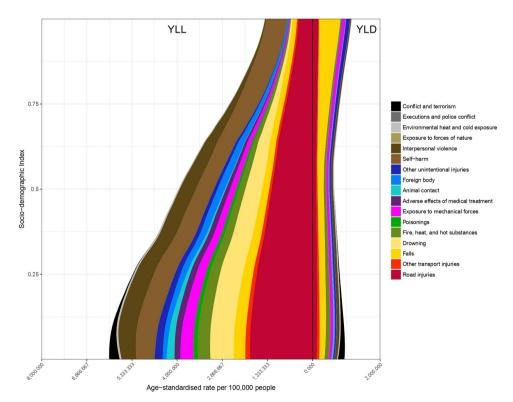


Figure 1 Age-standardised YLL and YLD rates for 17 cause-of-injury categories by level of Socio-demographic Index. YLL, years of life lost.

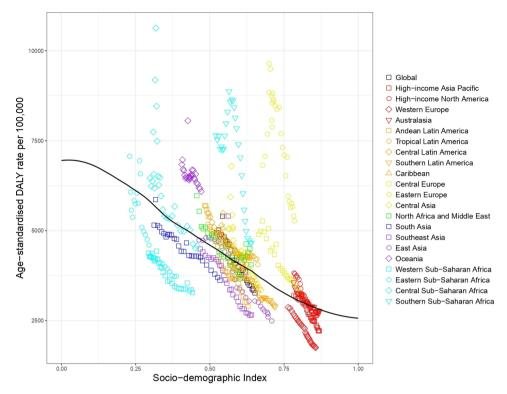


Figure 2 Co-evolution of all injury age-standardised DALY rates with SDI for the world and 21 GBD regions for 1990–2017 with comparison with the values expected on the basis of SDI alone. DALY, disability-adjusted life year; GBD, Global Burden of Disease; SDI, Socio-demographic Index.

violence. The age-standardised YLL rate of road injuries was highest at the low-middle range SDI levels and lowest at higher SDI levels, whereas YLDs from road injuries increased at higher SDI. The age-standardised road injuries YLL rate increased from low SDI to low-middle SDI, but declined at higher levels of SDI. For falls, at higher levels of SDI, the composition of the disease burden shifted towards YLDs as the primary driver of DALYs. YLLs made up 63%, 61% and 20% of DALYs from falls in low, middle and high SDI quintiles, respectively. For road injuries, the proportion of YLLs dropped from 91% in countries with low SDI to 70% in countries with high SDI.

Expected based on SDI versus observed burden of injury by SDI level, 1990–2017

Figure 2 shows the level of all injury age-standardised DALYs per 100 000 against SDI by GBD region from 1990 to 2017 in comparison with expected values (black line) based on SDI alone. The icons appearing above the black line for DALYs represent worse than expected injury DALYs and the icons appearing below represent better than expected injury DALYs. As SDI generally increases over time, successive markers represent years between 1990 and 2017. Regions where injury DALY rates were notably greater than expected based on SDI included Central and Southern Sub-Saharan Africa, Oceania, Eastern Europe, Central Europe and high-income North America. Regions where injury DALY rates were notably lower than expected based on SDI included Eastern and Western Sub-Saharan Africa, South Asia, Southeast Asia and Western Europe.

Road injury

The expected road injury DALY rate by SDI shows that most regions decreased in terms of road injury DALYs as

SDI increased over time (see figure 3). South Asia, East Asia, Southern Sub-Saharan Africa and Eastern Europe are exceptions to this pattern, showing an initial increase and then a decline. In GBD 2017, the regions with worse than expected road injury DALYs based on SDI included North Africa and Middle East, Southern and Central Sub-Saharan Africa, Eastern Europe and Oceania, while regions with markedly better than expected rates included Eastern Sub-Saharan Africa, South Asia and Southern Latin America.

Interpersonal violence

In 2017, in all regions except for Southern Sub-Saharan Africa, Central Latin America, Tropical Latin America, Eastern Europe, Caribbean, Oceania and high-income North America, the observed interpersonal violence DALY rates were better than expected based on SDI (see figure 4). Between 1990 and 2017, in most regions with higher than expected DALYs, the gap between observed and expected interpersonal violence DALY rates decreased, except for Caribbean and Tropical Latin America, where the gap increased.

Self-harm

The patterns of observed and expected self-harm DALYs based on SDI by GBD regions between 1990 and 2017 differed markedly from those of other injuries (see figure 5). In 1990, observed self-harm DALY rates in East Asia and Eastern Europe were worse than expected based on SDI but rapidly declined over time, with observed DALY rates lower than expected in 2017. Southern Sub-Saharan Africa had worse than expected DALY rates but the other regions of Sub-Saharan Africa had better than expected DALY rates. North Africa and Middle East, Western Europe, Southeast Asia, and Andean, Central and Tropical Latin America all had better than expected DALY rates.

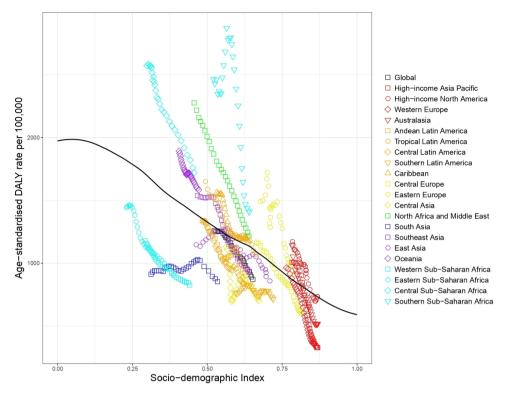


Figure 3 Co-evolution of road injury age-standardised DALY rates with SDI for the world and 21 GBD regions for 1990–2017 with comparison with the values expected on the basis of SDI alone. DALY, disability-adjusted life year; GBD, Global Burden of Disease; SDI, Socio-demographic Index.

Drowning

Drowning DALY rates between 1990 and 2017 decreased in almost every GBD region regardless of their SDI value (figure 6), except for Oceania, Eastern Europe and Southern

Sub-Saharan Africa. Eastern and Western Sub-Saharan Africa, North Africa and Middle East, Andean, Tropical, Central and Southern Latin America, Western Europe and Australasia had better than expected DALY rates, while Oceania,

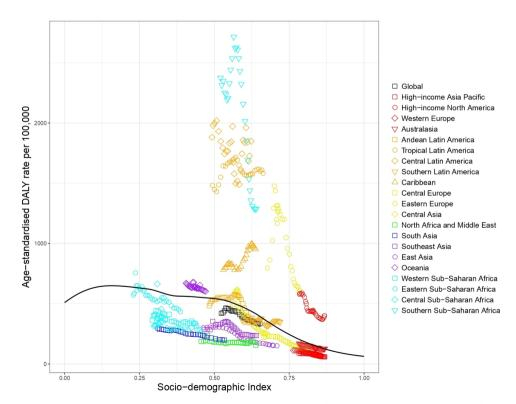


Figure 4 Co-evolution of interpersonal violence age-standardised DALY rates with SDI for the world and 21 GBD regions for 1990–2017 with comparison with the values expected on the basis of SDI alone. DALY, disability-adjusted life year; GBD, Global Burden of Disease; SDI, Sociodemographic Index.

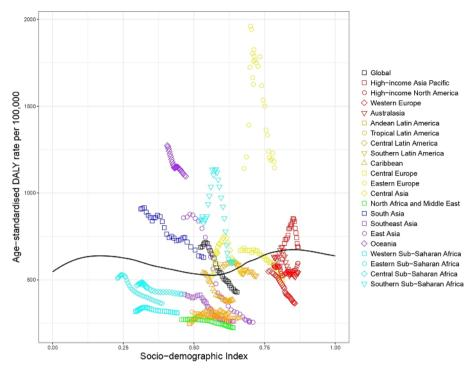


Figure 5 Co-evolution of self-harm age-standardised DALY rates with SDI for the world and 21 GBD regions for 1990–2017 with comparison with the values expected on the basis of SDI alone. DALY, disability-adjusted life year; GBD, Global Burden of Disease; SDI, Socio-demographic Index.

East Asia and Eastern Europe had worse than expected DALY rates based on SDI.

Falls

The patterns in falls globally followed more dynamic trends across regions as SDI increased from 1990 to 2017 (see figure 7). The regions that performed worse than expected in terms of SDI were Central Europe, Eastern Europe, South

Asia, Central Asia and Australasia. Among these, Central Asia and Central Europe decreased and then increased, while Eastern Europe increased and then decreased. South Asia decreased steadily, while Australasia increased steadily until recent years. Among regions that performed better than expected, Oceania had increasing rates as SDI increased, while high-income North America dropped precipitously and then started increasing as SDI increased.

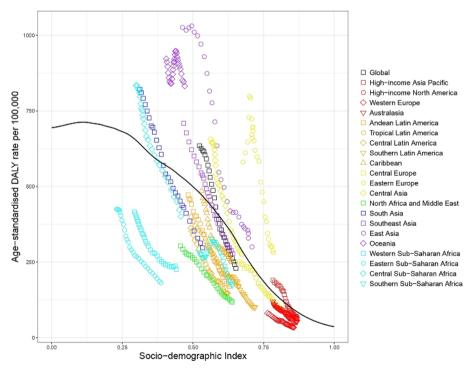


Figure 6 Co-evolution of drowning age-standardised DALY rates with SDI for the world and 21 GBD regions for 1990–2017 with comparison with the values expected on the basis of SDI alone. DALY, disability-adjusted life year; GBD, Global Burden of Disease; SDI, Socio-demographic Index.

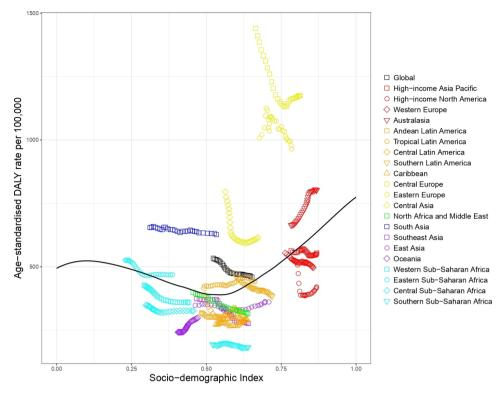


Figure 7 Co-evolution of falls age-standardised DALY rates with SDI for the world and 21 GBD regions for 1990–2017 with comparison with the values expected on the basis of SDI alone. DALY, disability-adjusted life year; GBD, Global Burden of Disease; SDI, Socio-demographic Index.

DISCUSSION

For many causes of injury, age-standardised DALY rates declined strikingly with increasing SDI, although road injury, interpersonal violence and self-harm did not strictly follow this pattern. Particularly for self-harm opposing patterns were observed in regions with similar SDI levels, for example, the trends in high-income Asia Pacific were opposite the trends in Western Europe, despite their proximity in terms of SDI. For road injuries, this effect was less pronounced; for nearly all regions, road injury DALY rates declined after 2005.

In Southern Sub-Saharan Africa, injury DALYs were worse than expected based on SDI in the overall injuries category as well as many of the specific injuries. In this region, road injury and interpersonal violence were important causes explaining the gap between observed and expected levels of overall injury DALYs. Many underlying and intertwining determinants of the high levels of interpersonal violence have been cited, including income inequality and poverty, high unemployment, rapid social change, corruption and poor rule of law, gender inequality, family breakdown, access to firearms, and alcohol and drug abuse. Despite these difficulties, however, and the worse-than-expected performance relative to SDI, our findings show that the DALY rates in Southern Sub-Saharan Africa have decreased from 2000 to 2017. This trend tallies with a reported declining number of injury deaths among young adults in South Africa. Service of the specific power of the specif

Of regions with a middle-high SDI, Eastern Europe stands out, because for most causes of injury, DALYs were much worse than expected based on SDI, particularly in the period 1990–2005. A compelling explanation for this finding may be the dissolution of the former Soviet Union and the resulting social and economic consequences on health and mortality.²⁹ However, others have argued that causes of the health crisis are more complex and may result from a combination of historical and contemporary forces, including lifestyle habits, such as alcohol use, economic

impoverishment, widening social inequality and the breakdown of political institutions.^{30 31} It should be noted that our study did aim to assess determinants of the burden of injury and caution is needed in attempting to draw conclusions with regard to possible reasons for regional trends and differences.

Another notable finding from our study was that for falls, at the higher levels of SDI, the composition of the disease burden shifted towards YLDs, rather than YLLs, as a more prominent driver of DALYs compared with areas with lower SDI. The proportion of DALYs due to YLDs also increases with higher levels of SDI among other injuries. It is possible that this shift in distribution reflects decreased mortality among injuries when people in higher SDI locations have access to better healthcare services. The shift in road injuries, for example, could be brought about by injury-prevention measures reducing the severity of the injury sustained (eg, seat belts and helmets) or by improved access to better quality care after an injury (eg, trauma systems). It is also possible that in age-standardised analyses, the shift towards YLDs may be due to the ageing of the population of countries with high SDI with commensurate age-related increases in injury incidence. For example, the incidence of falls increases substantially with age and most of the burden from falls in high-SDI countries occurs in the very old.³²

Limitations

Our analysis has several limitations. First, as SDI and time are correlated, we may be over interpreting SDI as a driver of change as it could well be driven largely by other factors changing over time, not necessarily linked to SDI, such as climate change.

Second, limited data are available to quantify burden of injuries in the world. Major limitations of the cause-of-death data are low or absent coverage of vital registration or verbal autopsy data in many parts of the world, incompleteness of

death certification systems and differences in the proportion of injury deaths classified in ill-defined codes.^{33–36} Few data were available for non-fatal injuries, and if data were available, injury was frequently recorded as a mix of cause and nature-of-injury codes and often a preponderance of natureof-injury codes, while our analyses require attributing health outcomes to cause of injury. As a result, many non-fatal injury hospitals and emergency departments data sets could not be used. Furthermore, short-term duration of several nature-ofinjury categories was based on expert-driven estimates because patient data was not available. Besides, gathering data on deaths and morbidity due to forces of nature (ie, disasters) and collective violence is complicated by the fact that their aftereffects may severely disrupt the infrastructure of vital and health registration systems.³⁷ The statistical methods that we have used to assess mortality, incidence and prevalence can borrow strength over time and geography to ensure an estimate for all causes and all countries. Nevertheless, estimates for populations and time periods with few or absent data are inherently less precise.

Non-fatal injuries are reported by both cause of injury and nature of injury. Since our model requires a one-to-one relationship between cause-of-injury and nature-of-injury category, we developed a nature-of-injuries severity hierarchy that selects the injury that was likely to be responsible for the largest burden in a person with more than one injury. This means that we ignore the other injuries sustained by such individuals and this may have led to some underestimation of the burden of non-fatal injury. We decided to use such a hierarchy after it proved difficult to use statistical methods on sparse data to parse estimates across co-occurring injuries.

A second methodological limitation is the assessment of the probability of permanent health loss, one of the main drivers of non-fatal burden of disease. The probability of long-term injury was based on patient-reported outcome data from follow-up studies in just three countries. Also, long-term patient-reported outcome data may be influenced by response shift bias. Response shift is a change of outcome due to a change of the measurement perspective of the respondent ('internal measurement scale'), where the usual change is towards adaptation. In our study, response shift may have resulted in an underestimation of the severity of long-term consequences of injury and consequently, to an underestimation of the non-fatal burden of injury.

Third, even though a strong correlation between SDI and injury DALYs, YLLs and YLDs was found, this cannot be interpreted as being causal in nature, because income per capita and education, two of the three components of SDI, were also used as covariates in all of the injury models except exposure to forces of nature and collective violence and legal intervention. In its original formulation, Murray *et al* suggested that SDI utility may be improved in the future through consideration of additional societal elements, such as inequality in each component.¹

CONCLUSIONS

The overall pattern is that of declining injury burden with increasing development. Not all injuries follow this pattern, suggesting that there are multiple underlying mechanisms influencing injury outcomes. The detailed understanding of these patterns helps to inform countries how best to respond to changes in injury outcomes that occur with development and, in case of countries where health gains outpace development, may

What is already known on the subject

 Morbidity and mortality from injuries are known to be affected by socioeconomic development.

What this study adds

- ► This study provides more recent estimates of global morbidity and mortality from injuries with a greater level of detail than has previously been reported and with an updated method for measuring sociodemographic development.
- This study found that many injuries decreased in terms of morbidity and mortality as sociodemographic development increased over time, but also identified important exceptions to this trend.
- ► The study adds to the body of discussion on how economic development and sociodemographic changes should be considered in preventing future injury burden.

help to identify which prevention and/or healthcare measures have been taken in these countries.

Author affiliations

- ¹Department of Public Health, Erasmus University Medical Center, Rotterdam, The Netherlands
- ²Institute for Health Metrics and Evaluation, University of Washington, Seattle, Washington, USA
- ³Department of Medicine, University College Hospital Ibadan, Ibadan, Nigeria ⁴Department of Anesthesiology, Kermanshah University of Medical Sciences, Kermanshah, Iran
- ⁵Department of Epidemiology, Jimma University, Jimma, Ethiopia
- ⁶Higher National School of Veterinary Medicine, Algiers, Algeria
- ⁷Evidence Based Practice Center, Mayo Clinic Foundation for Medical Education and Research, Rochester, Minnesota, USA
- ⁸Department of Population Health Research, King Abdullah International Medical Research Center, Riyadh, Saudi Arabia
- ⁹Department of Health Policy and Management, Kuwait University, Safat, Kuwait ¹⁰International Centre for Casemix and Clinical Coding, National University of Malaysia, Bandar Tun Razak, Malaysia
- ¹¹Department of Family and Community Medicine, King Abdulaziz University, Jeddah, Saudi Arabia
- ¹²Department of Oral and Maxillofacial Surgery, University Hospital
- Knappschaftskrankenhaus Bochum, Bochum, Germany
- ¹³King Saud University, Riyadh, Saudi Arabia
- ¹⁴Social Determinants of Health Research Center, Rafsanjan University of Medical Sciences, Rafsanjan, Iran
- ¹⁵Department of Health Policy and Administration, University of the Philippines Manila, Manila, Philippines
- ¹⁶Department of Applied Social Sciences, Hong Kong Polytechnic University, Hong Kong, China
- ¹⁷Department of Sociology and Social Work, Kwame Nkrumah University of Science and Technology, Kumasi, Ghana
- ¹⁸Center for International Health, Ludwig Maximilians University, Munich, Germany
- ¹⁹School of Health Sciences, Birmingham City University, Birmingham, UK
- ²⁰School of Science and Health, Western Sydney University, Sydney, New South Wales. Australia
- ²¹Oral Health Services, Sydney Local Health District, Sydney, New South Wales, Australia
- ²²Qom University of Medical Sciences, Qom, Iran
- ²³Education Development Center, Mashhad University of Medical Sciences, Mashhad, Iran
- Iran ²⁴Indian Institute of Public Health, Gandhinagar, India
- ²⁵The Judith Lumley Centre, La Trobe University, Melbourne, Victoria, Australia
- ²⁶General Office for Research and Technological Transfer, Peruvian National Institute of Health, Lima, Peru
- ²⁷School of Public Health, Auckland University of Technology, Auckland, New Zealand ²⁸Department of Research, Public Health Perspective Nepal, Pokhara-Lekhnath Metropolitan City, Nepal
- ²⁹School of Psychology, University of Auckland, Auckland, New Zealand

- ³⁰Heidelberg Institute of Global Health (HIGH), Heidelberg University, Heidelberg,
- ³¹T.H. Chan School of Public Health, Harvard University, Boston, Massachusetts, USA ³²Department of Psychiatry, Charles R. Drew University of Medicine and Science, Los Angeles, California, USA
- ³³Department of Psychiatry and Biobehavioral Sciences, David Geffen School of Medicine, University of California Los Angeles, Los Angeles, California, USA
- ³⁴Department of Community Medicine, Gandhi Medical College Bhopal, Bhopal, India ³⁵Social Determinants of Health Research Center, Lorestan University of Medical Sciences, Khorramabad, Iran
- ³⁶Department of Epidemiology and Biostatistics, Lorestan University of Medical Sciences, Khorramabad, Iran
- ³⁷Department of Epidemiology and Psychosocial Research, Ramón de la Fuente Muñiz National Institute of Psychiatry, Mexico City, Mexico
- ³⁸Nuffield Department of Population Health, University of Oxford, Oxford, UK
- ³⁹Department of Internal Medicine, University of São Paulo, São Paulo, Brazil ⁴⁰The George Institute for Global Health, New Delhi, India
- ⁴¹Centre for Global Child Health, The Hospital for Sick Children, Toronto, Ontario, Canada
 ⁴²Centre of Excellence in Women and Child Health, Aga Khan University, Karachi,
- Pakistan
- ⁴³Social Determinants of Health Research Center, Babol University of Medical Sciences, Babol, Iran

 44Centre for Adolescent Health, Murdoch Childrens Research Institute, Melbourne,
- Victoria, Australia
- ⁴⁵School of Population and Global Health, University of Melbourne, Melbourne, Victoria, Australia
- ⁴⁶Transport & Digital Development, World Bank, Washington, District of Columbia,
- USA ⁴⁷Transport and Road Safety (TARS) Research Department, University of New South Wales, Sydney, New South Wales, Australia
- ⁴⁸Institute of Epidemiology, Comenius University, Bratislava, Slovakia
- ⁴⁹National Institute of Public Health, Cuernavaca, Mexico
- ⁵⁰School of Medicine, University of the Valley of Cuernavaca, Cuernavaca, Mexico
- ⁵¹Department of Population and Health, Metropolitan Autonomous University, Mexico City, Mexico
- ⁵²Department of Medical Epidemiology and Biostatistics, Karolinska Institutet, Stockholm, Sweden
- ⁵³UCIBIO, University of Porto, Porto, Portugal
- ⁵⁴Colombian National Health Observatory, National Institute of Health, Bogota,
- ⁵⁵Epidemiology and Public Health Evaluation Group, National University of Colombia, Bogota, Colombia
- ⁵⁶National School of Public Health, Carlos III Health Institute, Madrid, Spain
- ⁵⁷Clinical Epidemiology Program, Ottawa Hospital Research Institute, Ottawa, Ontario, Canada
- 58 Department of Biochemistry and Biomedical Science, Seoul National University Hospital, Seoul, South Korea
- ⁵⁹Department of Pulmonary Medicine, Christian Medical College and Hospital (CMC), Vellore, India
- ⁶⁰Division of Plastic Surgery, University of Washington, Seattle, Washington, USA ⁶¹Institute of Public Health Kalyani, Kalyani, India
- ⁶²School of Health Science, Orebro University, Orebro, Sweden
- ⁶³Toxoplasmosis Research Center, Mazandaran University of Medical Sciences, Sari,
- ⁶⁴Department of General Surgery, Carol Davila University of Medicine and Pharmacy, Bucharest, Romania
 65Department of Surgery, Clinical Emergency Hospital Sf. Pantelimon, Bucharest,
- ⁶⁶National Drug and Alcohol Research Centre, University of New South Wales, Sydney, New South Wales, Australia
- Australian Institute for Suicide Research and Prevention, Griffith University, Mount
- Gravatt, Queensland, Australia
 68 Department of Global Health and Infection, Brighton and Sussex Medical School,
- ⁶⁹School of Public Health, Addis Ababa University, Addis Ababa, Ethiopia
- ⁷⁰Department of Nursing, Debre Markos University, Debre Markos, Ethiopia
- ⁷¹Centre for Global Child Health, The Hospital for Sick Children, University of Toronto, Toronto, Ontario, Canada
- ⁷²Department of Community Medicine, University of Peradeniya, Peradeniya, Sri Lanka
- ⁷³Center of Excellence in Health Service Management, Nguyen Tat Thanh University, Ho Chi Minh, Vietnam
- ⁷⁴University of New South Wales, Sydney, New South Wales, Australia
- ⁷⁵Sydney School of Public Health, University of Sydney, Sydney, New South Wales, Australia
- ⁷⁶United Nations World Food Programme, New Delhi, India
- ⁷⁷Department of Public Health Sciences, Karolinska Institutet, Stockholm, Sweden

- 78World Health Programme, Université du Québec en Abitibi-Témiscamingue, Rouyn-Noranda, Quebec, Canada
- Department of Pathology, Stavanger University Hospital, Stavanger, Norway ⁸⁰Department of Clinical Pathology, Mansoura University, Mansoura, Egypt
- 81 Public Health Department, Saint Paul's Hospital Millennium Medical College, Addis Ababa, Ethiopia
- ⁸²Multiple Sclerosis Research Center, Tehran University of Medical Sciences, Tehran, Iran
- ⁸³Department of Psychology, Federal University of Sergipe, Sao Cristovao, Brazil ⁸⁴Department of Neurobiology, Care Sciences and Society, Karolinska Institutet, Stockholm, Sweden
- ⁸⁵Division of Neurology, University of Ottawa, Ottawa, Ontario, Canada
- ⁸⁶REQUIMTE/LAQV, University of Porto, Porto, Portugal
- 87 Psychiatry Department, Kaiser Permanente, Fontana, California, USA
- ⁸⁸School of Health Sciences, A.T. Still University, Mesa, Arizona, USA
- ⁸⁹Department of Population Medicine and Health Services Research, Bielefeld University, Bielefeld, Germany

 90 College of Public Health, Medical and Veterinary Science, James Cook University,
- Douglas, Queensland, Australia
- ⁹¹Gene Expression & Regulation Program, The Wistar Institute, Philadelphia, Pennsylvania, USA
- ⁹²Department of Dermatology, Kobe University, Kobe, Japan
- ⁹³Department of Biostatistics, Mekelle University, Mekelle, Ethiopia
- ⁹⁴Adelaide Medical School, University of Adelaide, Adelaide, South Australia, Australia ⁹⁵Center for Clinical and Epidemiological Research, University of São Paulo, Sao Paulo, Brazil
- ⁹⁶Internal Medicine Department, University Hospital, University of São Paulo, Sao Paulo, Brazil
- ⁹⁷School of Medicine, Boston University, Boston, Massachusetts, USA
- ⁹⁸School of Public Health and Preventive Medicine, Monash University, Melbourne, Victoria, Australia
- ⁹⁹Department of Epidemiology and Biostatistics, Zhengzhou University, Zhengzhou, China
- ¹⁰⁰March of Dimes, Arlington, Virginia, USA
- 101 School of Public Health, West Virginia University, Morgantown, West Virginia, USA
- ¹⁰²Institute for Global Health, University College London, London, UK
- ¹⁰³Department of Pharmacology, Tehran University of Medical Sciences, Tehran, Iran 104Obesity Research Center, Shahid Beheshti University of Medical Sciences, Tehran,
- ¹⁰⁵Department of Radiology, Johns Hopkins University, Baltimore, Maryland, USA Department of Family and Community Medicine, Arabian Gulf University,
- Manama, Bahrain ⁹⁷School of Health and Environmental Studies, Hamdan Bin Mohammed Smart University, Dubai, United Arab Emirates
- ¹⁰⁸Biomedical Research Networking Center for Mental Health Network (CiberSAM),
- Madrid, Spain ¹⁰⁹Research and Development Unit, San Juan de Dios Sanitary Park, Sant Boi de Llobregat, Spain
- ¹⁰School of Nursing and Midwifery, Tabriz University of Medical Sciences, Tabriz, Iran
- ¹¹¹Independent Consultant, Tabriz, Iran ¹¹²Department of Public Health, Mizan-Tepi University, Teppi, Ethiopia
- ¹¹³Unit of Epidemiology and Social Medicine, University Hospital Antwerp, Wilrijk,
- 114Clinical Sciences, Karolinska University Hospital, Stockholm, Sweden
- ¹¹⁵School of Public Health, Curtin University, Perth, Western Australia, Australia 116Research Coordination, AC Environments Foundation, Cuernavaca, Mexico
- ¹¹⁷CISS, National Institute of Public Health, Cuernavaca, Mexico
- ¹¹⁸Department of Pediatrics, Dell Medical School, University of Texas Austin, Austin, Texas, USA
- ¹¹⁹Guilan Road Trauma Research Center, Guilan University of Medical Sciences, Rasht, Iran
- ¹²⁰Social Determinants of Health Research Center, Guilan University of Medical Sciences, Rasht, Iran
- ¹Department of Pharmacology and Therapeutics, Dhaka Medical College, Dhaka University, Dhaka, Bangladesh
- ¹²²Department of Pharmacology, Bangladesh Industrial Gases Limited, Tangail,
- Bangladesh

 123 Faculty of Dentistry, Department of Legal Medicine and Bioethics, Carol Davila University of Medicine and Pharmacy, Bucharest, Romania
- ¹²⁴Clinical Legal Medicine Department, National Institute of Legal Medicine Mina Minovici, Bucharest, Romania
- ¹²⁵Department of Epidemiology and Health Statistics, Central South University, Changsha, China
- ¹²⁶School of Public Health, University of the Western Cape, Bellville, Cape Town, South Africa
 127 Department of Public Health, Walter Sisulu University, Mthatha, South Africa
- ¹²⁸Department of Community Medicine, University of Ibadan, Ibadan, Nigeria

- ¹²⁹Research Institute for Endocrine Sciences, Shahid Beheshti University of Medical
- Sciences, Tehran, Iran
 ¹³⁰Institute for Physical Activity and Nutrition, Deakin University, Burwood, Victoria,
- Australia ¹³¹Sydney Medical School, University of Sydney, Sydney, New South Wales, Australia ¹³²Injury Division, The George Institute for Global Health, Newtown, New South Wales, Australia
- ¹³³Department of Global and Community Health, George Mason University, Fairfax,
- Virginia, USA

 134School of Management and Medical Education, Shahid Beheshti University of Medical Sciences, Tehran, Iran
- ¹³⁵Safety Promotion and Injury Prevention Research Center, Shahid Beheshti University of Medical Sciences, Tehran, Iran
- 136 Department for Health Care and Public Health, I.M. Sechenov First Moscow State Medical University, Moscow, Russia
- ¹³⁷Institute of Medicine, University of Colombo, Colombo, Sri Lanka
- ¹³⁸Faculty of Graduate Studies, University of Colombo, Colombo, Sri Lanka
- ¹³⁹Department of Community Medicine, Banaras Hindu University, Varanasi, India
- ¹⁴⁰Department of Ophthalmology, Heidelberg University, Mannheim, Germany
- ¹⁴¹Beijing Institute of Ophthalmology, Beijing Tongren Hospital, Beijing, China ¹⁴²Social Determinants of Health Research Center, University of Social Welfare and Rehabilitation Sciences, Tehran, Iran
- ¹⁴³Department of Family Medicine and Public Health, University of Opole, Opole, Poland
- ¹⁴⁴Institute of Family Medicine and Public Health, University of Tartu, Tartu, Estonia 145 Minimally Invasive Surgery Research Center, Iran University of Medical Sciences,
- ¹⁴⁶Department of Neurology, University of Washington, Seattle, Washington, USA ¹⁴⁷Hematology-Oncology and Stem Cell Transplantation Research Center, Tehran University of Medical Sciences, Tehran, Iran
- ¹⁴⁸Pars Advanced and Minimally Invasive Medical Manners Research Center, Iran University of Medical Sciences, Tehran, Iran
- ¹⁴⁹Department of Dermatology, Wolaita Sodo University, Wolaita Sodo, Ethiopia 150 Non-communicable Diseases Research Unit, Medical Research Council South Africa, Cape Town, South Africa
- ¹⁵¹Department of Medicine, University of Cape Town, Cape Town, South Africa ¹⁵²Department of Public Health and Community Medicine, Jordan University of Science and Technology, Ramtha, Jordan
- ¹⁵³Social Determinants of Health Research Center, Ahvaz Jundishapur University of Medical Sciences, Ahvaz, Iran
- ¹⁵⁴School of Food and Agricultural Sciences, University of Management and Technology, Lahore, Pakistan
- ¹⁵⁵Epidemiology and Biostatistics Department, Health Services Academy, Islamabad, Pakistan
- ¹⁵⁶Department of Public Health, Imam Muhammad Ibn Saud Islamic University, Riyadh, Saudi Arabia
- Department of Health Policy and Management, Johns Hopkins University, Baltimore, Maryland, USA
- ⁸Clinical Epidemiology Unit, Lund University, Lund, Sweden
- ¹⁵⁹Department of Preventive Medicine, Korea University, Seoul, South Korea Department of Health Sciences, Northeastern University, Boston, Massachusetts,
- USA ¹⁶¹School of Health Sciences, Kristiania University College, Oslo, Norway
- 162 CIBERSAM, San Juan de Dios Sanitary Park, Sant Boi de Llobregat, Spain
- ¹⁶³Catalan Institution for Research and Advanced Studies (ICREA), Barcelona, Spain
- ¹⁶⁴Department of Demography, University of Montreal, Montreal, Quebec, Canada ¹⁶⁵Department of Social and Preventive Medicine, University of Montreal, Montreal,
- Quebec, Canada

 166 Department of Public Health, Yuksek Ihtisas University, Ankara, Turkey
- ¹⁶⁷Department of Public Health, Hacettepe University, Ankara, Turkey
- ¹⁶⁸Department of Psychiatry, University of Nairobi, Nairobi, Kenya
- ¹⁶⁹Division of Psychology and Language Sciences, University College London,
- London, UK ¹⁷⁰School of Dentistry, The University of Queensland, Brisbane, Queensland, Australia ¹⁷¹Institute of Health Policy and Development Studies, National Institutes of Health, Manila, Philippines
- ¹⁷²Department of Community and Family Medicine, University of Baghdad, Baghdad, Iraq

 173HelpMeSee, New York City, New York, USA

 Department Mexica
- ¹⁷⁴International Relations Department, Mexican Institute of Ophthalmology,
- Queretaro, Mexico 1⁷⁵College of Optometry, Nova Southeastern University, Fort Lauderdale, Florida, USA ¹⁷⁶School of Public Health, University of Haifa, Haifa, Israel
- ¹⁷⁷Department of General Surgery, Aintree University Hospital National Health Service (NHS) Foundation Trust, Liverpool, UK
- ¹⁷⁸Department of Surgery, University of Liverpool, Liverpool, UK
- ¹⁷⁹Anesthesiology, Pain and Intensive Care Department, Federal University of São Paulo, Sao Paulo, Brazil

- ¹⁸⁰Radiology Department, Mansoura Faculty of Medicine, Mansoura, Egypt
- ¹⁸¹Ophthalmology Department, Aswan Faculty of Medicine, Aswan, Egypt
- ¹⁸²Institute of Medicine, Tribhuvan University, Kathmandu, Nepal ¹⁸³Department of Public Health, Trnava University, Trnava, Slovakia
- ¹⁸⁴Department of Primary Care and Public Health, Imperial College London, London,
- ¹⁸⁵Digestive Diseases Research Institute, Tehran University of Medical Sciences, Tehran, Iran
- ¹⁸⁶Non-communicable Diseases Research Center, Shiraz University of Medical Sciences, Shiraz, Iran
- ¹⁸⁷Department of Humanities and Social Sciences, Indian Institute of Technology, Roorkee, Haridwar, India
- 188 Department of Development Studies, International Institute for Population Sciences, Mumbai, India
- 189 Department of Maternal and Child Nursing and Public Health, Federal University of Minas Gerais, Belo Horizonte, Brazil

 190Surgery Department, Emergency University Hospital Bucharest, Bucharest,
- Romania
- ¹Department of Epidemiology and Biostatistics, Tehran University of Medical Sciences, Tehran, Iran
- ¹⁹²Research Department, The George Institute for Global Health, New Delhi, India 193 School of Medicine, University of New South Wales, Sydney, New South Wales,
- ¹⁹⁴School of Public Health, Bahir Dar University, Bahir Dar, Ethiopia
- ¹⁹⁵Neurology Department, Janakpuri Super Specialty Hospital Society, New Delhi,
- India

 196
 Neurology Department, Govind Ballabh Institute of Medical Education and Research, New Delhi, India
- ⁹⁷Department of Medical Laboratory Sciences, Bahir Dar University, Bahir Dar,
- ¹⁹⁸Peru Country Office, United Nations Population Fund (UNFPA), Lima, Peru ¹⁹⁹Department of Epidemiology and Biostatistics, Haramaya University, Harar, **Ethiopia**
- ²⁰⁰Breast Surgery Unit, Helsinki University Hospital, Helsinki, Finland
- ²⁰¹University of Helsinki, Helsinki, Finland
- ²⁰²Neurocenter, Helsinki University Hospital, Helsinki, Finland
- ²⁰³School of Health Sciences, University of Melbourne, Melbourne, Victoria, Australia ²⁰⁴Clinical Microbiology and Parasitology Unit, Zora Profozic Polyclinic, Zagreb,
- ²⁰⁵University Centre Varazdin, University North, Varazdin, Croatia
- ²⁰⁶Department of Propedeutics of Internal Diseases & Arterial Hypertension, Pomeranian Medical University, Szczecin, Poland
- Pacific Institute for Research & Evaluation, Calverton, Maryland, USA
- ²⁰⁸Achutha Menon Centre for Health Science Studies, Sree Chitra Tirunal Institute for Medical Sciences and Technology, Trivandrum, India
- ⁹Global Institute of Public Health (GIPH), Ananthapuri Hospitals and Research Centre, Trivandrum, India
- ²¹⁰Faculty of Internal Medicine, Kyrgyz State Medical Academy, Bishkek, Kyrgyzstan ²¹¹Department of Atherosclerosis and Coronary Heart Disease, National Center of
- Cardiology and Internal Disease, Bishkek, Kyrgyzstan
 ²¹²Institute of Addiction Research (ISFF), Frankfurt University of Applied Sciences,
- Frankfurt, Germany ³Department of Biostatistics, Hamadan University of Medical Sciences, Hamadan,
- ²¹⁴Hamadan University of Medical Sciences, Hamadan, Iran
- ²¹⁵Health Systems and Policy Research Unit, Ahmadu Bello University, Zaria, Nigeria
- ²¹⁶Faculty of Life Sciences and Medicine, King's College London, London, UK
- ²¹⁷Clinical Epidemiology and Public Health Research Unit, Burlo Garofolo Institute for Maternal and Child Health, Trieste, Italy
- ²¹⁸Department of Biomedical and Dental Sciences and Morphofunctional Imaging, University of Messina, Messina, Italy
- ²¹⁹Department of Neurology, Oasi Research Institute, Troina, Italy
- ²²⁰Department of Public Health Sciences, University of Miami, Miami, Florida, USA
- ²²¹Center for Health Systems Research, National Institute of Public Health, Cuernavaca, Mexico
- ²²²Department of Public Health Medicine, University of KwaZulu-Natal, Durban, South Africa
- ²²³Health Sciences Research Center, Mazandaran University of Medical Sciences, Sari,
- ²²⁴Social Determinants of Health Research Center, Kurdistan University of Medical Sciences, Sanandaj, Iran
 ²²⁵Department of Epidemiology and Biostatistics, Kurdistan University of Medical
- Sciences, Sanandaj, Iran
- ²²⁶Preventive Medicine and Public Health Research Center, Iran University of Medical Sciences, Tehran, Iran
- ²²⁷International Laboratory for Air Quality and Health, Queensland University of Technology, Brisbane, Queensland, Australia
- ²²⁸Gorgas Memorial Institute for Health Studies, Panama City, Panama

- ²²⁹Department of Surgery, University of Washington, Seattle, Washington, USA
- 1st Department of Ophthalmology, University of Athens, Athens, Greece
- Biomedical Research Foundation, Academy of Athens, Athens, Greece
- ²³²Health Management Reserach Center, Baqiyatallah University of Medical Sciences, Tehran, Iran
- ²³³Department of Health Management and Economics, Tehran University of Medical Sciences, Tehran, Iran
- ²³⁴Department of Pediatrics, University of British Columbia, Vancouver, British
- Columbia, Canada ²³⁵School of Medical Sciences, Science University of Malaysia, Kubang Kerian, Malaysia
- ²³⁶Department of Epidemiology, University of Alabama at Birmingham, Birmingham, Alabama, USA
- ²³⁷Department of Epidemiology & Biostatistics, Kermanshah University of Medical Sciences, Kermanshah, Iran
- ²³⁸Suraj Eye Institute, Nagpur, India
- ²³⁹Hospital of the Federal University of Minas Gerais, Federal University of Minas Gerais, Belo Horizonte, Brazil
- ²⁴⁰Cochrane South Africa, South African Medical Research Council, Cape Town, South
- Africa
 ²⁴¹General Surgery Department, Emergency Hospital of Bucharest, Bucharest,
- ²⁴²Center of Excellence in Behavioral Medicine, Nguyen Tat Thanh University, Ho Chi Minh, Vietnam
- ²⁴³Institute for Global Health Innovations, Duy Tan University, Hanoi, Vietnam
- ²⁴⁴Public Health Department, Universitas Negeri Semarang, Kota Semarang,
- ²⁴⁵Graduate Institute of Biomedical Informatics, Taipei Medical University, Taipei City, Taiwan

 ²⁴⁶Clinical Pharmacy Unit, Mekelle University, Mekelle, Ethiopia
- ²⁴⁷Centre of Cardiovascular Research and Education in Therapeutics, Monash University, Melbourne, Victoria, Australia
- ²⁴⁸Independent Consultant, Accra, Ghana
- Translational Health Research Institute, Western Sydney University, Penrith, New South Wales, Australia
- ²⁵⁰Department of Preventive Medicine, Kyung Hee University, Dongdaemun-gu, South Korea
 ²⁵¹HAST, Human Sciences Research Council, Durban, South Africa
- ²⁵²School of Public Health, Faculty of Health Sciences, University of Namibia, Osakhati, Namibia
- ²⁵³Department of Psychiatry and Behavioural Neurosciences, McMaster University, Hamilton, ON, Canada
- ²⁵⁴Department of Psychiatry, University of Lagos, Lagos, Nigeria
- ²⁵⁵Department of Pathology and Molecular Medicine, McMaster University, Hamilton, Ontario, Canada
- ²⁵⁶Institute of Physical Activity and Health, Autonomous University of Chile, Talca,
- Chile ²⁵⁷Applied Research Division, Public Health Agency of Canada, Ottawa, Ontario,
- Canada ²⁵⁸School of Psychology, University of Ottawa, Ottawa, Ontario, Canada
- Analytical Center, Moscow Institute of Physics and Technology, Dolgoprudny, Russia
- ²⁶⁰Committee for the Comprehensive Assessment of Medical Devices and
- Information Technology, Health Technology Assessment Association, Moscow, Russia ²⁶¹Department of Respiratory Medicine, Jagadguru Sri Shivarathreeswara Academy of
- Health Education and Research, Mysore, India ²⁶²Department of Medicine, Ottawa Hospital Research Institute, University of Ottawa,
- Ottawa, Ontario, Canada ²⁶³Department of Medical Humanities and Social Medicine, Kosin University, Busan,
- South Korea ⁴Department of Paediatrics, University of Melbourne, Melbourne, Victoria, Australia
- ²⁶⁵Population Health Department, Murdoch Childrens Research Institute, Melbourne,
- Victoria, Australia

 ²⁶⁶School of Optometry and Vision Science, University of New South Wales, Sydney, New South Wales, Australia
- ²⁶⁷Shanghai Mental Health Center, Shanghai Jiao Tong University, Shanghai, China ²⁶⁸Department of Psychiatry, Department of Epidemiology, Columbia University, New York City, New York, USA
- ²⁶⁹Department of Nephrology, Sanjay Gandhi Postgraduate Institute of Medical Sciences, Lucknow, India
- ²⁷⁰College of Medicine, University of Central Florida, Orlando, Florida, USA
- ²⁷¹College of Graduate Health Sciences, A.T. Still University, Mesa, Arizona, USA ²⁷²Department of Epidemiology & Biostatistics, Contech School of Public Health,
- Lahore, Pakistan ²⁷³Department of Immunology, Mazandaran University of Medical Sciences, Sari, Iran ²⁷⁴Molecular and Cell Biology Research Center, Mazandaran University of Medical Sciences, Sari, Iran
- ²⁷⁵Faculty of Medicine, Mazandaran University of Medical Sciences, Sari, Iran

- ²⁷⁶Sina Trauma and Surgery Research Center, Tehran University of Medical Sciences,
- Tehran, Iran
 ²⁷⁷School of Nursing and Healthcare Professions, Federation University, Heidelberg, Victoria, Australia
- ²⁷⁸National Centre for Farmer Health, Deakin University, Waurn Ponds, Victoria, Australia
- ²⁷⁹Society for Health and Demographic Surveillance, Suri, India
- ²⁸⁰Department of Economics, University of Göttingen, Göttingen, Germany
- ²⁸¹Department of Pharmacology, Shahid Beheshti University of Medical Sciences, Tehran, Iran
- ²⁸²Academic Public Health Department, Public Health England, London, UK
- ²⁸³WHO Collaborating Centre for Public Health Education and Training, Imperial College London, London, UK
- ²⁸⁴University College London Hospitals, London, UK
- ²⁸⁵School of Social Sciences and Psychology, Western Sydney University, Penrith, New South Wales, Australia ²⁸⁶Brien Holden Vision Institute, Sydney, New South Wales, Australia
- ²⁸⁷Organization for the Prevention of Blindness, Paris, France
- ²⁸⁸Kermanshah University of Medical Sciences, Kermanshah, Iran
- Department of Clinical Research, Federal University of Uberlândia, Uberlândia,
- Brazil ²⁹⁰Golestan Research Center of Gastroenterology and Hepatology, Golestan University of Medical Sciences, Gorgan, Iran
- ²⁹¹National Institute for Research in Environmental Health, Indian Council of Medical Research, Bhopal, India
- ²College of Medicine, University of Sharjah, Sharjah, United Arab Emirates
- ²⁹³Social Development & Health Promotion Research Center, Kermanshah University of Medical Sciences, Kermanshah, Iran
- ⁹⁴Health and Disability Intelligence Group, Ministry of Health, Wellington, New
- ²⁹⁵Department of Entomology, Ain Shams University, Cairo, Egypt
- Department of Surgery, Marshall University, Huntington, West Virginia, USA
- Department of Nutrition and Preventive Medicine, Case Western Reserve University, Cleveland, Ohio, USA
- ²⁹⁸Rheumatology Department, University Hospitals Bristol NHS Foundation Trust, Bristol, UK
- ²⁹⁹Institute of Bone and Joint Research, University of Sydney, Syndey, New South Wales, Australia
- ³⁰⁰Institute of Social Medicine, University of Belgrade, Belgrade, Serbia
- ³⁰¹Centre-School of Public Health and Health Management, University of Belgrade, Belgrade, Serbia
- ³⁰²ŬGC Centre of Advanced Study in Psychology, Utkal University, Bhubaneswar, India
- ³⁰³Udyam-Global Association for Sustainable Development, Bhubaneswar, India ³⁰⁴Department of Public Health Sciences, University of North Carolina at Charlotte, Charlotte, North Carolina, USA
- ⁰⁵School of Public Health, Imperial College London, London, UK
- Market Access Department, Bayer, Istanbul, Turkey
- 307 School of Health Sciences, Federal University of Santa Catarina, Ararangua, Brazil
- ³⁰⁸Department of Psychology, University of Alabama at Birmingham, Birmingham, Alabama, USA
- . Department of Psychiatry, Stellenbosch University, Cape Town, South Africa
- 310 Independent Consultant, Karachi, Pakistan
- 311 School of Medicine, Dezful University of Medical Sciences, Dezful, Iran
- ³¹²School of Medicine, Alborz University of Medical Sciences, Karaj, Iran
- 313 Chronic Diseases (Home Care) Research Center, Hamadan University of Medical Sciences, Hamadan, Iran

 314
 Centre for Medical Informatics, University of Edinburgh, Edinburgh, UK
- ³¹⁵Division of General Internal Medicine and Primary Care, Harvard University, Boston, Massachusetts, USA
- 316 Center for Pediatric Trauma Research, Research Institute at Nationwide Children's Hospital, Columbus, Ohio, USA
- National Institute of Infectious Diseases, Tokyo, Japan
- ³¹⁸Finnish Institute of Occupational Health, Helsinki, Finland
- ³¹⁹Institute of Medical Epidemiology, Martin Luther University Halle-Wittenberg, Halle, Germany
- ³²⁰Department of Medicine, University of Alabama at Birmingham, Birmingham, Alabama, USA
- ³²¹Medicine Service, US Department of Veteran Affairs, Birmingham, Alabama, USA
- ³²²Department of Epidemiology, School of Preventive Oncology, Patna, India
- ³²³Department of Epidemiology, Healis Sekhsaria Institute for Public Health, Mumbai,
- ³²⁴Department of Diseases and Noncommunicable Diseases and Health Promotion, Federal Ministry of Health, Brasilia, Brazil
- 325 Hospital Universitario de la Princesa, Autonomous University of Madrid, Madrid, Spain [°] ³²⁶Centro de Investigación Biomédica en Red Enfermedades Respiratorias (CIBERES),
- Madrid, Spain

- ³²⁷Department of Research Development, Federal Research Institute for Health Organization and Informatics of the Ministry of Health (FRIHOI), Moscow, Russia 328 Hull York Medical School, University of Hull, Hull City, UK
- ³²⁹Usher Institute of Population Health Sciences and Informatics, University of Edinburah, Edinburah, UK
- ³³⁰Federal Research Institute for Health Organization and Informatics of the Ministry of Health (FRIHOI), Moscow, Russia
- 331 Department of Psychiatry and Mental Health, University of Cape Town, Cape Town, South Africa
- Department of Psychology, Deakin University, Burwood, Victoria, Australia 333 Department of Community Medicine, Ahmadu Bello University, Zaria, Nigeria
- ³³⁴Department of Anesthesiology & Pain Medicine, University of Washington, Seattle, Washington, USA
- ³³⁵Department of Criminology, Law and Society, University of California Irvine, Irvine, California, USA

 336
 Department of Medicine, University of Valencia, Valencia, Spain
- ³³⁷Carlos III Health Institute, Biomedical Research Networking Center for Mental Health Network (CiberSAM), Madrid, Spain
- 338 School of Social Work, University of Illinois, Urbana, Illinois, USA
- ³³⁹Department of Community Medicine, Iran University of Medical Sciences, Tehran,
- Iran
 340Institute of Public Health, University of Gondar, Gondar, Ethiopia
 Adelaide South A ³⁴¹School of Public Health, University of Adelaide, Adelaide, South Australia, Australia ³⁴²School of Public Health, Post Graduate Institute of Medical Education and
- Research, Chandigarh, India ³⁴³Molecular Medicine and Pathology Department, University of Auckland, Auckland,
- 344Clinical Hematology and Toxicology, Military Medical University, Hanoi, Vietnam
- ³⁴⁵Department of Health Economics, Hanoi Medical University, Hanoi, Vietnam
- ³⁴⁶Lee Kong Chian School of Medicine, Nanyang Technological University, Singapore, Singapore 347 Division of Health Sciences, University of Warwick, Coventry, UK
- ³⁴⁸Department of Community Medicine, University of Nigeria Nsukka, Enugu, Nigeria
- ³⁴⁹Argentine Society of Medicine, Buenos Aires, Argentina
- ³⁵⁰Velez Sarsfield Hospital, Buenos Aires, Argentina
- ³⁵¹Central Research Institute of Cytology and Genetics, Federal Research Institute for Health Organization and Informatics of the Ministry of Health (FRIHOI), Moscow,
- ³⁵²Department of Statistics, University of Brasília, Brasília, Brazil
- ³⁵³Directorate of Social Studies and Policies, Federal District Planning Company, Brasília, Brazil
- 354 Raffles Neuroscience Centre, Raffles Hospital, Singapore, Singapore
- ³⁵⁵Yong Loo Lin School of Medicine, National University of Singapore, Singapore,
- Singapore
 356 Department of Medical and Surgical Sciences, University of Bologna, Bologna, Italy
- ³⁵⁷Occupational Health Unit, Sant'Orsola Malpighi Hospital, Bologna, Italy 358 Department of Health Care Administration and Economics, National Research University Higher School of Economics, Moscow, Russia
- ³⁵⁹Foundation University Medical College, Foundation University, Islamabad, Pakistan Department of Psychiatry, University of São Paulo, São Paulo, Brazil
- ³⁶¹Department of Psychology and Counselling, University of Melbourne, Melbourne, Victoria. Australia
- Department of Medicine, University of Melbourne, St Albans, Victoria, Australia
- ³⁶³Institute of Health and Society, University of Oslo, Oslo, Norway
- ³⁶⁴Department of Neurology, Technical University of Munich, Munich, Germany
- ³⁶⁵Centre for the Study of Regional Development, Jawahar Lal Nehru University, New Delhi India
- ³⁶⁶Department of Preventive Medicine, Northwestern University, Chicago, Illinois, USA
- ³⁶⁷Centre for Suicide Research and Prevention, University of Hong Kong, Hong Kong,
- China 368 Department of Social Work and Social Administration, University of Hong Kong,
- ³⁶⁹School of Allied Health Sciences, Addis Ababa University, Addis Ababa, Ethiopia ³⁷⁰Department of Psychopharmacology, National Center of Neurology and Psychiatry, Tokvo, Japan
- ³⁷¹Health Economics & Finance, Jackson State University, Jackson, Mississippi, USA
- ³⁷²School of Medicine, Tsinghua University, Beijing, China
- ³⁷³Department of Epidemiology and Biostatistics, Wuhan University, Wuhan, China
- ³⁷⁴Global Health Institute, Wuhan University, Wuhan, China
- ³⁷⁵Department of Obstetrics & Gynaecology, A.C.S. Medical College and Hospital, Islamabad, Pakistan
- ³⁷⁶Department of Epidemiology, University Hospital of Setif, Setif, Algeria
- ³⁷⁷Maternal and Child Health Division, International Centre for Diarrhoeal Disease Research, Dhaka, Bangladesh ³⁷⁸Department of Medicine, Monash University, Melbourne, Victoria, Australia
- ³⁷⁹Student Research Committee, Babol University of Medical Sciences, Babol, Iran

- ³⁸⁰School of Public Health and Management, Chongqing Medical University, Chongging, China
- ³⁸¹Indian Institute of Public Health, Public Health Foundation of India, Gurugram, India
- ³⁸²Department of Health Metrics Sciences, School of Medicine, University of Washington, Seattle, Washington, USA
- ³⁸³University of Melbourne, Melbourne, Queensland, Australia

Acknowledgements Mihailo Jakovlievic Serbia acknowledges support through the Grant OI 175 014 of the Ministry of Education Science and Technological Development of the Republic of Serbia. Shahrzad Bazargan-Hejai acknowledges support through the NIH National Center for Advancing Translational Science (NCATS) UCLA CTSI Grant Number UL1TR001881". Ashish Awasthi acknowledges support from the Department of Science and Technology, Government of India, New Delhi through INSPIRE Faculty program. Rafael Tabarés-Seisdedos acknowledges support in part by grant number PROMETEOII/2015/021 from Generalitat Valenciana and the national grant PI17/00719 from ISCIII-FEDER. Abdallah M Samy acknowledges support from a fellowship from the Egyptian Fulbright Mission Program. Eduarda Fernandes acknowledges support ID/MULTI/04378/2019 and UID/QUI/50006/2019 with FCT/MCTES support through Portuguese national funds. Félix Carvalho acknowledges support ID/MULTI/04378/2019 and UID/ QUI/50006/2019 with FCT/MCTES support through Portuguese national funds. llais Moreno Velásquezis acknowledges support from the Sistema Nacional de Investigacion, SENACYT (Panama). Louisa Degenhardt acknowledges support by an NHMRC research fellowship (#1135991) and by NIH grant NIDA R01DA1104470; The National Drug and Alcohol Research Centre is supported by funding from the Australian Government Department of Health under the Drug and Alcohol Program, Milena Santric Milicevic acknowledges the support from the Ministry of Education, Science and Technological Development, Republic of Serbia (Contract No. 175087). Kebede Deribe KD is supported by a grant from the Wellcome Trust [grant number 201900] as part of his International Intermediate Fellowship. Syed Aliunid acknowledges support from the International Centre for Casemix and Clinical Coding, Faculty of Medicine, National University of Malaysia and Department of Health Policy and Management, Faculty of Public Health, Kuwait University for the approval and support to participate in this research project. Jan-Walter De Neve was supported by the Alexander von Humboldt Foundation. Michael R Phillips acknowledges support from the Chinese National Natural Science Foundation of China (NSFC, No. 81371502). Sheikh Mohammed Shariful Islam acknowledges support from the National Heart Foundation of Australia and from a senior research fellowship from Deakin University. Duduzile Edith Ndwandwe acknowledges support from Cochrane South Africa, South African Medical Research Council. Tissa Wijeratne acknowledges the Department of Medicine, Faculty of Medicine, University of Rajarata, Saliyapura, Anuradhapura, Sri Lanka for their support.

Funding Funding for GBD 2017 was provided by the Bill and Melinda Gates Foundation.

Competing interests Dr. Carl Abelardo T Antonio reports personal fees from Johnson & Johnson (Philippines), Inc., outside the submitted work. Dr. Jasvinder Singh reports personal fees from Crealta/Horizon, Medisys, Fidia, UBM LLC, Medscape, WebMD, Clinical Care options, Clearview healthcare partners, Putnam associates, Spherix, the National Institutes of Health and the American College of Rheumatology, stock options in Amarin pharmaceuticals and Viking pharmaceuticals, participating in the steering committee of OMERACT, an international organization that develops measures for clinical trials and receives arm's length funding from 12 pharmaceutical companies, including Amgen, Janssen, Novartis, Roche, UCB Group, Ardea/Astra Zeneca, Bristol Myers Squibb, Celgene, EliLilly, Horizon Pharma, Pfizer, and Centrexion. Dr. Josep Maria Haro reports personal fees from Roche and Lundbeck, and that the institute for which they work provides services to Eli Lilly and Co., outside the submitted work. Dr. Mete Saylan is an employee of Bayer AG, outside the submitted work. Dr Sheikh Mohammed Shariful Islam is funded by National Heart Foundation of Australia and supported by a senior research fellowship from Deakin University, outside the submitted work. Dr. Spencer James reports grants from Sanofi Pasteur, outside the submitted work.

Patient consent for publication Not required.

Provenance and peer review Not commissioned; externally peer reviewed.

Data availability statement Data are available in a public, open access repository (ghdx.healthdata.org). Select data are available on reasonable request. Select input data may be obtained from a third party and are not publicly available.

Open access This is an open access article distributed in accordance with the Creative Commons Attribution 4.0 Unported (CC BY 4.0) license, which permits others to copy, redistribute, remix, transform and build upon this work for any purpose, provided the original work is properly cited, a link to the licence is given,

and indication of whether changes were made. See: https://creativecommons.org/licenses/by/4.0/.

ORCID iD

Spencer L James http://orcid.org/0000-0003-4653-2507

REFERENCES

- 1 Murray CJL, Barber RM, Foreman KJ, et al. Global, regional, and national disability-adjusted life years (DALYs) for 306 diseases and injuries and healthy life expectancy (HALE) for 188 countries, 1990–2013: quantifying the epidemiological transition. *The Lancet* 2015;386:2145–91.
- 2 Haagsma JA, Graetz N, Bolliger I, et al. The global burden of injury: incidence, mortality, disability-adjusted life years and time trends from the global burden of disease study 2013. *Inj Prev* 2016;22:3–18.
- 3 Omran AR. The epidemiologic transition. A theory of the epidemiology of population change. *Milbank Mem Fund Q* 1971;49:509–38.
- 4 Kassebaum NJ, Arora M, Barber RM, et al. Global, regional, and national disabilityadjusted life-years (DALYs) for 315 diseases and injuries and healthy life expectancy (HALE), 1990–2015: a systematic analysis for the global burden of disease study 2015. The Lancet 2016;388:1603–58.
- 5 Ahmed N, Andersson R. Unintentional injury mortality and socio-economic development among 15-44-year-olds: in a health transition perspective. *Public Health* 2000:114:416–22.
- 6 Moniruzzaman S, Andersson R. Relationship between economic development and risk of injuries in older adults and the elderly. A global analysis of unintentional injury mortality in an epidemiologic transition perspective. *Eur J Public Health* 2005:15:454–8.
- 7 Moniruzzaman S, Andersson R. Economic development as a determinant of injury mortality - a longitudinal approach. Soc Sci Med 2008;66:1699–708.
- 8 Muazzam S, Nasrullah M. Macro determinants of cause-specific injury mortality in the OECD countries: an exploration of the importance of GDP and unemployment. J Community Health 2011;36:574–82.
- 9 Fountoulakis KN. Suicide and the economic situation in Europe: are we experiencing the development of a 'reverse stigma'? *Br J Psychiatry* 2016;209:273–4.
- 10 Vallin J. Socio-Economic determinants of mortality in industrialized countries. Popul Bull UN 1980;13:26–41.
- 11 Bishai D, Quresh A, James P, et al. National road casualties and economic development. Health Econ 2006;15:65–81.
- 12 Khan UR, Sengoelge M, Zia N, et al. Country level economic disparities in child injury mortality. Arch Dis Child 2015;100(Suppl 1):S29–S33.
- 13 Wang H, Naghavi M, Allen C, et al. Global, regional, and national life expectancy, all-cause mortality, and cause-specific mortality for 249 causes of death, 1980–2015: a systematic analysis for the global burden of disease study 2015. *The Lancet* 2016;388:1459–544
- 14 GBD 2015 Disease and Injury Incidence and Prevalence Collaborators. Global, regional, and national incidence, prevalence, and years lived with disability for 310 diseases and injuries, 1990-2015: a systematic analysis for the global burden of disease study 2015. *Lancet* 2016;388:1545–602.
- 15 Lozano R, Naghavi M, Foreman K, et al. Global and regional mortality from 235 causes of death for 20 age groups in 1990 and 2010: a systematic analysis for the global burden of disease study 2010. The Lancet 2012;380:2095–128.
- 16 GBD 2013 Mortality and Causes of Death Collaborators. Global, regional, and national age-sex specific all-cause and cause-specific mortality for 240 causes of

- death, 1990-2013: a systematic analysis for the global burden of disease study 2013.
- 17 A Haagsma J, Van Beeck EF, Toet H. Posttraumatic stress disorder following injury: trajectories and impact on health-related quality of life. J Depress Anxiety 2013;S4.
- 18 Polinder S, van Beeck EF, Essink-Bot ML, et al. Functional outcome at 2.5, 5, 9, and 24 months after injury in the Netherlands. J Trauma 2007;62:133–41.
- 19 Ringburg AN, Polinder S, van Ierland MCP, et al. Prevalence and prognostic factors of disability after major trauma. J Trauma 2011;70:916–22.
- 20 Ringburg AN, Polinder S, Meulman TJ, et al. Cost-effectiveness and quality-of-life analysis of physician-staffed helicopter emergency medical services. Br J Surg 2009:96:1365–70.
- 21 United States National Study on the Costs and Outcomes of Trauma Care 2001-2003. Johns Hopkins Bloomberg School of Public Health, University of Washington, Westat, Inc.
- 22 van Loey NE, van Beeck EF, Faber BW, et al. Health-related quality of life after burns: a prospective multicenter cohort study with 18 months follow-up. J Trauma Acute Care Surg 2011.
- 23 Duan L, Deng X, Wang Y, et al. The National injury surveillance system in China: a six-year review. *Injury* 2015;46:572–9.
- 24 Agency for Healthcare Research and Quality (AHRQ). Medical Expenditure Panel Survey 1996-2012.
- 25 Mackenzie EJ, Rivara FP, Jurkovich GJ, et al. The national study on costs and outcomes of trauma. J Trauma 2007;63(6 Suppl):S54–S67.
- 26 Fullman N, Yearwood J, Abay SM, et al. Measuring performance on the healthcare access and quality index for 195 countries and territories and selected subnational locations: a systematic analysis from the global burden of disease study 2016. The Lancet 2018;391:2236–71.
- 27 Norman R, Matzopoulos R, Groenewald P, et al. The high burden of injuries in South Africa. Bull World Health Organ 2007;85:695–702.
- 28 Bah S. Unnoticed decline in the number of unnatural deaths in South Africa. S Afr Med J 2004;94:442–3.
- 29 Grigoriev P, Shkolnikov V, Andreev E, et al. Mortality in Belarus, Lithuania, and Russia: divergence in recent trends and possible explanations. Eur J Population 2010:26:245–74.
- 30 Chen LC, Wittgenstein F, McKeon E. The upsurge of mortality in Russia: causes and policy implications. *Popul Dev Rev* 1996;22:517–30.
- 31 Men T, Brennan P, Boffetta P, et al. Russian mortality trends for 1991-2001: analysis by cause and region. BMJ 2003:327.
- 32 Hartholt KA, Stevens JA, Polinder S, et al. Increase in fall-related hospitalizations in the United States, 2001-2008. J Trauma 2011;71:255–8.
- 33 Mahapatra P, Shibuya K, Lopez AD, et al. Civil registration systems and vital statistics: successes and missed opportunities. The Lancet 2007;370:1653–63.
- 34 Joubert J, Rao C, Bradshaw D, et al. Characteristics, availability and uses of vital registration and other mortality data sources in post-democracy South Africa. Glob Health Action 2012;5:19263–19.
- 35 Obermeyer Z, Rajaratnam JK, Park CH, et al. Measuring adult mortality using sibling survival: a new analytical method and new results for 44 countries, 1974-2006. PLoS Med 2010;7:e1000260.
- 36 Setel PW, Macfarlane SB, Szreter S, et al. A scandal of invisibility: making everyone count by counting everyone. The Lancet 2007;370:1569–77.
- 37 Obermeyer Z, Murray CJL, Gakidou E. Fifty years of violent war deaths from Vietnam to Bosnia: analysis of data from the world health survey programme. BMJ 2008;336:1482–6.