



Article

On the Use of Paper Sludge as Filler in Biocomposites for Injection Moulding

Vito Gigante ^{1,2}, Patrizia Cinelli ^{1,2,*}, Marco Sandroni ^{1,2}, Roberto D'ambrosio ^{1,2}, Andrea Lazzeri ^{1,2} and Maurizia Seggiani ^{1,2,*}

- Department of Civil and Industrial Engineering, University of Pisa, Largo Lucio Lazzarino 2, 56122 Pisa, Italy; vito.gigante@dici.unipi.it (V.G.); marco.sandroni@unipi.it (M.S.); roberto.dambrosio@ing.unipi.it (R.D.); andrea.lazzeri@unipi.it (A.L.)
- Department Consorzio Interuniversitario Nazionale per la Scienza e Tecnologia dei Materiali (INSTM), Via Giusti 9, 50121 Florence, Italy
- * Correspondence: patrizia.cinelli@unipi.it (P.C.); maurizia.seggiani@unipi.it (M.S.)

Abstract: The potential use of paper sludge (PS) as filler in the production of bio-composites based on poly lactic acid (PLA) and polybutylene adipate terephthalate (PBAT) was investigated. PS/PLA/PBAT composites, with addition of acetyl tributyl citrate (ATBC) as biobased plasticizer, were produced with PS loadings up to 30 wt.% by twin-screw extrusion followed by injection moulding. The composites were characterized by rheological measurements, thermogravimetric analysis (TGA), differential scanning calorimetry (DSC) and mechanical tests (tensile and impact resistance) to study the effect of PS on the processability, thermal stability, crystallinity and mechanical performance of polymeric matrix. The optimized composites at higher PS content were successfully processed to produce pots for horticulture and, in view of this application, preliminary phytotoxicity tests were conducted using the germination test on *Lepidium sativum* L. seeds. Results revealed that developed composites up to 30 wt.% PS had good processability by extrusion and injection moulding showing that PS is a potential substitute of calcium carbonate as filler in the production of bio-composites, and the absence of phytotoxic effects showed the possibility of their use in the production of pots/items for applications in floriculture and/or horticulture.

Keywords: biocomposites; paper sludge; waste; extrusion; mechanical properties; phytotoxicity



Citation: Gigante, V.; Cinelli, P.; Sandroni, M.; D'ambrosio, R.; Lazzeri, A.; Seggiani, M. On the Use of Paper Sludge as Filler in Biocomposites for Injection Moulding. *Materials* **2021**, *14*, 2688. https://doi.org/10.3390/ ma14102688

Academic Editor: Teofil Jesionowski

Received: 30 March 2021 Accepted: 29 April 2021 Published: 20 May 2021

Publisher's Note: MDPI stays neutral with regard to jurisdictional claims in published maps and institutional affiliations.



Copyright: © 2021 by the authors. Licensee MDPI, Basel, Switzerland. This article is an open access article distributed under the terms and conditions of the Creative Commons Attribution (CC BY) license (https://creativecommons.org/licenses/by/4.0/).

1. Introduction

New environmental and circular economy politics demand for the development of 100% bio-based closed loops maximizing the re-usage of each component present into the waste processing streams of the industries [1,2]. Therefore, sustainable strategies are necessary to deal with the large amounts of industrial by-products finding viable commercial applications.

Within this framework, the European paper and board industry accounted for more than 14 million tons of waste in 2019, where 54.5% of them derived from recycled paper production [3]. The main goal of the recycling process is to reclaim cellulose fibers while retaining paper quality both in terms of mechanical and optical properties.

In order to reuse those fibers, all the contaminants present have to be removed thus leading to the onset of different kinds of sludge which need to be properly disposed. Accordingly, the tissue paper production from recycled paper generates paper sludge (PS) up to 150 kg dry solids/tons of product [4].

The common disposal strategies for PS concern the landfilling and/or incineration, but several potential re-uses deriving from its composition can be explored [5,6]. PS, on dry basis, is mainly composed of short cellulose fibers and inorganic fillers as calcium carbonate ($CaCO_3$) (added along the production stage of recovered paper to achieve an

Materials **2021**, 14, 2688 2 of 13

improvement in its mechanical and optical properties) [6], small amount of heavy metals and functional and process chemicals.

Among the several valorization alternatives proposed for PS, biochar derived from its pyrolysis was employed in soil remediation contaminated by heavy metals due to its high contents of cellulose and reduced toxic components [7,8]. Moreover, PS can be converted into high-grade fuel and chemicals by different thermochemical approaches to provide energy [9]. Several studies have been reported also on the use of PS as filler in the manufacture of building materials (e.g., cements, bricks, concrete) [10,11].

Due to its high content of CaCO₃, many studies have carried out on the use of PS as filler or reinforcing in composites with thermoplastic polymers as polypropylene (PP) [12,13], high density polyethylene (HDPE) [14–16], and recycled HDPE [17].

In this context one of the major concerns to reach a practical application is to guarantee a sufficient interfacial filler/polymer matrix adhesion to improve the stress transfer between the two components. The polar-hydrophilic nature of paper sludge fibers with respect to the typically nonpolar-hydrophobic thermoplastic matrix needs the application of specific approaches aimed at improving the fibre-matrix interfacial bonding. This issue was addressed by grafting polymer matrix with hydrophilic functional group [18] or by using compatibilizers that bond the non-polar polymer matrix to the polar fibers [19].

The potential use of PS as filler in thermoplastic composites was extended to bioplastics as poly lactic acid (PLA) and polybutylene adipate terephthalate (PBAT) in the present work. PLA is one of the most studied renewable polymers, fully biobased and compostable. It represents a sustainable alternative to petro-derived plastics for a large variety of applications, ranging from the industrial to biomedical field. However, its brittleness and its poor barrier properties restrict its range of application [20]. To overcome these drawbacks, several strategies have been proposed as modification of the chemical structure of PLA chains by co-polymerization of lactide with different monomers [21]; and formulation of PLA-based blends by melt blending [22]. Among them, blending is a much more practical and cost-effective method compared to co-polymerization and, for these reasons, is the more frequently used method at industrial level. In this case, by adjusting the weight ratio between the selected polymers, tuning of mechanical and thermal properties of the blends can be achieved. Several binary and ternary blends with ductile polymers to improve PLA reduced toughness and flexibility have been reported in literature [23]. Among them, PBAT blended with PLA at percentages from 10 to 25 wt.% shows to be a valid toughening agent leading to a significant improvement of the elongation at break and Charpy impact resistance [24]. Ternary plasticized blends PLA/PBAT coupled with a polyolefin elastomer grafted with glycidyl methacrylate (POE-g-GMA) with addition (10 wt.%) of a biobased plasticizer were carried out to achieve an additional increase of the impact properties and tensile flexibility [25]. In particular, two different plasticizers were evaluated, one not reactive as acetyl tributyl citrate (ATBC) and one reactive as glycidyl ether (EJ-400), to further increase the polymers mobility, connected to the improvement of the elongation at break maintaining an adequate impact resistance.

In this work, PS/PLA/PBAT/ATBC composites were produced with different PS loadings (10, 20 and 30 wt.%) by twin-screw extrusion. The produced composites were characterized by rheological measurements, thermogravimetric analysis (TGA), differential scanning calorimetry (DSC) and mechanical tests (tensile and impact resistance) to study the effect of PS loading on the processability, thermal stability, crystallinity and mechanical performance of polymeric matrix. The optimized composites were processed by injection molding to produce pots for horticulture and, in view of this application, preliminary phytotoxicity tests based on the germination index of *Lepidium sativum* L. seeds were conducted using eluates of PS and PS-based composites.

2. Materials and Methods

2.1. Materials

The materials used for the production of the bio-composites were the following.

Materials **2021**, 14, 2688 3 of 13

Paper sludge (PS) was provided by Lucart S.p.A. (Lucca, Italy) in form of amorphous grey granular material with an apparent density of 0.97 g/cm³.

PLA2003D (extrusion grade) was purchased from NatureWorks (Minnetonka, MN, USA) having a melt flow index (MFI): 6 g/10 min (210 °C, 2.16 kg), nominal average molar mass: 180,000 g/mol, density: 1.24 g/cm³. It contains about 4% of D-lactic acid units which lower the melting point and crystallization tendency, improving the processability during the melt extrusion.

PBAT Ecoflex® C1200 was purchased from BASF (Ludwigshafen am Rhein, Germany). It is a biodegradable, random aliphatic-aromatic co-polyester based on the monomers 1.4-butanediol, adipic acid and terephthalic acid, having an MFI: 4 g/10 min (190 $^{\circ}$ C, 2.16 kg), nominal average molar mass: 126,000 g/mol, density: 1.26 g/cm³.

Acetyl tributyl citrate (ATBC) was purchased from Tecnosintesi S.p.A (Bergamo, Italy); it was used as biobased and biodegradable plasticizer. It is a colourless and odourless liquid having a density of 1.05 g/cm^3 and a molar mass of 402.5 g/mol.

Calcium carbonate, $CaCO_3$, (OMYACARB 1-AV) was purchased from Omya (Avenza/Carrara, Italy) and used as inorganic filler (average particle diameter of 1.6 μ m).

Calcium Stearate was purchased from Kemistab (Barcelona, Spain) and used as demoulding lubricant. It is a white powder with an acid value of 2% and calcium content of 7 wt.%.

2.2. Methods

2.2.1. Paper Sludge Pre-Treatment

PS was initially conditioned in a ventilated oven at $55\,^{\circ}$ C for 24 h, in order to make it sufficiently dry for the subsequent pulverization, carried out in a Fritsch pulveriser at 20,000 rpm with a 2 mm grid.

The resultant powder was then dried in an oven at 105 °C for 24 h. After drying, the sample was subjected to a second pass in the pulveriser. A small part of the obtained powder (below 2 mm) was used for the subsequent characterizations and the rest was used for the production of the composites.

2.2.2. Composites Production

In choosing the composition of the biocomposites to be studied, previous experiences on binary and ternary blends based on PLA, PBAT and ATBC were taken into account [24,25]. Ratio PLA/PBAT of 3.5 was used with the addition of ATBC as plasticizer to increase the ductility of the composite and counteract the expected fragility due to the addition of filler.

Grinded PS (with or without calcium carbonate) was fed by a gravimetric side feeder in a COMAC EBC 25 HT (Milan, Italy) co-rotating twin-screw extruder with L/D=44 together with PLA/PBAT granules (fed by the main feeder) and the liquid plasticizer fed by injection. The composition of the different produced composites is shown in Table 1. The extruded filaments were cooled in a water tank, blown with an air fan and then pelletized into 1 mm diameter granules. The granules were dried in a PIOVAN DP 604-615 dryer (Venice, Italy) at 50 $^{\circ}$ C for 24 h and, then, used for the subsequent characterizations and processing by injection molding.

Sample	PLA	PBAT	ATBC	CaCO ₃	PS	Total Filler	Ratio PLA/PBAT	Ratio PLA/(PBAT + ATBC)
Matrix1	70	20	10	0	0	0	3.5	2.3
Matrix1_10	63	18	9	0	10	10	3.5	2.3
Matrix1_20	56	16	8	0	20	20	3.5	2.3
Matrix1_30	49	14	7	0	30	30	3.5	2.3
Matrix1c_10	63	18	9	10	0	10	3.5	2.3
Matrix1c_20	56	16	8	10	10	20	3.5	2.3
Matrix1c 30	49	14	7	10	20	30	3.5	2.3

Table 1. Composition of produced biocomposites (wt %).

Materials **2021**, 14, 2688 4 of 13

As shown in Table 1, in the Matrix1 and Matrix1c the ratio PLA/(PBAT + ATBC) was always kept constant at 2.3 and in the Matrix1c, calcium carbonate was added as inorganic filler to evaluate the effect of mixture $PS/CaCO_3$ and to compare the effect of PS to that of $CaCO_3$. In all the formulations 1 wt.% (respect to the total of filler) of calcium stearate has been added to the filler in order to improve its flow-ability and to achieve a more homogeneous distribution within the polymer matrix [26].

2.2.3. Lab-Scale Injection Moulding

Using the Haake Minilab-MiniJet microcompounder (Thermofisher, Karlsruhe, Germany) (Figure 1a), the granules (Figure 1b,c) at different composition were used to produce "dog bone" specimens (Haake III Type 557-2290, size: $25 \times 5 \times 1.5 \text{ mm}^3$) for the tensile tests (Figure 1d) and specimens (ISO179:2010 [27], size: $80 \times 10 \times 4 \text{ mm}^3$) for the Charpy impact tests.




Figure 1. (a) Haake MiniLab mini-extruder equipped with Haake MiniJet II injection moulding (b) granules of Matrix1; (c) granules of Matrix1_20 (d) dog bone specimens containing 10, 20 and 30 % wt. of the PS (Matrix1 series).

The operating conditions in minilab and Minijet were set as follows: injection chamber temperature: $190\,^{\circ}$ C, screw rotation speed: $100\,\text{rpm}$, mould temperature: $43\text{--}45\,^{\circ}$ C, injection pressure: $770\,\text{bar}$, pressure application time: $9\,\text{s}$, post pressure: $400\,\text{bar}$, post-pressure time: $15\,\text{s}$.

2.3. PS and Composite Characterizations

Powdered PS was analysed by scanning electron microscope (SEM) FEI Quanta 450 FEG (ThermoFisher, Waltham, MA, USA) equipped with a large field detector for low kV imaging simultaneous secondary electron (SE). The sample was previously gold sputtered by using a sputter coater Edward S150B.

Thermogravimetric analysis (TGA) was conducted on the grinded PS using a TA Q-500 thermobalance (TA Instruments, Waters LLC, New Castle, DE, USA) to assess the thermal stability of the material and, consequently, the feasibility of its use at extrusion processing temperatures of PLA/PBAT matrix (180–200°C). About 20 mg of sample was heated in N2 from room temperature to 800 °C at 10 °C/min and the weight and rate of weight loss as a function of temperature were recorded.

Differential scanning calorimetric (DSC) analysis was conducted on the Matrix1 series using a Pyris (Perkin Elmer Instrument, Waltham, MA, USA) equipped with a Perkin

Materials **2021**, 14, 2688 5 of 13

Elmer IntraCooler 1 as a refrigerating system. The samples were subjected to 1st heating from 20 to 160 $^{\circ}$ C at a rate of 10 $^{\circ}$ C/min, followed by cooling from 160 to 20 $^{\circ}$ C at a rate of 20 $^{\circ}$ C/min and 2nd heating from 20–200 $^{\circ}$ C at a rate of 10 $^{\circ}$ C/min.

The crystallinity percentage (X_{cc}) of PLA in the binary blends was calculated as follow Equation (1):

 $X_{cc(PLA)} = \frac{\Delta H_{m(PLA)} - \Delta H_{cc(PLA)}}{\Delta H^{\circ}_{m(PLA)} w t_{PLA}} \times 100$ (1)

where $\Delta H_{m(PLA)}$ is the PLA melting enthalpy, $\Delta H_{cc(PLA)}$ is the PLA cold crystallization enthalpy, and $\Delta H^{\circ}_{m(PLA)}$ is the melting enthalpy of 100% crystalline PLA, taken equal to 93 J/g [28], wt_{PLA} is the total mass fraction of PLA in the blends. As a reference with pure PLA, a sample injection moulded dog-bone specimen of pure PLA was also thermal characterized.

Quasi-static tensile tests were carried out at room temperature on dog-bone specimens in accordance with ASTM D 638 with a crosshead speed of 10 mm/min, by an Instron 5500R universal testing machine (Canton, MA, USA) equipped with a 1 kN load cell, and interfaced with a computer running MERLIN Instron software 2.0 (Instron, Canton, MA, USA).

Charpy impact tests were performed at room temperature on 2-mm V-notched specimens using a 15 J Charpy pendulum (CEAST 9050, Instron, Canton, MA, USA) following the standard method ISO 179:2000.

For each mechanical test, at least five replicates were carried out.

Rheological analysis of the Matrix1 and its composites was carried out using an Anton Paar MCR 92 rheometer (Anton Paar, Graz, Austria), with parallel-plate setup (25 mm diameter, 1 mm gap), in the temperature range of 160–200 °C and at frequencies in the range 0.314–28 rad/s. All measurements were conducted under 0.2% strain to ensure that they were done in the linear viscoelastic region. The storage modulus G', the loss modulus G'' and complex viscosity η^* were recorded as a function of angular frequency ω . All the samples were dried before testing and three replicates were carried out for each sample.

The optimized composites were used to produce pots for horticulture by injection moulding in order to validate their industrial processability.

Finally, in view of the potential use of PS-based composites for the production of items for applications in agriculture, a preliminary phytotoxicity test was performed using *Lepidium sativum* L. seeds exposed to eluates from powdered PS and pellets containing 30 wt.% PS (sample Matrix1_30). Powdered PS and pellets of size below 2 mm were subjected to extraction in deionised water for 24 h (1:10 g:mL). The extract was then filtered through 0.45 μ m filter membranes and aliquots of 2.5 mL of eluate, as it is (100%) and diluted with deionised water (50%), were placed in Petri dishes (diameter of 90 mm) containing a Whatman filter paper disc. In each capsule, 10 seeds of *L. sativum* were added. The seeds inside the capsules were incubated in a thermostatic chamber at a temperature of 24–26 °C for 72 h [28].

The germination index (GI) of *Lepidium sativum* L. seeds was calculated by the Equation (2) [29]:

$$IG(\%) = \frac{Gc \cdot Lc}{Gt \cdot Lt} \times 100 \tag{2}$$

where: Gc and Gt is number of germinated seeds in the sample and with the deionised water, respectively; Lc and Lt is mean root length in the sample and with the deionised water, respectively. Three replicates were performed for each sample (Figure 2).

Materials **2021**, 14, 2688 6 of 13



Figure 2. Set-up of the L. sativum seed germination test and germinated seeds after 72 h.

3. Results and Discussion

3.1. Morphological Analysis

Figure 3 shows SEM images of the grinded-dried PS at various magnifications.




Figure 3. SEM images of pulverised PS at various magnifications: ×500 (left) and ×1600 (right).

It can be seen irregular, cracked, and short fibres, mixed with aggregates of mineral particles (calcium carbonate). These fibres have length of 200–500 microns with a diameter of around 10 microns (average L/D=35).

3.2. Thermogravimetric Analysis

Figure 4 shows the thermogravimetric (TG) and derivate thermogravimetric (DTG) curves of the PS obtained under nitrogen atmosphere as a function of temperature.

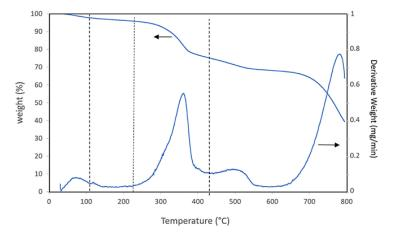


Figure 4. TG and DTG curves of the paper industry residue.

Materials 2021, 14, 2688 7 of 13

As can be seen, the PS has an initial weight loss of about 4% from room temperature to $105\,^{\circ}\text{C}$ due to the moisture adsorbed before the test; up to $220\,^{\circ}\text{C}$ PS is thermally stable and starts to degrade after $220\,^{\circ}\text{C}$ with a weight loss of 16% up to $390\,^{\circ}\text{C}$, attributable to the decomposition of hemicelluloses and cellulose of fibres [30]. At higher temperatures the decomposition of the organic fraction is completed and the decomposition of the calcium carbonate starts above $600\,^{\circ}\text{C}$ [31]. Thus, the thermal stability of PS up to $220\,^{\circ}\text{C}$ attests its suitability to be processed with PLA/PBAT matrix having extrusion temperatures below these values and, consequently, no significant PS degradation is expected during its processing by extrusion.

3.3. Tensile Tests

Table 2 shows the effect of the amount and nature of filler (PS or PS/CaCO₃) on the tensile properties of the various developed composites. In addition, to facilitate the comparison between the various formulations and to better analyze the effect of PS content and the total filler content on the mechanical properties of the PLA/PBAT/ATBC matrix, the results of tensile test are reported in Figure 5.

Sample	Young's Modulus (GPa)	Stress at Yield (MPa)	Yield Elongation (%)	Stress at Break (MPa)	Elongation at Break (%)
Matrix1	1.5 (0.15 *)	16.1 (1.9 *)	5.6 (1.1 *)	22.2 (0.6 *)	483.2 (10.4 *)
Matrix1_10	1.5 (0.27 *)	13.5 (1.6 *)	6.1 (1.8 *)	16.5 (1.6 *)	372.0 (12.8 *)
Matrix1_20	1.8 (0.17 *)	13.3 (1.0 *)	5.8 (0.7 *)	12.0 (0.2 *)	119.7 (2.6 *)
Matrix1_30	2.0 (0.26 *)	16.2 (1.4 *)	5.2 (1.1 *)	12.3 (0.5 *)	35.6 (5.7 *)
Matrix1c_10	1.8 (0.06 *)	25.7 (2.1 *)	4.4 (0.81 *)	26.8 (0.7 *)	445.1 (17.7 *)
Matrix1c_20	1.9 (0.04 *)	25.0 (0.5 *)	4.3 (0.75 *)	21.8 (0.1 *)	330.4 (7.3 *)
Matrix1c_30	2.1 (0.10 *)	23.8 (0.02 *)	4.7 (0.03 *)	15.3 (0.1 *)	79.0 (31.6 *)

Table 2. Results of tensile tests of the biocomposites studied.

^{*} Standard deviation.

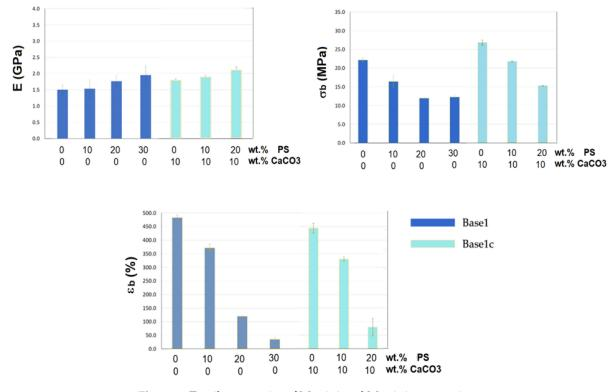


Figure 5. Tensile properties of Matrix1 and Matrix1c composites.

Materials **2021**, 14, 2688 8 of 13

It can be firstly noticed, in general, that the elastic modulus increased with the addition of filler (PS or mixture PS/CaCO₃) and a concomitant reduction of the stress at break occurred, more pronounced for the composites with only PS as filler (series Matrix1). Given that the fibres are irregular, cracked, and short, mixed with aggregates of mineral particles, it was expected that there would be a reduction in elongation at break compared to the matrix. The cause is related to the increasing of stress intensification points and defects that lead to specimen failure even at lower breaking load values. On the other hand, it has been observed an increase in stiffness in all the biocomposites.

These results can be attributed to poor interfacial interactions that markedly reduce the stress transfer from the matrix to the fibres, leading to lower tensile strength, as evidenced by several works [32–35] where the resulting composites exhibited higher elastic modulus but lower tensile strength compared to pure matrix.

Concerning the difference observed between the Matrix1 and Matrix1c composites, with the same total filler content, this can attributable to greater heterogeneity of the PS, consisting of inorganic aggregates and short hemicellulose/cellulose fibres, and larger particle size compared to the used calcium carbonate which leads to a worse distribution of the PS in the matrix with consequent worsening of the breaking load and elongation. In any case, acceptable values of tensile strength are obtained even with 30 wt.% of PS (Matrix1_30); for this reason, the following characterizations were focused on the Matrix1 series where only PS was used as alternative to calcium carbonate, traditionally used as an inorganic filler in polymeric matrices.

3.4. Charpy Impact Resistance

The impact strength values (Table 3) obtained for Matrix1 composites showed that the energy absorbed was approximately three times lower than the matrix Matrix1, but higher than the typical values obtained for PLA-based composites containing lignocellulose fibres [36,37]. In any case, the values remain sufficiently high, also up 30 wt.% PS, for their use in the production of items as plant pots.

Sample	Charpy Impact Strength (kJ/m ²	
Matrix1	13.24 (0.99 *)	
Matrix1_10	5.41 (0.14 *)	
Matrix1_20	4.74 (0.30 *)	
Matrix1 30	4.20 (0.45 *)	

Table 3. Charpy Impact Strength values for Matrix1 series.

3.5. Rheological Tests

Figure 6 shows the complex viscosity curves obtained for the Matrix1 composites by rotational rheometer at different temperatures (160–190 °C). All samples showed a shear-thinning as behaviour, without presence of plateau at low frequencies. At the investigated temperatures, the viscosity of Matrix1_30 was the highest, as expected, the viscosity of Matrix1_10 was intermediate while Matrix1 and Matrix1_20 showed the lowest viscosities, often overlapping or very similar. At high frequency, the viscosity of Matrix 1_30 continued to be higher and Matrix1_20 with lower viscosity at temperatures of 170-190 °C; only at 160 °C, the lower the content the lower the viscosity observed. These results can be attributable to the degradation that PS can induce on the PLA by extrusion and subsequent heating during the rheological analysis [38]. In fact, cellulose and residual inner moisture can induce hydrophilic degradation in PLA at high temperatures [39]. So, at high temperatures, up to 20 wt.% PS the effect of degradation of PLA, induced by the hemicellulose/cellulose fibres of PS, determined the increase of fluidity of the composites, whereas at higher PS content (30 wt.%) the filler effect on viscosity overcame the degradation effect. In any case, at high frequencies, all composites showed an adequate viscosity for their process-ability by injection moulding.

Materials **2021**, 14, 2688 9 of 13

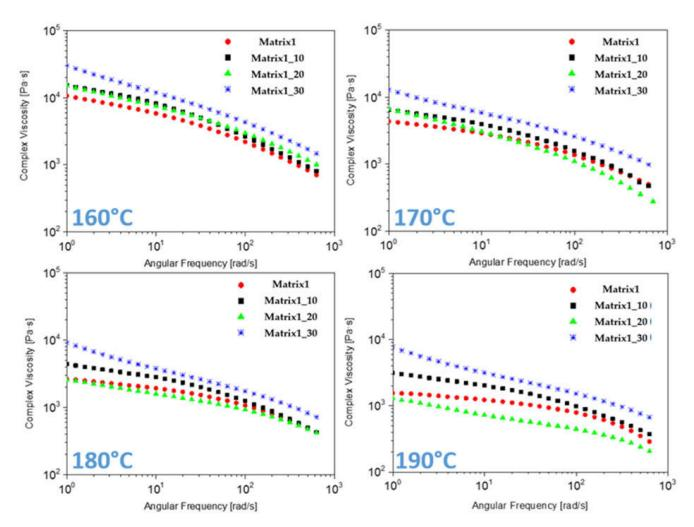


Figure 6. Rotational rheometer measurements at different temperatures.

3.6. DSC Analysis

DSC analysis was conducted to assess the effect of PS on polymer matrix transitions. Figure 7 shows the DSC curves of the 2nd heating of PLA and Matrix1 series, and Table 4 shows the average values of Xcc (crystallinity percentage), glass transition temperature, T_g , crystallization temperature and enthalpy, T_c and Δh_c , melting temperature and enthalpy, T_m and Δh_m .

From the comparison between the thermograms of PLA and of Matrix1, it can be noticed that PLA shows a wide event between 90 and 140 °C with a minimum at about 115 °C, attributable to the cold crystallization of the polymer during the 2nd heating. The same exothermic event resulted more evident in the Matrix1 and occurred at a lower temperature (96 °C), indicating a higher crystallization capacity of the sample, due probably to the presence of the PBAT. In fact, PBAT can act as nucleation agent by promoting PLA crystallization [40,41]. Moreover, as also described by Haddar and Qiao [16,19], PS, used as a filler in HDPE-based composites, can promote a slight increase in the crystallinity of HDPE.

Table 4. Data obtained from DSC measurement.

Sample	T _g (°C)	T _c (°C)	Δh _c (J/g)	T _m (°C)	Δh _m (J/g)	X cc (%)
PLA	64.0	115	-	165.0	17.6	18.9
Matrix1	45.0	95.1	12.9	153.3	31.3	28.3
Matrix1_10	43.1	97.0	12.4	152.0	32.6	34.5
Matrix1_20	44.9	92.7	13.3	155.0	32.4	36.7
Matrix1_30	44.6	97.5	13.5	155.6	33.5	43.9

Materials 2021, 14, 2688 10 of 13

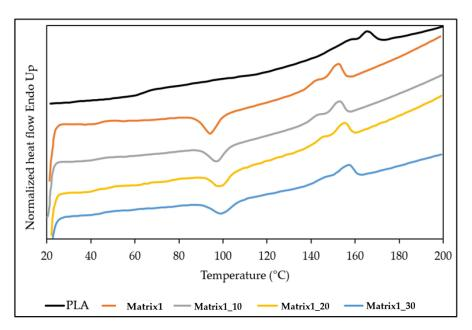


Figure 7. DSC Thermogram of Matrix1 series compared with pure PLA.

As can be observed, similarly to the T_g , also the melting temperature of Matrix1 is lower than that of neat PLA. In any case, the presence of PS, even at 30 wt.%, did not appreciably modify the characteristic temperatures and relative enthalpies of the Matrix1.

3.7. Injection Moulded Pots Production

On the basis of the good results obtained in terms of process-ability, rheological and mechanical properties, Matrix1_20 and Matrix1_30 were selected to carry out the industrial moulding of plant pots at Nuova Pasquini e Bini S.P.A. (Lucca, Italy), a pots moulding company. Matrix1_20 and Matrix1_30 were chosen given their high PS content and, consequently, more economically competitive than filler-free matrix.

Figure 8 shows photos of the moulded pots (18 cm in diameter) for nurseries. No problem occurred during the moulding phase, the production speed was only reduced due to the longer times required for cooling the mould, reaching 150 pots/h.

The products were flexible and passed the crash test and qualitative analysis conducted on site.



Figure 8. Injection molding pots of Matrix1_30 formulations.

Materials **2021**, 14, 2688 11 of 13

3.8. Phytotoxicity Test

In view of the potential use of PS in PLA/PBAT-based composites for the production of items for agriculture such as pots, as investigated in this work, a preliminary phytotoxicity test was performed using eluates extracted from grinded PS and Matrix1_30 granules. Figure 9 shows some photos of set-up used to obtain the eluates and the resultant eluates.



Figure 9. (a) Set-up for the preparation of the eluates and (b) the eluates obtained from PS and graules containing 30 wt.% PS (Matrix1_30).

The germination indices obtained, at the end of the incubation period of *L. sativum* seeds, are reported in Table 5. As shown, the GI values were well above the GI threshold value of 60%, considered safe for eluates obtained from compost [42], and well above those found with deionised water (control). These results indicate, therefore, that both the PS as it is and Matrix1_30 granules result not potentially phytotoxic.

Table 5. Germination index (GI) of L sativum seeds.

Samuel o	P	S	Matrix1_30
Sample	100% Eluate	50% Eluate	100 % Eluate
IG (%)	204	110	123

It should be noted that in the case of the eluate obtained with PS, roots up to 78 mm long were obtained, evidencing also radicalization in the paper filter.

4. Conclusions

In the present work, the possibility of using paper sludge (PS) as filler in bio-composites based on PLA/PBAT and ATBC was investigated. The produced bio-composites showed a good process-ability by extrusion and injection moulding up to 30 wt.% PS, successfully obtaining mould pots for horticulture. Preliminary phytotoxicity tests conducted using *Lepidium sativum* L. seeds showed positive effects of PS eluates on both germination and root elongation. The good process-ability by extrusion and injection moulding of the developed composites up to 30 wt.% PS showed that this waste form paper industry is a real and competitive substitute of calcium carbonate as filler in the production of bio-composites for applications in floriculture and/or horticulture.

Author Contributions: Conceptualization, A.L., M.S. (Maurizia Seggiani) and P.C.; methodology, M.S. (Maurizia Seggiani); formal analysis, V.G. and M.S. (Marco Sandroni); investigation, V.G. and M.S. (Marco Sandroni); resources, A.L.; writing—original draft preparation, M.S. (Maurizia Seggiani), V.G., R.D.; writing—review and editing, M.S. (Maurizia Seggiani) and R.D. and P.C.; supervision, M.S. (Maurizia Seggiani); project administration, M.S. (Maurizia Seggiani); funding acquisition, M.S. (Maurizia Seggiani) All authors have read and agreed to the published version of the manuscript.

Materials **2021**, 14, 2688 12 of 13

Funding: This research was funded by Fondazione Cassa di Risparmio di Lucca (Lucca, Italy)—Research call 2019-2021 (Project BIOTEMA).

Institutional Review Board Statement: Not applicable.

Informed Consent Statement: Not applicable.

Data Availability Statement: The data presented in this study are available on request from the corresponding author.

Acknowledgments: The authors would like to thank Lucart S.p.A. (Lucca, Italy) for providing the paper sludge, Nuova Pasquini and Bini S.p.A. (Altopascio, Italy) for moulding of pots using the developed composites, Niccoletta Barbani for her support in carrying out the TG and DSC analyses; Irene Anguillesi for her support in carrying out the rheological tests and Centre for Instrumentation Sharing, University of Pisa (CISUP) for its support in the use of FEI Quanta 450 FEG scanning electron microscope.

Conflicts of Interest: The authors declare no conflict of interest.

References

 Carbonell-Verdu, A.; Boronat, T.; Quiles-Carrillo, L.; Fenollar, O.; Dominici, F.; Torre, L. Valorization of Cotton Industry Byproducts in Green Composites with Polylactide. J. Polym. Environ. 2020, 28, 2039–2053. [CrossRef]

- 2. La Mantia, F.P.; Morreale, M. Green composites: A brief review. Compos. Part A Appl. Sci. Manuf. 2011, 42, 579–588. [CrossRef]
- 3. Confederation of European Paper Industries (CEPI). 2019 European Pulp & Paper Industry; Confederation of European Paper Industries (CEPI): Brussels, Belgium, 2019.
- 4. Deviatkin, I. Wastewater treatment and deinking sludge utilization possibilities for energy and material recovery in the Leningrad region. Master's Thesis, Lappeenranta University of Technology, Lappeenranta, Finland, 2013.
- 5. Monte, M.C.; Fuente, E.; Blanco, A.; Negro, C. Waste management from pulp and paper production in the European Union. *Waste Manag.* **2009**, *29*, 293–308. [CrossRef] [PubMed]
- 6. Tofani, G.; de Nys, J.; Cornet, I.; Tavernier, S. Alternative Filler Recovery from Paper Waste Stream. *Waste Biomass Valorization* **2021**, *12*, 503–514. [CrossRef]
- 7. Paz-Ferreiro, J.; Plasencia, P.; Gascó, G.; Méndez, A. Biochar from Pyrolysis of Deinking Paper Sludge and Its Use in the Remediation of Zn-polluted Soils. *L. Degrad. Dev.* **2017**, *28*, 355–360. [CrossRef]
- 8. Méndez, A.; Paz-Ferreiro, J.; Araujo, F.; Gascó, G. Biochar from pyrolysis of deinking paper sludge and its use in the treatment of a nickel polluted soil. *J. Anal. Appl. Pyrolysis* **2014**, *107*, 46–52. [CrossRef]
- 9. Lou, R.; Wu, S.; Lv, G.; Yang, Q. Energy and resource utilization of deinking sludge pyrolysis. *Appl. Energy* **2012**, *90*, 46–50. [CrossRef]
- 10. Yan, S.; Sagoe-Crentsil, K.; Shapiro, G. Reuse of de-inking sludge from wastepaper recycling in cement mortar products. *J. Environ. Manag.* **2011**, 92, 2085–2090. [CrossRef] [PubMed]
- 11. Singh, S.K.; Kulkarni, S.; Kumar, V.; Vashistha, P. Sustainable utilization of deinking paper mill sludge for the manufacture of building bricks. *J. Clean. Prod.* **2018**, 204, 321–333. [CrossRef]
- 12. Qiao, X.; Zhang, Y.; Zhang, Y. Ink-eliminated paper sludge flour as filler for polypropylene. *Polym. Polym. Compos.* **2003**, *11*, 321–326. [CrossRef]
- 13. Ismail, H.; Salmah; Bakar, A.A. The effect of paper sludge content and size on the properties of polypropylene (PP)-ethylene propylene diene terpolymer (EPDM) composites. *J. Reinf. Plast. Compos.* **2005**, *24*, 147–159. [CrossRef]
- 14. Hamzeh, Y.; Ashori, A.; Mirzaei, B. Effects of Waste Paper Sludge on the Physico-Mechanical Properties of High Density Polyethylene/Wood Flour Composites. *J. Polym. Environ.* **2011**, *19*, 120–124. [CrossRef]
- 15. Haddar, M.; Elloumi, A.; Koubaa, A.; Bradai, C.; Migneault, S.; Elhalouani, F. Synergetic effect of Posidonia oceanica fibres and deinking paper sludge on the thermo-mechanical properties of high density polyethylene composites. *Ind. Crop. Prod.* **2018**, 121, 26–35. [CrossRef]
- 16. Haddar, M.; Elloumi, A.; Koubaa, A.; Bradai, C.; Migneault, S.; Elhalouani, F. Effect of High Content of Deinking Paper Sludge (DPS) on the Reinforcement of HDPE. *J. Polym. Environ.* 2017, 25, 617–627. [CrossRef]
- 17. Elloumi, A.; Makhlouf, M.; Elleuchi, A.; Bradai, C. The potential of deinking paper sludge for recycled HDPE reinforcement. *Polym. Compos.* **2018**, 39, 616–623. [CrossRef]
- 18. Elloumi, A.; Makhlouf, M.; Elleuchi, A.; Bradai, C. Deinking Sludge: A New Biofiller for HDPE Composites. *Polym. Plast. Technol. Eng.* **2016**, *55*, 1012–1020. [CrossRef]
- 19. Qiao, X.; Zhang, Y.; Zhang, Y.; Zhu, Y. Ink-eliminated waste paper sludge flour-filled polypropylene composites with different coupling agent treatments. *J. Appl. Polym. Sci.* **2003**, *89*, 513–520. [CrossRef]
- 20. Gross, R.A.; Kalra, B. Biodegradable Polymers for the Environment. Science 2002, 297, 803–807. [CrossRef] [PubMed]
- 21. Requena, R.; Jimenez, A.; Vargas, M.; Chiralt, A. Effect of plasticizers on thermal and physical properties of compression-moulded poly [(3-hydroxybutyrate)-co-(3-hydroxyvalerate)] films. *Polym. Test.* **2016**, *56*, 45–53. [CrossRef]

Materials **2021**, 14, 2688 13 of 13

22. Hamad, K.; Kaseem, M.; Yang, H.W.; Deri, F.; Ko, Y.G. Properties and medical applications of polylactic acid: A review. *Express Polym. Lett.* **2015**, *9*, 435–455. [CrossRef]

- 23. Quiles-Carrillo, L.; Montanes, N.; Pineiro, F.; Jorda-Vilaplana, A.; Torres-Giner, S. Ductility and toughness improvement of injection-molded compostable pieces of polylactide by melt blending with poly(ε-caprolactone) and thermoplastic starch. *Materials* **2018**, *11*, 2138. [CrossRef] [PubMed]
- 24. Gigante, V.; Canesi, I.; Cinelli, P.; Coltelli, M.B.; Lazzeri, A. Rubber toughening of Polylactic acid (PLA) with Poly(butylene adipate-co-terephthalate) (PBAT): Mechanical properties, fracture mechanics and analysis of brittle—Ductile behavior while varying temperature and test speed. *Eur. Polym. J.* 2019, 115, 125–137. [CrossRef]
- Aliotta, L.; Gigante, V.; Acucella, O.; Signori, F.; Lazzeri, A. Thermal, mechanical and micromechanical analysis of PLA/PBAT/POE-g-GMA extruded ternary blends. Front. Mater. 2020, 7, 130. [CrossRef]
- 26. Panin, C.V.; Kornienko, L.A.; Suan, T.N.; Ivanova, L.R.; Poltaranin, M.A. The effect of adding calcium stearate on wear-resistance of ultra-high molecular weight polyethylene. *Procedia Eng.* **2015**, *113*, 490–498. [CrossRef]
- 27. ISO. ISO 179–1: 2010, Plastics—Determination of Charpy Impact Properties, Part 1: Non-Instrumented Impact Test; ISO: Geneva, Switzerland, 2010.
- 28. Wu, D.; Wu, L.; Zhang, M.; Zhao, Y. Viscoelasticity and thermal stability of polylactide composites with various functionalized carbon nanotubes. *Polym. Degrad. Stab.* **2008**, *93*, 1577–1584. [CrossRef]
- 29. Zucconi, F. Evaluating toxicity of immature compost. *Biocycle* **1981**, 22, 54–57.
- 30. Arenales Rivera, J.; Pérez López, V.; Ramos Casado, R.; Sánchez Hervás, J.-M. Thermal degradation of paper industry wastes from a recovered paper mill using TGA. Characterization and gasification test. *Waste Manag.* **2016**, *47*, 225–235. [CrossRef]
- 31. Gigante, V.; Cinelli, P.; Righetti, M.C.; Sandroni, M.; Tognotti, L.; Seggiani, M.; Lazzeri, A. Evaluation of Mussel Shells Powder as Reinforcement for PLA-Based Biocomposites. *Int. J. Mol. Sci.* **2020**, *21*, 5364. [CrossRef]
- 32. Faruk, O.; Bledzki, A.K.; Fink, H.-P.; Sain, M. Biocomposites reinforced with natural fibers: 2000–2010. *Prog. Polym. Sci.* 2012, 37, 1552–1596. [CrossRef]
- 33. Wei, L.; Liang, S.; McDonald, A.G. Thermophysical properties and biodegradation behavior of green composites made from polyhydroxybutyrate and potato peel waste fermentation residue. *Ind. Crop. Prod.* **2015**, *69*, 91–103. [CrossRef]
- 34. Xia, G.; Sadanand, V.; Ashok, B.; Reddy, K.O.; Zhang, J.; Rajulu, A.V. Preparation and Properties of Cellulose/Waste Leather Buff Biocomposites. *Int. J. Polym. Anal. Charact.* **2015**, 20, 693–703. [CrossRef]
- 35. Gigante, V.; Seggiani, M.; Cinelli, P.; Signori, F.; Vania, A.; Navarini, L.; Amato, G.; Lazzeri, A. Utilization of coffee silverskin in the production of Poly(3-hydroxybutyrate-co-3-hydroxyvalerate) biopolymer-based thermoplastic biocomposites for food contact applications. *Compos. Part A Appl. Sci. Manuf.* **2021**, *140*, 106172. [CrossRef]
- 36. Aliotta, L.; Cinelli, P.; Coltelli, M.B.; Lazzeri, A. Rigid filler toughening in PLA-Calcium Carbonate composites: Effect of particle surface treatment and matrix plasticization. *Eur. Polym. J.* **2019**, *113*, 78–88. [CrossRef]
- 37. Wetzel, B.; Haupert, F.; Friedrich, K.; Zhang, M.Q.; Rong, M.Z. Impact and wear resistance of polymer nanocomposites at low filler content. *Polym. Eng. Sci.* **2002**, 42, 1919–1927. [CrossRef]
- 38. Scaffaro, R.; Lopresti, F.; Botta, L. PLA based biocomposites reinforced with Posidonia oceanica leaves. *Compos. Part B Eng.* **2018**, 139, 1–11. [CrossRef]
- 39. Barczewski, M.; Mysiukiewicz, O. Rheological and processing properties of poly(lactic acid) composites filled with ground chestnut shell. *Polymers* **2018**, 42, 267–274. [CrossRef]
- 40. Jiang, L.; Wolcott, M.P.; Zhang, J. Study of biodegradable polylactide/poly(butylene adipate-co-terephthalate) blends. *Biomacro-molecules* **2006**, *7*, 199–207. [CrossRef]
- 41. Baiardo, M.; Frisoni, G.; Scandola, M.; Rimelen, M.M.; Lips, D.; Ruffieux, K.; Wintermantel, E. Thermal and mechanical properties of plasticized poly(L-lactic acid). *J. Appl. Polym. Sci.* 2003, 90, 1731–1738. [CrossRef]
- 42. Ministry of Agricultural, Food and Forestry Policies, Italy. *Decreto Legislativo* 75/2010; Ministry of Agricultural, Food and Forestry Policies: Rome, Italy, 2010.