



Supported Molybdenum Carbide and Nitride Catalysts for Carbon Dioxide Hydrogenation

Marwa Abou Hamdan¹, Abdallah Nassereddine¹, Ruben Checa¹, Mohamad Jahjah², Catherine Pinel¹, Laurent Piccolo^{1*} and Noémie Perret^{1*}

¹ Univ Lyon, Université Claude Bernard Lyon 1, CNRS, IRCELYON, Villeurbanne, France, ² LCIO, Laboratoire de Chimie de Coordination Inorganique et Organométallique, Université Libanaise- Faculté des Sciences I, Beyrouth, Lebanon

Catalysts based on molybdenum carbide or nitride nanoparticles (2-5 nm) supported on titania were prepared by wet impregnation followed by a thermal treatment under alkane (methane or ethane)/hydrogen or nitrogen/hydrogen mixture, respectively. The samples were characterized by elemental analysis, volumetric adsorption of nitrogen, X-ray diffraction, and aberration-corrected transmission electron microscopy. They were evaluated for the hydrogenation of CO₂ in the 2-3 MPa and 200-300°C ranges using a gas-phase flow fixed bed reactor. CO, methane, methanol, and ethane (in fraction-decreasing order) were formed on carbides, whereas CO, methanol, and methane were formed on nitrides. The carbide and nitride phase stoichiometries were tuned by varying the preparation conditions, leading to C/Mo and N/Mo atomic ratios of 0.2-1.8 and 0.5-0.7, respectively. The carbide activity increased for lower carburizing alkane concentration and temperature, i.e., lower C/Mo ratio. Enhanced carbide performances were obtained with pure anatase titania support as compared to P25 (anatase/rutile) titania or zirconia, with a methanol selectivity up to 11% at 250°C. The nitride catalysts appeared less active but reached a methanol selectivity of 16% at 250°C.

Keywords: CO₂ hydrogenation, carbide, nitride, supported catalysts, TiO₂, ZrO₂

1

OPEN ACCESS

Edited by:

Svetlana Ivanova, University of Seville, Spain

Reviewed by:

Tomas Ramirez Reina, University of Surrey, United Kingdom Cristina Megías-Sayago, Université de Strasbourg, France

*Correspondence:

Laurent Piccolo laurent.piccolo@ircelyon.univ-lyon1.fr Noémie Perret noemie.perret@ircelyon.univ-lyon1.fr

Specialty section:

This article was submitted to Catalysis and Photocatalysis, a section of the journal Frontiers in Chemistry

Received: 02 April 2020 Accepted: 30 April 2020 Published: 09 June 2020

Citation

Abou Hamdan M, Nassereddine A, Checa R, Jahjah M, Pinel C, Piccolo L and Perret N (2020) Supported Molybdenum Carbide and Nitride Catalysts for Carbon Dioxide Hydrogenation. Front. Chem. 8:452. doi: 10.3389/fchem.2020.00452

INTRODUCTION

The use of carbon dioxide (CO_2) in current industrial processes is limited to synthesis of urea and its derivatives, carbonates, and salicylic acid, and in the production of methanol from natural gas or coal (Mikkelsen et al., 2010; Wang et al., 2011). With the development of carbon capture technologies, CO_2 is considered as an attractive renewable resource. By using it as raw material for the synthesis of chemicals, waste CO_2 might turn into a valuable feedstock (Sakakura et al., 2007). The catalytic hydrogenation of CO_2 as a C1 building block is one of the promising routes currently investigated (Saeidi et al., 2014).

The catalytic conversion of CO_2 to CO can occur via reverse water-gas shift (RWGS) reaction. CO is a valuable precursor molecule that can be used for methanol synthesis and for the production of longer-chain hydrocarbons via the Fischer-Tropsch process (Khodakov et al., 2007; Kattel et al., 2017). Today, most of the methanol is synthesized from syngas, i.e., through CO hydrogenation (Olah et al., 2009). An alternative feedstock is CO_2 , where methanol can be produced either via CO_2 conversion to CO (RWGS) and subsequent hydrogenation, or by the direct hydrogenation of CO_2

(Wang et al., 2011; Saeidi et al., 2014). Methanol is used in chemical industries, for the synthesis of formaldehyde and acetic acid, the production of dimethyl ether (used as a fuel), or as a solvent (Olah et al., 2009; Alvarado, 2016). Alternatively, the hydrogenation of CO₂ to methane is also an important catalytic process for CO₂ valorization (Wei and Jinlong, 2011; Stangeland et al., 2017). Indeed, the methanation (Sabatier's) reaction has gained increasing attention through the "power-togas" approach used for energy storage. Throughout this concept, renewable energies such as wind and solar radiation are used to power water electrolysis, generating H₂. Subsequently, H₂ is combined with CO₂ to produce CH₄. Methane can be stored in classical natural gas infrastructures and be used on demand (Schiebahn et al., 2015).

Tailoring the selectivity to these products depends on both the reaction conditions and the catalyst nature. For example, higher reaction temperatures can lower the selectivity toward methanol that is produced via exothermic reaction, while favoring the selectivity to CO which is produced via the endothermic RWGS reaction (Saeidi et al., 2014). Copper-based catalysts, such as Cu-Ni/Al₂O₃, exhibit high selectivity to CO (Liu and Liu, 1999; Wang et al., 2011), and nickel catalysts supported on oxides are the most widely studied materials for methanation (Wei and Jinlong, 2011). Cu/ZnO/Al₂O₃ is currently the commercial catalyst for methanol production from H₂/CO/CO₂ (Ott et al., 2012). However, these processes still face challenges; for example, one of the major problems with Ni-based catalysts is their deactivation due to carbon deposition and sintering of nickel (Wei and Jinlong, 2011). Furthermore, in methanol synthesis, relatively harsh reaction conditions (220–300°C and 50–100 bar) are used, leading to thermal degradation and sintering of active metal as well as extensive consumption of H₂ (Ott et al., 2012). Besides Cu or Ni, noble metal-based catalysts are reported to be active and stable in CO₂ hydrogenation (Kattel et al., 2017). Nevertheless, their high price and scarcity hinder their use.

Recently, transition metal carbides have attracted attention as promising catalysts for the conversion of CO₂ into CO, methanol, methane, and other hydrocarbons (Nagai et al., 1998b; Solymosi et al., 2002; Porosoff et al., 2014; Posada-Pérez et al., 2014, 2016a,b; Xu et al., 2014; Chen et al., 2015, 2016; Gao et al., 2016; Liu et al., 2016; Han et al., 2019; Reddy et al., 2019). It has been reported through computational work that transition metal (e.g., Ti, Mo, and V) carbide surfaces are able to uptake and activate CO₂ (Posada-Pérez et al., 2014, 2015; Kunkel et al., 2016, 2018, 2019; Liu et al., 2017). In liquid phase, metals (Pd, Cu, Co, Fe) supported on Mo₂C have been tested for the hydrogenation of CO₂ in dioxane under 40 bars, at 135-200°C (Chen et al., 2015, 2016). Pd and Cu promote the formation of methanol while Co and Fe favor ethanol and C_{2+} hydrocarbons (e.g., C_2H_4 , C_2H_6). The hydrogenation of CO₂ in gas phase has been evaluated over unsupported cubic MoC [particles Xu et al., 2014 or nanowires Gao et al., 2016], hexagonal Mo₂C [particles Liu et al., 2017; Reddy et al., 2019 or nanowires Gao et al., 2016], Mo₂C coated with nitrogen and sulfur-codoped carbon (Han et al., 2019), and metals (Au, Cu, Co, Ni) supported on molybdenum carbide (Xu et al., 2015; Posada-Pérez et al., 2016b) or titanium carbide (Rodriguez et al., 2013). The addition of a metal increases the activity and affects the selectivity; e.g., Ni, Co, and Cu favor the formation of methane, hydrocarbons, and methanol, respectively (Xu et al., 2015).

Supported molybdenum carbides have been rarely evaluated for the hydrogenation of CO₂. At atmospheric pressure and 300° C, Mo_2 C/Al₂O₃ (Nagai et al., 1998b) promotes the RWGS reaction. At 220°C and 30 bar, Mo_2 C/MCM-41 exhibits high selectivity to CH₄ (70–95%), along with CO (0–20%) and methanol (2–27%) at 4 to 10% conversion (Liu et al., 2016). Increasing the Mo_2 C loading from 10 to 40% over MCM-41 increases the selectivity to CO at the expense of CH₄ and methanol. At 300° C, Mo_x C_y/SiO₂ generates exclusively CO, CH₄, and H₂O at atmospheric pressure, while methanol and hydrocarbons (C₂H₆, C₃H₈) are also obtained at high pressure (20 bars) (García Blanco et al., 2019).

Molybdenum nitride catalysts have been successfully used to promote ammonia synthesis (Hargreaves, 2014), hydrodesulfurization [e.g., thiophene Gong et al., 2005], hydrodenitrogenation [e.g., carbazole Nagai et al., 1998a], and hydrogenation [e.g., p-chloronitrobenzene Perret et al., 2012] reactions. Although they can exhibit similar activity as carbides (Alexander and Hargreaves, 2010), to date only one study reports the use of a nitride for the hydrogenation of CO_2 (Yao et al., 2019). γ -Mo₂N is active for the production of CO with selectivity above 98%. The addition of CO increases the conversion in the RWGS reaction.

The synthesis parameters, such as gas composition, gas space velocity, heating rate, and final temperature, influence the final properties of molybdenum nitrides and carbides (Oyama, 1992; Nagai et al., 1998a; Xiao et al., 2000; Hanif et al., 2002; Mo et al., 2016; Cárdenas-Lizana et al., 2018). The presence of a support and its nature also affect the structural and catalytic properties (García Blanco et al., 2019). The crystallographic structure, the metal-to-carbon and metal-to-nitrogen ratio, and the Mo oxidation state are key parameters to be taken in consideration when evaluating the catalytic performances of Mo carbide and nitride catalysts for CO₂ hydrogenation (Xu et al., 2014; Posada-Pérez et al., 2016a; García Blanco et al., 2019; Han et al., 2019). For example, at 250°C and 20 bar, hexagonal Mo₂C exhibits higher activity and selectivity for methanation, whereas cubic MoC_{1-x} is less active but more selective to CO and methanol (Xu et al., 2014). However, the opposite trend was observed elsewhere (García Blanco et al., 2019). This might be due to the different synthesis method employed in both studies, i.e., reductioncarburization (Xu et al., 2014) vs. carbothermal reduction route with sucrose (García Blanco et al., 2019). At high temperature [400°C Liu et al., 2017 or 600°C Gao et al., 2016], RWGS occurs and a high selectivity to CO (>98%) is obtained over bulk cubic and hexagonal molybdenum carbides. For Mo₂C coated with nitrogen and sulfur-codoped carbon, Mo⁴⁺ favors the synthesis of methanol while methane is formed in the presence of materials with the highest contents of Mo^{2+} and Mo^{3+} (Han et al., 2019).

MATERIALS AND METHODS

Preparation of Catalysts

Commercial TiO_2 -P (TiO_2 P25, Degussa-Evonik, surface area 55 m² g⁻¹), TiO_2 -D (TiO_2 DT51, Tronox, surface area 85 m² g⁻¹), and ZrO_2 (MEL Chemicals, surface area 129 m²

g⁻¹) were used as supports. Supported molybdenum carbide and nitride catalysts were prepared by impregnation followed by temperature-programmed reduction–carburization and reduction–nitridation, respectively. First, an appropriate amount (10–12% w/w Mo/support) of ammonium molybdate tetrahydrate (NH₄)₆Mo₇O₂₄.4H₂O (Aldrich Chemical Co, 99.98% trace metals basis) was mixed with 5 g of support and 60 ml of water and stirred for 2 h at room temperature (RT). Water was evaporated under vacuum and the solid was dried in an oven in N₂ at 80°C overnight. For the second step, the fine powder (1–5 g) was placed in a quartz cell under gas stream and submitted to a thermal treatment.

A range of supported molybdenum carbides was prepared by reduction–carburization under 60 ml min $^{-1}$ (gas hourly space velocity, GHSV = 1090 or 1,530 h $^{-1}$) of x % v/v C₂H₆/H₂ or CH₄/H₂, with x = 5, 10, or 20%. The temperature was increased at 0.5°C min $^{-1}$ up to the final temperature (600, 700, or 800°C) held for 2 h, and then decreased to RT while flowing argon (60 ml min $^{-1}$).

Two different methods were used for the synthesis of supported molybdenum nitride. For method A, a gas stream of 150 ml min $^{-1}$ (GHSV = 8,200 h $^{-1}$) of 17% v/v N $_2/H_2$ was used. The temperature was raised at 5° C min $^{-1}$ to 700° C and held for 2 h, and then decreased to RT while flowing N $_2$ (60 ml min $^{-1}$). For method B, a gas stream of 432 ml min $^{-1}$ (GHSV = 23,600 h $^{-1}$) of 83% v/v N $_2/H_2$ was used. The temperature was raised at 9.2°C min $^{-1}$ to 300°C, then at 0.6°C min $^{-1}$ to 500°C, then at 2°C min $^{-1}$ to 700°C, held for 2 h, and then decreased to RT while flowing N $_2$ (60 ml min $^{-1}$).

The non-passivated (NP) samples were transferred into the reactor via a glovebox, in order to avoid exposure to air. All the other samples were passivated for 4h under $1\% \text{ v/v } O_2/N_2$ (60 ml min⁻¹).

 MoO_3/TiO_2 -D was prepared by impregnation followed by calcination under $180\,\mathrm{ml}~\mathrm{min}^{-1}$ of air. The temperature was increased at $0.5^\circ\mathrm{C}~\mathrm{min}^{-1}$ to $600^\circ\mathrm{C}$, held for 2 h, and cooled down to RT.

Characterization of Catalysts

The Mo content of the catalysts was determined by inductively coupled plasma optical emission spectroscopy (ICP-OES) with an Activa instrument from Horiba Jobin Yvon. Before analysis, the samples were mineralized by fusion with lithium tetraborate in Pt-Au crucibles at 1,100°C and then soaked with 20% HCl.

Carbon elemental analyses were conducted via a Leco SC144 micro-analyzer. The total combustion of the samples was performed at 1,050°C under a stream of helium and oxygen. The carbon was converted to carbon dioxide and quantified by a thermal conductivity detector (TCD).

Nitrogen elemental analyses were performed with a FLASH 2000 analyzer from ThermoFisher. The oxidation/reduction reaction of nitrogen-containing species into N_2 gas was performed at 950°C with an O_2 flow of 90 ml/min for $17~\text{s}.~N_2$ was analyzed via separation on a packed column and detection with a TCD. Helium was used as a carrier gas with a flow of

140 ml/min and as a reference for the detector. A three-point calibration curve was built for quantification with methionine calibration samples purchased from ThermoFisher.

BET surface areas of the samples were determined from N_2 physisorption after desorption at 150°C for 3 h under ultrahigh vacuum (10^{-4} mbar) using an ASAP 2020 Micromeritics apparatus. The values are reported with an absolute precision of $\pm~5~\text{m}^2~\text{g}^{-1}$.

Powder X-ray diffraction (XRD) patterns of the catalysts were recorded in the range $2\theta=10$ – 90° at 0.04° s⁻¹ using a Bruker D8 A25 X-ray diffractometer and a CuK $_{\alpha}$ radiation source ($\lambda=1.54184$ Å). Phase identification, lattice parameters, and mean crystallite sizes ($d=4/3\times LVol$ -IB, with LVol-IB being the volume-averaged column height) were obtained by performing Rietveld refinement using Topas 5 software.

Transmission electron microscopy (TEM) and scanning TEM-high angle annular dark field (STEM-HAADF) images were obtained using an image-aberration-corrected FEI Titan ETEM G2 instrument operated at 300 kV, equipped with an X-MAX SDD EDX detector from Oxford Instruments. Samples were prepared by dispersing the solids in ethanol and then depositing them onto carbon-coated copper grids.

Catalytic Testing

The catalyst evaluation in CO2 hydrogenation was carried out in a fixed-bed flow reactor. In standard conditions, a mass of 400 mg of the catalyst was placed in a tubular Pyrex glass reactor comprising a glass frit. This borosilicate tube was inserted into a stainless-steel U-shaped cover. A graphited Teflon gasket was put around the top of the borosilicate tube to hug the metal cover and pushed by a metal gasket, ensuring at the same time full flow inside the tube reactor and sealing of the cover. The reactor set was placed in a tubular resistive oven. The system was purged with the H₂/CO₂/N₂ (30/10/10 ml/min) reaction mixture and then kept exposed to this flow till reaching a total pressure of 30 bar controlled with a back-pressure regulator, at which heating to 250°C was started. Every valve and connection was heated to maintain the mixture in gas phase for online analyses. All parameters of flow, pressure, and temperature were recorded using a home-made Labview program. The reaction was performed for 3 h. Some of the reaction conditions were varied: the mass of catalyst (400 or 800 mg), the flow of H₂/CO₂/N₂ (30/10/10 or 50/10/10 ml/min), the reaction temperature (from 200 to 300° C), and the pressure (20 or 30 bar).

The reaction system was connected to a R3000 micro gas chromatograph (MicroGC) with a TCD detector, purchased from SRA Instruments, with which samples were taken every 3 min during the reaction. Three modules were used to analyze the gases. H₂, N₂, CO, and CH₄ were analyzed with a 10-m Molsieve 5 A capillary column with a backflush injector and a 3-m PlotU precolumn. An 8-m Poraplot U capillary column was used for CO₂, C₂-C₃ hydrocarbons, methanol, and water. A 10-m Stabilwax capillary column was employed for oxygenated compounds such as dimethyl ether, alcohols, and water as well. The MicroGC was calibrated and operated by using the Soprane software. For the determination of catalytic performances from GC data, we used the following definitions

of conversion and selectivity:

$$CO_2 \ conversion = \frac{F(CO_2)_{in} - F(CO_2)_{out}}{F(CO_2)_{in}}$$
(1)

where $F(CO_2)_{in}$ and $F(CO_2)_{out}$ are the incoming and outgoing flow rates of CO_2 , respectively.

Selectivity to product
$$P = \frac{n_c(P) F(P)_{out}}{F(CO_2)_{in} - F(CO_2)_{out}}$$
 (2)

where $n_c(P)$ is the number of carbon atoms per molecule of P and $F(P)_{out}$ is the (outgoing) flow rate of product P. Conversion and selectivity are given with an error of 8 and 7%, respectively.

RESULTS AND DISCUSSION

Preparation and Characterization of Molybdenum Carbide Catalysts

A series of molybdenum carbide catalysts supported on TiO_2 -P, TiO_2 -D, and ZrO_2 were synthesized from ethane and methane. The preparation conditions are reported in **Table 1** and **Table S1**: molar fraction of hydrocarbon in H_2 (from 5 to 20%), maximal temperature (600°C–800°C), and GHSV employed during reduction–carburization (1,090 or 1,530 h⁻¹).

The MoC/TiO₂-P catalyst (entry C1, **Table 1**) was first synthesized and used to test several reaction conditions for the hydrogenation of CO_2 . However, a high GHSV (1,530 h⁻¹) was employed during the synthesis, which resulted in a high carbon content (2.2 wt%) and an excess of carbon on the surface. Our group previously reported that the carbon content decreases as the GHSV decreases (Abou Hamdan et al., 2019), which can be ascribed to the higher hydrocarbon decomposition rate at higher flow rate (i.e., GHSV) (Solymosi et al., 1994). Therefore, the other catalysts were synthesized with a lower GHSV (1090 h⁻¹) in order to limit the formation of graphite.

The molybdenum (9.1–11.8 wt%) and carbon (0.3–2.2 wt%) contents are reported in **Table S2**. The C/Mo atomic ratios (**Table 1** and **Table S1**) are between 0.2 and 1.5, knowing that this value should be between 0.5 (Mo_2C) and 1 (MoC)

for stoichiometric fully carburized molybdenum carbide. As expected, MoC_{20E-700}/TiO₂-P (C4, Table 1) exhibits a lower C/Mo ratio than MoC/TiO₂-P (1.0 vs. 1.5) as the GHSV is lower and the other parameters being identical. MoC_{20M-600}/TiO₂-P and MoC_{5M-700}/TiO₂-P are only partially carburized, owing probably to the low temperature and the low amount of methane in the gas stream, respectively, during reduction-carburization. It is expected that methane decomposition increases with increasing methane concentration in the methane/hydrogen mixture, as reported elsewhere (Ostrovski and Zhang, 2006). Consequently, the C/Mo ratio increases as the hydrocarbon concentration increases and reaches unity for MoC_{20E-700}/TiO₂-P. In addition, the degree of carburization is higher when using ethane instead of methane, as the carburization occurs at lower temperature (Hanif et al., 2002). A C/Mo ratio superior to 1.0 indicates an excess of carbon, associated with the presence of amorphous graphite on the surface, as demonstrated elsewhere by Raman analyses (Abou Hamdan et al., 2019). This is the case for the samples synthesized with a high amount of ethane, a high temperature or a high GHSV. This phenomenon is also more pronounced for TiO₂-D and ZrO₂ than for TiO₂-P, suggesting an influence of the support on the decomposition of the hydrocarbon. There is evidence in the literature on supported Ni and Pd systems that CH₄ decomposition depends on metal crystallite size, metal-support interaction, nature, and crystal phase of the support (e.g., tetragonal vs. monoclinic ZrO₂) and on acid-base properties of the materials (Solymosi et al., 1994; Bengaard et al., 2002; Zhang et al., 2019). However, we were unable to find any related study for supported Mo or MoO_x systems. It is worth pointing out that hydrocarbon decomposition and reduction of the precursor occur at the same time, which complicates the analysis. However, it is beyond the scope of this paper to go into a detailed discussion of hydrocarbon decomposition.

All the samples were characterized by XRD. The patterns associated with $MoC_{10E-700}/TiO_2$ -P, MoC/TiO_2 -P, $MoC_{20E-800}/TiO_2$ -P, and $MoC_{20E-700}/TiO_2$ -D are presented in **Figure 1**, while all the others are included in **Figures S1**, **S2**. The patterns obtained for the catalysts synthesized at 600° C and 700° C present mainly the peaks associated with the support:

TABLE 1 List of the supported molybdenum carbide catalysts synthesized from C_2H_6/H_2 , with the corresponding preparation conditions, the C/Mo atomic ratio derived from elemental analyses, and the support composition (% phase).

Entry	Catalyst name	GHSV (h ⁻¹)	Gas stream	T _{max} (°C)	C/Mo	% phase
(C1)	MoC/TiO ₂ -P	1,530	20% C ₂ H ₆ /H ₂	700	1.5	75ª
(C2)	MoC_{5E-700}/TiO_2 -P	1,090	5% C ₂ H ₆ /H ₂	700	0.7	55 ^a
(C3)	$MoC_{10E-700}/TiO_2$ -P	1,090	10% C ₂ H ₆ /H ₂	700	0.7	71 ^a
(C4)	MoC _{20E-700} /TiO ₂ -P	1,090	20% C ₂ H ₆ /H ₂	700	1.0	74 ^a
(C5)	$MoC_{20E-600}/TiO_2$ -P	1,090	20% C ₂ H ₆ /H ₂	600	0.7	75 ^a
(C6)	MoC _{20E-800} /TiO ₂ -P	1,090	20% C ₂ H ₆ /H ₂	800	1.3	n.a.
(C7)	$MoC_{20E-700}/TiO_2-D$	1,090	20% C ₂ H ₆ /H ₂	700	1.4	100 ^a
(C8)	$\mathrm{MoC}_{\mathrm{20E-700}}/\mathrm{ZrO}_{\mathrm{2}}$	1,090	20% C ₂ H ₆ /H ₂	700	1.8	88 ^b

The name of the samples (MoC) does not reflect their C/Mo ratio.

^aAnatase/rutile composition (% anatase).

^bMonoclinic/tetragonal composition (% monoclinic).

a mixture of anatase and rutile phases for TiO₂-P, anatase for TiO₂-D, and a mixture of monoclinic and tetragonal phases for ZrO₂. With catalysts based on TiO₂-P (75% anatase/25% rutile), the final amount of anatase is between 55 and 75%, depending on the synthesis conditions (**Table 1** and **Table S1**). In presence of Mo carbide, the anatase is stable up to 700°C under 20% hydrocarbon/H₂ while it transforms into rutile under 5% and 10% hydrocarbon/H₂ gas streams. Thus, the presence of fully carburized Mo carbide and/or free carbon seems to stabilize the anatase phase. However, after reduction–carburization at 800°C, the support is partially reduced to Ti₅O₉ and Ti₄O₇ (**Figure 1C** and **Figure S2F**). Finally, the crystallite sizes of the anatase phase (26–29 nm) are similar while the ones associated with rutile vary from 11 to 82 nm (**Table S2**). Regarding the catalysts based on TiO₂-D, the anatase phase is stable, i.e., no rutile was

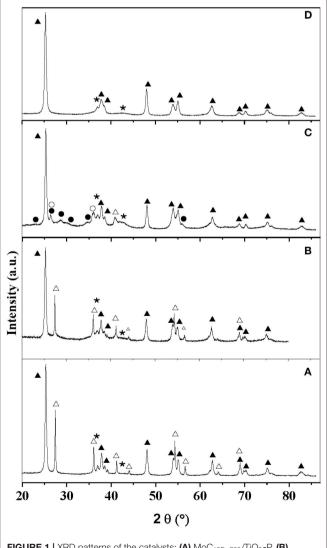


FIGURE 1 | XRD patterns of the catalysts: **(A)** MoC_{10E-700}/TiO₂-P, **(B)** MoC/TiO₂-P, **(C)** MoC_{20E-800}/TiO₂-P, and **(D)** MoC_{20E-700}/TiO₂-D. Assignment of peaks: (\blacktriangle) anatase, (\vartriangle) rutile, (\bullet) Ti₅O₉, (\bigcirc) Ti₄O₇, and (\star) MoC.

observed and the crystallite size is similar to the bare support (ca. 26 nm). This agrees with the results observed for TiO_2 -P at $700^{\circ}C$ under 20% hydrocarbon/ H_2 . In the same manner, the ZrO_2 support is stable, with a composition that remains at 88% monoclinic/12% tetragonal.

The specific surface area of Mo carbide supported on TiO_2 -P and synthesized at 600° C ($54 \text{ m}^2 \text{ g}^{-1}$; **Table S2**) is similar to that of the bare support ($55 \text{ m}^2 \text{ g}^{-1}$). However, these values decrease to $43 \text{ m}^2 \text{ g}^{-1}$ as the percentage of anatase decreases to 55%. Finally, the surface area is of $28 \text{ m}^2 \text{ g}^{-1}$ due to the reduction of the support after treatment at 800° C, for $MoC_{20M-800}/TiO_2$ -P. The catalysts supported on TiO_2 -D and ZrO_2 exhibit surface areas similar to those of the bare supports ($129 \text{ m}^2 \text{ g}^{-1}$ for ZrO_2 ; $90 \text{ m}^2 \text{ g}^{-1}$ for TiO_2 -D).

XRD analyses suggest the formation of fcc MoC in all the samples. This phase is characterized by two main peaks at 36.4° and 42.2° , associated with the (111) and (002) planes (PDF 01-089-2868). While the first one overlaps with the peaks associated with the supports, the second one can be more easily observed. The Mo carbide crystallite sizes were estimated by Rietveld refinement to be around 2–4 nm for all the samples (**Table S2**).

STEM-HAADF images of the catalysts (**Figure 2**) confirm the presence of small particles (size $< 4 \, \mathrm{nm}$) at the surface of the supports, independently of the synthesis conditions. The interplanar distances and angles estimated by electron diffraction and TEM analyses on selected samples ($\mathrm{MoC_{20E-700}/TiO_2-D}$: **Figure S3** and **Table S3**; $\mathrm{MoC_{10E-700}/TiO_2-P}$: **Figure S4** and **Table S4**) confirm the formation of the MoC phase with fcc structure.

Preparation and Characterization of Molybdenum Nitride Catalysts

In order to compare the nature of the atoms incorporated into the structure, a series of supported molybdenum nitride catalysts were synthesized using method A (MoN_A) or method B (MoN_B) with TiO₂-P, TiO₂-D, or ZrO₂ as support (**Table 2**). Based on the literature dealing with the synthesis of bulk molybdenum nitride (Ghampson et al., 2012; Perret et al., 2012; Cárdenas-Lizana et al., 2018), the formation of hexagonal β -Mo₂N is favored when using low GHSV, high heating ramp and low N₂ content in the gas stream (method A) while the opposite conditions usually generate cubic γ -Mo₂N with high surface area (method B).

The molybdenum loading is around 9% for all the catalysts (**Table S5**). The N/Mo ratios presented in **Table 2** are around 0.5, suggesting the formation of Mo₂N. For all the samples, the ratios were slightly higher when synthesized with method B as compared to method A. MoN_B/TiO₂-D exhibits a ratio of 0.70, slightly above what has been reported in the literature for bulk molybdenum (N/Mo ratios: 0.3–0.5) (Gong et al., 2006; Kong et al., 2008; Cairns et al., 2009; Perret et al., 2012). This might be due to the incorporation of some nitrogen atoms in interstitial sites and defects of TiO₂. This has previously been reported for molybdenum nitride supported on Al₂O₃ and SBA-15 (Ghampson et al., 2012; Zheng et al., 2013).

The diffraction patterns associated with MoN_A/TiO₂-P, MoN_B/TiO₂-P, and MoN_B/TiO₂-D are presented in **Figure 3**,

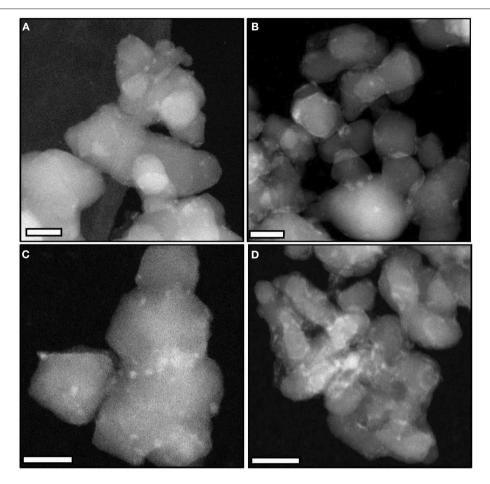


FIGURE 2 | Representative STEM-HAADF images (scale bars, 20 nm) of (A) MoC/TiO₂-P, (B) MoC_{10E-700}/TiO₂-P, (C) MoC_{10M-700}/TiO₂-P, and (D) MoC_{20E-700}/TiO₂-D.

TABLE 2 | List of the supported molybdenum nitride catalysts with the corresponding preparation conditions, the N/Mo atomic ratio derived from elemental analyses, and the support composition (% phase).

Entry	Catalyst	Gas stream	GHSV (h ⁻¹)	N/Mo	% phase
(N1)	MoN _A /TiO ₂ -P	16%N ₂ /H ₂	8,200	0.48	65ª
(N2)	MoN _B /TiO ₂ -P	84%N ₂ /H ₂	27,600	0.57	69 ^a
(N3)	MoN _A /TiO ₂ -D	16%N ₂ /H ₂	8,200	0.55	100 ^a
(N4)	MoN_B/TiO_2-D	84%N ₂ /H ₂	27,600	0.70	100 ^a
(N5)	MoN_A/ZrO_2	16%N ₂ /H ₂	8,200	0.47	85 ^b
(N6)	MoN_B/ZrO_2	84%N ₂ /H ₂	27,600	0.51	86 ^b

The name of the samples (MoN) does not reflect their N/Mo ratio.

while the other ones are reported in **Figure S5**. Rietveld refinements suggest the presence of small crystallites of cubic Mo nitride in all the samples (**Table S5**). However, the two main peaks of the cubic and hexagonal phases of Mo_2N are close to each other (37.3°/43.3° and 37.3°/43.1°, respectively). As the minor diffraction lines were not observable by XRD due to the low loading and the small size, it is difficult to discriminate

between the two phases. For MoN_A/TiO_2 -P and MoN_A/TiO_2 -D, an additional peak at 40° with a small intensity can be attributed to metallic Mo. In agreement with the elemental analyses, the results suggest that method A does not allow a full nitridation of the samples; hence, some metallic Mo is still present. Similarly to supported carbides, the thermal treatment under reducing atmosphere is associated with a slight transformation of anatase to rutile (from 75 to 65–69% of anatase) for TiO_2 -P, while TiO_2 -D and TiO_2 remain stable (Table 2).

The catalysts were also characterized by STEM, TEM, and electron diffraction, as shown in **Figure 4**. The catalysts exhibit small ($<5\,\text{nm}$) Mo nitride nanoparticles. Moreover, the d-spacing and angles estimated for some particles correspond to cubic Mo₂N (**Figures S6, S7** and **Tables S6, S7**), in agreement with XRD.

CO₂ Hydrogenation Over Supported Molybdenum Carbide

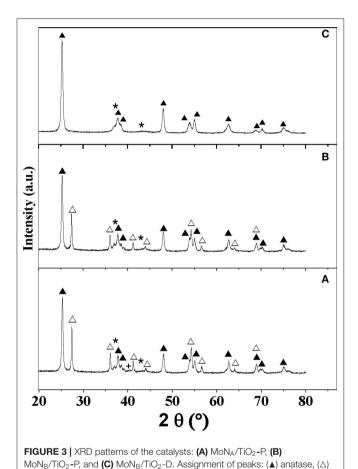
Preliminary Catalytic Test Over MoC/TiO2-P

All the preliminary tests were conducted with MoC/TiO₂-P (C1, **Table 1**). For the first evaluation, the reaction conditions used by Rodriguez and coworkers (Xu et al., 2014) were employed.

^a Anatase/rutile composition (% anatase).

^bMonoclinic/tetragonal composition (% monoclinic).

The reaction was performed at 250° C, with a total pressure of 20 bar and a total flow rate of $30 \,\mathrm{ml} \,\mathrm{min}^{-1} \,\mathrm{using}$ a reaction mixture of $75\% \,\mathrm{H_2}/15\% \,\mathrm{CO_2}/10\% \,\mathrm{N_2}$. Figure S8A shows the temporal evolution of $\mathrm{CO_2}$ conversion and product yields. $\mathrm{CO_2}$ conversion started around 190° C; it increased with the temperature and reached a maximum (3.5%) at 113 min



corresponding to the overshooting of the temperature of the oven (260°C) . The evolution of the product selectivity as a function of temperature, shown in **Figure S8B**, reveals that, at low temperature, only CO was produced. Afterwards, a decrease in CO selectivity was observed, associated with a corresponding increase in CH₄. In parallel, C_2H_6 and CH₃OH were formed in small quantities; however, the selectivity of the former product gradually increased. **Figure 5** presents CO₂ conversion (around 2.5%) and selectivity to products once the temperature is stabilized at 250°C . At quasi-steady state, the major product is CO with a selectivity of 69%, followed by CH₄ (24%), C_2H_6 (4%), and CH₃OH (3%).

These results suggest that MoC/TiO $_2$ -P behaves primarily as a RWGS catalyst. According to the molybdenum carbide content, the conversion (2.5% for 56 mg of MoC) is similar to the one

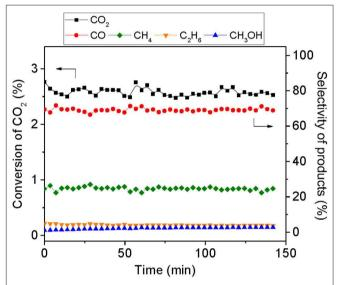


FIGURE 5 | Temporal evolution of CO_2 conversion and selectivity of products during the hydrogenation of CO_2 over 400 mg of MoC/TiO₂-P at 250°C and 20 bar total pressure, with a total flow rate of 30 ml min⁻¹ of H_2 /CO₂/N₂ with a H_2 : H_2 : H_3 : $H_$




FIGURE 4 | Representative STEM image of MoN_B/TiO₂-D (A); TEM images and electron diffraction patterns (corresponding to the red squares in the images) of MoN_B/TiO₂-D (B) and MoN_A/ZrO₂ (C).

rutile, (*) MoN, and (+) Mo.

reported for a cubic molybdenum carbide catalyst under the same reactions conditions (11% conversion over 200 mg of MoC) (Xu et al., 2014). However, the product distribution is different and the present catalyst shows higher selectivity to CO and CH₄ with lower selectivity to methanol. Indeed, the authors reported that cubic MoC is selective to CO (51%), CH₃OH (23%), CH₄ (16%), and C₂H₆ (3%), whereas hexagonal MoC leads to less CO (34%) and CH₃OH (12%), but more CH₄ (37%) and C₂H₆ (9%). The authors proposed that methane and ethane would result from the hydrogenation of the carbon generated from the full decomposition of CO₂ on the surface. Our results are closer to the ones reported by García Blanco et al. (2019) over cubic MoC_{1-x} under similar conditions (240°C, 20 bar). They measured an 8% conversion, with selectivity to CO (55%), CH₄ (30%), C₂H₆ (4%), and methanol (3%).

Screening of the Reaction Conditions Over MoC/TiO₂-P

Several reaction conditions were assessed by varying the total gas flow rate, the H_2/CO_2 molar ratio, the temperature, and the catalyst weight. **Table S8** reports the CO_2 conversion and product selectivity results at quasi-steady state. First, the reproducibility and the absence of mass transfer limitations were checked. Afterwards, the total flow rate of the reactant mixture was decreased from 50 ml min⁻¹ to 10 ml min⁻¹. As expected, decreasing the flow rate increased the conversion to the same extent (from 4 to 12%). The selectivity to CH_4 and C_2H_6 increased at the detriment of CO and methanol.

The effect of temperature on the reaction kinetics was investigated for 200, 250, and 300°C. When the temperature increases, the quasi-steady-state conversion increases from 0.5 to 11.4%. This is associated with a slight increase in selectivity toward CO (from 72 to 79%) and C_2H_6 (from 0 to 3%), along with a decrease in selectivity toward CH₄ (from 26 to 18%) and methanol (from 2 to 0.4%). Less methanol is expected when the temperature is increased, according to the Le Chatelier principle (Romero-Saez et al., 2019). However, as far as CO and methane are concerned, Xu et al. (2014) measured a lower CO selectivity and a higher CH₄ selectivity at higher temperature for cubic MoC.

Finally, the influence of the passivation treatment on the catalytic performance of MoC/TiO₂-P was evaluated by conducting another test with a fresh non-passivated catalyst transferred into the reactor through a glovebox. This catalyst appears more active than the passivated one, while the product selectivity is unaltered. This is consistent with the study of Nagai et al. (1998b), who showed that passivation decreases the activity of Mo carbide catalysts supported on alumina in $\rm CO_2$ hydrogenation at 300°C and atmospheric pressure (however, the authors did not mention whether passivation had an influence on the selectivity).

Effect of the Catalyst Carburization Conditions on the Activity of MoC/TiO₂-P

 MoC/TiO_2 -P catalysts were prepared with different methane or ethane concentrations (5, 10, and 20%) and carburization temperatures (600, 700, and 800). The XRD, STEM, and TEM

analyses confirmed the formation of well-dispersed fcc MoC particles on the support. The main difference between these catalysts lies in the C/Mo ratios.

The evolution of CO₂ conversion with time-on-stream for MoC/TiO2-P catalysts prepared with ethane is presented in Figure 6. Figure 7 reports the corresponding product distributions at quasi-steady state (CO is not shown). The general trend is that CO2 conversion decreases with the increase in carbon content (higher C/Mo ratio, Figure S9), which is in accordance with the literature (Posada-Pérez et al., 2014; Xu et al., 2014). Substantial increases in the selectivity toward CO and methanol were reported when moving from a C-rich surface to a Mo-rich surface. In our case, the selectivity to CO (72-75%), methane (20-23%), and ethane (3%) does not significantly differ between the catalysts. However, differences appear in terms of methanol selectivity, which varies from 1 to 3%. It is worth noting that all the conversions and selectivity remained stable with time. A previous study on supported molybdenum carbide (Mo₂C/MCM-41) reported that the conversion decreased with time and the selectivity varied (Liu et al., 2016).

Regarding the catalysts synthesized at 700° C (**Figure 6A**), the higher the alkane concentration during the catalyst preparation, the lower the CO_2 conversion is. The preparation of the carbide with a low concentration (5%) of ethane favors CO_2 conversion: 4.3% for MoC_{5E-700}/TiO_2 -P, which is the highest value. In contrast, a high concentration of ethane ($MoC_{20E-700}/TiO_2$ -P) leads to the highest selectivity to methanol (3%), but at the lowest conversion (1.5%).

The performances of the catalysts prepared with ethane at different carburization temperatures are shown in **Figure 6B**. The conversion decreases from 4% to near-zero value with the increase in the carburization temperature from 600 to 800° C. The graphitic carbon present on the surface of the fully carburized catalysts may block the access of the reactants to the active surface of the material, i.e., it may act as a poison, as previously reported (Nagai et al., 1998b). The support undergoes significant phase changes at 800° C (section Preparation and Characterization of Molybdenum Carbide Catalysts), which might also explain the lack of activity of $MoC_{20E-800}/TiO_2$ -P. As this catalyst was barely active, its selectivity is not reported in **Figure 7**.

The same trends are observed when using methane as carburizing hydrocarbon (**Figures S10, S11**). Thus, the increase in carbon content of the carbide appears to moderate its activity, consistently with previous work (Posada-Pérez et al., 2016a). The selectivity to methanol increases up to 3% with the increase in temperature of preparation or hydrocarbon content, when using ethane. The highest selectivity to methanol (5.3%) is observed for the catalyst with the lowest C/Mo ratio, i.e., $MoC_{20M-600}/TiO_2$ -P.

Effect of the Support Nature

The nature of the support is known to affect catalytic performances. For example, Kim et al. have shown that the support crystal structure of Ru/TiO₂ strongly affects the hydrogenation of CO₂ (Kim et al., 2018). Moreover,

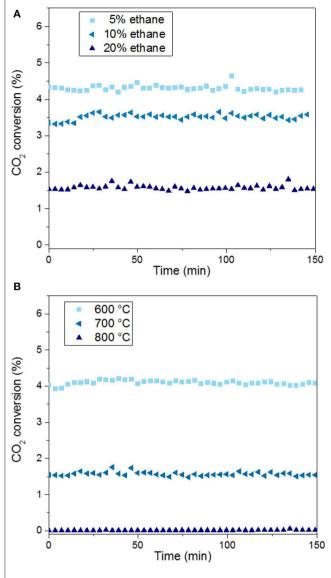


FIGURE 6 | CO $_2$ conversion over MoC/TiO $_2$ -P as a function of the amount of ethane used for carburization at 700°C **(A)** and the carburization temperature used for 20% ethane **(B)**. Catalytic conditions: 400 mg of catalyst, 50 ml min $^{-1}$, 250°C, 30 bar, H_2 :CO $_2=3$:1, 150 min on stream after stabilization of the temperature.

PtCo/ZrO $_2$ and PtCo/TiO $_2$ exhibit distinct selectivity in CO $_2$ hydrogenation, the former catalyst being more selective to CH $_4$ (Kattel et al., 2016). In both studies, the differences in behaviors were attributed to distinct metal–support interactions in the catalysts.

The performances of Mo carbide catalysts synthesized from ethane at 700°C and supported on TiO₂-P, TiO₂-D, and ZrO₂ are compared in **Table 3**. The catalyst supported on TiO₂-D (pure anatase) shows a higher conversion than those supported on TiO₂-P and ZrO₂. This is in agreement with the results obtained with Ru/TiO₂, where the conversion of CO₂ increases with the anatase content in the support (Kim et al., 2018). A significant

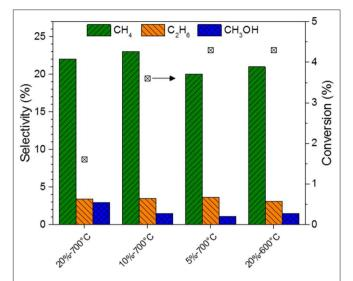


FIGURE 7 | Selectivity to methane, ethane, and methanol, and conversion for MoC/TiO₂-P as a function of the carburizing ethane concentration (5, 10, or 20% in H₂), and the carburization temperature (600 or 700° C). Catalytic conditions: 400 mg of catalyst, 50 ml/min, 250°C, 30 bar, H₂:CO₂ = 3:1, 150 min on stream after stabilization of the temperature.

TABLE 3 | Effect of the support nature on the catalytic performances.

Catalyst	CO ₂ conversion (%)	Product selectivity (%) ^a			
		СО	CH ₄	C ₂ H ₆	СН₃ОН
MoC _{20E-700} /TiO ₂ -P	1.6	71	22	4	3
MoC _{20E-700} / TiO ₂ -D	2.2	68	16	5	11
MoC _{20E-700} /ZrO ₂	1.7	69	24	3	4
MoO ₃ /TiO ₂ -D	0.5	77	15	0	8

^aReaction conditions: 400 mg of catalyst, 50 ml/min, 250°C, 30 bar, 3:1 H₂:CO₂ ratio, 280 min on stream.

difference is observed in the product selectivity, which is affected by the nature of the support more than by the C/Mo ratio. The selectivity to methanol of the catalyst supported on TiO2-D is superior by ca. 8% compared to the case of TiO2-P. This catalyst also shows lower CO and CH4 selectivity. The selectivity of $MoC_{20E-700}/ZrO_2$ is similar to that of $MoC_{20E-700}/TiO_2$ -P. The same trends are observed for the catalysts synthesized using methane as hydrocarbon (**Table S9**). These results make the use of TiO2-D preferable over the other supports as CO_2 conversion and methanol selectivity both increase in the order: MoC supported on TiO_2 -D $> TiO_2$ -P $\approx ZrO_2$.

The active sites reported for molybdenum carbide catalysts in the hydrogenation of CO₂ are Mo-terminated and C-terminated Mo₂C (Posada-Pérez et al., 2016b). Molybdenum and carbon defects are also present at the surface and may affect the catalytic response (de Oliveira et al., 2014). As the conversion increases with the decrease in C/Mo ratio (section Effect of the Catalyst Carburization Conditions on the Activity of MoC/TiO₂-P), our results suggest that the amount of carbon vacancies affects the catalytic performance and/or that the C-terminated

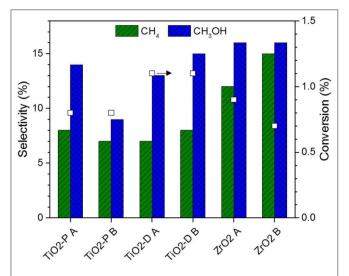


FIGURE 8 | Conversion and selectivity for supported Mo nitride catalysts. Catalytic conditions: 400 mg of catalyst, 50 ml min⁻¹, 250°C, 30 bar, H₂:CO₂ = 3:1, 150 min on stream after stabilization of the temperature.

sites are inactive. The supported carbides were compared with MoO₃/TiO₂-D in order to assess the respective roles of molybdenum and carbon species. The XRD diffraction pattern (**Figure S12**) confirmed the formation of orthorhombic MoO₃. A very low conversion (0.5%) was measured with this catalyst (**Table 3**); hence, Mo⁶⁺ are not active for this reaction. We have previously shown that MoC/TiO₂ exhibits mainly Mo⁸⁺ (8⁺ < 2) species (Abou Hamdan et al., 2019). Therefore, it seems that the combination of Mo⁸⁺ (8⁺ < 2) species with C vacancies is favorable to the hydrogenation of CO₂.

CO₂ Hydrogenation Over Supported Molybdenum Nitride

The series of Mo nitride catalysts supported on TiO_2 -P, TiO_2 -D, and ZrO_2 was tested for the hydrogenation of CO_2 in the same conditions as those used for the carbides. The performances at quasi-steady state are reported in **Figure 8**. The conversions are in the range 0.7–1.1%, which implies that the nitride catalysts are less active than their carbide counterparts. Similarly to the carbides, the activity of supported MoN varies in the order: TiO_2 -D > P25 TiO_2 -P \approx ZrO_2 .

The selectivity to CO, methane, and methanol are in the ranges 69–84, 7–15, and 9–16%, respectively. The highest CO selectivity are those of the ${\rm TiO_2}$ -supported samples, while the highest methane and methanol selectivity are those of ${\rm ZrO_2}$ -supported catalysts. With respect to the carbides, the CO/CH₄ selectivity ratio is higher for the nitrides. Moreover, no ethane is produced on these catalysts, which suggests a weaker adsorption of ${\rm CO_2}$, leading to the absence of ${\rm CO_2}$ decomposition to atomic carbon (Xu et al., 2014).

Finally, despite the different degrees of nitridation provided by methods A and B, the synthesis method poorly affects the catalytic performance, confirming the low activity of N-terminated sites. Moreover, Mo_2N catalysts are characterized by

the presence of $Mo^{\delta+}$ ($2 \le \delta^+ < 4$) (Perret et al., 2012), which confirms that the oxidation states of Mo affect the hydrogenation of CO_2 .

 γ -Mo₂N synthesized using reduction–nitridation under NH₃ at 700°C was reported to be active and selective for the RWGS reaction (Yao et al., 2019). At 350°C, ca. 2.5% conversion and a CO selectivity above 98% was measured. Our results confirm that Mo₂N is able to uptake and activate CO₂ as ca. 1% conversion was observed under our reaction conditions. However, supported molybdenum carbides outperform the nitride counterparts. Simple ways of increasing CO₂ conversions consist in decreasing the reactant gas flow rate and increasing catalyst weight, as done during the preliminary tests (**Table S8**).

CONCLUSION

Molybdenum carbide and nitride nanoparticles supported on TiO_2 and ZrO_2 were evaluated in the hydrogenation of CO_2 for the first time. The catalysts were synthesized by impregnation followed by reduction–carburization or reduction–nitridation. Synthesis parameters such as temperature, nature, and composition of the gas stream, and space velocity were varied. Characterization by TEM/STEM and XRD showed the formation of cubic MoC and Mo_2N nanoparticles. Different degrees of carburization (Mo/C molar ratio) and nitridation (Mo/N) were obtained depending on the synthesis conditions.

For MoC/TiO2, employing a low concentration of hydrocarbon in hydrogen and a low temperature during the synthesis results in a lower C/Mo ratio and a higher activity. Moreover, the presence of graphite inhibits the reaction. The carbide catalysts generate mainly CO, along with methane, ethane, and methanol. The nature of the support affects the catalytic performances, which are higher for TiO2-D (commercial DT51) support. The preparation conditions and the support affect the selectivity to methanol, which varies from 1 to 11%. The Mo nitride catalysts are less active than their carbide counterparts. The Mo/N molar ratio does not affect the conversion and the product distribution. Regarding the carbide catalysts, the presence of carbon vacancies seems to be crucial. Further work will focus on the control of the amount of these vacancies in an attempt to increase the catalytic activity and tune the selectivity.

DATA AVAILABILITY STATEMENT

The original contributions presented in the study are included in the article/**Supplementary Materials**, further inquiries can be directed to the corresponding author/s.

AUTHOR CONTRIBUTIONS

MA and AN conducted the experiments. MA wrote the manuscript. RC set up the catalytic bench and helped with operating the experiments. MJ and CP assisted in supervising the work, data analyzing, and quality controlling. LP and NP

designed the study, acquired the founding, supervised the work, and reviewed the manuscript.

ACKNOWLEDGMENTS

This work was partially funded by CNRS through its Energy department (Cellule Energie), project CARNICO2. The authors acknowledge IRCELYON's characterization platform. They also thank Patrick Jame and Erik Bonjour (ISA) for conducting the

elemental analyses, and Franck Morfin (IRCELYON) for his help with ${\rm CO_2}$ hydrogenation data analysis.

SUPPLEMENTARY MATERIAL

The Supplementary Material for this article can be found online at: https://www.frontiersin.org/articles/10.3389/fchem. 2020.00452/full#supplementary-material

REFERENCES

- Abou Hamdan, M., Loridant, S., Jahjah, M., Pinel, C., and Perret, N. (2019). TiO₂-supported molybdenum carbide: an active catalyst for the aqueous phase hydrogenation of succinic acid. *Appl. Catal. A Gen.* 571, 71–81. doi: 10.1016/j.apcata.2018.11.009
- Alexander, A.-M., and Hargreaves, J. S. J. (2010). Alternative catalytic materials: carbides, nitrides, phosphides and amorphous boron alloys. *Chem. Soc. Rev.* 39:4388. doi: 10.1039/b916787k
- Alvarado, M. (2016). The changing face of the global methanol industry. IHS Chem. Bullet. 10–11.
- Bengaard, H. S., Nørskov, J. K., Sehested, J., Clausen, B. S., Nielsen, L. P., Molenbroek, A. M., et al. (2002). Steam reforming and graphite formation on Ni catalysts. J. Catal. 209, 365–384. doi: 10.1006/jcat.2002.3579
- Cairns, A. G., Gallagher, J. G., Hargreaves, J. S. J., Mckay, D., Morrison, E., Rico, J. L., et al. (2009). The influence of precursor source and thermal parameters upon the formation of beta-phase molybdenum nitride. *J. Alloys Compd.* 479, 851–854. doi: 10.1016/j.jallcom.2009.01.065
- Cárdenas-Lizana, F., Lamey, D., Kiwi-Minsker, L., and Keane, M. A. (2018). Molybdenum nitrides: a study of synthesis variables and catalytic performance in acetylene hydrogenation. *J. Mater. Sci.* 53, 6707–6718. doi:10.1007/s10853-018-2009-x
- Chen, Y., Choi, S., and Thompson, L. T. (2015). Low-temperature CO_2 hydrogenation to liquid products via a heterogeneous cascade catalytic system. ACS Catal. 5, 1717–1725. doi: 10.1021/cs501656x
- Chen, Y., Choi, S., and Thompson, L. T. (2016). Low temperature CO₂ hydrogenation to alcohols and hydrocarbons over Mo₂C supported metal catalysts. *J. Catal.* 343, 147–156. doi: 10.1016/j.jcat.2016.01.016
- de Oliveira, C., Salahub, D. R., de Abreu, H. A., and Duarte, H. A. (2014). Native defects in α -Mo₂C: insights from first-principles calculations. *J. Phys. Chem. C* 118, 25517–25524. doi: 10.1021/jp507947b
- Gao, J., Wu, Y., Jia, C., Zhong, Z., Gao, F., Yang, Y., et al. (2016). Controllable synthesis of α -MoC1-x and β -Mo₂C nanowires for highly selective CO₂ reduction to CO. *Catal. Commun.* 84, 147–150. doi:10.1016/j.catcom.2016.06.026
- García Blanco, A. A., Furlong, O. J., Stacchiola, D. J., Sapag, K., and Nazzarro, M. S. (2019). Porous MoxCy/SiO₂ material for CO₂ hydrogenation. *Top. Catal.* 62, 1026–1034. doi: 10.1007/s11244-019-01195-w
- Ghampson, I. T., Sepúlveda, C., Garcia, R., García Fierro, J. L., Escalona, N., and DeSisto, W. J. (2012). Comparison of alumina- and SBA-15-supported molybdenum nitride catalysts for hydrodeoxygenation of guaiacol. *Appl. Catal. A Gen.* 43, 51–60. doi: 10.1016/j.apcata.2012.05.039
- Gong, S., Chen, H., Li, W., and Li, B. (2005). Synthesis of β-Mo₂N0.78 hydrodesulfurization catalyst in mixtures of nitrogen and hydrogen. *Appl. Catal. A Gen.* 279, 257–261. doi: 10.1016/j.apcata.2004.10.038
- Gong, S. W., Chen, H. K., Li, W., and Li, B. Q. (2006). Catalytic behaviors of β-Mo₂N0.78 as a hydrodesulfurization catalyst. *Energy Fuels* 20, 1372–1376. doi: 10.1021/ef050208b
- Han, H., Geng, W., Xiao, L., and Wu, W. (2019). High selective synthesis of methanol from CO₂ over Mo₂C@NSC. J. Taiwan Inst. Chem. Eng. 95, 112–118. doi: 10.1016/j.jtice.2018.10.005
- Hanif, A., Xiao, T., York, A. P. E., Sloan, J., and Green, M. L. H. (2002). Study on the structure and formation mechanism of molybdenum carbides. *Chem. Mater.* 14, 1009–1015. doi: 10.1021/cm011096e

- Hargreaves, J. S. J. (2014). Nitrides as ammonia synthesis catalysts and as potential nitrogen transfer reagents. Appl. Petrochem. Res. 4, 3–10. doi:10.1007/s13203-014-0049-y
- Kattel, S., Liu, P., and Chen, J. G. (2017). Tuning selectivity of CO₂ hydrogenation reactions at the metal/oxide interface. J. Am. Chem. Soc. 139, 9739–9754. doi: 10.1021/jacs.7b05362
- Kattel, S., Yu, W., Yang, X., Yan, B., Huang, Y., Wan, W., et al. (2016). CO₂ hydrogenation over oxide-supported PtCo catalysts: the role of the oxide support in determining the product selectivity. Angew. Chem. Int. Ed. 55, 7968–7973. doi: 10.1002/anie.201601661
- Khodakov, A. Y., Chu, W., and Fongarland, P. (2007). Advances in the development of novel cobalt fischer-tropsch catalysts for synthesis of long-chain hydrocarbons and clean fuels. *Chem. Rev.* 107, 1692–1744. doi:10.1021/cr050972v
- Kim, A., Debecker, D. P., Devred, F., Dubois, V., Sanchez, C., and Sassoye, C. (2018). CO₂ methanation on Ru/TiO₂ catalysts: on the effect of mixing anatase and rutile TiO₂ supports. Appl. Catal. B Environ. 220, 615–625. doi: 10.1016/j.apcatb.2017.08.058
- Kong, L., Wu, J., Lü, B., Li, Q., and Xiong, T. (2008). Midscale preparation and characterization of transient metal nitride catalyst. *Ind. Eng. Chem. Res.* 47, 1779–1783. doi: 10.1021/ie070829n
- Kunkel, C., Viñes, F., and Illas, F. (2016). Transition metal carbides as novel materials for CO₂ capture, storage, and activation. *Energy Environ. Sci.* 9, 141–144. doi: 10.1039/C5EE03649F
- Kunkel, C., Viñes, F., and Illas, F. (2018). Biogas upgrading by transition metal carbides. ACS Appl. Energy Mater. 1, 43–47. doi: 10.1021/acsaem.7b00086
- Kunkel, C., Viñes, F., Ramírez, P. J., Rodriguez, J. A., and Illas, F. (2019). Combining theory and experiment for multitechnique characterization of activated CO₂ on transition metal carbide (001) surfaces. *J. Phys. Chem. C* 123, 7567–7576. doi: 10.1021/acs.jpcc.7b12227
- Liu, X., Kunkel, C., Ramírez de la Piscina, P., Homs, N., Viñes, F., and Illas, F. (2017). Effective and highly selective CO generation from CO_2 using a polycrystalline $\alpha\text{-Mo}_2C$ catalyst. ACS Catal. 7, 4323–4335. doi: 10.1021/acscatal.7b00735
- Liu, X., Song, Y., Geng, W., Li, H., Xiao, L., and Wu, W. (2016). Cu-Mo₂C/MCM-41: an efficient catalyst for the selective synthesis of methanol from CO₂. Catalysts 6:75. doi: 10.3390/catal6050075
- Liu, Y., and Liu, D. (1999). Study of bimetallic Cu-Ni/γ-Al₂O₃ catalysts for carbon dioxide hydrogenation. *Int. J. Hydrogen Energy* 24, 351–354. doi:10.1016/S0360-3199(98)00038-X
- Mikkelsen, M., Jørgensen, M., and Krebs, F. C. (2010). The teraton challenge. A review of fixation and transformation of carbon dioxide. *Energy Environ. Sci.* 3, 43–81. doi: 10.1039/B912904A
- Mo, T., Xu, J., Yang, Y., and Li, Y. (2016). Effect of carburization protocols on molybdenum carbide synthesis and study on its performance in CO hydrogenation. Catal. Today 261, 101–115. doi: 10.1016/j.cattod.2015.07.014
- Nagai, M., Goto, Y., Uchino, O., and Omi, S. (1998a). TPD and XRD studies of molybdenum nitride and its activity for hydrodenitrogenation of carbazole. *Catal. Today* 43, 249–259. doi: 10.1016/S0920-5861(98)00154-0
- Nagai, M., Oshikawa, K., Kurakami, T., Miyao, T., and Omi, S. (1998b). Surface properties of carbided molybdena-alumina and its activity for CO₂ hydrogenation. J. Catal. 180, 14–23. doi: 10.1006/jcat.1998.2262
- Olah, G. A., Goeppert, A., and Prakash, G. K. S. (2009). Chemical recycling of carbon dioxide to methanol anddimethyl ether: from greenhouse gas to

- renewable, environmentally carbon neutral fuels and synthetic hydrocarbons. J. Org. Chem. 74, 487–498. doi: 10.1021/jo801260f
- Ostrovski, O., and Zhang, G. (2006). Reduction and carburization of metal oxides by methane-containing gas. *AIChE J.* 52, 300–310. doi: 10.1002/aic.10628
- Ott, J., Gronemann, V., Pontzen, F., Fiedler, E., Grossmann, G., Kersebohm, D. B., et al. (2012). "Methanol," in *Ullmann's Encyclopedia of Industrial Chemistry* (Weinheim: Wiley-VCH Verlag GmbH & Co. KGaA), 1–27. doi:10.1002/14356007.a16_465.pub3
- Oyama, S. T. (1992). Preparation and catalytic properties of transition metal carbides and nitrides. *Catal. Today* 15, 179–200. doi:10.1016/0920-5861(92)80175-M
- Perret, N., Cárdenas-Lizana, F., Lamey, D., Laporte, V., Kiwi-Minsker, L., and Keane, M. A. (2012). Effect of crystallographic phase (β vs. γ) and surface area on gas phase nitroarene hydrogenation over Mo₂N and Au/Mo₂N. *Top. Catal.* 55, 955–968. doi: 10.1007/s11244-012-9881-4
- Porosoff, M. D., Yang, X., Boscoboinik, J. A., and Chen, J. G. (2014). Molybdenum carbide as alternative catalysts to precious metals for highlyselective reduction of CO₂ to CO. Angew. Chem. Int. Ed. 53, 6705–6709. doi: 10.1002/anie.201404109
- Posada-Pérez, S., Ramírez, P. J., Evans, J., Viñes, F., Liu, P., Illas, F., et al. (2016a). Highly active Au/δ-MoC and Cu/δ-MoC catalysts for the conversion of CO₂: the metal/c ratio as a key factor defining activity, selectivity, and stability. *J. Am. Chem. Soc.* 138, 8269–8278. doi: 10.1021/jacs.6b04529
- Posada-Pérez, S., Ramírez, P. J., Gutiérrez, R. A., Stacchiola, D. J., Viñes, F., Liu, P., et al. (2016b). The conversion of CO₂ to methanol on orthorhombic β-Mo₂C and Cu/β-Mo₂C catalysts: mechanism for admetal induced change in the selectivity and activity. *Catal. Sci. Technol.* 6, 6766–6777. doi: 10.1039/C5CY02143J
- Posada-Pérez, S., Viñes, F., Ramirez, P. J., Vidal, A. B., Rodriguez, J. A., and Illas, F. (2014). The bending machine: CO_2 activation and hydrogenation on δ -MoC(001) and β -Mo₂C(001) surfaces. *Phys. Chem. Chem. Phys.* 16, 14912–14921. doi: 10.1039/C4CP01943A
- Posada-Pérez, S., Vines, F., Rodriguez, J. A., and Illas, F. (2015). Fundamentals of methanol synthesis on metal carbide based catalysts: activation of CO₂ and H2. *Top. Catal.* 58, 159–173. doi: 10.1007/s11244-014-0355-8
- Reddy, K. P., Dama, S., Mhamane, N. B., Ghosalya, M. K., Raja, T., Satyanarayana, C. V., et al. (2019). Molybdenum carbide catalyst for the reduction of CO₂ to CO: surface science aspects by NAPPES and catalysis studies. *Dalton Trans.* 48, 12199–12209. doi: 10.1039/C9DT01774G
- Rodriguez, J. A., Evans, J., Feria, L., Vidal, A. B., Liu, P., Nakamura, K., et al. (2013). CO₂ hydrogenation on Au/TiC, Cu/TiC, and Ni/TiC catalysts: production of CO, methanol, and methane. *J. Catal.* 307, 162–169. doi: 10.1016/j.jcat.2013.07.023
- Romero-Saez, M., Jaramillo, L. Y., Henao, W., and de la Torre, U. (2019). "Nanomaterials for CO2 hydrogenation," in *Emerging Nanostructured Materials for Energy and Environmental Science, Environmental Chemistry for a Sustainable World*, eds S. Rajendran, M. Naushad, K. Raju, and R. Boukherroub (Dordrecht; Heidelberg; London; New York, NY: Springer), 173–214. doi: 10.1007/978-3-030-04474-9_4
- Saeidi, S., Amin, N. A. S., and Rahimpour, M. R. (2014). Hydrogenation of CO_2 to value-added products-A review and potential future developments. *J. CO2 Util.* 5, 66–81. doi: 10.1016/j.jcou.2013.12.005
- Sakakura, T., Choi, J.-C., and Yasuda, H. (2007). Transformation of carbon dioxide. Chem. Rev. 107, 2365–2387. doi: 10.1021/cr068357u

- Schiebahn, S., Grube, T., Robinius, M., Tietze, V., Kumar, B., and Stolten, D. (2015). Power to gas: technological overview, systems analysis and economic assessment for a case study in Germany. *Int. J. Hydrogen Energy* 40, 4285–4294. doi: 10.1016/j.ijhydene.2015.01.123
- Solymosi, F., Erdöhelyi, A., Cserényi, J., and Felvégi, A. (1994).
 Decomposition of CH₄ over supported Pd catalysts. J. Catal. 147, 272–278.
 doi: 10.1006/jcat.1994.1138
- Solymosi, F., Oszkó, A., Bánsági, T., and Tolmacsov, P. (2002). Adsorption and reaction of CO₂ on Mo₂C catalyst. J. Phys. Chem. B 106, 9613–9618. doi: 10.1021/jp0203696
- Stangeland, K., Kalai, D., Li, H., and Yu, Z. (2017). CO₂ methanation: the effect of catalysts and reaction conditions. *Energy Procedia* 105, 2022–2027. doi: 10.1016/j.egypro.2017.03.577
- Wang, W., Wang, S., Ma, X., and Gong, J. (2011). Recent advances in catalytic hydrogenation of carbon dioxide. Chem. Soc. Rev. 40, 3703–3727. doi: 10.1039/c1cs15008a
- Wei, W., and Jinlong, G. (2011). Methanation of carbon dioxide: an overview. Front. Chem. Sci. Eng. 5:3. doi: 10.1007/s11705-010-0528-3
- Xiao, T., York, A. P. E., Williams, V. C., Al-Megren, H., Hanif, A., Zhou, X., et al. (2000). Preparation of molybdenumcarbides using butane and their catalytic performance. *Chem. Mater.* 12, 3896–3905. doi: 10.1021/cm001157t
- Xu, W., Ramirez, P. J., Stacchiola, D., Brito, J. L., and Rodriguez, J. A. (2015). The carburization of transition metal molybdates (MxMoO4, M=Cu, Ni or Co) and the generation of highly active metal/carbide catalysts for CO₂ hydrogenation. *Catal. Lett.* 145, 1365–1373. doi: 10.1007/s10562-015-1540-5
- Xu, W., Ramirez, P. J., Stacchiola, D., and Rodriguez, J. A. (2014). Synthesis of α-MoC1-x and β-MoCy catalysts for CO₂ hydrogenation by thermal carburization of Mo-oxide in hydrocarbon and hydrogen mixtures. Catal. Lett. 144, 1418–1424. doi: 10.1007/s10562-014-1278-5
- Yao, S., Lin, L., Liao, W., Rui, N., Li, N., Liu, Z., et al. (2019). Exploring metal-support interactions to immobilize subnanometer Co clusters on γ-Mo₂N: a highly selective and stable catalyst for CO₂ activation. ACS Catal. 9, 9087–9097. doi: 10.1021/acscatal.9b01945
- Zhang, X., Zhang, M., Zhang, J., Zhang, Q., Tsubaki, N., Tan, Y., et al. (2019). Methane decomposition and carbon deposition over Ni/ZrO₂ catalysts: comparison of amorphous, tetragonal, and monoclinic zirconia phase. *Int. J. Hydrogen Energy* 44, 17887–17899. doi: 10.1016/j.ijhydene.2019.05.174
- Zheng, Y., Chen, D., and Zhu, X. (2013). Aromatic hydrocarbon production by the online catalytic cracking of lignin fast pyrolysis vapors using Mo₂N/γ-Al₂O₃. J. Anal. Appl. Pyrol. 104, 514–520. doi: 10.1016/j.jaap.2013. 05.018

Conflict of Interest: The authors declare that the research was conducted in the absence of any commercial or financial relationships that could be construed as a potential conflict of interest.

Copyright © 2020 Abou Hamdan, Nassereddine, Checa, Jahjah, Pinel, Piccolo and Perret. This is an open-access article distributed under the terms of the Creative Commons Attribution License (CC BY). The use, distribution or reproduction in other forums is permitted, provided the original author(s) and the copyright owner(s) are credited and that the original publication in this journal is cited, in accordance with accepted academic practice. No use, distribution or reproduction is permitted which does not comply with these terms.