OPEN ACCESS **MOLECULES** ISSN 1420-3049 www.mdpi.com/journal/molecules

Communication

Preparation of the Pyridinium Salts Differing in the Length of the *N*-Alkyl Substituent

Jan Marek ^{1,2}, Petr Stodulka ¹, Jiri Cabal ¹, Ondrej Soukup ¹, Miroslav Pohanka ¹, Jan Korabecny ³, Kamil Musilek ¹ and Kamil Kuca ^{1,*}

- ¹ Faculty of Military Health Science, University of Defence, Hradec Kralove, 50001, Czech Republic
- ² Vakos XT, Prague, 18600, Czech Republic
- ³ Faculty of Pharmacy in Hradec Kralove, Charles University in Prague, Hradec Kralove 50001, Czech Republic
- * Author to whom correspondence should be addressed; E-Mail: kucakam@pmfhk.cz.

Received: 14 December 2009; in revised form: 4 March 2010 / Accepted: 10 March 2010 / Published: 19 March 2010

Abstract: Quaternary pyridinium salts with chains ranging from C_8 to C_{20} belong in the large group of cationic surfactants. In this paper, the preparation of such cationic surface active agents based on the pyridinium moiety and differing in the length of the *N*-alkyl chain is described. Additionally, HPLC technique was established to distinguish each prepared pyridinium analogue. This study represents universal method for preparation and identification of quaternary pyridinium detergents.

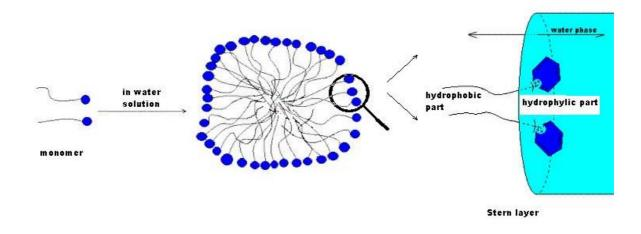
Keywords: pyridinium salt; synthesis; micellar catalysts; HPLC; TLC

1. Introduction

Cationic surfactants offer a huge amount of applications for industry. They are frequently used in analytical and physical chemistry. Besides, some pyridinium salts are used as disinfectants in various medical applications (e.g., eye drops, solutions, foams). In this field, quaternary pyridinium salts are compounds of high interest, on account of their similarity to benzalkonium salts [1]. Their surfactant characteristics (e.g., critical micellar concentration, surface tension) have already been determined and published everal times [2]. Some pyridinium salts (C_{12} and C_{16}) were also used as solubilizers for water insoluble compounds in Analytical Chemistry. Differently, such surfactants were employed in

the complexes with dyes to determine the type and concentration of electrolytes by a spectrophotometric method [3]. A method describing spray application of a compound with a C_{16} side chain on the pyridinium ring (cetylpyridinium, CP) for protection of the poultry against bacterial contamination has also been published [4]. Another application of CP consisted in its addition to chewing gums as an anti-plaque agent [5]. The same application may be possible in the dentistry [6]. The surface activity of CP predicted its ability to form the micelles (Figure 1). This property was used by method called micellar-enhanced ultrafiltration that was applied for the removal of the pollutants (e.g., arsenic, perchlorate) from ground waters and also for the removal of the heavy metals from solutions [7–8]. The usage of pyridinium detergents as carriers improving adsorption of the oligonucleotides at the phospholipid membrane was also described [9–10]. The pyridinium analogues with the alkyl chains longer than C_{10} are known as nicotinic receptor antagonists [11]. Some pyridinium salts bearing shorter alkyl chains were prepared and tested as cholinesterase inhibitors [12].

Figure 1. Forming of the micelles.



Preparation of the different pyridinium salts was already described before [13–14]. However, there has been no description of the synthesis of the whole series of such salts differing in the alkyl chains (C_8 to C_{20}). Formerly, a similar method for preparation of the benzalkonium salts was reported [15]. Consequently, a universal method for preparation of monoquaternary pyridinium salts with chain substituents was developed. In this study, this method was successfully applied for the preparation of the described pyridinium salts.

2. Results and Discussion

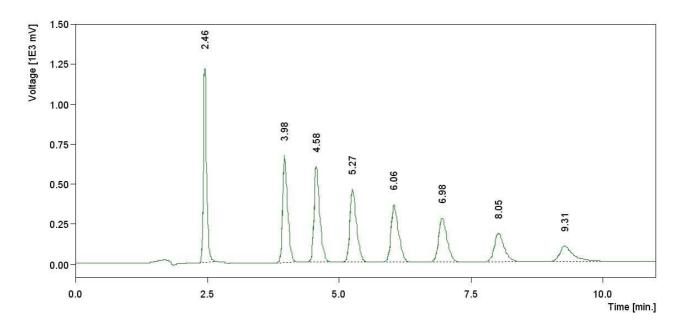
The results regarding the synthesis and analysis of the newly prepared compounds are summarized in Table 1. Yield, melting point and HPLC retention time were determined. The preparation of salts with C_{12} - C_{20} alkyl chains was found to be easier than in the case of C_8 - C_{10} ones and the final yields were higher. White crystaline products were obtained. Satisfactory purity was obtained after one (C_{12} - C_{16}) or several crystallizations (C_8 - C_{10} , C_{18} - C_{20}) from ether suspensions. The compounds with C_{18} - C_{20} alkyl chains were contaminated with starting material that was detected by TLC. Hence, they were crystallized from acetone. There were also some difficulties in the preparation of C_8 - C_{10} pyridinium salts. These compounds were crystallized several times from ether before the crystals were formed. After all these crystallizations, the yield was dramatically decreased.

Compound	Side alkylating chain (R)	Yield (%)	m.p. (°C)	HPLC R _t (min)
3	C_8	13	28–30	3.98
4	C ₁₀	43	30–32	4.58
5	C ₁₂	82	73–75	5.27
6	C ₁₄	76	58-60	6.06
7	C ₁₆	99	63	6.98
8	C ₁₈	95	65–67	8.05
9	C_{20}	79	73–75	9.31

Table 1. Yield, melting point and retention time of prepared pyridinium salts.

Additionally, the HPLC analysis was carried out for individual compounds. A newly developed HPLC method was able to distinguish among all prepared quaternary pyridinium salts (Figure 2). The shortest retention time was found for the C_8 pyridinium salt. This novel HPLC method could be easily used for characterization of mixtures of pyridinium detergents.

Figure 2. HPLC chromatogram of the prepared pyridinium series mixture.



3. Experimental

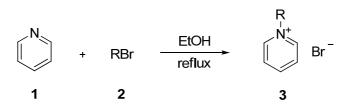
3.1. General

The reactions were monitored by TLC (Kieselgel Merck; mobile phase chloroform/methanol 100/1; detection UV 254, Dragendorff reagent). The yields (%) and melting points (Boetius, m.p. were uncorrected) are summarized in Table 1. ¹H-NMR spectra characterizing individual compounds were recorded in DMSO-d₆ on a Varian Gemini 300 instrument.

3.2. Synthesis

A universal method for the preparation of monoquaternary pyridinium salts 3-9 was developed (Scheme 1): pure pyridine (1; 1 eq) in dry ethanol was mixed with 1-bromoalkane (2; 1.4 eq). The mixture was refluxed for 40 hours. The solution was evaporated under reduced pressure and the crude oily product was crystallized from ether, filtered under reduced pressure, washed with ether and allowed to dry at r.t..

Scheme 1. Preparation of pyridinium salts.



N-Octylpyridinium bromide (**3**): ¹H-NMR ppm 9.12 (d, *J* = 5.7 Hz, 2H), 8.61 (t, *J* = 7.6 Hz, 1H), 8.22-8.11 (m, 2H), 4.58 (t, *J* = 7.5 Hz, 2H), 1.98-1.80 (m, 2H), 1.22 (m, 12H), 0.82 (t, *J* = 6.6 Hz, 3H).

N-Decylpyridinium bromide (**4**): ¹H-NMR ppm 9.14 (d, J = 5.63 Hz. 2H), 8.61 (t, J = 7.58 Hz, 1H), 8.22-8.11 (m, 2H), 4.60 (t, J = 7.46 Hz, 2H), 2.01-1.80 (m, 2H), 1.16 (m, 16H), 0.83 (t, J = 6.64 Hz, 3H).

N-Dodecylpyridinium bromide (**5**): ¹H-NMR ppm 9.14 (d, J = 5.6 Hz. 2H), 8.61 (t, J = 7.8 Hz, 1H), 8.22-8.11 (m, 2H), 4.61 (t, J = 7.5 Hz, 2H), 1.98-1.80 (m, 2H), 1.23 (m, 20H), 0.79 (t, J = 6.3 Hz, 3H).

N-Tetradecylpyridinium bromide (6): ¹H-NMR ppm 9.14 (d, *J* = 5.6 Hz, 2H), 8.60 (t, *J* = 7.8 Hz, 1H), 8.22-8.11 (m, 2H), 4.61 (t, *J* = 7.5 Hz, 2H), 1.98-1.80 (m, 2H), 1.23 (m, 24H), 0.83 (t, *J* = 6.6 Hz, 3H).

N-Hexadecylpyridinium bromide (7): ¹H-NMR ppm 9.13 (d, J = 5.7 Hz, 2H), 8.61 (s, 1H), 8.22-8.11 (m, 2H), 4.61 (t, J = 7.4 Hz, 2H), 2.03-1.80 (m, 2H), 1.21 (m, 28H), 0.83 (t, J = 6.5 Hz, 3H).

N-Octadecylpyridinium bromide (**8**): ¹H-NMR ppm 9.12 (d, J = 5.4 Hz, 2H), 8.61 (s, 1H), 8.22-8.11 (m, 2H), 4.60 (t, J = 7.3 Hz, 2H) 1.89-1.80 (m, 2H), 1.22 (m, 32H) 0.82 (d, J = 6.3 Hz. 3H).

N-Eicosylpyridinium bromide (9): ¹H-NMR ppm 9.14 (d, J = 5.63 Hz, 2H), 8.60 (t, J = 7.8 Hz, 1H), 8.23-8.11 (m, 2H), 4.61 (t, J = 7.5 Hz, 2H), 1.98-1.80 (m, 2H), 1.23 (m. 36H), 0.83 (t. J = 6.6 Hz, 3H).

3.3. HPLC Analysis

A suitable method for the characterization of the newly prepared compounds in the mixture was developed using HPLC. The HPLC system consisted of a P200 gradient pump (Spectra-Physics Analytical, Fremont, CA, USA), a 7125 injection valve – 10 μ L loop (Rheodyne, Cotati, CA, USA), an UV1000 detector (Spectra-Physics Analytical) and a CSW Chromatography Station 1.5 software (DataApex, Praha, Czech Republic). A 250 × 4.6 mm I.D. Waters Spherisorb cyano (5 μ m) column

was used for analysis (Supelco Inc., Bellefonte, WA, USA). The mobile phase consists of 45% acetonitrile and 55% water and was prepared as 0.1 M sodium acetate solution. Finally the pH was adjusted via acetic acid to 5.0. The column was rinsed isocratically with a flow-rate of 1 mL/min. The absorbance was measured at 257 nm.

4. Conclusions

The preparation of pyridinium salts with C_8 - C_{20} *N*-alkyl chains was described. Such preparation might be used not only under laboratory conditions, but also for semi-industrial purposes. It is anticipated that the synthesis wil prove very useful for the next effort of preparing micelle forming compounds. The developed HPLC experimental protocol was found valuable for the estimation of the purity of the newly prepared compounds.

Acknowledgements

This work was supported by the project of Ministry of Defence of the Czech Republic No. OVUOFVZ200803.

References and Notes

- Kuca, K.; Dohnal, V.; Bielavska, M.; Cabal, J. Determination of benzalkonium bromide homologues in disinfection products using high-performance liquid chromatography. *Anal. Lett.* 2005, 38, 673–682.
- 2. Semmler, A.; Kohler, H.H. Surface Properties of Alkylpyridinium Chlorides and the Applicability of the Pendant Drop Technique. *J. Coll. Interf. Sci.* **1999**, *218*, 137–144.
- 3. Akbas, H.; Kartal, C.I. Reactive Orange 16-dodecylpyridinium chloride interactions in electrolytic solutions. Spectrochim. *Acta A Mol. Biomol. Spectrosc.* **2006**, *65*, 95–99.
- 4. Rodriguez-Morales, S.; Compadre, R.L.; Castillo, R.; Breen, P.J.; Compadre, CM. 3D-QSAR, synthesis, and antimicrobial activity of 1-alkylpyridinium compounds as potential agents to improve food safety. *Eur. J. Med. Chem.* **2005**, *40*, 840–849.
- 5. Faraj, JA.; Dorati, R.; Schoubben, A.; Worthen, D.; Selmin, F.; Capan, Y.; Leung, K.; DeLuca, PP. Development of a peptide-containing chewing gum as a sustained release antiplaque antimicrobial delivery system. *AAPS Pharm. Sci. Tech.* **2007**, *8*, 26–29.
- 6. Tanzer, J.M.; Slee, A.M.; Kamay, B.; Scheer, E.R. *In vitro* evaluation of seven cationic detergents as antiplaque agents. *Antimicrob. Agents Chemother.* **1979**, *15*, 408–414.
- 7. Iqbal, J.; Kim, H.J.; Yang, J.S.; Baek, K.; Yang, J.W. Removal of arsenic from groundwater by micellar-enhanced ultrafiltration (MEUF). *Chemosphere* **2007**, *66*, 970–976.
- 8. Parette, R.; Cannon, F.S. The removal of perchlorate from groundwater by activated carbon tailored with cationic surfactants. *Water Res.* **2005**, *39*, 4020–4028.
- 9. Carlsson, S.; Kontturi, A.K.; Kontturi, K. Improving membrane activity of oligonucleotides by cetylpyridinium chloride: an electrochemical study. *Eur. J. Pharm. Sci.* **2006**, *29*, 451–459.
- 10. Bordbar, A.K.; Taheri-Kafrani, A. Binding of cetylpyridinum chloride to glucose oxidase. *Coll. Surf. B, Biointer.* **2007**, *55*, 84–89.

- Grinevich, V.P.; Crooks, P.A.; Sumithran, S.P.; Haubner, A.J.; Ayers, J.T.; Dwoskin, L.P. N-n-alkylpyridinium analogs, a novel class of nicotinic receptor antagonists: selective inhibition of nicotine-evoked [3H] dopamine overflow from superfused rat striatal slices. *J. Pharmacol. Exp. Ther.* 2003, 306, 1011–1020.
- 12. Kuca, K.; Cabal, J.; Patocka, J.; Dohnal, V. Quaternary Heteroarenium Salts as the Competitive Inhibitors of the Brain Acetylcholinesterase. *Lett. Drug Des. Discov.* **2004**, *4*, 97–100.
- Lang, J. Surfactant Aggregation Number and Polydispersity of Sds+1-Pentanol Mixed Micelles in Brine Determined by Time-Resolved Fluorescence Quenching. J. Phys. Chem. 1990, 94, 3734–3739.
- 14. Hashimoto, S.; Thomas, J.K. Fluorescence Study of Pyrene and Naphthalene in Cyclodextrin Amphiphile Complex-Systems. J. Am. Chem. Soc. **1985**, 107, 4655–4662.
- 15. Nakamura, T. Thomas, J.K. The Interaction of Alkylammonium Salts with synthetic clays. A fluorescence and laser excitation study. *J. Phys. Chem.* **1986**, *90*, 641–644.

Sample Availability: Samples of all prepared compounds are available from the authors.

© 2010 by the authors; licensee Molecular Diversity Preservation International, Basel, Switzerland. This article is an open-access article distributed under the terms and conditions of the Creative Commons Attribution license (http://creativecommons.org/licenses/by/3.0/).