REVIEW ARTICLE



The efficacy of powered toothbrushes: A systematic review and network meta-analysis

Tim M. J. A. Thomassen 💿 | Fridus G. A. Van der Weijden 💿 📋 Dagmar E. Slot 💿

Department of Periodontology Academic Centre for Dentistry, Amsterdam (ACTA), University of Amsterdam and Vrije Universiteit Amsterdam, Amsterdam, The Netherlands

Correspondence

Dagmar E. Slot, Department of Periodontology, Academic Centre for Dentistry Amsterdam (ACTA), University of Amsterdam and VU University Amsterdam, Gustav Mahlerlaan 3004, 1081 LA Amsterdam, The Netherlands. Email: d.slot@acta.nl

Funding information

Slot and van der Weijden have previously received either external advisor fees, lecturer fees or research grants from toothbrush manufacturers. Those manufacturers included Colgate, Dentaid, GABA, Lactona, Oral-B, Procter & Gamble, Philips, Sara Lee, Sunstar, Waterpik and Unilever. Van der Weijden has formerly received two unrestricted educational grants from Procter & Gamble Worldwide Clinical Investigations - Oral Care. This paper was prepared as part of the obligation of the first author to fulfil the requirements of the ACTA postgraduate Master-program in Periodontology and Implant Dentistry.

Abstract

Revised: 3 September 2021

Aim: This systematic review and network meta-analysis synthesizes the available clinical evidence concerning efficacy with respect to plaque scores following a brushing action with oscillating-rotating (OR) or high-frequency sonic (HFS) powered toothbrushes (PTB) compared with a manual toothbrush (MTB) as control.

Material and methods: Databases were searched up to 1 August 2021, for clinical trials that evaluated the efficacy of a PTB with OR or HFS technology compared with an MTB on plaque removal after a single-brushing action and conducted with healthy adult patients. Meta-analysis (MA) and a network meta-analysis (NMA) were performed.

Results: Twenty-eight eligible publications, including 56 relevant comparisons, were retrieved. The overall NMA results for the mean post-brushing score showed a statistically significant difference for the comparison between an OR PTB and an MTB (SMD = -0.43; 95% CI [-0.696; -0.171]). The change in plaque score data showed a significant effect of a PTB over an MTB and OR over HFS. Based on ranking, the OR PTB was highest, followed by the HFS PTB and the MTB.

Conclusion: Within the limitations of the present study design, based on the outcome following a single-brushing action, it can be concluded that for dental plaque removal, there is a high certainty for a small effect of a PTB over an MTB. This supports the recommendation to use a powered toothbrush for daily plaque removal. There is moderate certainty for a very small benefit for the use of a powered toothbrush with an OR over an HFS mode of action.

KEYWORDS

electric, manual, network meta-analysis, plaque, powered, single brushing, systematic review, toothbrush

1 | INTRODUCTION

Dental plaque-induced gingivitis is an inflammatory lesion resulting from interactions between the biofilm and the host's immune-inflammatory response. It is reversible by reducing levels of dental plaque at and apical to the gingival margin.^{1,2} Gingivitis is a major risk factor and a necessary prerequisite, for periodontitis. Thus, the management of gingivitis is the primary prevention strategy for periodontitis.³⁻⁵

There are several ways to remove bacterial plaque from teeth, but the use of a toothbrush is considered the most effective.⁶⁻⁸ The

This is an open access article under the terms of the Creative Commons Attribution License, which permits use, distribution and reproduction in any medium, provided the original work is properly cited.

© 2021 The Authors. International Journal of Dental Hygiene published by John Wiley & Sons Ltd.

manual toothbrush (MTB) is a relatively simple device that is widely accepted and affordable to most people.⁵ Powered toothbrushes (PTB) were first introduced in the 1940s, starting with devices with a circular brush head and a straight brush head. The first generation of electric toothbrushes was essentially mechanized versions of manual toothbrushes, with the bristles moving back and forth in an imitation of how people brush by hand. Over the years, design changes have increased the efficacy of powered toothbrushes in plaque removal, including improved brush head and filament arrangement architecture,^{9,10} increased motion¹¹ and compliance-enhancing features.¹² Modern innovations such as mobile apps give people easy access to oral health knowledge, further improving levels of oral hygiene.¹³ These developments over the years have resulted in various types of PTBs with different brush head configurations and modes of action. Currently, the PTBs with oscillating-rotating (OR) and high-frequency sonic (HFS) technology are the most common commercially available products on the market globally.¹⁴

EX<u>
International Jou</u>
<u>
Dental Hygiene</u>

Various systematic reviews have evaluated the efficacy of MTBs and PTBs. In general, they conclude that PTBs are more effective than MTBs in reducing dental plaque, gingivitis and bleeding.¹⁵ Previously, it has been shown that following brushing with an MTB, an average 42% plague score reduction can be expected.¹⁶ A similar review¹⁴ that evaluated PTBs found an average plague score reduction of 46%. A more recent review comparing the PTB and the MTB concluded that there is moderate certainty that a PTB is more effective than an MTB for plague removal.¹⁷ The most recent systematic review evaluated OR and HFS PTBs in particular and concluded that there is moderate certainty of a significant but very small beneficial effect in favour of OR.¹⁸ These studies all evaluate the effect following a single-brushing action and do not consider the benefits of gingival health. They are, however, appropriate for estimating the potential plague removal,¹⁹ as they facilitate the control of confounding variables such as patient compliance.²⁰

A Cochrane systematic review (SR) from almost a decade ago involved a direct comparison between PTBs with different modes of action on plaque score reduction.²¹ At that time, no definitive conclusions could be drawn regarding the superiority of one particular type of PTB over another. However, some evidence showed that the OR PTBs reduce plaque more than HFS PTBs in the short term.²¹ A recently updated SR using the same methodology concluded that the evidence does not suggest the superiority of either OR or HFS PTBs for reducing plaque or gingivitis scores.²² Based on studies conducted over the last decade, a recent SR compared the efficacy of OR and other PTBs and concluded that there is evidence to suggest that OR is more efficient in plaque removal and reduction in the number of bleeding sites than other PTBs, including HFS.²³

It is the dental care professional (DCP)'s role to provide oral hygiene advice to their patients based on the best available evidence.²⁴ Thus, evidence-based findings concerning the mechanical plaque removal of a toothbrush have to be established and made readily available. In this respect, an NMA combines both indirect and direct evidence providing the most precise estimate of treatment effects to support decision-making.²⁵⁻²⁷ The simultaneous comparison

of all interventions of interest in the same analysis enables the estimation of their relative ranking for a given outcome. Recently, an NMA²⁸ was published that only evaluated studies obtained from the database of a PTB manufacturer covering the period 2007-2017. It solely addressed RCTs with a duration up to three months. As the studies were retrieved from a non-public archive, with in addition a non-transparent search strategy and extraction of data, this review had considerable limitations. Therefore, the purpose of the present study is to systematically evaluate the available clinical evidence concerning efficacy with respect to plaque scores following a brushing action with OR or HFS PTBs compared with an MTB as control and synthesize this with an NMA.

2 | MATERIALS AND METHODS

This review is prepared and reported in accordance with the Cochrane Handbook for Systematic Reviews of Interventions.²⁹ In addition, the guidelines of Preferred Reporting Items for Systematic Reviews and Meta-Analyses (PRISMA)³⁰ were followed and the consequent extensions for abstracts^{31,32} and Network Meta-Analyses (NMA).³³ The protocol that details the review method was developed *a priori* after an initial discussion among the members of the research team. The review is registered under number CRD42020192418 with the International Prospective Register of Systematic Reviews (PROSPERO).³⁴ The study was also approved by the Medical Ethical Committee of the Academic Center for Dentistry Amsterdam (ACTA-ETC), the Netherlands, under number: 2021-1835.

2.1 | Focussed PICOS question

The PICOS question³⁵ for this review is: Based on (randomized) controlled clinical trials, what is the efficacy of a PTB with an OR or a HFS technology as compared to an MTB on dental plaque removal following a single-brushing action in healthy participants?

2.2 | Search strategy

A structured and comprehensive search strategy was designed to retrieve all relevant publications that satisfied the study purpose with a direct comparison between:

- MTB and OR
- MTB and HFS
- HFS and OR

Electronic databases were searched for relevant papers. These included The National Library of Medicine, Washington, D.C. (MEDLINE-PubMed); and the Cochrane Central Register of Controlled Trials (CENTRAL). The last electronic search was performed on 1 August 2021. The search strategy and employed search TABLE 1 Search terms used for MEDLINE-PubMed and Cochrane-CENTRAL. The search strategy was customized according to the database being searched. The following strategy was used in the search

{(<intervention AND outcome>)}

{<[(MeSH terms) Toothbrushing OR (text words) toothbrush OR toothbrushing OR toothbrush*> $\space{-1.5}$

AND

<(MeSH terms) dental plaque OR dental plaque index OR dental deposits

OR [text words] plaque OR dental plaque OR plaque removal OR plaque index OR dental plaque removal OR dental deposit* OR dental deposits* OR dental deposit OR dental deposits>}

Note: The asterisk (*) was used as a truncation symbol.

terms and keywords are presented in Table 1. All references cited in the papers selected for this review were checked for additional potentially suitable studies. Hand searching was only performed as part of the Cochrane Worldwide Hand Searching Program uploaded to CENTRAL.

2.3 | Screening and selection

Titles and abstracts of the studies obtained from the searches were screened in detail for suitability by two reviewers (TMJAT, DES) using the Rayyan³⁶ web application. The reviewers worked independently and were blinded for each other's results during the screening process. Possible duplicates were identified and checked to eliminate those that were identical. Disagreements in the screening and selection process were resolved by consensus or, if disagreement persisted, by arbitration through a third reviewer (GAW) until consensus was reached. The papers that fulfilled all of the inclusion criteria were processed for data extraction.

Studies were deemed eligible for inclusion if they conformed to the following criteria:

- Publications written in the English language
- (Randomized) Controlled Clinical Trials (CCT or RCT)
- Studies conducted with human participants:
 - ≥18 years old.
 - In good general health (without systemic disorder or pregnancy)
 - Without diagnosed periodontitis
 - Without orthodontic fixed appliance and/or removable prosthesis
 - Without dental implants
- Intervention; powered toothbrush, technologies of interest being oscillating-rotating and high-frequency sonic
- Comparison; manual toothbrush
- All toothbrushes must be single-headed
- Self-performed brushing by the participant
- Single-brushing action

- Full-mouth plaque scores assessed according to one of the following most commonly used plaque indices or their modification:
 - Quigley and Hein plaque index (Q&HPl³⁷ or the Turesky³⁸ modification assessed at two sites per tooth or according to the Lobene³⁹ modification up to six sites per tooth).
 - Navy plaque index⁴⁰ or Rustogi modified Navy plaque index (RMNPI)⁴¹
- Plaque score data available as mean and standard deviation (SD) for pre- and post-brushing and/or incremental plaque score reduction.

2.4 | Heterogeneity assessment

Across the studies, the factors used to evaluate the clinical and methodological heterogeneity of the characteristics of the different studies were as follows: study design and evaluation period, subject characteristics, brushing regimen, technology of mode of action, instructions given and plaque indices or their modifications.

As part of the NMA, heterogeneity was statistically tested by the I^2 statistic, which describes the percentage of variation across studies due to heterogeneity rather than chance. As a rough guide, I^2 was interpreted as follows: an I^2 of 0%–40% may indicate unimportant levels of heterogeneity; an I^2 of 30%–60% may represent moderate heterogeneity; an I^2 of 50%–90% may represent substantial heterogeneity; and an I^2 greater than 75% may indicate considerable heterogeneity.⁴²

2.5 | Risk of bias and (in)directness

Two reviewers (TMJAT and DES) individually scored the methodological qualities of the included studies according to the method described by Van der Weijden et al.,⁴³ and in greater detail by Keukenmeester et al.⁴⁴ In summary, the study was classified as having an estimated 'low risk of bias' when random allocation, defined eligibility criteria, masking of examiners, masking of patients, balanced experimental groups, identical treatment between groups (except for the intervention) and reporting of follow-up were present. The study was considered to have an estimated 'moderate risk of bias' when one of these seven criteria was missing. When two or more of these criteria were missing, the study was estimated to have a 'high risk of bias'. The potential risk of bias was estimated, and the acquired evidence was graded.

For the assessment of indirectness in the context of the NMA two components were considered: the similarity of the studies in the analysis to the target PICO-question³⁵ (i.e. the extent to which the evidence relates to the population, intervention(s), comparisons and outcomes of interest); and the transitivity assumption, which is the comparison between two treatments via a third one.⁴⁵

For the present review, risk of bias and the assessment of indirectness were checked for each included study by two reviewers (TMJAT and DES). If disagreements in the quality assessments were found, this was resolved by consensus after discussion.

2.6.1 | Data extraction

The data from the publications that met the selection criteria were extracted and processed for further analysis. Custom-designed data extraction forms were used by two independent reviewers (TMJAT and DES) for mean pre- and post-brushing and incremental plaque score data and SD. If studies provided a standard error (SE) of the mean, these values were converted to SD based on the sample size (SE = SD/ \sqrt{N}). In all cases, to ensure an accurate estimate, any data approximation in figures was avoided. In case of missing data or undetermined information, attempts were made to contact the first or corresponding author of the included publications for clarification or to retrieve additional data. For studies with multiple treatment arms, and for those in which data from the control group were compared with more than one other group, the number of participants (N) in the control group was divided by the number of comparisons.⁴⁶ Disagreements in the data extraction were resolved by discussion and consensus.

2.6.2 | Data analysis

Network meta-analysis

From the selected papers, the mean plaque scores, the standard deviations and the number of participants per group for the consequent plaque scores were used for the NMA. The NMA was performed using MetaInsight⁴⁷ (with either the fixed- or random-effects model, as appropriate). MetaInsight⁴⁷ is an interactive web-based tool for analysing, interrogating, and visualizing network meta-analyses using R-shiny and netmeta (see: https://crsu.shinyapps.io/MetaInsight/).⁴⁸ Irrespective of which plaque index score the data were related to, the overall effect size analysis was calculated as the standardized mean difference (SMD). The difference of means (DiffM) was used for the sub-analysis per plaque index score. The 95% confidence interval (CI) is presented for both the SMD and the DiffM. The NMA was performed on overall data as well as for the direct and indirect comparison. In addition, the 95% prediction interval (PI) was calculated.

Treatments were ranked based on the NMA and ranking was performed by P-scores. The P-scores are based solely on the point estimates and standard errors of the network estimates. They measure the extent of certainty that one treatment is better than another, averaged over all the competing treatments.⁴⁹ This interpretation is comparable to that of the surface under the cumulative ranking curve (SUCRA), which is the rank of a treatment within the range of treatments, measured on a scale from 0 (worst) to 1 (best).⁵⁰

2.7 | Evidence profile

The Grading of Recommendations Assessment, Development and Evaluation (GRADE) system, as proposed by the GRADE working group,⁵¹ was used to rank the body of evidence emerging from this

review. Two reviewers (TMJAT and DES) used the GRADE⁵¹ approach and the Confidence in Network Meta-Analysis Software (CINeMA)^{52,53} to evaluate the strength of evidence for results at the end of treatment from the NMA. CINeMA is a web application that simplifies the evaluation of confidence in the findings from an NMA and is based on the framework developed by Salanti et al.²⁵ and refined by Nikolakopoulou et al.⁵³ It is a single page application that communicates to an R back-end server. In particular, the package's meta and netmeta are used.⁵⁴ The CINeMA platform provides a transparent framework to evaluate evidence from systematic reviews with multiple interventions.²⁵ Six domains that affect the level of confidence in the NMA results are considered: (i) within-study bias, (ii) across-studies bias, (iii) indirectness, (iv) imprecision, (v) heterogeneity and (vi) incoherence. Any disagreement between the two reviewers was resolved after additional discussion with the third reviewer (GAW).

3 | RESULTS

3.1 | Search and selection results

A search of the MEDLINE-PubMed and Cochrane-CENTRAL databases identified 4467 unique papers (for details, see Figure 1). Screening the titles and abstracts resulted in 100 papers, which were obtained in full text. After careful, extensive and detailed reading, 72 papers were excluded (for details, see online Appendix S1). This resulted in 28^{9,28,55-78} papers for inclusion in this review, describing in total 56 comparisons. Of these, 34 comparisons used the Q&HPI³⁷ or a modification,^{38,39} and 22 used the RMNPI.^{40,41} In total, 25 compared the MTB to OR PTBs, nine compared the MTB to HFS PTBs, and 22 compared the HFS to OR PTBs.

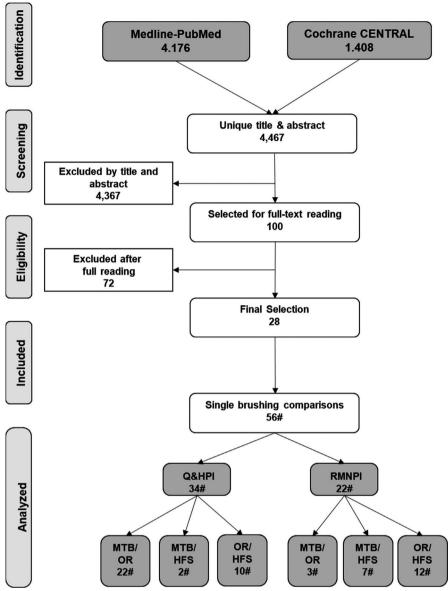
3.2 | Study characteristics

All but one⁷⁰ of the 28 selected studies were RCTs. The characteristics of each study are displayed in online appendix Table S2, and the extracted data are presented by means and SD separately per plaque index of interest (online appendix, Table S3a-b). The number of participants varied from 12 to 216 per group, and the age ranged from 18 to 69. In 14 studies, ^{55,57-59,63,65,67,72,75,78-81} a familiarization phase of 2 days up to 6 weeks prior to the single-brushing action was part of the research protocol. Instructions were given in a written format in 22 studies, ^{9,56-62,64,67,68,72-76,78-82} five studies ^{55,63,65,77,81} provided visual instructions to their participants and one study⁷⁰ did not give any instruction (for details, see online appendix Table S2).

3.3 | Risk of bias and (in)directness

A summary of the evaluation of the risk of bias in the individual studies is shown in Table S3a-b in the online appendix, along with the indirectness assessment. Of the 28 selected studies, 24 were FIGURE 1 Search and selection results





estimated to have a low risk of bias, three a moderate risk and one a high risk (online appendix, Table S4). The indirectness was scored low for 17 and moderate for 11 comparisons.

3.4 | Synthesis of the results

3.4.1 | Meta-analysis

At pre-brushing, no statistically significant difference between the comparisons was found (OR vs. MTB, SMD = 0.10; 95% CI (0.00;0.19); HFS vs. MTB, SMD = 0.08; 95% CI (-0.04;0.19)) (for details, see online appendix Tables S5, S6 and S7). Tables 2 and 3 present an overview of the outcomes of the performed NMA on post-brushing plaque scores, and Tables 4 and 5 show the incremental reduction in plaque scores. An overall analysis and a sub-analysis per plaque index score are presented. The corresponding forest plots are displayed in the online appendices (S8 through S13). Only for the post-brushing scores of the comparison between OR and MTB did the overall NMA show a statistically significant difference (SMD = -0.43; 95% CI (-0.696;-0.171)) (Table 2). The sub-analysis (Table 3) based on the (M)Q&HPl³⁷⁻³⁹ did not show any significant differences between the three types of toothbrushes. This result was in contrast to the RMNPl,^{40,41} which showed a significant effect in favour of the PTBs when compared to the MTB. There was a significant difference between the two PTB technologies, favouring OR (DiffM = 0.05; 95% CI (0.022;0.088)).

Analysis of the outcomes on incremental plaque score data (Table 4) showed a significant reduction for all three comparisons of interest. In detail, the two types of PTBs present both a significant difference compared to an MTB, and OR shows a significant difference in comparison with HFS. The sub-analysis per plaque index score (Table 5) shows that only when (M)Q&HPI³⁷⁻³⁹ was used could no difference be found between the PTB technologies (DiffM = 0.04; 95% CI (-0.068; 0.141)).

3.5 Heterogeneity assessment

The studies included in the NMA showed considerable heterogeneity, 29 as I² statistic values range from 76.3% and 94.7% (Tables 2 and 4). The sub-analysis per plague index score shows an unimportant to moderate heterogeneity (0.0%-56.9%) for (M)Q&HPI³⁷⁻³⁹ and considerable heterogeneity (86.9%-95.9%) for RMNPI^{40,41} NMA (Tables 3 and 5).

3.6 Network meta-analysis graph

The graphs of the NMA⁵³ for post-brushing scores are shown in Figure 2A-C, and those for the incremental reduction in plaque scores are shown in Figure 3A-C for the overall and subsequent subanalyses. It provides a visual synthesis of the evidence comparing the MTB and the two different PTB modes of action (HFS and OR). The different nodes represent a device, risk of bias and sample size. The width of the edge represents the number of included comparisons and the indirectness (for details, see Appendices S14 and S15).

Confidence in network meta-analysis 3.7

The six domains that affect the level of confidence in the NMA were estimated with CINeMA⁵³ (see Appendices S16-S21). Based on the main concerns regarding heterogeneity and incoherence, a moderate confidence rating of the overall NMA for both post-brushing and incremental reduction in plague index scores was present.

3.8 **Ranking of interventions**

When the toothbrushes are ranked based on the P-scores as result of the NMA by the program MetaInsight⁴⁷, either based on postbrushing (Table 6) or incremental change (Table 7) in plaque scores, the OR ranks first and MTB last. The exception is the sub-analysis for the post-brushing scores when (M)Q&HPI³⁷⁻³⁹ is used, where HFS ranks first. For details on ranking data, see online appendices S8-S13.

3.9 **Evidence profile**

Table 8 shows the evidence profile based on a summary of the various factors used to rate the quality of evidence and the level of certainty. It accumulates into an estimation of the strength and direction of the recommendation according to GRADE.⁴⁹ With respect to removal of dental plaque, there is a high certainty for a small effect, which supports the recommendation to advise using a PTB rather than an MTB. In addition, there is moderate certainty for a very small beneficial effect for the use of an OR mode of action PTB over a HFS PTB.

Meta-analysis for the standardized mean difference (SMD) evaluating efficacy of a manual toothbrush (MTB), an oscillating-rotating powered toothbrush (OR) and a high-frequency Doct-hu Ć IDININD of the TABLE 2

			Network meta-analysis	is			Effect size	ize		Heterogeneity	neity	appendix number
	sıngre- brushing design Post-brushing	Number of comparisons	NMA (95% CI)	Indirect (95% Cl)	Direct (95% Cl)	95%PI	SMD	95% CI	p-value	² Statistic %	t ²	Forest Plot
Modified Quigley & Hein Pl +	HFS:MTB	6	-0.27 (-0.586;0.040)	0.16 (-0.269;0.593) -0.77 [*] (-1.	-0.77* (-1.235;-0.313)	-1.604;1.055	-0.94	-1.604;1.055 -0.94 -1.57;-0.31 0.00	0.00	85.0	0.469 S8a-c	S8a-c
Rustogi Modified Navy Pl	HFS:OR	18	0.16 (-0.112;0.430)	-0.55 (-1.097;0.000)	0.39* (0.076;0.699) -1.161;1.478 0.94	-1.161;1.478	0.94	0.31;1.57	0.00	92.1	0.444	S8a-c
	OR:MTB	22	-0.43 [*] (-0.696;-0.171)	-1.16 [*] (-1.718;-0.605)	-0.23 (-0.523;0.071)	-1.751;0.884	0.94	0.31;1.57	0.00	75.1	0.191	S8a-c

Statistically significant.

			Network meta-analysis				Effect size	e.		Heterogeneity	neity	Online appendix number
	brushing design Post-brushing	Number of comparisons	NMA (95% Cl)	Indirect (95% CI)	Direct (95% CI)	95%PI	DiffM	95% CI	<i>p</i> -value	I² Statistic %	t ²	Forest Plot
Modified	HFS:MTB	2	-0.06 (-0.141;0.012)	-0.06 (-0.150;0.021) -0.06 (-0.235;0.107)	-0.06 (-0.235;0.107)	-0.176;0.047	0.00	0.00 -0.19; 0.19	1.00	0.0	0.000	S9a-c
Quigley & Licin Di	HFS:OR	6	-0.00 (-0.069;0.063)	-0.000 (-0.180;0.175) -0.00 (-0.075;0.068)	-0.00 (-0.075;0.068)	-0.108; 0.101	-0.00	-0.00 -0.19; 0.19	1.00	11.7	0.001	S9a-c
	OR:MTB	21	-0.06 (-0.106;0.016)	-0.06 (-0.246;0.125)	-0.06* (-0.108;-0.014)	-0.153; 0.030	-0.00	-0.19;0.19	1.00	18.2	0.002	S9a-c
Rustogi	HFS:MTB	7	-0.08* (-0.115;-0.037)	-0.06 (-0.172;0.045)	-0.08* (-0.120;-0.036)	-0.194;0.043	-0.01	-0.13;0.10	0.81	86.9	0.003	S10a-c
Modified	HFS:OR	6	0.05* (0.022,0.088)	0.04 (-0.070;0.152)	0.06* (0.021;0.091)	-0.062;0.171	0.01	-0.10;0.13	0.81	95.9	0.003	S10a-c
	OR:MTB	1	-0.13* (-0.178;-0.130)	-0.13* (-0.188;-0.079)	-0.12* (-0.222;-0.016)	-0.253;-0.008	0.01	-0.10;0.13	0.81	na	na	S10a-c
Abbreviations	: Cl, confidence i	nterval; na; Not	Abbreviations: Cl, confidence interval; na; Not applicable; Pl, prediction interval.	ı interval.								

4 | DISCUSSION

4.1 | Network meta-analysis

The aim of this study was to use an NMA to systematically compare and rank the effect of two different PTBs (OR and HFS technology) compared with an MTB with respect to plague removal as evaluated following a single-brushing action research model. An NMA is a novel approach that takes the assumptions of a MA one step further.⁸⁴ An NMA²⁹ incorporates direct and indirect comparisons based on the principle of transitivity, which relies on the fact that combined studies have a common comparator.⁸⁵ The addition of indirect comparisons by incorporating evidence from other sources makes the results more robust.⁸⁶ When the network is well connected and provides both direct and indirect comparisons, these can be pooled together into 'mixed evidence', which increases statistical power and the precision of the estimates.⁸⁴ The use of added information also allows for more robust recommendations compared with conventional pairwise metaanalyses.^{87,88} Consequently, a new evidence hierarchy is proposed with the NMA at the top of the pyramid of evidence, followed by the pairwise MA and SRs without NMA or MA.⁸⁸

From this review, it can be concluded that when combining direct and indirect evidence, there is a significant difference in plaque score reduction after a single-brushing action in favour of both PTB technologies compared with an MTB. In addition, there is moderate certainty for a very small benefit for the use of an OR PTB mode of action over a HFS PTB. The ranking supports these findings, and this also concurs with the ranking in a recently published NMA by Grender et al. (2020),²⁸ based on studies with a three-month duration. The results of the present review are congruent with the findings of the recent evaluation of single-brushing actions¹⁷ and the Cochrane SR,⁸⁹ which were both pairwise comparisons of PTBs and MTBs.

4.2 | Plaque indices

Statistically significant.

From previous reviews on toothbrushing efficacy that have evaluated plaque reduction following a single act of brushing,^{14,16-18} it is apparent that the indices most frequently used are Q&HPI³⁷⁻³⁹ and the RMNPI^{40,41} and their modifications. Based on this observation, it was decided that these indices would be used as parameters of interest for the present review. This decision mirrors the approach of Elkerbout et al. (2019),¹⁷ who restricted their selection of papers to those that provided outcomes related to these two indices. PTB manufacturers of the different modes of action apparently use various plaque indices to evaluate the efficacy of their products.¹⁷ The choice of the plaque score index is presumably related to the manufacturer's preference or a research facility's expertise. Furthermore, in this NMA, most PTB studies evaluating the HFS mode of action assessed plaque according to the criteria of the RMNPI.^{40,41} Conversely, with an OR mode of action, most evaluations are based on the Q&HPI.³⁷⁻³⁹ This phenomenon may contribute to reporting bias. In our earlier work,^{14,16} we have shown that the outcomes with

TABLE 3 Meta-analysis for the difference of means (DiffM) evaluating efficacy of a manual toothbrush (MTB), an oscillating-rotating power toothbrush (OR) and a high-frequency sonic

powered toothbrush (HFS) using the MQ&HPI and the RMNPI. Sub-analysis per index. Post-brushing data

	Single- brushing		Network meta-analysis				Effect size	size		Heterogeneity	neity	Online appendix number
	design Difference	Number of comparisons	NMA (95% CI)	Indirect (95% Cl)	Direct (95% Cl)	95%PI	SMD	95% CI	p-value	μ² Statistic %	t ²	Forrest Plot
Modified Quigley & Hein PI + Rustogi Modified Navv PI	 A HFS:MTB HFS:OR OR:MTB 	8 16	-0.60 [*] (-0.980;-0.214) 0.47 [*] (0.148;0.800) -1.07 [*] (-1.401;-0.742)	-0.04 (-0.570;0.493) -0.41 (-1.084;0.256) -1.95 [*] (-2.616;-1.283)	-1.20 [*] (-1.753;-0.648) 0.75 [*] (0.376;1.121) -0.76 [*] (-1.166;-0.408)	-2.138;0.944 -1.053;2.001 0.457;2.599	-1.16 1.16 1.16	-1.93;-0.40 0.40;1.93 0.40;1.93	0.00 0.00	87.6 94.7 87.2	0.641 0.619 0.256	S11a-c S11a-c S11a-c
	Single- hruching		Network meta-analysis				Effect size	υ		Heterogeneity	heity	Online appendix number
Abbreviations: Cl, confic *Statistically significant. TABLE 5 Meta-anal power toothbrush (HFS	Cl, confidence intr nificant. eta-analysis for t Lsh (HFS) using t	erval; na; Not ap :he difference o	Abbreviations: Cl, confidence interval; na; Not applicable; Pl, prediction interval. *Statistically significant. T A B L E 5 Meta-analysis for the difference of means (DiffM) evaluating efficacy of a manual toothbrush (MTB), an oscillating-rotating power toothbrush (OR) and a high-frequency sonic power toothbrush (HFS) using the MQ& HPI and the RMNPI. Sub-analysis per index. <i>Incremental change between pre- and post-brushing</i>	nterval. iting efficacy of a manu lysis per index. <i>Increm</i> e	ual toothbrush (MTB), ental change between p	an oscillating-ro	tating pc	wer toothbri	ush (OR) a	nd a high-	frequenc	cy sonic
	design Difference	Number of comparisons	NMA (95% CI)	Indirect (95% CI)	Direct (95% Cl)	95%PI	DiffM	95% CI	<i>p</i> -value	<i>I</i> ² Statistic %	: t ₇	Forrest Plot
Modified Outalow				****			:					

Abbreviations: Cl, confidence interval; na; Not applicable; Pl, prediction interval.

*Statistically significant.

S13a-c S13a-c

0.001

0.002

95.6 94.4

0.05

-0.00;0.15

0.07 0.07

-0.052; 0.158

-0.237;-0.021

(-0.143;-0.032)

(-0.209;-0.112)

 -0.16^{*}

-0.13* (-0.166;-0.092)

3 12

OR:MTB

HFS:OR

-0.09*

-0.01 (-0.078;0.058)

0.004

-0.015;0.00

-0.07

-0.184; 0.031

(-0.137;-0.058) 0.06^{*} (0.035;0.091)

-0.10*

56.9 90.9

S12a-c S12a-c S13a-c

0.000

0.0

0.97 0.97 0.05

-0.28; 0.27

-0.00

-0.209;0.282

-0.410;0.049

0.04 (-0.079;0.151) -0.18 (-0.442;0.091)

> -0.18 (-0.442;0.091) -0.02 (-0.087;0.038)

-0.18* (-0.247;-0.113)

13

OR:MTB HFS:MTB

4

HFS:OR

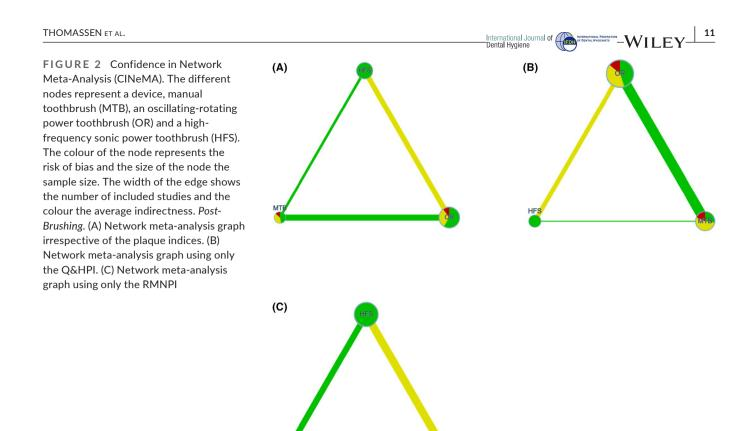
Rustogi Modified Navy Pl

(-0.110;-0.043) 0.05^{*} (0.027;0.079)

-0.08*

0.04 (-0.068;0.141)

(-0.279;-0.011) 0.04 (-0.210;0.291) -0.28;0.27



the Q&HPI³⁷⁻³⁹ result in a smaller plaque score reduction compared with the RMNPI.^{40,41} This effectively contributes to a wider CI, which is evident from the data presented in Tables 2-5.

is on the outcome of the studies was not further analysed but can be considered a limitation. This may have had an impact on the results of brushing with the toothbrush the participants were not familiar with.

4.3 | Oral hygiene instruction

If optimal results are to be achieved with a toothbrush, professional instruction and reinforcement are needed.^{90,91} Analysis of the included studies revealed that in 22^{9,56-62,64,67,68,72-76,78-82} studies, only written instructions were provided of which three^{74,76,78} studies only instructed those using the PTB and gave no instructions for the MTB. In five^{55,63,65,77,81} studies, visual and /or verbal instructions were given to their participants. In one⁷⁰ study, no instructions were provided as the purpose was to evaluate what the effect of brushing was in participants that habitually used either an MTB or PTB (for details, see online appendix Table S2). Considering this outcome, a certain level of bias may be introduced when only those using a PTB received instructions. The efficacy as observed may also have been higher for both the MTB and the PTB if more effort had been put in individual professional instructions.

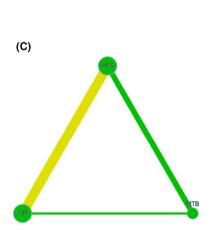
As the included studies were single-brushing actions, familiarization with the brushes under research is required, especially if individuals habitually using an MTB are participating in the PTB group. In 14^{55,57-59,63,65,67,72,75,78-81} out of the 28 studies, such a familiarization phase was part of the research design. In one study, this phase was not needed as the participants were using the type of brush they used at home. What the impact of the absence of a familiarization phase

4.4 | Study design

The study design that evaluates a single-brushing action provides an assessment under ideal conditions in which all participants comply with the use of the device to which they are randomly assigned.¹⁶ Although the design is clearly restricted to an instant evaluation of one-time brushing action under controlled circumstances, when data indicate that a specific toothbrush shows a greater potential in reducing plaque scores, it can be supposed that it offers improved plaque control over time. Consequently, it may also have long-term benefits for gingival health.¹⁶ The American Dental Association (ADA), in their acceptance programme requirements for an ADA-seal, requests a minimum study duration of 30-days to show improved reduction in plaque and gingivitis scores.⁹² Ideally, study should involve a combination of single-brushing designs and short- and long-term studies that establish robust evidence for a particular toothbrush. The clinical importance of the findings also deserves attention. In this respect, phase IV studies are needed to confirm the long-term clinical importance of PTB use and for safety surveillance. Studies extending over several years not only provide data related to the prevention of periodontal diseases but also to the prevention of caries.93,94

The practical difficulty is that PTB manufacturers frequently change toothbrush design or technology, adjust brush heads and

FIGURE 3 Confidence in Network Meta-Analysis (CINeMA). The different nodes represent a device, manual toothbrush (MTB), an oscillating-rotating power toothbrush (OR) and a highfrequency sonic power toothbrush (HFS). The colour of the node represents the risk of bias and the size of the node the sample size. The width of the edge represents the number of included comparisons and the colour the average indirectness. Incremental change between pre- and post-brushing. (A) Network meta-analysis graph irrespective of the plaque indices. (B) Network meta-analysis graph using only the Q&HPI. (C) Network meta-analysis graph using only the RMNPI



VILEY_International Journal of

(B)

(A)

TABLE 6 Ranking table. Post-Brushing

Rank Post-Brushing	1	2	3	Online Appendix number
Overall	OR	HFS	MTB	S8b,c
(M)Q&HPI	HFS	OR	MTB	S9b-d
RMNPI	OR	HFS	MTB	S10b-d

introduce other technological improvements. This may result in a long-term study presenting results on a specific PTB that is no longer available. Recently, an 11-year prospective population-based cohort evaluated the longitudinal effects of PTB on periodontal health, caries and tooth loss in an adult population.⁹⁵ It showed an effect in reducing the progression of PD and CAL in the study participants. Therefore, it seems that PTB usage in the long run helps maintain the number of teeth in the oral cavity and reduces the progression of periodontal disease burden.⁹⁵

4.5 | Clinical relevance

As with an MA, an SMD as a summary of multiple plaque indices can be calculated with an NMA. Furthermore, a DiffM can be calculated for a specific plaque index. The results of the present NMA show larger differences between the indirect and direct evidence analysis when comparing the outcomes for the SMD with the DiffM. This is presumably due to the variation within and between indices and the

TABLE 7 Ranking table. Incremental reduction between pre- and

Rank Difference	1	2	3	Online Appendix number
Overall	OR	HFS	MTB	S11b,c
(M)Q&HPI	OR	HFS	MTB	S12b-d
RMNPI	OR	HFS	MTB	S13b-d

subsequent SDs. Hence, it appears legitimate to perform the analysis separately per plague index score and synthesize the data according to the DiffM. This also allows a direct interpretation of outcomes relative to its original scale, which is crucial for estimating and judging the clinical relevance of the observed difference. This also helps clinicians to interpret the scientific findings in their daily practice. The contribution of indirect data to the overall NMA appears to be more pronounced for the post-brushing data than the data of the incremental change (see Tables 2-5). This may be because the incremental change between pre- and post-brushing is also affected by the variation in baseline brushing scores. Although there is no statistical difference at baseline, scores can differ due to details in study design choices such as duration of plaque accumulation and dietary instructions. In the present study, this could not be analysed in detail.

For the analysis of post-brushing scores concerning the MQ&HPI,³⁷⁻³⁹ only a significant difference is found for the direct comparisons between the OR PTB and MTB. When the incremental change in plaque scores is considered, analysis with the RMNPI^{40,41} shows

post-brushing

 TABLE 8
 Estimated evidence profile appraisal of the strength

 of the recommendation and the direction regarding the use of the
 different toothbrushes

Determinants of the quality	In majority based on	Plaque scores
Study design	Appendix S2	RCT/CCT
# Studies	Figure 1	#28
# Comparisons	Figure 1	#56
Risk of Bias	Appendix S4	Low to High
Consistency	Table 2-7	Rather consistent
Directness	Single-brushing design	Rather generalizable
Precision	Table 2, 3, 4, 5	Precise
Reporting Bias	Appendix S16-21	Possible to Likely
Magnitude of the effect	PTB vs MTB HFS vs OR	Small Very small
Strength of the recommendation based on the quality and body of evidence	PTB vs MTB HFS vs OR	Strong Moderate

Note: Strength and direction of the recommendation: With respect to removal of dental plaque, there is high certainty for a small effect of a PTB over an MTB which is in support of a recommendation to advice a PTB over an MTB. There is moderate certainty for a very small benefit for the use of an OR mode of action PTB over a HFS PTB.

a significant difference irrespective of the inclusion of indirect comparisons (Table 5). The incremental change can also be used for interpreting the clinical relevance. The DiffM of MQ&HPl³⁷⁻³⁹ scores range from 0.04 to 0.18 on a scale of 0–5 (Table 5), and for RMNP^{40,41} index, scores range from 0.05 to 0.13 on a scale of 0–1. The latter translates approximately as a 13% difference, a figure that could result in a clinically significant effect on gingival health.⁹⁶

4.6 | Should everyone use a PTB?

Toothbrushes in general are the most recommended oral care product.⁹⁷ The conclusion that a PTB removes more dental plaque than an MTB raises the question whether people should always use a PTB. As this significantly impacts professional recommendations and public knowledge, such a message should be posted with vigilance. Evidence-based advice should include details of PTB costs and should not be limited to plaque removal effectiveness but should include the maintenance or improvement of periodontal health.

In 2006, Porter introduced the term value-based health care (VBH).⁹⁸ This concept is based on a cost-effectiveness principle and is currently well integrated into the medical field, particularly in Western societies.⁹⁸ Value-based oral health care (VBOHC) is about improving people's oral health outcomes divided by the costs—that is, 'patient health outcomes achieved per dollar spent'.^{99,100} Currently, such an analysis for something as basic as a toothbrush has not been

performed, and certainly not for PTBs and their different modes of action. For such an analysis, there are several aspects to consider. First, the cost of a PTB is substantially more than an MTB and also comes with a variety of models and prices. Second, it needs to be ascertained how much the expected improvement in plaque removal and subsequent preventive effect of improved gingival health and reduced caries risk will cost. As periodontitis accounts for a considerable proportion of edentulism and masticatory dysfunction, it has a negative impact on general health and results in significant dental care costs.^{101,102} Thus, indirectly, adequate plaque removal reduces the need for treatment and, consequently, toothbrushing presumably reduces oral healthcare costs in both the short and long term. Based on this complex series of considerations and consequent calculations, VBOHC can be used to gain more insights into which oral health outcome can be obtained for a specific person by using a PTB. This insight will answer the question raised earlier of whether the financial expense for a PTB is realistic and beneficial for everyone.

4.7 | Limitations and recommendations

- Only publications written in the English language were included in this SR and NMA. This prerequisite may have introduced a language bias, although the extent and effect of this may be negligible due to the shift towards publications in English in recent decades and the high number of included studies.²⁹
- Only full-text publications were considered, and no abstracts from scientific meetings or manufacturers' data on file were sought. This restriction may have introduced a publication bias. However, internationally published papers have been through the peer review process, which is intended to safeguard content quality.¹⁰³
- Blinding participants during clinical trials comparing MTB and PTB is not possible. Participants will see and experience the difference, and this is also true for the different PTB modes of action (ie OR and HFS.)
- This SR included publications dated from 1992, and the most recent study was from 2020. The changes in toothbrusg design occurring in the intervening 28 years could possibly affect the outcome. Both MTBs and PTBs have undergone technological improvements over recent decades.¹⁰⁴ While the original technology of the OR movements or sonic vibrations is essentially unchanged, it has been optimized, and this also applies to brush head design.
- The new development of digital software to optimize patients' oral hygiene performance—such as timers, pressure sensors, apps, and artificial-intelligence brushing recognition and guidance—is not considered in this review.

5 | CONCLUSIONS

Within the limitations of the present study design, based on the outcome of single acts of brushing, it can be concluded that for dental plaque removal, there is a high certainty for a small effect of PTB efficiency compared with an MTB. This supports the recommendation to advise using a PTB rather than an MTB. There is moderate certainty for a very small benefit in using an OR mode of action PTB rather than a HFS PTB.

6 | CLINICAL RELEVANCE

6.1 | Scientific rationale for the study

Toothbrushing is considered the most efficient way to remove dental plaque and prevent periodontal diseases. At present, no network meta-analysis (NMA) of the available literature has been performed concerning the efficacy of different powered toothbrush technologies on plaque removal.

6.2 | Principal findings

The NMA demonstrated that an oscillating-rotating (OR) or a highfrequency sonic (HFS) powered toothbrush (PTB) is more effective than a manual toothbrush. When comparing the two PTB technologies, OR ranks higher than HFS.

6.3 | Practical implications

When recommending a toothbrush to a patient, a PTB is more effective than a manual toothbrush and should be considered the first choice. The clinical relevance of the very small but significant difference in favour of OR over HFS technology needs further appraisal based on long-term studies.

ACKNOWLEDGEMENTS

The authors gratefully acknowledge the support of Eveline van der Sluijs, Therese Elkerbout, Martijn Rosema and Nienke Hennequin-Hoenderdos, the Periodontal Prevention and Therapy research team at ACTA, in preparing this publication. Additionally, for their advice and consultation, we thank Dr. Cinzia del Giovane regarding the use of CINeMA and Prof. Dr. Alex Sutton for MetaInsight. We are also grateful to Joost Bouwman, the head librarian at ACTA, who helped to retrieve the full-text papers.

CONFLICT OF INTEREST

The authors declare that they have no conflicts of interest.

AUTHORS CONTRIBUTIONS

All authors approved the final version of this manuscript before submission and agreed to be accountable for all aspects of the work ensuring that questions related to the accuracy or integrity of any part of the work were appropriately addressed and resolved. TMJAT contributed to design, search and selection, analysis and interpretation and drafted the manuscript, and DES contributed to conception and design, search and selection, analysis and interpretation and critically revised the manuscript. GAW contributed to conception and design, analysis and interpretation and critically revised the manuscript.

DATA AVAILABILITY STATEMENT

The data are derived from public domain resources. The data that support the findings (the included studies) of this study are available from search databases PubMed/Medline and Cochrane-CENTRAL. These data were derived from resources available in original papers that are published in the public domain.

ORCID

Tim M. J. A. Thomassen [®] https://orcid.org/0000-0003-2633-3236 Fridus G. A. Van der Weijden [®] https://orcid. org/0000-0002-5075-8384 Dagmar E. Slot [®] https://orcid.org/0000-0001-7234-0037

REFERENCES

- Chapple ILC, Mealey BL, Van Dyke TE, et al. Periodontal health and gingival diseases and conditions on an intact and a reduced periodontium: consensus report of workgroup 1 of the 2017 World Workshop on the Classification of Periodontal and Peri-Implant Diseases and Conditions. J Clin Periodontol. 2018;45:S68-S77. Blackwell Munksgaard; doi:10.1111/jcpe.12940
- Murakami S, Mealey BL, Mariotti A, Chapple ILC. Dental plaqueinduced gingival conditions. *J Clin Periodontol.* 2018;45:S17-S27. doi:10.1111/jcpe.12937
- Ramseier CA, Anerud A, Dulac M, et al. Natural history of periodontitis: disease progression and tooth loss over 40 years. J Clin Periodontol. 2017;44:1182-1191. doi:10.1111/jcpe.12782
- Schätzle M, Löe H, Bürgin W, Ånerud Å, Boysen H, Lang NP. Clinical course of chronic periodontitis: I. Role of Gingivitis. J Clin Periodontol. 2003;30:887-901. doi:10.1034/j.1600-051X.2003.00414.x
- 5. Loe H. Oral hygiene in the prevention of caries and periodontal disease. *Int Dent J.* 2000;50:129-139.
- Axelsson P, Lindhe J. Effect of controlled oral hygiene procedures on caries and periodontal disease in adults. J Clin Periodontol. 1978;5:133-151. doi:10.1111/j.1600-051X.1978.tb01914.x
- Axelsson P, Lindhe J. The significance of maintenance care in the treatment of periodontal disease. J Clin Periodontol. 1981;8:281-294. doi:10.1111/j.1600-051X.1981.tb02039.x
- Axelsson P, Nyström B, Lindhe J. The long-term effect of a plaque control program on tooth mortality, caries and periodontal disease in adults: results after 30 years of maintenance. J Clin Periodontol. 2004;31:749-757. doi:10.1111/j.1600-051X.2004.00563.x
- Goyal CR, Qaqish J, He T, Walters P, Grender J, Biesbrock AR. A randomized 12-week study to compare the gingivitis and plaque reduction benefits of a rotation-oscillation power toothbrush and a sonic power toothbrush. J Clin Dent. 2009;20:93-98.
- McCracken GI, Heasman L, Stacey F, Kelly PJ, Heasman PA. Testing the efficacy of plaque removal of a prototype brush head for a powered toothbrush. J Clin Periodontol. 2000;27:542-548. doi:10.1034/j.1600-051x.2000.027008542.x
- Ernst CP, Nauth C, Willershausen B, Warren PR. Clinical plaque removing efficacy of a new power toothbrush. Am J Dent. 2021;1998(11):S13-S16. https://europepmc.org/article/ med/10530094, Accessed May 24.
- Janusz K, Nelson B, Bartizek RD, Walters PA, Biesbrock A. Impact of a novel power toothbrush with smartguide technology on brushing pressure and thoroughness. J Contemp Dent Pract. 2008;9:001-008. doi:10.5005/jcdp-9-7-1

- Toniazzo MP, Nodari D, Muniz FWMG, Weidlich P. Effect of mHealth in improving oral hygiene: a systematic review with meta-analysis. J Clin Periodontol. 2019;46:297-309. doi:10.1111/ jcpe.13083
- Rosema N, Slot D, van Palenstein HW, Wiggelinkhuizen L, Van der Weijden G. The efficacy of powered toothbrushes following a brushing exercise: a systematic review. *Int J Dent Hyg.* 2016;14:29-41. doi:10.1111/idh.12115
- Wang P, Xu Y, Zhang J, et al. Comparison of the effectiveness between power toothbrushes and manual toothbrushes for oral health: a systematic review and meta-analysis. *Acta Odontol Scand*. 2020;78:265-274. doi:10.1080/00016357.2019.1697826
- Slot D, Wiggelinkhuizen L, Rosema N, Van der Weijden G. The efficacy of manual toothbrushes following a brushing exercise: a systematic review. *Int J Dent Hyg.* 2012;10:187-197. doi:10.1111/j.1601-5037.2012.00557.x
- Elkerbout TA, Slot DE, Rosema NAM, Van der Weijden GA. How effective is a powered toothbrush as compared to a manual toothbrush? A systematic review and meta-analysis of single brushing exercises. *Int J Dent Hyg.* 2020;18:1-10. doi:10.1111/ idh.12401
- van der Sluijs E, Slot DE, Hennequin-Hoenderdos NL, Valkenburg C, van der Weijden GA. Dental plaque score reduction with the oscillating-rotating power toothbrush and the high frequency sonic power toothbrushes: a systematic review and meta-analysis of single brushing exercises. *Int J Dent Hyg.* 2021;19:78-92. doi:10.1111/idh.12463
- Claydon N. Comparative single-use plaque removal by toothbrushes of different designs. J Clin Periodontol. 1996;23:1112-1116. doi:10.1111/j.1600-051X.1996.tb01812.x
- Egelberg J, Claffey N. Role of mechanical dental plaque removal in prevention and therapy of caries and periodontal diseases. Consensus Report of Group B. In: Lang NP, Attström R, Löe H, eds. Proceedings of the European Workshop on Mechanical Plaque Control. Quintessence; 1998:169-172.
- Deacon SA, Glenny A-M, Deery C, et al. Different powered toothbrushes for plaque control and gingival health. *Cochrane Database Syst Rev.* 2020;2020: Published online December 8, 2010. doi:10.1002/14651858.cd004971.pub2
- El-chami H, Younis A, Brignardello-Petersen R. Efficacy of oscillating rotating versus side-to-side powered toothbrushes on plaque and gingival index reduction: a systematic review. J Am Dent Assoc. 2021;152:115-126.e4. doi:10.1016/j.adaj.2020.10.002
- Clark-Perry D, Levin L. Systematic review and meta-analysis of randomized controlled studies comparing oscillating-rotating and other powered toothbrushes. J Am Dent Assoc. 2020;151:265-275. e6. doi:10.1016/j.adaj.2019.12.012
- Van Der Weijden FA, Slot DE. Efficacy of homecare regimens for mechanical plaque removal in managing gingivitis a meta review. J Clin Periodontol. 2015;42:S77-S91. doi:10.1111/jcpe.12359
- Salanti G, Del GC, Chaimani A, Caldwell DM, Higgins JPT. Evaluating the quality of evidence from a network meta-analysis. *PLoS One.* 2014;9: doi:10.1371/journal.pone.0099682
- Rouse B, Chaimani A, Li T. Network meta-analysis: an introduction for clinicians. *Intern Emerg Med.* 2017. doi:10.1007/s1173 9-016-1583-7
- Chaimani A, Salanti G. Using network meta-analysis to evaluate the existence of small-study effects in a network of interventions. *Res Synth Methods*. 2012. doi:10.1002/jrsm.57
- Grender J, Adam R, Zou Y. The effects of oscillating-rotating electric toothbrushes on plaque and gingival health: a meta-analysis. *Am J Dent*. 2020;33:3-11. doi:10.31525/ct1-nct04017507
- Higgins J, Thomas J, Chandler J, et al. Cochrane Handbook for Systematic Reviews of Interventions version 6.0 (updated July 2019). Cochrane, 2019. Available from www.training.cochrane. org/handbook, Accessed June 3, 2020.

 Moher D, Liberati A, Tetzlaff J, et al. Preferred reporting items for systematic reviews and meta-analyses: the PRISMA statement. *PLoS Med.* 2009;6:e1000097. 10.1371/journal.pmed.1000097

International Journal of

- Beller EM, Glasziou PP, Altman DG, et al. PRISMA for abstracts: reporting systematic reviews in journal and conference abstracts. *PLoS Med.* 2013;10: doi:10.1371/journal.pmed.1001419
- Page MJ, McKenzie JE, Bossuyt PM, et al. The PRISMA 2020 statement: an updated guideline for reporting systematic reviews. *PLoS Med.* 2020;2021:18. doi:10.1371/journal.pmed.1003583
- Hutton B, Salanti G, Caldwell DM, et al. The PRISMA extension statement for reporting of systematic reviews incorporating network meta-analyses of health care interventions: checklist and explanations. Ann Intern Med. 2015;162:777-784. doi:10.7326/M14-2385
- PROSPERO. https://www.crd.york.ac.uk/prospero/, Accessed August 1, 2021.
- Stillwell SB, Fineout-Overholt E, Melnyk BM, Williamson KM. Evidence-based practice, step by step: asking the clinical question. AJN, Am J Nurs. 2010;110:58-61. doi:10.1097/01.NAJ.00003 68959.11129.79
- Ouzzani M, Hammady H, Fedorowicz Z, Elmagarmid A. Rayyan-a web and mobile app for systematic reviews. Syst Rev. 2016;5(1): doi:10.1186/s13643-016-0384-4
- Quigley GA, Hein JW. Comparative cleansing efficiency of manual and power brushing. J Am Dent Assoc. 1962;65:26-29. doi:10.14219/jada.archive.1962.0184
- Turesky S, Gilmore ND, Glickman I. Reduced plaque formation by the chloromethyl analogue of victamine C. J Periodontol. 1970;41:41-43. doi:10.1902/jop.1970.41.41.41
- 39. Lobene RR, Soparkar PM, Newman MB. Use of dental floss. Effect on plaque and gingivitis. *Clin Prev Dent*. 1982;4:5-8.
- 40. Elliott JR, Bowers GM, Clemmer BA, Rovelstad GH. Evaluation of an oral physiotherapy center in the reduction of bacterial plaque and periodontal disease. *J Periodontol.* 1972;43:221-224. doi:10.1902/jop.1972.43.4.221
- Rustogi KN, Curtis JP, Volpe AR, Kemp JH, McCool JJ, Korn LR. Refinement of the Modified Navy Plaque Index to increase plaque scoring efficiency in gumline and interproximal tooth areas. J Clin Dent. 1992;3(Suppl C):C9-C12.
- 42. Ryan R. Cochrane Consumers and Communication Review Group. 'Heterogeneity and subgroup analyses in Cochrane Consumers and Communication Group reviews: planning the analysis at protocol stage. December 2016. http://cccrg.cochrane.org, Accessed June 1, 2021.
- Van der Weijden F, Dell'Acqua F, Slot DE. Alveolar bone dimensional changes of post-extraction sockets in humans: a systematic review. J Clin Periodontol. 2009;36:1048-1058. doi:10.1111/j.1600-051X.2009.01482.x
- 44. Keukenmeester R, Slot DE, Putt MS, Van der Weijden GA. The effect of sugar-free chewing gum on plaque and clinical parameters of gingival inflammation: a systematic review. *Int J Dent Hyg.* 2013;11:2-14. doi:10.1111/j.1601-5037.2012.00562.x
- Chaimani A, Caldwell DM, Li T, Higgins JP, Salanti G. Undertaking network meta-analyses. *Cochrane Handb Syst Rev Interv.* 2019:285-320. doi:10.1002/9781119536604.ch11
- 46. Van Strydonck DAC, Slot DE, Van der Velden U, Van der Weijden F. Effect of a chlorhexidine mouthrinse on plaque, gingival inflammation and staining in gingivitis patients: a systematic review. J Clin Periodontol. 2012;39:1042-1055. doi:10.1111/j.1600-051X.2012.01883.x
- Owen RK, Bradbury N, Xin Y, Cooper N, Sutton A. Metalnsight: an interactive web-based tool for analyzing, interrogating, and visualizing network meta-analyses using R-shiny and netmeta. *Res Synth Methods.* 2019;10:569-581. doi:10.1002/jrsm.1373
- Xin Y, Owen R, Freeman S, Sutton A. Metalnsight user guide version 0.1. https://crsu.shinyapps.io/metainsightc/ Accessed June 1, 2021

16 WILEY-International Journal of

- 49. Rücker G, Schwarzer G. Ranking treatments in frequentist network meta-analysis works without resampling methods. *BMC Med Res Methodol.* 2015;15:58. doi:10.1186/s12874-015-0060-8
- Salanti G, Ades AE, Ioannidis JPA. Graphical methods and numerical summaries for presenting results from multiple-treatment meta-analysis: an overview and tutorial. J Clin Epidemiol. 2011;64:163-171. doi:10.1016/j.jclinepi.2010.03.016
- Guyatt GH, Oxman AD, Vist GE, et al. GRADE: an emerging consensus on rating quality of evidence and strength of recommendations. *Chinese J Evidence-Based Med.* 2009;9:8-11. doi:10.1136/ bmj.39489.470347.AD
- Papakonstantinou T, Nikolakopoulou A, Higgins JPT, Egger M, Salanti G. CINeMA: software for semiautomated assessment of the confidence in the results of network meta-analysis. *Campbell Syst Rev.* 2020;16: doi:10.1002/cl2.1080
- Nikolakopoulou A, Higgins JPT, Papakonstantinou T, et al. CINeMA: an approach for assessing confidence in the results of a network meta-analysis. *PLoS Med.* 2020;17:e1003082. doi:10.1371/journ al.pmed.1003082
- Rücker G, Schwarzer G, Krahn U, König J. netmeta: network metaanalysis with R. R package version 0.5-0. 2014. Availiable: http:// CRAN.R-project.org/package=netmeta Accessed June 1, 2021
- 55. Robinson PJ, Maddalozzo D, Breslin S. A six-month clinical comparison of the efficacy of the Sonicare[®] and the Braun Oral-B[®] electric toothbrushes on improving periodontal health in adult periodontitis patients. *J Clin Dent*. 1997;8:4-9.
- Williams K, Rapley K, Haun J, et al. Comparison of rotation/oscillation and sonic power toothbrushes on plaque and gingivitis for 10 weeks. *Am J Dent*. 2009;22:345-349. http://www.ncbi.nlm.nih. gov/pubmed/20178210. Accessed June 1, 2021.
- 57. Ayad F, Petrone DM, Wachs GN, Mateo LR, Chaknis P, Panagakos F. Comparative efficacy of a specially engineered sonic powered toothbrush with unique sensing and control technologies to two commercially available power toothbrushes on established plaque and gingivitis. J Clin Dent. 2012;23:A5-A10.
- Biesbrock AR, Bartizek RD, Walters PA, et al. Clinical evaluations of plaque removal efficacy: an advanced rotating-oscillating power toothbrush versus a sonic toothbrush. J Clin Dent. 2007;18:106-111.
- Biesbrock AR, Walters PA, Bartizek RD, Goyal CR, Qaqish JG. Plaque removal efficacy of an advanced rotation-oscillation power toothbrush versus a new sonic toothbrush. *Am J Dent*. 2008;21:185-188.
- Gallob JT, Lynch M, Charles C, et al. A randomized trial of ethyl lauroyl arginate-containing mouthrinse in the control of gingivitis. *J Clin Periodontol*. 2015;42:740-747. doi:10.1111/jcpe.12428
- 61. Nathoo S, Mankodi S, Mateo LR, Chaknis P, Panagakos F. A clinical study comparing the supragingival plaque and gingivitis efficacy of a specially engineered sonic powered toothbrush with unique sensing and control technologies to a commercially available manual flat-trim toothbrush. J Clin Dent. 2012;23(SPEC. ISS. A):A11–6.
- 62. Nathoo S, Mateo LR, Chaknis P, et al. Efficacy of two different toothbrush heads on a sonic power toothbrush compared to a manual toothbrush on established gingivitis and plaque. *J Clin Dent.* 2014;25:65-70.
- Sharma NC, Galustians J, Qaqish J, Cugini M. A comparison of two electric toothbrushes with respect to plaque removal and subject preference. Am J Dent. 1998;11:S29-33.
- Sharma NC, Goyal CR, Qaqish JG, Cugini MA, Thompson MC, Warren PR. Single-use plaque removal efficacy of three power toothbrushes. J Dent. 2005;33S1:11-15.
- Heasman PA, Stacey F, Heasman L, Sellers P, Macgregor IDM, Kelly PJ. A comparative study of the Philips HP 735, Braun/Oral B D7 and the Oral B 35 Advantage toothbrushes. J Clin Periodontol. 1999;26:85-90. doi:10.1034/j.1600-051X.1999.260204.x

- 66. Sharma NC, Lyle DM, Qaqish JG, Galustians J. Evaluation of the plaque removal efficacy of three power toothbrushes. *J Int Acad Periodontol.* 2006;8:83-88.
- 67. Sharma NC, Qaqish J, Klukowska M, Grender J, Rooney J. The plaque removal efficacy of a novel power brush head. *J Clin Dent*. 2011;22:19-22.
- Strate J, Cugini MA, Warren PR, Qaqish JG, Galustians HJ, Sharma NC. A comparison of the plaque removal efficacy of two power toothbrushes: Oral-B Professional Care Series versus Sonicare Elite. Int Dent J. 2005;55:151-156. doi:10.1111/j.1875-595X.2005. tb00312.x
- Terézhalmy GT, Bartizek RD, Biesbrock AR. Relative plaque removal of three toothbrushes in a nine-period crossover study. J Periodontol. 2005;76:2230-2235. doi:10.1902/ jop.2005.76.12.2230
- Rosema NAM, Adam R, Grender JM, Van der Sluijs E, Supranoto SC, Van der Weijden GA. Gingival abrasion and recession in manual and oscillating-rotating power brush users. *Int J Dent Hyg.* 2014;12:257-266. doi:10.1111/idh.12085
- Van der Weijden GA, Timmerman MF, Reijerse E, Snoek CM, Velden U. Comparison of an oscillating/rotating electric toothbrush and a "sonic" toothbrush in plaque-removing ability. A professional toothbrushing and supervised brushing study. J Clin Periodontol. 1996;23:407-411. doi:10.1111/j.1600-051x.1996. tb00565.x
- Klukowska M, Grender JM, Timm H. A single-brushing study to compare plaque removal efficacy of a new power brush to an ADA reference manual toothbrush. *Am J Dent.* 2012;25(SPEC. ISSUE A):10A-13A.
- Kulkarni P, Singh DK, Jalaluddin M. Comparison of efficacy of manual and powered toothbrushes in plaque control and gingival inflammation: a clinical study among the population of east indian region. J Int Soc Prev Community Dent. 2017;7:168-174. doi:10.4103/jispcd.JISPCD_133_17
- 74. Kurtz B, Reise M, Klukowska M, Grender JM, Timm H, Sigusch BW. A randomized clinical trial comparing plaque removal efficacy of an oscillating-rotating power toothbrush to a manual toothbrush by multiple examiners. *Int J Dent Hyg.* 2016;14:278-283. doi:10.1111/ idh.12225
- Moritis K, Delaurenti M, Johnson MR, Berg J, Boghosian AA. Comparison of the Sonicare Elite and a manual toothbrush in the evaluation of plaque reduction. *Am J Dent*. 2002;15 Spec No:23B-25B. http://www.ncbi.nlm.nih.gov/pubmed/12516678, Accessed June 1, 2021.
- Pizzo G, Licata ME, Pizzo I, D'Angelo M. Plaque removal efficacy of power and manual toothbrushes: a comparative study. *Clin Oral Investig.* 2010;14:375-381. doi:10.1007/s00784-009-0303-3
- 77. Re D, Augusti G, Battaglia D, Giannì AB, Augusti D. Is a new sonic toothbrush more effective in plaque removal than a manual toothbrush? Eur J Paediatr Dent. 2015;16:13-18.
- Renton-Harper P, Addy M, Newcombe RG. Plaque removal with the uninstructed use of electric toothbrushes: comparison with a manual brush and toothpaste slurry. J Clin Periodontol. 2001;28:325-330. doi:10.1034/j.1600-051x.2001.028004325.x
- Putt M, Milleman J, Jenkins W, Schmitt P, Master A, Strate J. A randomized, crossover-design study to investigate the plaque removal efficacy of two power toothbrushes: Philips Sonicare FlexCare and Oral-B Triumph. Compend Contin Educ Dent. 2008;29(56):58-64.
- Williams K, Rapley K, Huan J, et al. A study comparing the plaque removal efficacy of an advanced rotation-oscillation power toothbrush to a new sonic toothbrush. J Clin Dent. 2008;19:154-158. http://www.ncbi.nlm.nih.gov/pubmed/19278087, Accessed June 1, 2021.
- 81. Adam R, Erb J, Grender J. Randomized controlled trial assessing plaque removal of an oscillating-rotating electric toothbrush with

micro-vibrations. Int Dent J. 2020;70(S1):S22-S27. doi:10.1111/ idi.12568

- 82. Yankell SL, Emling RC. A thirty-day safety and efficacy evaluation of the Rowenta, Braun and Sonicare powered toothbrushes and a manual toothbrush. J Clin Dent. 1997;8:120-123. http://www.ncbi. nlm.nih.gov/pubmed/26630722. Accessed June 1, 2021.
- 83. Smiley CJ, Tracy SL, Abt E, et al. Evidence-based clinical practice guideline on the nonsurgical treatment of chronic periodontitis by means of scaling and root planing with or without adjuncts. J Am Dent Assoc. 2015;146:525-535. doi:10.1016/j.adaj.2015.01.026
- 84. Cipriani A, Higgins JPT, Geddes JR, Salanti G. Conceptual and technical challenges in network meta-analysis. Ann Intern Med. 2013;159:130-137. doi:10.7326/0003-4819-159-2-20130 7160-00008
- 85. Catalá-López F. Evaluation of comparative treatment effects using indirect comparisons. Rev Española Cardiol (English Ed). 2013;66:156-157. doi:10.1016/j.rec.2012.09.013
- 86. Salanti G. Indirect and mixed-treatment comparison, network, or multiple-treatments meta-analysis: many names, many benefits, many concerns for the next generation evidence synthesis tool. Res Synth Methods. 2012;3:80-97. doi:10.1002/jrsm.1037
- 87. Rouse B, Cipriani A, Shi Q, Coleman AL, Dickersin K, Li T. Network meta-analysis for clinical practice guidelines: a case study on first-line medical therapies for primary open-angle glaucoma. Ann Intern Med. 2016;164:674-682. doi:10.7326/M15-2367
- 88. Leucht S, Chaimani A, Cipriani AS, Davis JM, Furukawa TA, Salanti G. Network meta-analyses should be the highest level of evidence in treatment guidelines. Eur Arch Psychiatry Clin Neurosci. 2016;266:477-480. doi:10.1007/s00406-016-0715-4
- 89. Yaacob M, Worthington HV, Deacon SA, et al. Powered versus manual toothbrushing for oral health. Cochrane Database Syst Rev. 2014;2014: doi:10.1002/14651858.CD002281.pub3
- 90. Van der Weijden GA, Timmerman MF, Reijerse E, et al. The longterm effect of an oscillating/rotating electric toothbrush on gingivitis. An 8-month clinical study. J Clin Periodontol. 1994;21:139-145. doi:10.1111/j.1600-051x.1994.tb00292.x
- 91. van der Weijden GA, Danser MM, Nijboer A, Timmerman MF, van der Velden U. The plaque-removing efficacy of an oscillating/rotating toothbrush: a short-term study. J Clin Periodontol. 1993;20:273-278. doi:10.1111/j.1600-051X.1993.tb00357.x
- 92. American Dental Association. Acceptance Program Guidelines Toothbrushes. https://www.ada.org/en/science-research/adaseal-of-acceptance, Accessed June 1, 2021.
- 93. Chapple ILC, Bouchard P, Cagetti MG, et al. Interaction of lifestyle, behaviour or systemic diseases with dental caries and periodontal diseases: consensus report of group 2 of the joint EFP/ORCA workshop on the boundaries between caries and periodontal diseases. J Clin Periodontol. 2017;44:S39-S51. doi:10.1111/jcpe.12685
- 94. Jepsen S. Blanco J. Buchalla W. et al. Prevention and control of dental caries and periodontal diseases at individual and population

International Journal of level: consensus report of group 3 of joint EFP/ORCA workshop

on the boundaries between caries and periodontal diseases. J Clin Periodontol. 2017;44:S85-S93. doi:10.1111/jcpe.12687

- 95. Pitchika V, Pink C, Völzke H, Welk A, Kocher T, Holtfreter B. Long-term impact of powered toothbrush on oral health: 11-year cohort study. J Clin Periodontol. 2019:46:713-722. doi:10.1111/ icpe.13126
- 96. Van der Weiiden GA. Timmerman MR. Reijerse E. et al. The longterm effect of an oscillating/rotating electric toothbrush on gingivitis: an 8-month clinical study. J Clin Periodontol. 1994;21:139-145. doi:10.1111/i.1600-051X.1994.tb00292.x
- 97. Wainwright J, Sheiham A. An analysis of methods of toothbrushing recommended by dental associations, toothpaste and toothbrush companies and in dental texts. Br Dent J. 2014;217:E5. doi:10.1038/sj.bdj.2014.651
- 98. Porter ME. What is value in health care? N Engl J Med. 2010;363:2477-2481. doi:10.1056/NEJMp1011024
- 99. Listl S, Birch S. Reconsidering value for money in periodontal treatment. J Clin Periodontol. 2013;40:345-348. doi:10.1111/ jcpe.12085
- 100. Listl S. Value-based oral health care: moving forward with dental patient-reported outcomes. J Evid Based Dent Pract. 2019;19:255-259. doi:10.1016/j.jebdp.2019.101344
- 101. Papapanou PN, Sanz M, Buduneli N, et al. Periodontitis: consensus report of workgroup 2 of the 2017 World Workshop on the Classification of Periodontal and Peri-Implant Diseases and Conditions. J Periodontol. 2018;89:S173-S182. doi:10.1002/ JPER.17-0721
- 102. Tonetti MS, Jepsen S, Jin L, Otomo-Corgel J. Impact of the global burden of periodontal diseases on health, nutrition and wellbeing of mankind: a call for global action. J Clin Periodontol. 2017;44:456-462. doi:10.1111/jcpe.12732
- 103. Gannon F. The essential role of peer review. EMBO Rep. 2001;2:743. doi:10.1093/embo-reports/kve188
- 104. Penick C. Power toothbrushes: a critical review. Int J Dent Hyg. 2004;2:40-44. doi:10.1111/j.1601-5037.2004.00048.x

SUPPORTING INFORMATION

Additional supporting information may be found in the online version of the article at the publisher's website.

How to cite this article: Thomassen TMJA, Van der Weijden FGA, Slot DE. The efficacy of powered toothbrushes: A systematic review and network meta-analysis. Int J Dent Hygiene. 2022;20:3-17. doi:10.1111/idh.12563