# An Evaluation of Acupressure on the Sanyinjiao (SP6) and Hugo (LI4) Points on the Pain Severity and Length of Labor: A Systematic Review and Meta-analysis Study

#### **Abstract**

Background: In this study, the effects of SP6 and LI4 acupressure on the pain severity and length of labor are examined. Materials and Methods: This systematic review and meta-analysis study was performed on articles published in 2004-2015. The articles, published in the English and Farsi languages, related to the effects of acupressure on the SP6 and LI4 points on the length and pain severity of labor. Data were collected by searching medical databases, including PubMed, ISI, MagIran, Google Scholar, Iran Medex, SID, Irandoc, and EMBASE, for relevant material. Results: Women who received SP6 acupressure experienced less pain immediately after the intervention [-0.56, 95% confidence interval (CI): -0.77, -0.36] than women in the touch group and exhibited decrease in the length of labor (-0.99, 95% CI: -1.39, -0.39), the active phase (0.95, 95% CI: -1.30, -0.61), and the second stage of labor (-0.39, 95% CI: -0.74, -0.03). Women who received LI4 acupressure experienced less pain immediately after the intervention (-0.94, 95%, CI: -1.36, -0.53) than women in the touch group and exhibited shorter active phase (-0.91, 95%, CI: -1.18, -0.63) and second stage of labor (-0.55, 95%, CI: -0.95, -0.15) lengths. Conclusions: The use of SP6 and LI4 acupressure shows promise as a method for managing the length and pain severity of labor, but further study is required to establish its effectiveness along with other pharmacological and nonpharmacological methods.

**Keywords:** Hugo, Iran, labor, meta-analysis, Sanyinjiao

## Fatemeh Najafi<sup>1</sup>, Molouk Jaafarpour<sup>1</sup>, Kourosh Sayehmiri<sup>2</sup>, Javaher Khajavikhan<sup>3</sup>

Department of Nursing, Faculty of Nursing and Midwifery, Ilam University of Medical Sciences, Ilam, Iran, <sup>2</sup>Psychosocial Injuries Research Center, Ilam University of Medical Sciences, Ilam, Iran, <sup>3</sup>Imam Khomeini Hospital, Ilam University of Medical Sciences, Ilam, Iran

#### Introduction

Vaginal delivery is simultaneously one of the most special and most painful experiences in a woman's lifetime. Most women undergo elective anesthesia or cesarean delivery, which has the potential to lead to adverse effects on the mother and child.[1] The optimal care of the mother during delivery is the most important goal of the healthcare system; this includes relieving her pain, which may be accomplished using various pharmacological and nonpharmacological methods.[2] Nonpharmacological techniques, such as exercise, aromatherapy, acupressure,[2] are preferred due to their low cost, simple implementation, and noninvasive nature.

studies have focused Recent on using complementary and alternative medicine (CAM) as a strategy to reduce the length and pain severity of delivery. Acupressure is a subgroup of CAM[3] in which pressure is applied to specific points

This is an open access article distributed under the terms of the Creative Commons Attribution-NonCommercial-ShareAlike 3.0 License, which allows others to remix, tweak, and build upon the work non-commercially, as long as the author is credited and the new creations are licensed under the identical terms.

For reprints contact: reprints@medknow.com

on the body to relieve muscle tension, improve blood circulation, and restore the body's vital energy. It is believed that the stimulation of these points triggers uterine contractions, resulting in faster deliveries.[4,5] Various points are used in acupressure to induce and manage delivery, including the Sanyinjiao (SP6), Taichong (LV3), Ciliao (BL32), Weishu (BL21), Huantiao (GB30), Shangliao (BL31), and Hugo (LI4)[6,7] points. The SP6 point is located four fingers above the medial malleolus behind the posterior edge of the tibia at the junction of the spleen, liver, and kidney channels.[8] The LI4 point, considered an important part of the large intestine meridian, is located on the back of the hand beside the second metacarpal base between the first and second metacarpal bones.[9] Past studies have shown that applying pressure to the SP6 point can be used as anesthesia during pelvic, to promote painless childbirth, and in the treatment of urinary and reproductive

How to cite this article: Najafi F, Jaafarpour M, Sayehmiri K, Khajavikhan J. An evaluation of acupressure on the Sanyinjiao (SP6) and Hugo (LI4) points on the pain severity and length of labor: A systematic review and meta-analysis study. Iranian J Nursing Midwifery Res 2018;23:1-7.

Received: April, 2017. Accepted: May, 2017.

#### Address for correspondence:

Dr. Kourosh Sayehmiri, Associate Professor of Biostatistics, Psychosocial Injuries Research Center, Ilam University of Medical Sciences, Ilam. Iran.

E-mail: sayehmiri@razi.tums. ac.ir

#### Access this article online

Website: www.ijnmrjournal.net

DOI: 10.4103/ijnmr.IJNMR 184 15 **Quick Response Code:** 



disorders. Acupressure on the LI4 point can improve blood flow, reduce pain and spasms, and help to get the fetus out of the uterus. Numerous studies have examined the effects of the application of pressure to any of the aforementioned points (including SP6 and LI4) in isolation during labor. Additionally, many studies have explored how acupressure on the SP6 and LI4 points is used to induce labor and influence the duration and intensity of delivery. However, no meta-analysis has been conducted on this subject. In this study, the effects of SP6 and LI4 acupressure on the length of labor are examined. A comprehensive summary and analysis of these studies is important to achieve reductions to the pain and duration of delivery and to determine the best methods by which to accomplish this.

#### **Materials and Methods**

This is a systematic review and meta-analysis of the articles published about the effects of acupressure on the SP6 and LI4 points on the length and pain severity of labor in English and Farsi-language publications. This article was written according to PRISMA guidelines. [19] The McGill Pain Questionnaire (MPQ) and the Visual Analog Scale (VAS) were used.

The data for this study were collected by searching medical databases, including PubMed, ISI, MagIran, Google Scholar, Iran Medex, SID, Irandoc, and EMBASE, for all articles that included the keywords "Sanyninjiao," "Hugo," "delivery," "labor," "severity of pain," "SP6," "LI4," or "acupressure" in their abstracts. These were entered into an initial list. Two researchers simultaneously conducted a literature search and independently examined the quality of the articles. The final checklist was evaluated by researchers. The studies that were deemed irrelevant to the subject were excluded, as were those whose full text was unavailable. Ten relevant studies of the SP6 point and six studies of the LI4 point were selected for inclusion.

The following information about the studies included in the analysis was gathered and evaluated: the type of study conducted; the year of publication; the authors; the number of women in the acupressure, touch, and standard care groups; the total length of the birth; the length of the active phase of labor; the length of the first and second stages of labor in the acupressure, touch, and standard care groups; and the severity of pain before and immediately after the intervention, as well as 30, 60, 120, and 180 min later, in the acupressure, touch, and standard care groups. To meet the inclusion criteria for the meta-analysis, studies had to have evaluated the effects of acupressure on the total length of childbirth in addition to the lengths of the active phase of labor and of the first and second stages of labor in women with one or more children. Studies evaluating the severity of pain according to the VAS in dilatation 3-4 were also analyzed. In addition to evaluating the effects of SP6 and LI4 acupressure on the length and pain severity of labor separately, this study was also intended to investigate the effects of simultaneous acupressure; however, only two full-text studies in Farsi were available, and meta-analysis could not be performed on them due to lack of common data.<sup>[20,21]</sup>

Exclusion criteria included: the use of acupressure on the LI4 or SP6 points on only one hand or foot, respectively; the use of acupressure with electrical stimuli on the skin; the use of acupressure with ice massage on the LI4 and SP6 points; the lack of a touch or standard care group to function as a control group; and a lack of data presented as mean  $\pm$  standard deviation. The reported results of the information were entered into IBM SPSS Statistics 20.0 for analysis.

The studies were combined based on their sample sizes, means, and standard deviations. Because of the low number of studies used and because these studies had been published in prestigious journals, quality criteria were not included in the analysis. The average variance was calculated using the formula of two integrated variances. The mean difference was calculated using the formula  $\delta = \frac{\mu_t - \mu_c}{\sigma}$ , where  $\mu_t$  is the case mean,  $\mu_c$  is the control mean,  $\sigma^2$  is the pooled variance calculated using the equation  $\sigma^2 = (n_1 \sigma_2^1 + n^2 \sigma_2^2) / (n_1 + n_2 - 2)$ , where  $\sigma_2^1$ and  $\sigma_2^2$  are the variances of the case group and control group, respectively, and  $n_1$  and  $n_2$  represent the number of participants in each group. The heterogeneity of the studies was evaluated using Cochran's Q test and the I<sup>2</sup> index. Owing to significant heterogeneity in the studies, a model with random effects was used. In order to examine publication bias, a Begg plot and the regressions method were used. A p value of  $<5\%^{[22]}$  was considered a significant heterogeneity test. Sensitivity analyses were prespecified. Statistical analyses were performed using STATA 12.

#### **Results**

In this study, the effects of SP6 and LI4 acupressure on the lengths of labor, the active phase of labor, and the first and second stages of labor as well as the severity of labor pain were evaluated by a systematic review and meta-analysis. The effects of SP6 acupressure on the length and pain severity of labor were evaluated in 10 studies in the period 2004–2015. The same effects were analyzed for LI4 acupressure in six studies in 2010-2013. The general characteristics of the studies included in the meta-analysis are shown in Table 1. At the beginning of the research, 160 articles were selected and evaluated that remained after the removal of duplicates among which 35 articles were selected. Eight of these articles were excluded because they failed to comply with the standards of our meta-analysis. Seven of the remaining 27 articles lacked sufficient information and were disqualified. Finally, 16 articles were selected for inclusion in the meta-analysis [Figure 1].

Acupressure     Author     Year     Country     Total     Mean (SD) of     Mean (SD) of the severity of pain     Mean (SD) of the severity point     Mean (SD) of the severity point point point prair provided to the severity point prair provided to the severity point prair provided to the severity provided to the se				Table 1	l: General char	acteristics of the	studies included i	Table 1: General characteristics of the studies included in the meta-analysis	70	
Kordi     2010 Iran     102     —     3.10 (2.28)     4.14 (2.26)     4.03 (2.50)       Kordi     2010 Iran     102     —     —     3.10 (2.28)     4.14 (2.26)     4.03 (2.50)       Kashanian     2009 Iran     120     252.37 (108.50)     44.38 (155.88)     5.87 (1.77)     6.79 (1.22)     5.87 (1.77)       Heidari     2004 Korea     75     108.30 (52.10)     146.30 (60.70)     5.80 (1.80)     6.40 (1.80)     4.30 (2.40)       Hamid     2013 Iran     100     183.60 (61.20)     216.60 (0.67)     6.28 (1.18)     6.24 (1.70)     4.95 (1.65)       Salehian     2011 Iran     60     174 (74)     225 (20)     3.03 (1.60)     3.50 (1.50)     2.20 (1.41)       Kalehian     2010 Iran     131     —     —     6.48 (2.23)     6.23 (2.24)     —       Babiri     2010 Iran     10     185 (44)     225 (20)     3.50 (1.40)     3.50 (1.50)     2.00 (0.95)       Babiri     2010 Iran     60     185 (44)     225 (20)     3.20 (1.40)     3.50 (1.20)     2.00 (0.95) <tr< th=""><th>Acupressure Point</th><th>Author</th><th>Year Countr</th><th>y Total number</th><th>Mean (SD) of length of active phase in case</th><th>Mean (SD) of length of active phase in Touch</th><th>Mean (SD) of the severity of pain before intervention</th><th>Mean (SD) of the severity of pain before intervention</th><th>Mean (SD) of the severity of pain immediately after</th><th>Mean (SD) of the severity of pain immediately after intervention in Touch</th></tr<>	Acupressure Point	Author	Year Countr	y Total number	Mean (SD) of length of active phase in case	Mean (SD) of length of active phase in Touch	Mean (SD) of the severity of pain before intervention	Mean (SD) of the severity of pain before intervention	Mean (SD) of the severity of pain immediately after	Mean (SD) of the severity of pain immediately after intervention in Touch
Kordi     2010 Iran     102     —     —     3.10 (2.28)     4.14 (2.26)     4.03 (2.50)       t     Kashanian     2009 Iran     120     252.37 (108.50)     44.38 (155.88)     5.87 (1.77)     6.79 (1.52)     5.87 (1.77)       Heidari     2008 Iran     128     —     —     3.10 (2.20)     3.40 (2.10)     4.30 (2.40)       Lee     2004 Korea     75     108.30 (52.10)     146.30 (60.70)     5.80 (1.80)     6.30 (2.30)     6.40 (1.80)       Hamid     2013 Egypt     100     183.60 (61.20)     216.60 (0.67)     6.28 (1.18)     6.24 (1.70)     4.95 (1.65)       Akbarzadeh     2013 Iran     100     183.60 (61.20)     216.60 (0.67)     3.50 (1.50)     3.50 (1.41)     3.50 (1.41)       Samadi     2010 Iran     131     —     —     6.28 (1.18)     6.24 (1.70)     4.95 (1.41)       Babiri     2013 Iran     149     —     —     6.48 (2.23)     6.23 (2.4)     —       Dabiri     2013 Iran     60     21.66 (54.86)     26.56 (68.30)     7.40 (1.10)     7.20 (1.40)					group	group	in case group	in Touch group	intervention in	group
Kashanian     2009     Iran     120     252.37 (108.50)     44.38 (155.88)     5.87 (1.77)     6.79 (1.52)     5.87 (1.77)       Heidari     2008     Iran     128     —     —     —     3.10 (2.20)     3.40 (2.10)     4.30 (2.40)       Hemid     2004     Korea     75     108.30 (52.10)     146.30 (60.70)     5.80 (1.80)     6.40 (1.80)     6.40 (1.80)       Akbarzadeh     2013     Egypt     100     183.60 (61.20)     216.60 (0.67)     6.28 (1.18)     6.24 (1.70)     4.95 (1.65)       Salehian     2013     Iran     60     174 (74)     225 (20)     3.50 (1.50)     3.50 (1.41)       Heidari     2010     Iran     131     —     —     6.48 (2.23)     6.23 (1.41)       Heidari     2010     Iran     149     —     —     6.48 (2.23)     6.23 (2.44)       Salehian     2011     Iran     60     185 (44)     225 (20)     3.20 (1.40)     3.50 (1.50)       Salehian     2011     Iran     60     21.66 (54.86)     265.63 (68.30) <th>SP6</th> <th>Kordi</th> <th></th> <th>102</th> <th></th> <th></th> <th>3.10 (2.28)</th> <th>4.14 (2.26)</th> <th>4.03 (2.50)</th> <th>4.45 (2.36)</th>	SP6	Kordi		102			3.10 (2.28)	4.14 (2.26)	4.03 (2.50)	4.45 (2.36)
Heidari     2008     Iran     128     —     3.10 (2.20)     3.40 (2.10)     4.30 (2.40)       Lee     2004     Korea     75     108.30 (52.10)     146.30 (60.70)     5.80 (1.80)     6.30 (2.30)     6.40 (1.80)       Hamid     2013     Egypt     100     —     —     4.64 (0.96)     4.48 (0.97)     —       Akbarzadeh     2013     Iran     100     183.60 (61.20)     216.60 (0.67)     6.28 (1.18)     6.24 (1.70)     4.95 (1.65)       Salehian     2011     Iran     60     174 (74)     225 (20)     3.03 (1.60)     3.50 (1.50)     2.20 (1.41)       Mafetoni     2010     Iran     131     —     —     3.50 (0.9)     3.50 (1.10)     3.20 (1.41)       Samadi     2010     Iran     149     —     —     —     —     —     —       Dabiri     2011     Iran     60     185 (44)     225 (20)     3.20 (1.40)     3.50 (1.50)     3.60 (0.9)       Salehian     2010     Iran     60     21.66 (54.86)     <	Point	Kashanian		120	252.37 (108.50)		5.87 (1.77)	6.79(1.52)	5.87 (1.77)	6.79 (1.52)
Lee     2004     Korea     75     108.30 (52.10)     146.30 (60.70)     5.80 (1.80)     6.30 (2.30)     6.40 (1.80)       Hamid     2013     Egypt     100     183.60 (61.20)     216.60 (0.67)     6.28 (1.18)     6.24 (1.70)     4.95 (1.65)       Salehian     2011     Iran     60     174 (74)     225 (20)     3.03 (1.60)     3.50 (1.50)     2.20 (1.41)       Mafetoni     2015     Brazil     156     —     —     3.50 (0.9)     3.50 (1.10)     3.20 (0.6)       Heidari     2008     Iran     128     — <td></td> <td>Heidari</td> <td></td> <td>128</td> <td>.  </td> <td>.  </td> <td>3.10 (2.20)</td> <td>3.40 (2.10)</td> <td>4.30 (2.40)</td> <td>4.10 (2.50)</td>		Heidari		128	.	.	3.10 (2.20)	3.40 (2.10)	4.30 (2.40)	4.10 (2.50)
Hamid     2013     Egypt     100     —     —     4.64 (0.96)     4.48 (0.97)     —       Akbarzadeh     2013     Iran     100     183.60 (61.20)     216.60 (0.67)     6.28 (1.18)     6.24 (1.70)     4.95 (1.65)       Salehian     2011     Iran     60     174 (74)     225 (20)     3.03 (1.60)     3.50 (1.10)     2.20 (1.41)       Mafetoni     2015     Brazil     156     —     —     —     —     —       Samadi     2010     Iran     131     —     —     —     —     —     —     —       Heidari     2008     Iran     149     —		Lee		75	108.30 (52.10)	146.30 (60.70)	5.80 (1.80)	6.30 (2.30)	6.40(1.80)	7.60 (1.90)
Akbarzadeh 2013 Iran   100   183.60 (61.20)   216.60 (0.67)   6.28 (1.18)   6.24 (1.70)   4.95 (1.65)     Salehian   2011 Iran   60   174 (74)   225 (20)   3.03 (1.60)   3.50 (1.50)   2.20 (1.41)     Mafetoni   2015 Brazil   156   —   —   —   —   —     Samadi   2010 Iran   131   —   —   —   —   —     Heidari   2008 Iran   128   —   —   —   —   —     Dabiri   2011 Iran   60   185 (44)   225 (20)   3.20 (1.40)   3.50 (1.50)   2.60 (0.95)     Salehian   2010 Iran   60   21.66 (54.86)   265.63 (68.30)   7.40 (1.10)   7.20 (1.40)   5.30 (1.20)     Hamidzadeh   2012 Iran   100   144 (48)   186 (60)   —   —   —     Kordi   2011 Iran   83   -   -   2.14 (1.33)   2.38 (1.53)   2.86 (1.38)		Hamid		100			4.64 (0.96)	4.48 (0.97)		
Salehian   2011 Iran   60   174 (74)   225 (20)   3.03 (1.60)   3.50 (1.50)   2.20 (1.41)     Mafetoni   2015 Brazil   156   —   —   —   —   —     Samadi   2010 Iran   131   —   —   —   —   —     Heidari   2008 Iran   128   —   —   —   —   —     Dabiri   2013 Iran   149   —   —   —   —   —     Salehian   2011 Iran   60   21.66 (54.86)   265.63 (68.30)   7.40 (1.10)   7.20 (1.40)   5.30 (1.20)     Hamidzadeh   2012 Iran   100   144 (48)   186 (60)   —   —     Kordi   2011 Iran   83   —   —   —   —     Lamidzadeh   2011 Iran   83   —   —   —   —     Lamidzadeh   2011 Iran   83   —   —   2.14 (1.33)   2.38 (1.53)   2.86 (1.38)		Akbarzadeh		100	183.60 (61.20)	216.60 (0.67)	6.28 (1.18)	6.24(1.70)	4.95 (1.65)	6.18 (1.91)
Mafetoni     2015     Brazil     156     —		Salehian		09	174 (74)	225 (20)	3.03 (1.60)	3.50 (1.50)	2.20 (1.41)	4
Samadi   2010 Iran   131   —		Mafetoni		156				I		
Heidari   2008 Iran   128   —		Samadi		131	l	1	3.50(0.9)	3.50 (1.10)	3.20 (0.6)	3.50 (1.05)
Dabiri   2013   Iran   149   —   —   6.48 (2.23)   6.23 (2.24)   —     Salehian   2011   Iran   60   21.66 (54.86)   265.63 (68.30)   7.40 (1.10)   7.20 (1.40)   5.30 (1.20)     Hamidzadeh   2012   Iran   100   —   6.36 (1.29)   6.02 (1.30)   5.38 (0.81)     Hamidzadeh   2010   Iran   83   -   2.14 (1.33)   2.38 (1.53)   2.86 (1.38)		Heidari	, ,	128	l	1	I	I	1	
Salehian   2011 Iran   60   185 (44)   225 (20)   3.20 (1.40)   3.50 (1.50)   2.60 (0.95)     Salehian   2010 Iran   60   21.66 (34.86)   265.63 (68.30)   7.40 (1.10)   7.20 (1.40)   5.30 (1.20)     Hamidzadeh   2012 Iran   100   100   144 (48)   186 (60)   1.86 (60)   1.33 (1.33)   2.38 (1.33)   2.86 (1.38)	L14	Dabiri		149			6.48 (2.23)	6.23 (2.24)		
Salehian   2010 Iran   60   21.66 (54.86)   265.63 (68.30)   7.40 (1.10)   7.20 (1.40)   5.30 (1.20)     Hamidzadeh   2012 Iran   100   —   6.36 (1.29)   6.02 (1.30)   5.38 (0.81)     Hamidzadeh   2010 Iran   100   144 (48)   186 (60)   —   —     Kordi   2011 Iran   83   -   2.14 (1.33)   2.38 (1.53)   2.86 (1.38)	Point	Salehian		09	185 (44)	225 (20)	3.20 (1.40)	3.50 (1.50)	2.60 (0.95)	4 (1.25)
12adeh 2012   Iran   100		Salehian	,	09	21.66 (54.86)	265.63 (68.30)	7.40 (1.10)	7.20 (1.40)	5.30 (1.20)	6.80 (1.70)
12adeh 2010 Iran   100   144 (48)   186 (60)		Hamidzadeh		100	l		6.36 (1.29)	6.02(1.30)	5.38 (0.81)	6.68 (1.35)
2011 Iran 83 - 2.14 (1.33) 2.38 (1.53) 2.86 (1.38)		Hamidzadeh		100	144 (48)	186 (60)				
		Kordi		83	1	1	2.14 (1.33)	2.38 (1.53)	2.86 (1.38)	3.35 (1.87)

The differences in the mean scores of the various factors related to delivery in pressure points SP6 and LI4 in the touch and control groups are presented in Table 2.

In total, the studies relating to SP6 examined 1,100 subjects, and the studies on LI4 looked at 552 subjects. In ten of the studies on SP6, a second "usual care" control group was used in addition to the touch group; two studies on LI4 used a second control group.

Three of the 10 studies on SP6 compared the lengths of labor for subjects receiving acupressure to those receiving usual care and those in the touch group. They found decreased labor lengths in the acupressure group compared to the usual care and touch groups: -0.72 (95% CI, -1.11, -0.32) and -0.99 (95% CI, -1.60, -0.39), respectively. The length of the active phase of labor was investigated in four of the studies on SP6. They found the acupressure group to experience decreased lengths of active labor relative to the control groups: -0.95 (95% CI, -1.30, -0.61). Two studies observed a decreased length in the first stage of labor in the acupressure group, and five studies found a similar reduction to the length of the second stage of labor: -1.02 (95% CI, -2.36, 0.22) and -0.39 (95% CI, -0.74, -0.03), respectively. The severity of pain in 6 of the 10 studies on SP6 was measured using the VAS. They found no significant difference between the pain experienced by the acupressure and control groups before delivery: -0.15 (95% CI, -0.38, 0.08). Four of the 10 studies documented a pain reduction in the acupressure group relative to the control groups immediately after the

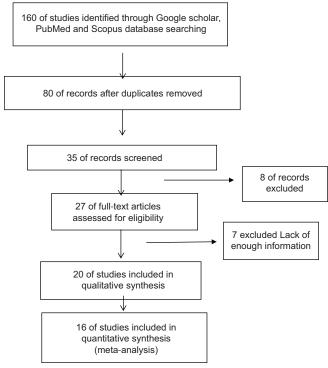


Figure 1: Study flowchart

Table 2: Characteristics studies evaluating the effects of acupressure on points SP6 or LI4 on factors related to labor and delivery

	Factors related to labor and delivery	Mean differences	95% CI	Study number
SP6	Total length of delivery in	-0.99	-1.60, -0.39	3
Point	case-touch group			
	Total length of delivery in case-control group	-0.72	-1.11, -0.32	1
	The length of the active phase of labor	-0.95	-1.30, -0.61	4
	The length of the first stage of labor	-1.02	-2.36, 0.22	2
	The length of the second stage of labor	-0.39	-0.74, -0.03	5
	The severity of pain before intervention	-0.15	-0.38, 0.08	6
	The severity of pain immediately after intervention	-0.56	-0.77, -0.36	4
	The severity of pain 30 min after intervention	-0.45	-1.15, 0.25	3
	Length of the active phase of labor	-0.91	-1.18, -0.63	3
	The length of the second stage of labor	-0.55	-0.95, -0.15	4
	The severity of pain before intervention in case-touch group	0.07	-0.14, 0.27	5
LI4 Point	The severity of pain before intervention in case-control group	-0.19	-0.57, 0.19	2
	The severity of pain immediately after intervention	-0.94	-1.36, -0.53	4
	The severity of pain 30 min after intervention in case-touch group	-0.39	-0.93, 0.15	2
	The severity of pain 30 min after intervention in case-control group	-0.89	-2.02, 0.24	2
	The severity of pain 60 min after intervention in case-touch group	-0.51	-1.08, 0.07	3
	The severity of pain 60 min after intervention in case-control group	-0.69	-1.60, 0.23	2
	the severity of pain 120 min after intervention	-0.75	-3.44, 1.90	2

CI: Confidence interval

intervention: -0.56 (95% CI, -0.77, -0.36). However, three studies observed no significant difference in pain levels between the acupressure and touch groups 30 min after the intervention: -0.45 (95% CI, -1.15, 0.25). Three studies examined the length of labor in the touch group, observing that the length of labor in women who received SP6 acupressure was shorter than in those who were only touched on this point [Diagram 1].

The length of the active phase of labor was evaluated in three of the studies on the LI4 point, and a decreased length in the group that received acupressure relative to the touch group was observed: -0.91 (95% CI, -1.18, -0.63). Four of the six studies compared the length of the second stage of labor between the acupressure and touch groups, documenting a reduced length in the acupressure group: -0.55 (95% CI, -0.95, -0.15). No significant difference in the severity of pain before the intervention was observed between either the touch or control groups and the acupressure group: 0.07 (95% CI, -0.14, 0.27) and -0.19 (95% CI, -0.57, 0.19), respectively. However, the severity of pain immediately after the procedure was lower in the participants who received LI4 acupressure than in the touch group in four of the studies: -0.94 (95% CI, -1.36, -0.53). Pain severity 30 min after the intervention was investigated in two of the studies. There was no difference between either the touch or control groups and the acupressure group: -0.39 (95% CI, -0.93, 0.15) and -0.89 (95% CI, -2.02, 0.24). Three studies documented pain severity 60 min after the intervention. No significant difference between

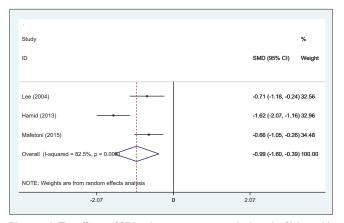


Diagram 1: The effects of SP6 point acupressure on the length of labor with 95% confidence interval: the midpoint of each segment is an estimate of the effect of pressure on SP6 point in the pressure group compared with the touch group as the first control group, according to random effects model. Diamond sign show overall estimate for total studies

either the touch or control groups and the acupressure group were detected: -0.51 (95% CI, -1.08, 0.07) and -0.69 (95% CI, -1.60, 0.23). Pain severity 120 min after the intervention was investigated in two of the six studies, and no significant difference was noted between the acupressure and touch groups: -0.75 (95% CI, -3.44, 1.90). Three studies measured the length of the active phase of labor between the acupressure and touch groups, implying that the length of the active phase in the LI4 acupressure group was compared to touch at this point [Diagram 2].

No publication bias in the meta-analysis was detected using a Begg plot [Diagram 3].

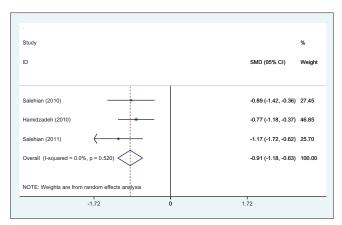


Diagram 2: The effects of LI4 point acupressure on the length of labor with 95% confidence interval: the midpoint of each segment is an estimate of the effect of pressure on LI4 point in the pressure group compared with the touch group as the first control group, according to random effects model. Diamond sign show overall estimate for total studies

#### **Discussion**

In this meta-analysis, the effects of SP6 and LI4 acupressure on the length and pain severity of labor were investigated. Ten studies were used to analyze the effects of SP6 acupressure on pain severity before and after the intervention as well as the lengths of labor, the active phase of labor, and the first and second stages of labor. Six studies examined the effects of LI4 acupressure on these factors.

In the studies that investigated the effects of SP6 acupressure, the total length of labor was shorter for women in the acupressure group than for those in the touch group. These results are in line with Lee,<sup>[23]</sup> *et al.* who demonstrated a significant reduction in the length of labor in women who received SP6 acupressure. These results are also consistent with Mafetoni and Shimo *et al*<sup>[24]</sup> Acupressure may reduce the length of labor by increasing the intensity of uterine contractions without affecting the length of uterine contractions or of the intervals between them.<sup>[11]</sup>

The length of the active phase was reduced in women who received SP6 acupressure compared to women in the touch group. This confirms the findings of Kashanian *et al.* that the mean length of the active phase in the acupressure group was significantly decreased compared to controls.<sup>[17]</sup>

Our study found that the length of the first stage of labor was unaffected by SP6 acupressure. This disagrees with the observations of Heidari *et al.*<sup>[13]</sup> that SP6 acupressure caused a significant reduction to the length of the first stage of labor. These results were also inconsistent with Zeisler *et al.*,<sup>[25]</sup> who found that use of CAM caused a reduction in the length of the first stage of labor.

However, our study found that the length of the second stage of labor was shorter in the acupressure group than

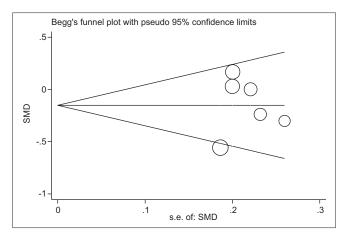


Diagram 3: Begg's funnel plot for publication bias

in the control group. This is inconsistent with Salehian's observations but agrees with Lee<sup>[10]</sup> and Heidari *et al.*<sup>[13]</sup> The main benefit of SP6 acupressure is on the cervix: It reduces the length of labor by helping cervical dilatation.<sup>[4]</sup>

Our meta-analysis found that the severity of pain before the intervention did not differ between the SP6 acupressure and touch groups and that the baseline pain was almost the same; however, the severity of pain after the intervention was lower in the acupressure group than in the touch group. This agrees with Salehian *et al.*,<sup>[15]</sup> who found that SP6 acupressure can reduce labor pain. These results were also consistent with Lee<sup>[23]</sup> and Kashanian and co-worker<sup>[17]</sup>; however, they were inconsistent with Heidari *et al.*,<sup>[13]</sup> who observed no effect on labor pain.

Pain severity was measured 30 min after the intervention in the SP6 acupressure and touch groups. No significant difference was detected.

Owing to limited data, the total length of labor and the length of the first stage of labor were not analyzed in our meta-analysis for the studies on the LI4 point. However, we did find that the length of the active phase of labor was shorter in the LI4 acupressure group than in the touch group. While this confirms Hamidzadeh *et al.*<sup>[16]</sup> and Salehian *et al.*<sup>[15]</sup> it is inconsistent with Chao *et al.*<sup>[26]</sup> who found that the length of the active phase of labor was similar in women who received CAM and those in the control group.

The length of the second stage of labor was shorter in the LI4 acupressure group than in the touch group. This is consistent with Salehian *et al.*<sup>[15]</sup>

The severity of pain before the intervention was similar in the acupressure and touch groups, but pain severity was lower in the acupressure group after the intervention. This agrees with results by Dabiri and Shahi  $et\ al.^{[15]}$  This effect may be due to the stimulation of energy channels and the creation of a balance between forces and energy flows. It may also reduce pain by

preventing the transmission of pain stimuli and increasing the production of endorphins.<sup>[10]</sup>

Our study found no difference between the pain severity experienced by women in the LI4 acupressure and touch groups at 30, 60, or 120 min after the intervention. This is inconsistent with Kordi *et al.*,<sup>[28]</sup> who observed a reduction to the pain severity experienced by women in the acupressure group 30 min after the intervention. Enjezab *et al.*,<sup>[29]</sup> and Waters *et al.*,<sup>[30]</sup> demonstrated that ice massages on the LI4 point 30 min after the intervention decreased pain in the acupressure group.

Our meta-analysis study has limitations. The number of studies that we examined was small, and all of the factors that we investigated were not present in every study. However, there was no bias in the studies included in this meta-analysis.

#### **Conclusion**

The use of SP6 and LI4 acupressure is an effective method to manage the length of labor and the active phase of labor. As the acupressure only affects the severity of pain directly after the intervention, the effect of using this method along with other pharmacological and nonpharmacological interventions should be further investigated. This systematic review found the data to be limited on the ideal acupressure intervention and corresponding controls, the best timing of outcome measurements, and additional staff and essential teaching. We have no complete data on the charges associated with providing acupressure during labor, and adverse reactions were often not monitored. Future studies should be planned to address these problems.

#### Acknowledgement

We thank vice chancellor for research in Ilam university of medical sciences from financial support.

### Financial support and sponsorship

There are no benefits in any form that have been or will be received from a commercial party related directly or indirectly to the subject of this article.

#### **Conflicts of interest**

There are no conflicts of interest.

#### References

- Lowe NK. The nature of labor pain. Am J Obstet Gynecol 2002;186:16-24.
- Fraser M, Cooper MA. Myles text book for midwives. Midwifery 2003:33
- Tournaire M, Theau-Yonneau A. Complementary and alternative approaches to pain relief during labor. Evid Based Complement Alternat Med 2007;4:409-17.
- Rabl M, Ahner R, Bitschnau M, Zeisler H, Husslein P. Acupuncture for cervical ripening and induction of labor at term - A randomized controlled trial. Wien Klin Wochenschr 2001;113:942-6.

- Simkin P, Bolding A. Update on nonpharmacologic approaches to relieve labor pain and prevent suffering. J Midwifery Womens Health 2004:49:489-04.
- Cook A, Wilcox G. Pressuring Pain. Alternative therapies for labor pain management. AWHONN Lifelines 1997;1:36-41.
- Langshaw W. Acupuncture and its use in the management of low back and pelvic girdle pain in pregnancy. Journal of the Association of Chartered Physiotherapists in Womens Health 2011;108:24-34.
- Beal MW. Acupuncture and acupressure. Applications to women's reproductive health care. J Nurse Midwifery 1999;44:217-30.
- Waters B, Raisler J. Ice massage for the reduction of labor pain. J Midwifery Women Health 2003;48:317-21.
- Lee MK, Chang SB, Kang DH. Effects of SP6 acupressure on labor pain and length of delivery time in women during labor. J Altern Complement Med 2004;10:959-65.
- Park Y, Cho J, Kwon J, Ahn E, Lim J, Chang S. The effect of San-yin-jiao (SP6(acupressure on labor progression. Am J Obstet Gynecol 2003;189:209.
- Shahali S, Kashanian M. Effect of acupressure at the Sanyinjiao point (SP6) on the process of active phase of labor in nulliparous women. J Matern Fetal Neonatal Med 2009:1-4.
- Heidari P, Mojdeh f, Mazloom SR, Tanbakoi K, Judaki K. Effect of acupressure on labor pain intensity. Hakim Research Journal 2008;11:39-46.
- Kim Y, Chang S, Lee M, Maeng W. Effects on labor pain and length of delivery time for primipara women treated by San-Yin-Jian (SP6) acupressure and Hob-Gog (LI4) acupressure. Korean J Women Health Nurs 2002;8:244-56.
- 15. Salehian T, Dehcheshmaei FS, Pirak A, Kazemian A, Atarodi Z, Righi S. Comparison of the effect of Hoku Point (LI4) acupressure with that of San-Yin-Jiao (SP6) acupressure on labor pain and the length of delivery time in primiparous women. Sci J Kurdistan Univ Med Sci 2011;16:64-72.
- Hamidzadeh A, Shahpourian F, Orak RJ, Montazeri AS, Khosravi A. Effects of LI4 acupressure on labor pain in the first stage of labor. J Midwifery Womens Health 2012;57:133-8.
- Shahali S, Kashanian M. Effects of acupressure at the Sanyinjiao point (SP6) on the process of active phase of labor in nulliparous women. J Matern Fetal Neonatal Med 2009:1-4.
- Chang S, Park Y, Cho J, Lee M, Lee B, Lee S. Differences of cesarean section rates according to San-Yin-Jia (SP6) acupressure for women in labor. Taehan Kanho Hakhoe Chi 2004;34:324-32.
- Liberati A, Altman DG, Tetzlaff J, Mulrow C, Gotzsche PC, Ioannidis JP, et al. The PRISMA statement for reporting systematic reviews and meta-analyses of studies that evaluate healthcare interventions: Explanation and elaboration. BMJ 2009;339:b2700.
- Kazemzadeh R, Sehhatie-Shafaie F, Amani F, Heshmat R. Effect of acupressure at the SP6 and LI4 points on the intensity of labor pain and delivery length. J Ardabil Univ Med Sci 2014;14:158-67.
- 21. Sehhatie-Shafaie F. The effect of acupressure on Sanyinjiao and Hugo points on labor pain in nulliparous women: A randomized clinical trial. J Caring Sci 2013;2:123-9.
- Belbasis L, Bellou V, Evangelou E, Ioannidis JP, Tzoulaki I. Environmental risk factors and multiple sclerosis: An umbrella review of systematic reviews and meta-analyses. Lancet Neurol 2015;14:263-73.
- Lee MK. Effects of San-Yin-Jiao(SP6) acupressure on labor pain, delivery time in women during labor. Taehan Kanho Hakhoe Chi 2003;33:753-61.

- Mafetoni RR, Shimo AK. Effects of acupressure on progress of labor and cesarean section rate: Randomized clinical trial. Rev Saude Publica 2015;49:9.
- Zeisler H, Tempfer C, Mayerhofer K, Barrada M, Husslein P. Influence of acupuncture on duration of labor. Gynecol Obstet Invest 1998;46:22-5.
- Chao AS, Chao A, Wang TH, Chang YC, Peng HH, Chang SD, et al. Pain relief by applying transcutaneous electrical nerve stimulation (TENS) on acupuncture points during the first stage of labor: A randomized double-blind placebo-controlled trial. Pain 2007;127:214-20.
- Dabiri F, Shahi A. The effect of LI4 acupressure on labor pain intensity and duration of labor: A randomized controlled trial. Oman Med J 2014;29:425-9.
- 28. Kordi M, Firoozi M, Esmaili H. Effect of LI4 acupressure on labor pain in the first stage of labor in nulliparous women. Haya 2011;16:95-101.
- Enjezab B, Khoushbin A, Bokaei M, Naghshin N. Effect of ice massage on Hoku point for reduction of labor pain. J Shaheed Sadoughi Univ Med Sci 2008;15:69-74.
- Waters BL, Raisler J. Ice massage for the reduction of labor pain. J Midwifery Womens Health 2003;48:317-21.