



Hydrodynamics Regulate Longitudinal Plankton Community Structure in an Alpine Cascade Reservoir System

Yang Liu^{1,2}, Chengyan Li¹, Shenglong Jian^{3,4*}, Shiyu Miao¹, Kemao Li^{3,4}, Hongtao Guan^{3,4}, Yaqi Mao¹, Zhongyi Wang¹ and Changzhong Li^{1,2*}

OPEN ACCESS

Edited by:

Lean Zhou, Changsha University of Science and Technology, China

Reviewed by:

Bin Liang, Harbin Institute of Technology, Shenzhen, China Yin Ye, Northwestern Polytechnical University, China Yang Lei, Southern University of Science and Technology, China

*Correspondence:

Shenglong Jian jianshenglong@163.com Changzhong Li lichangzhong@qhu.edu.cn

Specialty section:

This article was submitted to Microbiotechnology, a section of the journal Frontiers in Microbiology

Received: 30 July 2021 Accepted: 20 September 2021 Published: 27 October 2021

Citation:

Liu Y, Li C, Jian S, Miao S, Li K, Guan H, Mao Y, Wang Z and Li C (2021) Hydrodynamics Regulate Longitudinal Plankton Community Structure in an Alpine Cascade Reservoir System. Front. Microbiol. 12:749888. doi: 10.3389/fmicb.2021.749888 ¹ College of Eco-Environmental Engineering, Qinghai University, Xining, China, ² State Key Laboratory of Plateau Ecology and Agriculture, Qinghai University, Xining, China, ³ Qinghai Provincial Fishery Environmental Monitoring Center, Xining, China, ⁴ The Key Laboratory of Plateau Aquatic Organism and Ecological Environment in Qinghai, Qinghai Provincial Fishery Environmental Monitoring Center, Xining, China

Previous studies report significant changes on biotic communities caused by cascade reservoir construction. However, factors regulating the spatial-temporal plankton patterns in alpine cascade reservoir systems have not been fully explored. The current study explored effects of environmental factors on the longitudinal plankton patterns, through a 5-year-long study on the environmental factors and communities of phytoplankton and zooplankton in an alpine cascade reservoir system located upstream of Yellow River region. The findings showed that phytoplankton and zooplankton species numbers in the studied cascade reservoir system were mainly regulated by the hydrological regime, whereas nutrient conditions did not significantly affect the number of species. Abundance and biovolume of phytoplankton in cascade reservoirs were modulated by the hydrological regime and nutrient conditions. The drainage rate, N:P ratio, and sediment content in cascade reservoirs were negatively correlated with abundance and biovolume of phytoplankton. Abundance and biovolume of zooplankton were not significantly correlated with the hydrological regime but showed a strong positive correlation with nutrient conditions in cascade reservoirs. Shannon-Wiener index (H') and the Pielou index (J) of phytoplankton were mainly regulated by the hydrological regime factors, such as drainage rate and sediment content in cascade reservoirs. However, temperature and nutrient conditions were the main factors that regulated the Shannon-Wiener index (H') and the Pielou index (J) of zooplankton. Species number, abundance, and biovolume of phytoplankton showed a significant positive correlation with those of zooplankton. Hydrodynamics and nutrient conditions contributed differently in regulating community structure of phytoplankton or zooplankton. These findings provide an understanding of factors that modulate longitudinal plankton community patterns in cascade reservoir systems.

Keywords: phytoplankton, zooplankton, cascade reservoirs, community pattern, damming, Qinghai-Tibetan plateau

INTRODUCTION

Several dams are built on rivers worldwide to increase the use of water resources and meet surging domestic power demand (Graf, 1999; Finer and Jenkins, 2012; Grumbine and Pandit, 2013). Dams cause longitudinal river discontinuity and convert some original river ecosystems into reservoir or lake ecosystems with low water flow, high water transparency, and raised temperature (Magilligan and Nislow, 2005; Okuku et al., 2016; Van Cappellen and Maavara, 2016). Serial constructions of dams lead to a cascade reservoir system along the river. Several studies have explored the effects of cascade reservoirs on river ecosystems (Fan et al., 2015; Algarte et al., 2016; Wang Y. et al., 2016; Kang et al., 2017; Baumgartner et al., 2020). Studies report that cascade reservoirs cause significant changes in phytoplankton (Padisák et al., 2000; Silva et al., 2005; Wang et al., 2018), zooplankton (Hart, 2004; Perbiche-Neves and Nogueira, 2010; Okuku et al., 2016), benthic animals (Callisto et al., 2005), fish (Draštík et al., 2008), water physiochemical characteristics (Jorcin and Nogueira, 2005; Karnaukhova, 2007), and hydrological regimes (Matsuno et al., 2003) in river ecosystems. The effect of the construction of cascade reservoirs on rivers is significant for rivers in high-altitude areas whose ecological environment is more fragile. However, studies on the effects of construction of cascade reservoirs on alpine river ecosystems are limited.

Plankton, including phytoplankton and zooplankton, plays an important role in material circulation and energy flow in river or aquatic ecosystems (Cury et al., 2000; Richardson and Schoeman, 2004; Frederiksen et al., 2006). Phytoplankton is the main primary producer, whereas zooplankton is a group connecting the food webs of river ecosystems and are the most sensitive species to changes (Padisák et al., 2000; Silva et al., 2005; Perbiche-Neves and Nogueira, 2010; Wang et al., 2018). Therefore, community characteristics and dynamics of plankton are often used to explore the structure and functioning of river ecosystems, help in identifying regulating factors of plankton dynamics, and in evaluating effects of human activities on natural river ecosystems (Paerl et al., 2010; Okuku et al., 2016).

Previous studies on phytoplankton or zooplankton in individual reservoir reported that hydrology, nutrient availability, and biota interactions were the main controlling factors of plankton composition and biomass in reservoirs (Rangel et al., 2012; Beaver et al., 2013; Chang et al., 2014; Silva et al., 2014; Amaral et al., 2020). However, the detailed relationship between plankton community and these environmental factors was reservoir specific and more complex since conflicting results were reported (Beaver et al., 2013; Silva et al., 2014). Previous studies on the plankton pattern formation mechanism in reservoirs that omitted either phytoplankton or zooplankton may be inaccurate owing to the predation relationship between phytoplankton and zooplankton (Chang et al., 2014). Lack of a detailed investigation on environmental variables, phytoplankton, zooplankton, and fish characteristics may partly account for the contradicting findings from previous studies (Chang et al., 2014). Although studies on phytoplankton or zooplankton community in individual reservoirs are abundant, studies on longitudinal plankton community pattern and corresponding structuring factors after cascade reservoir construction are few (Okuku et al., 2016). Most studies only explored the effects on either phytoplankton or zooplankton (Padisák et al., 2000; Hart, 2004; Silva et al., 2005; Perbiche-Neves and Nogueira, 2010; Wang et al., 2018), and studies that explored both phytoplankton and zooplankton in a continuous cascade reservoir system are limited (Silva et al., 2005; Okuku et al., 2016; Wang et al., 2018). Environmental variables, phytoplankton community characteristics, zooplankton community characteristics, and fish community characteristics should be explored together to avoid potentially conflicting conclusions among studies. However, systematic and longtime span study of both phytoplankton community and zooplankton community in cascade reservoir system have not been conducted. Longitudinal plankton community pattern and corresponding regulating factors in cascade reservoir systems are not fully understood.

In the current study, the longitudinal distribution pattern of plankton and the corresponding regulation factors were explored for the first time in a high-altitude alpine cascade reservoir system. Longitudinal variation and dynamics of both phytoplankton and zooplankton community characteristics, including species number/composition, abundance, biovolume and biodiversity index, fish community composition, and environmental factors (environmental variables-phytoplanktonzooplankton-fish) were sampled for 5 years in the 300-km alpine and oligotrophic plateau cascade reservoirs. This study sought to (1) describe the longitudinal variation of plankton community pattern along the alpine cascade reservoirs, (2) promote understanding of environmental variables-phytoplanktonzooplankton-fish interactions in cascade reservoir systems, and (3) identify factors regulating plankton community pattern in cascade reservoir systems. The findings of the current study will promote understanding of factors that modulate the longitudinal plankton community patterns in cascade reservoir systems worldwide.

MATERIALS AND METHODS

Study Area

Yellow River is the second largest river in China and the sixth largest in the world. The altitude upstream of Yellow River varies between 2,000 and 4,000 m above sea level. Twelve reservoirs have been built between Longyang Gorge (LYG) and Jishi Gorge (JSG) upstream of Yellow River, forming the largest cascade reservoir system in China. The cascade reservoir system is approximately 300-km long and 800-m drop, and has an average annual runoff of 2.8×10^{10} m³. All reservoirs are weekly or daily regulated reservoirs except for the upstream LYG, which is an annually regulated reservoir (Miao et al., 2020). Detailed morphological characteristics of each cascade reservoir have been reported by Miao et al. (2020). The cascade reservoir system is oligotrophic with a low TP and a high N:P ratio (Miao et al., 2020). Furthermore, it comprises a broad latitudinal gradient of depth, water residence time, and nutrient levels. The drainage rate was calculated by dividing individual reservoir storage by the daily outflow.

Sample Collection and Analysis

To explore the plankton community pattern and corresponding regulating factors after cascade reservoir construction, sampling sites were established in the lacustrine zone of each reservoir in Longyang Gorge (LYG), Laxi Gorge (LXG), Lijia Gorge (LJG), Gongbo Gorge (GBG), and Suzhi Gorge (SZG) (**Figure 1**). Sampling was carried out four times yearly from March to October for 5 years from 2013 to 2017.

Sample collection, species identification, and biovolume determination of plankton were performed following the Specification for Freshwater Plankton Surveys (SC/T 9402-2010). In the current study, qualitative and quantitative samples of both phytoplankton and zooplankton were collected. Species identification and counting were performed using an optical microscope with a phytoplankton counting chamber. Plankton biovolume (wet weight) was estimated using biovolume $(mm^3 L^{-1})$ and converted from the plankton abundance using quantitative plankton samples (Hillebrand et al., 1999; Sun and Liu, 2003). Fishes were caught with approval by the local authority using cages and gill net methods (SC/T 9102.1-2007) to evaluate predation pressure on zooplankton. Primary species identification and numbering was conducted in the field. Fishes were released back after identification, photographing, and numbering.

GPS coordinates, altitude, water temperature, and pH of the sampling points were determined on-site. Dissolved oxygen (DO) level was determined using the iodometric method (GB 7489-87) within 24 h after sampling. Total nitrogen (TN) was determined by ultraviolet spectrophotometry after digestion of samples with alkaline potassium persulfate (HJ 636-2012). Total phosphorus (TP) was determined using ammonium molybdate spectrophotometry method (GB/T 1183-1989). Chemical oxygen demand (COD_{Mn}) was evaluated using alkaline potassium permanganate titration method (GB 11892-1989). The level of suspended solid (SS) was determined using gravimetric method (GB 11901-1989). Biological oxygen demand (BOD₅) was determined by dilution and inoculation method (HJ 505-2009).

Statistical Analysis

Data on plankton abundance, biomass, and biodiversity indexes, and environmental variables were presented as means \pm standard deviations (mean \pm SD) to show yearly variability. Phytoplankton and zooplankton community structures were expressed as species number, abundance, biomass, Shannon–Wiener diversity indexes, and Pielou evenness indexes. The 5-year results were used to show plankton community composition in the cascade reservoir system. Plankton diversity was measured by Shannon–Wiener diversity and Pielou evenness indexes.

Remote-sensing images of sampling points were generated by Google Earth (version 7.3.3.7699). Origin software (version 8.6) was used to map the longitudinal and temporal variations of plankton characteristics. Corrplot package (version 0.84) was used for Pearson's correlation analysis between phytoplankton communities, zooplankton communities, and environmental parameters. Detrended correspondence analysis (DCA) showed that the size of the gradient was less than 3; thus, redundancy analysis (RDA) was conducted among the Hellinger transformed phytoplankton, zooplankton, and environmental factors using CANOCO 5.0. Network analysis between plankton community characteristics and environmental factors in the cascade reservoirs was performed using Cytoscape tool (Version 3.8.1). Mean values of plankton abundance, biovolume, and biodiversity index for each site over the 5 years were used for Pearson's correlation analysis, redundancy analysis, and network analysis. The values of *p < 0.05, **p < 0.01, and ***p < 0.001 showed significant correlation.

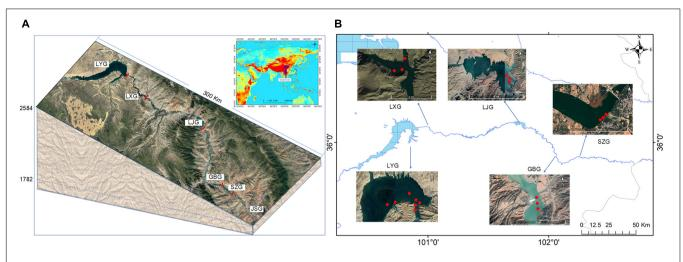
RESULTS

Phytoplankton Community Composition and Longitudinal Variation

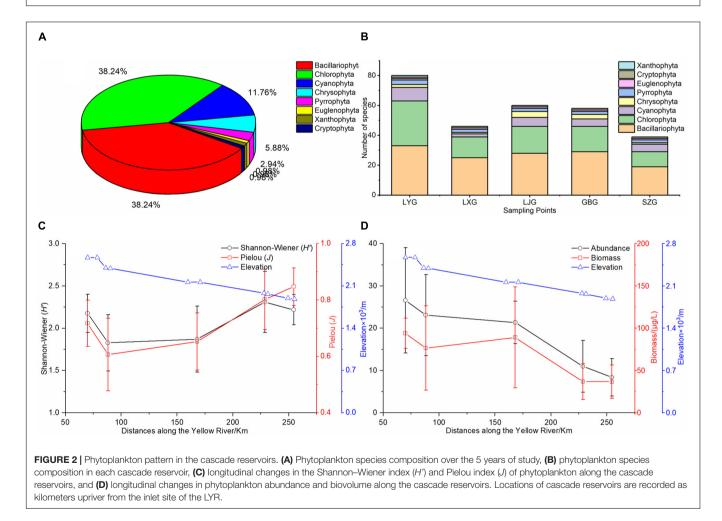
Eight phyla with 102 species of phytoplankton were identified in the five cascade reservoirs over the 5 years with 39 Bacillariophyta species (38.2%) and 39 Chlorophyta species (38.2%) (Figure 2A). The number of phytoplankton species, especially Bacillariophyta, Chlorophyta, and Cyanophyta, determined in LYG was significantly higher compared with that in the other reservoirs (Figures 2B,C). Synedra acus, Navicula sp., Cymbella sp., Diatoma vulgare, Synedra sp., Cyclotella sp., and Achnanthes sp. in the Bacillariophyta phylum, Chlamydomona sp. and Ulothrix sp. in Chlorophyta, and Phormidium sp. and Oscillatoria tenuis in Cyanophyta and Ceratium hirundinella in the Pyrrophyta phylum were the widely distributed species found in all five cascade reservoirs. The findings showed that the Bacillariophyta-Chlorophyta pattern of phytoplankton composition did not change over time. The average phytoplankton abundance and biovolume were 1.8×10^5 cells/L and 66.6 μ g/L, respectively, in the five cascade reservoirs over the 5 years of study. Abundance and biovolume of phytoplankton decreased longitudinally along the river from upstream LYG to downstream SZG (Figure 2C). The average phytoplankton Shannon-Wiener diversity index and Pielou index were 2.08 and 0.73, respectively, in the five cascade reservoirs over the 5 years (Figure 2D).

Zooplankton Community Composition and Longitudinal Variation

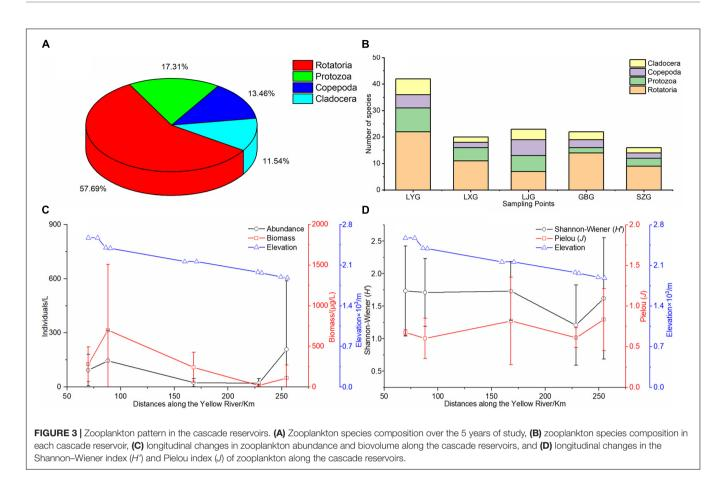
Four phyla comprising 52 zooplankton species were identified in the five cascade reservoirs over the 5 years with 30 Rotatoria species (57.7%) and 9 Protozoa species (17.3%) (Figure 3A). Rotatoria and Protozoa were the dominant species in the five cascade reservoirs. Although Rotatoria and Protozoa were the predominant zooplankton species in the five cascade reservoirs, the zooplankton composition in each cascade reservoir was significantly different (Figure 3B). Analysis showed that LYG had the maximum number of zooplankton species (Figure 3B). *Acanthocystis* sp. and *Tintinnopsis wangi* in the Protozoa phylum, *Synchaeta* sp., *Keratella cochlearis, Polyarthra trigla*, and *Asplanchna* sp. in the Rotatoria phylum, and *Bosmina*







longirostris in the Cladocera phylum were widely distributed in the reservoirs. Zooplankton species identified over the 5 years gradually decreased longitudinally from upstream LYG to downstream SZG (**Figure 3B**). Average zooplankton abundance, biovolume, Shannon–Wiener diversity index, and Pielou index were 294.44 cells/L, 402.1 μ g/L, 1.56, and 0.73, respectively, in the five cascade reservoirs over the 5 years (**Figures 3C,D**).



Factors Modulating the Longitudinal Phytoplankton Pattern

The findings showed that variations in phytoplankton composition among cascade reservoirs were mainly shaped by hydrological regime; however, water chemistry modulated phytoplankton composition (Figures 4-6). The number of phytoplankton species was mainly modulated by the hydrological regime of cascade reservoirs (Figures 4, 5). Notably, volume, area, flow, drainage rate, and altitude showed significant effects on modulation of phytoplankton species (Figures 4-6). The drainage rate of cascade reservoirs showed significant negative effects on phytoplankton species number (Figures 4-6). A higher drainage rate was correlated with lower phytoplankton species number in cascade reservoirs (Figures 4, 5). Decrease in drainage rate significantly increased the species number of Bacillariophyta and Chlorophyta in the alpine and oligotrophic cascade reservoirs in the upstream Yellow River (Figures 4, 5). Nutrient parameters, such as COD, TN, and TP levels, were not significantly correlated with phytoplankton species number in the studied cascade reservoirs (Figures 4, 5). However, abundance and biovolume of phytoplankton were synergistically affected by hydrological regime and nutrient levels (Figures 4-6). Drainage rate, N:P ratio, and sediment content were negatively correlated with abundance and biovolume of phytoplankton (Figures 4, 5). This finding showed that phytoplankton abundance and biovolume decreased with increase in drainage

rate and N:P ratio in cascade reservoirs. The Shannon–Wiener index (H') and the Pielou index (J) of phytoplankton were modulated by water depth, drainage rate, flow and sediment content (**Figures 4**, **5**). Notably, abundance and biovolume of phytoplankton were low, whereas, the Shannon–Wiener index (H') and Pielou index (J) of phytoplankton were high in cascade reservoirs with high sediment content and high drainage rate (**Figures 4**, **5**). The findings showed high abundance and biovolume of phytoplankton in deep cascade reservoirs, whereas the Shannon–Wiener index (H') and the Pielou index (J) of phytoplankton $(P_H' \text{ and } P_J)$ were low (**Figures 4**, **5**). These findings show that water depth, drainage rate, and sediment content played an important role in modulating phytoplankton community composition in cascade reservoir systems.

Factors Modulating the Longitudinal Zooplankton Pattern

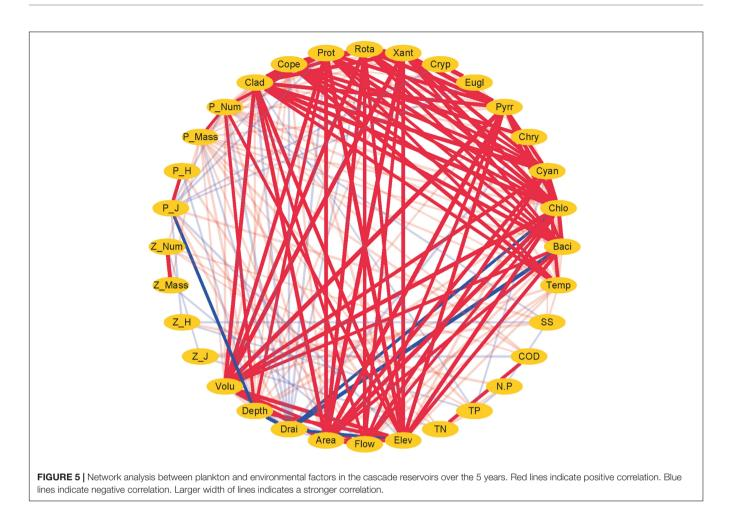
Although Rotatoria and Protozoa were the most dominant species in all cascade reservoirs, the species number, abundance, biovolume, and biodiversity index of zooplankton differed along cascade reservoirs (**Figure 3B**). The species number of zooplankton was mainly modulated by hydrological regime in the studied cascade reservoir system (**Figures 4–6**). Notably, volume, area, flow, and drainage rate significantly modulated the number of zooplankton species (**Figures 4, 5**). The drainage rate showed significant negative effects on the species number of

ici 😁	* **	**	***	•	•	*		***	**	***	***				•		1	•	•	٠	***	**	***	***	*	***		•		•		٠		
1 Chl	10		***	•	•			•••	***	***	***					•	•	•	•	٠	•••	٠	**	•••	***	•••	**	٠		•	•	•		
6 0.8	Cyar		***	•	•			***	***	***	***					•	٠	•			***	•		***	***	**	***	•		•	•			
0.2	9 0.35	Chry	•					•		***	•	•				•			•	•	•		**	•		•	*							
6 0.9	1 0.8	-0.09	Pyrr	•	۰			***	***	٠	***					•		•		•				•••	***	•••	•	•		•		•		
5 0.0	1 0.05	0.32	-0.1	Eug	***						•	•										•								•	•			
5 0.0	1 0.05	0.32	-0.1	1	Cry	p		•			•	•					•	٠	•	•	•	•	•	•		•		•		•	٠			
6 0.9	1 0.8	-0.09	1	-0.1	-0.1	1 Xa	nt	***	***	*	***					•	•	٠	•	۰	•••			***	***	-	•	٠		•		•		
7 0.8	3 0.63	-0.15	0.9	-0.2	2-0.2	2 0.	9 F	Rota	**		***					•			•		***			***	***	***		-		•		•		
1 0.8	2 0.62	0.07	0.82	0.08	0.08	B 0.8	32 ().55	Prot	***	***						•			•	•••	***	٠	•••		•••	***	•	•	•		•	-	
8 0.6	7 0.7	0.78	0.43	0.3	0.3	0.4	13 (0.17	0.65	Сор									•	•	•		**	*		**	***			٠	•			
4 0.9	6 0.9	0.41	0.87	0.08	0.08	B 0.8	87 (0.71	0.82	0.81	Cla				•	•	•	•	•	٠	•••		**	***	***	•	***	٠		•	•			
9 0.5	3 0.26	0.1	0.46	0.02	2 0.02	2 0.4	46 ().32	0.66	0.44	0.5	_N	um						•		*	**		*	•	**		•					-	
8 0.4	3 0.27	0.17	0.35	-0.1	6-0.1	6 0.:	35 ().18	0.58	0.47	0.44	0.6	1_M	ass	•				۰			٠			•	۲			•			•		
1 0.0	5 0.21	-0.09	0.13	-0.1	3-0.1	3 0.1	13 ().27	-0.2	-0.1	7 0.04	-0.2	26 0	P	_Н	***	•	•		•	•			•	*		•	•	•		•			
28 –0.	2 0.12	-0.16	-0.00	6-0.3	3-0.3	3-0.	06 <mark>(</mark>	0.05	-0.4	-0.3	1-0.1	7-0.4	1-0.	19 0.	75 F	⊃_J	•	•		•	•	**	۲	•					•	•	•			
-0.0	03 0.03	0.28	-0.12	2-0.0	8-0.0	8-0.	12-	0.26	0.09	0.28	0.05	6 0.2	7 0.3	6 0.	11 0).03	_Nur	***				•	•			٠								
6 0.0	1 -0.07	0.21	-0.09	9 − 0.1	1-0.1	1-0.	09-	0.22	0.2	0.27	0.05	6 0.2	5 0.3	5 0.	01 -	0.07	0.89	_Mas	s •	۰	•			•		•		•	•		•			
01 0.0	8 0.07	-0.07	0.12	0.13	0.13	3 O. ⁻	12 -	0.01	0.25	0.12	0.1	-0.'	3-0.	08 –0	0.3 -	0.38-	-0.22	-0.03	Z_H		•		-	•	•					•	•			
17 -0.	1 0.06	0.04	-0.07	7-0.1	2-0.1	2-0.	07-	0.18	0	0.08	-0.0	2-0.2	27 0.1	4 0.	03 0).22	-0.32	-0.19	0.19	Z_J	٠		•	•	•	•			•	•	٠	**		
9 0.9	3 0.8	-0.05	1	-0.0	8-0.0	8 1).89	0.84	0.47	0.89	0.4	8 0.3	8 0	.1 -	0.09-	-0.11	-0.06	0.12	-0.07	Volu	٠		•••	***		•	•		•	•	•		
6 0.5	5 -0.06	6 0.01	0.36	0.05	0.05	5 0.3	36 ().31	0.68	0.3	0.36	6 0.6	8 0.5	3 -0	.39-	0.66	0.05	0.28	0.16	-0.16	0.4	Dept	***			***	•	•	•	•	•			
9 <mark>5</mark> -0.6	6 <mark>2</mark> -0.12	2-0.51	-0.29	9-0.1	1-0.1	1-0.	29-	0.36	-0.46	-0.5	2-0.5	1-0.8	52 -0	.4 0.	21 0	.51	-0.06	-0.21	0	0.2	-0.34	-0.79	Drai	•	•	***	•	•	•	•	•		F	-
0.9	3 0.82	-0.03	1	-0.0	8-0.0	8		0.89	0.83	0.48	0.89	0.4	7 0.3	87 0.	12 -	0.08-	-0.11	-0.07	0.12	-0.07	1	0.38	-0.33	Area	***	***	*	•	•	•	•	•		
6 0.6	2 0.81	0.07	0.71	-0.1	6-0.1	6 0.7	71 ().77	0.22	0.22	0.64	-0.0)3-0.	06 0.	48 0	1.42	-0.21	-0.34	-0.1	-0.05	0.68	-0.32	0.06	0.7	Flow			•		۰	•			
6 0.8	9 0.55	0.02	0.86	0	0	0.8	36 ().73	0.94	0.53	0.81	0.6	7 0.5	4 -0	.14 -	-0.4 -	-0.02	0.12	0.17	-0.11	0.88	0.78	-0.64	0.87	0.29	Elev	٠	•		•	•	•	-	
3 0.5	2 0.79	0.5	0.47	0.26	0.26	6 0.4	17 (0.09	0.64	0.86	0.72	0.3	1 0.3	9 -0	0.1 -	0.11	0.27	0.21	0.19	0.21	0.49	0.01	-0.05	0.5	0.31	0.4	Temp		•	•	•			
1 -0.0	08-0.04	-0.1	-0.0	3-0.1	1-0.1	1-0.	03 (0.01	-0.1	-0.1	3-0.0	8 0.0	1 0.3	2 0.	11 0	0.17	0.3	0.16	-0.24	-0.38	-0.04	-0.12	0.13	-0.04	0.05	-0.09	-0.09	ΤN	٠		***			
23-0.2	27-0.34	-0.15	-0.2	5-0.1	9-0.1	9-0.	25-	0.22	-0.17	-0.2	4-0.3	1 0.1	7 0.4	9 0.	06 -	0.04	0.3	0.12	-0.32	0.09	-0.25	0.04	0.07	-0.26	-0.3	-0.16	-0.24	0.46	ΤP	•	•		-	
03 0	-0.03	8-0.11	0.04	-0.0	2-0.0	2 0.0	04 (0.02	0.07	-0.04	4-0.0	1-0.2	25-0.	26-0	.25-	0.07	0	0.22	0.51	-0.25	0.04	0.09	0.01	0.04	-0.05	0.07	-0.01	0.34	-0.38	N.P	۰			
0.1	6 0.21	-0.15	0.26	-0.0	4-0.0	4 0.2	26 (0.13	0.28	0.1	0.19	0.3	7 0.4	7 0.	01 -	0.01	0.31	0.19	-0.25	-0.48	0.25	0.06	0.11	0.25	0.11	0.21	0.24	0.73	0.21	0.13	COE			
04 0.0	5 0.3	0.14	0.08	-0.1	6-0.1	6 0.0	08 -	0.03	0.05	0.21	0.16	6 -0.3	86 0.0	03 0	.3	0.5	-0.22	-0.26	-0.37	0.6	0.08	-0.28	0.23	0.09	0.21	-0.06	0.35	-0.22	-0.17	-0.3	-0.1	SS		

FIGURE 4 Pearson's correlation analysis between plankton and environmental factors in the cascade reservoirs over the 5 years. Baci, Bacillariophyta; Chlo, Chlorophyta; Cyan, Cyanophyta; Chry, Chrysophyta; Pryy, Pyrrophyta; Eugl, Euglenophyta; Cryp, Cryptophyta; Xant, Xanthophyta; Rota, Rotatoria; Prot, Protozoa; Cope, Copepoda; Clad, Cladocera; P_Num, phytoplankton abundance; P_Mass, phytoplankton biovolume; P_H, phytoplankton Shannon–Wiener diversity index; P_J, phytoplankton Pielou index; Z_Num, zooplankton abundance; Z_Mass, zooplankton biovolume; Z_H, zooplankton Shannon–Wiener diversity index; Z_J, zooplankton Pielou index; Volu, volume; depth, depth; Drai, drainage rate; Area, area; Flow, runoff; Elev, altitude; Temp, temperature; TN, total nitrogen; TP, total phosphorus; N.P, N:P ratio; COD, chemical oxygen demand; SS, suspended substances. *, **, and *** in the upper part indicates significance. Numbers in the lower part indicate correlation coefficient.

zooplankton (**Figure 4**). A high drainage rate was correlated with lower zooplankton species number (**Figures 4**, **5**). Nutrients, such as COD, TN, and TP, showed insignificant effects on zooplankton species number (**Figures 4**, **5**). Notably, abundance and biovolume of zooplankton was not significantly correlated with the hydrological regime. However, a strong positive correlation with temperature, TN, TP, and COD was observed, whereas abundance and biovolume of zooplankton were negatively correlated with the sediment content (**Figure 4**). These findings

indicated that abundance and biovolume of zooplankton were higher in cascade reservoirs with high water temperature, high nutrient levels, and low sediment content. Contrary to that of phytoplankton, the biodiversity of zooplankton was not significantly correlated with the hydrological regime; however, it showed a significant correlation with temperature and nutrient levels (**Figures 4**, **5**). Regulation of biodiversity of zooplankton by temperature and nutrient levels was probably through regulation of abundance and biovolume of phytoplankton.



Sediment content showed different effects on biodiversity of zooplankton compared with that of phytoplankton (**Figures 4–6**). Sediment content in cascade reservoirs was correlated with a low Shannon–Wiener index (H), and a high Pielou index (J) of zooplankton (**Figure 4**). These findings show the important role of drainage rate, temperature, nutrient levels, and sediment content in regulating community pattern of zooplankton in cascade reservoir systems.

Correlation Analysis Between Phytoplankton and Zooplankton Communities

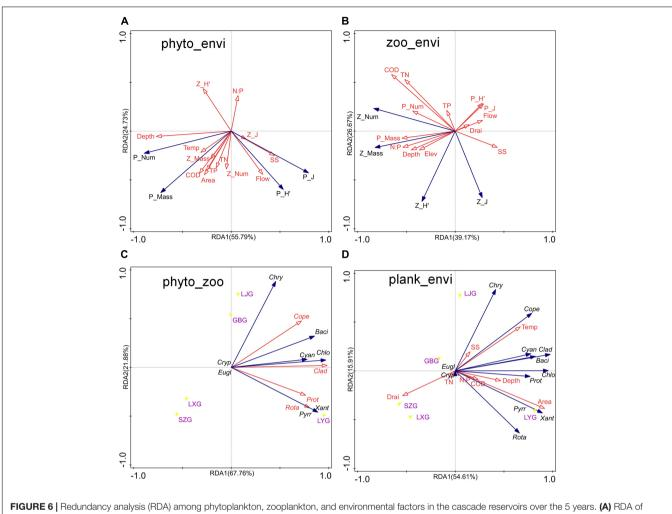
Pearson's correlation analysis (**Figure 4**) and network analysis (**Figure 5**) showed that the phytoplankton species number was positively correlated with zooplankton species number in the cascade reservoirs over the 5 years (**Figures 4**, **5**). Correlation coefficients between Chlorophyta and the four zooplankton phyla were more than 0.9 (**Figures 4**, **5**). Furthermore, abundance and biovolume of phytoplankton showed a positive correlation with abundance and biovolume of zooplankton (**Figures 4**, **5**). This finding is consistent with the predatory relationship between phytoplankton and zooplankton. The Shannon–Wiener index of phytoplankton was negatively correlated with the Shannon–Wiener index of zooplankton in the

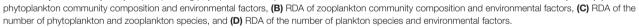
cascade reservoirs (**Figures 4**, **5**). Abundance and biovolume were negatively correlated with biodiversity for both phytoplankton and zooplankton.

DISCUSSION

Phytoplankton Community Variation Regulated by Physicochemical Factors

This study explored the effects of different factors on the plankton community patterns in an alpine and oligotrophic cascade reservoir system. Plankton samples were collected for 5 years in the cascade reservoirs, to ensure that the study data were systematic for reliable conclusions. Phytoplankton species composition in the alpine cascade reservoirs showed a dominant Bacillariophyta–Chlorophyta pattern (Qiu et al., 2019). Bacillariophyta is dominant at low temperature (Schabhüttl et al., 2013) and high turbulence (Harris and Baxter, 1996) riverine waters (Reynolds et al., 2002; Beaver et al., 2013). The cascade reservoirs in the current study are located in the upstream Yellow River in the alpine zone with low nutrient levels and dissolved organic materials. Therefore, only a few species from the genera such as *Microcystis, Anabaena*, and *Aphanizomenon* in the Cyanophyta phylum, which are adapted





to eutrophic water with relatively high water temperature, and abundant dissolved organic substances were observed in the current study (Reynolds et al., 2002; Silva and Costa, 2015). However, temperature was significantly positively correlated with numbers of Cyanophyta and Chlorophyta species. Phytoplankton community composition in the cascade reservoirs in the upstream Yellow River were similar to those reported in the upstream Yangtze River (Chen et al., 2013; Yin et al., 2017), upstream Lancang-Mekong River (Yin et al., 2017), and Qaidam River (Chen et al., 2012) in the Qinghai-Tibet plateau. These regions show characteristics of phytoplankton composition in oligotrophic waters in the alpine region of the Qinghai-Tibet plateau. The finding showed that diatoms had stronger ability to adapt to harsh environments. Nutrient-rich diatoms provide abundant food for aquatic animals in harsh alpine waters and have important ecological significance in the food chain of oligotrophic and alpine ecosystems.

Abundance (1.8 \times 10⁵ cells/L) and biovolume (66.6 μ g/L) of phytoplankton species in the alpine cascade reservoirs were low. This may be because the cascade reservoirs in the upstream

are located on the Qinghai–Tibet plateau, where growth and reproduction of phytoplankton are significantly inhibited by high altitude, low water temperature, and low phosphorus levels (Amaral et al., 2020). Oligotrophic aquatic systems with low species number and biovolume of phytoplankton and simple ecosystem structure are vulnerable to external factors. Low phytoplankton species number, abundance, biovolume, and diversity index observed in the current study indicate that the phytoplankton community in the alpine cascade reservoirs was less stable and less resistant to external disturbance. The findings indicated that the ecosystem of high-altitude rivers is more fragile compared with rivers in low-altitude areas. Alpine river ecosystems are more vulnerable to environmental changes and human activities; therefore, the environmental impact of human activities on alpine river should be carefully explored.

Although some phytoplankton species were present along cascade reservoirs, the phytoplankton community composition was different along cascade reservoirs. Hydrodynamic characteristics of cascade reservoir systems vary worldwide. However, hydrology characteristics are the main factors that modulate the community structure of phytoplankton (Silva et al., 2005; Beaver et al., 2013; Qu et al., 2018). The current study explored the factors regulating the phytoplankton patterns in cascade reservoirs. The findings of this study showed that the environmental factors controlling species number, abundance, biovolume, and biodiversity of phytoplankton can be different in cascade reservoir systems. The species number and the biodiversity index (including the Shannon-Wiener index and Pielou index) of phytoplankton were mainly modulated by the hydrological regime of cascade reservoirs. Hydrological parameters, such as volume, area, and flow were correlated with the drainage rate of cascade reservoirs. Drainage rate/water residence time, and the sediment content of cascade reservoirs were the most important factors modulating the species number and biodiversity index of phytoplankton. This may be because cascade reservoirs with larger water volume, higher drainage rate, and higher sediment content provide spatial heterogeneity to more phytoplankton species (Okuku et al., 2016; Graco-Roza et al., 2020). The findings showed that the hydrological regime modulated phytoplankton species number, abundance, and biovolume of phytoplankton. However, abundance and biovolume of phytoplankton were significantly modulated by nutrient levels compared with the hydrological regime in cascade reservoirs. Higher nitrogen and phosphorus levels promote growth of phytoplankton. Previous studies report that phytoplankton biomass changes in response to nutrient availability mainly in oligotrophic conditions (Özkan et al., 2016; Wang et al., 2018; Amaral et al., 2020). However, some studies report that bioavailable nitrogen and phosphorus are weakly correlated with phytoplankton biomass (Beaver et al., 2013; Okuku et al., 2016). The relationship between nutrient levels and phytoplankton biomass is more complex in flowing cascade reservoir environments owing to multiple structuring factors (Beaver et al., 2013; Silva et al., 2014; Okuku et al., 2016). Hydrology and phosphorus concentrations were significantly correlated with phytoplankton biomass in 12 tropical hydroelectric reservoirs in Brazil (Rangel et al., 2012; Silva et al., 2014). Drainage rate and N:P ratio showed significant negative effects on phytoplankton abundance and biovolume in cascade reservoirs, which was consistent with findings reported by Silva et al. (2014). This can be attributed to the high drainage rate of the cascade reservoirs, which may cause unstable water environment, increased sediment content, and low transparency, which negatively affect the growth of phytoplankton (Silva and Costa, 2015; Okuku et al., 2016; Chen et al., 2018). Notably, high nutrients levels (COD, TN, and TP) significantly promote growth of phytoplankton. Okuku et al. (2016) reported that water retention time is not positively correlated with phytoplankton abundance in cascade reservoirs, and smaller reservoirs showed higher abundance, despite their significantly shorter retention time. However, the findings of the current study showed that LYG (with larger volume, longer water retention time, and more static water) showed the highest phytoplankton abundance and biomass compared with the other cascade reservoirs. In addition, the drainage rate of cascade reservoirs significantly modulated species composition and biovolume of phytoplankton indicating the role of hydraulic stability to phytoplankton

(Beaver et al., 2013; Silva and Costa, 2015). The findings showed that increased residence time, low sediment content, and high levels of nutrients increase phytoplankton abundance and biovolume (Bowes et al., 2016; Rao et al., 2018). Furthermore, the findings indicate that sediment content reduced abundance and biovolume of phytoplankton, and increased the diversity index of phytoplankton in the studied cascade reservoirs.

Zooplankton Community Variation Regulated by Physicochemical Factors

Although previous studies report that physicochemical factors modulate zooplankton communities and dynamics (Sellami et al., 2010; Chang et al., 2014), only a few studies have explored zooplankton community patterns along cascade reservoirs and the factors that regulate these patterns. The findings showed that the composition of the zooplankton community in the studied cascade reservoir system was simple with a few large zooplankton species. A high-altitude environment with low water temperature, strong ultraviolet, and low abundance of phytoplankton and bacteria are negatively correlated with zooplankton abundance (Silva et al., 2014). Therefore, zooplankton species number, abundance, and biovolume were low in the studied alpine cascade reservoir system. High flushing environments in reservoirs favored small-sized zooplankton with short generation times, such as rotifers (Obertegger et al., 2007; Beaver et al., 2013; Silva et al., 2014). Rotifers were dominant in riverine ecosystems with low water residence time (Baranyi et al., 2002; Okuku et al., 2016), which is consistent with the findings of the current study in the flowing cascade reservoir system. However, the findings showed that the species number of rotifers was significantly correlated with the volume and the area of reservoirs, and more species number of Rotatoria was detected in low-flushing LYG compared with other high-flushing reservoirs in our study.

The findings in this 5-year study showed the importance of physicochemical factors on zooplankton communities (Anneville et al., 2007; Sellami et al., 2010; Chang et al., 2014). However, the findings showed that effects of physicochemical factors on species composition, abundance/biovolume and biodiversity index was different in the cascade reservoir system. Zooplankton species number along cascade reservoirs was mainly regulated by the hydrological regime of cascade reservoirs. However, the abundance, biovolume, and biodiversity of zooplankton showed a weak correlation with hydrological regime, and significantly positive correlation with temperature and nutrient levels (TN, TP, and COD). The finding on weak correlation between zooplankton abundance and the hydrology was not consistent with findings from previous studies that high zooplankton abundance was observed in the lentic zones or reservoirs due to reduced water speed and longer retention times (Thorp et al., 1994; Basu and Pick, 1997; Reckendorfer et al., 1999; Okuku et al., 2016). The correlation between abundance and biovolume of zooplankton and temperature, and nutrient levels was because higher temperature and nutrient levels contribute to the growth of phytoplankton through the supply of food for zooplankton (Lampert et al., 1986; Vanni, 1987; Elser and Goldman, 1991; Tavares et al., 2019). Therefore, factors affecting abundance and biovolume of phytoplankton may also affect zooplankton abundance and biovolume. Furthermore, the findings showed that the sediment content did not significantly decrease the Shannon–Wiener index of zooplankton; however, it was significantly correlated with a high Pielou index of zooplankton. A previous study reported that turbidity decreased zooplankton taxa numbers in three tropical cascading reservoirs, which is consistent with the findings of the current study (Okuku et al., 2016).

Comparison of Effects of Physicochemical Factors on Zooplankton and Phytoplankton Community

Sampling and analysis of both zooplankton and phytoplankton were conducted in this 5-year study. A comparison of the effects of the physicochemical factors on zooplankton and phytoplankton communities showed that the effects of physicochemical factors on zooplankton and phytoplankton showed differences in the cascade reservoir system. Species numbers of phytoplankton and zooplankton along cascade reservoirs were mainly regulated by hydrological regime of cascade reservoirs. This finding indicates the importance of hydrological characteristics in shaping zooplankton and phytoplankton community species composition. However, factors regulating abundance, biovolume, and biodiversity of zooplankton were different from those regulating phytoplankton. Sediment content decreased the Shannon-Wiener index of both phytoplankton and zooplankton in the current study. However, sediment content decreased the Pielou index of phytoplankton but increased the Pielou index of zooplankton. A significant positive correlation between phytoplankton Shannon-Wiener index (H') and Pielou index (J) was observed in the present study, which was consistent with findings from previous studies (Stirling and Wilsey, 2001; Ricotta and Avena, 2003; Okuku et al., 2016). This finding indicates that the phytoplankton Shannon-Wiener index (H') was highly correlated with the Pielou index (J)compared with phytoplankton abundance and biomass (Okuku et al., 2016). However, insignificant positive correlation was observed between the zooplankton Shannon–Wiener index (H')and the Pielou index (J).

Interaction Between Zooplankton and Phytoplankton Communities

Previous limited numbers of studies on plankton community in cascade reservoir systems only focused on either phytoplankton or zooplankton and seldom focused on both in one study. The findings of the current study showed a significant correlation between phytoplankton and zooplankton in species number, abundance, and biovolume in cascade reservoirs. The significant correlation between zooplankton and phytoplankton species number/composition was consistent with findings from a study by Chang et al. (2014) that explored a subtropical reservoir. Furthermore, a significant correlation was observed between zooplankton and phytoplankton biomass. Strong zooplanktonphytoplankton interactions were expected since zooplankton feeds on phytoplankton (Matveev, 2003; Hunt and Matveev, 2005; Bonecker et al., 2007). However, weak zooplanktonphytoplankton interactions based on biomass have been reported in previous studies (Crisman and Beaver, 1990; Havens et al., 2000; Wang et al., 2007; Yuan and Pollard, 2018). Lack of a detailed investigation on environmental variablesphytoplankton-zooplankton-fish characteristics is partly the reason for these contradicting findings (Chang et al., 2014). Zooplankton biomass is regulated by physicochemical factors, availability of phytoplankton, and fish predation (Yoshida et al., 2001; Hansson et al., 2007; Attayde et al., 2010). The significant correlation between zooplankton and phytoplankton biomass in the studied cascade reservoir can be attributed to a strong bottom-up regulation of phytoplankton (Yuan and Pollard, 2018) and low top-down control of planktivorous fish (Lu and Xie, 2001; Pinto-Coelho et al., 2005; Hansson et al., 2007; Havens et al., 2009; Chang et al., 2014). In the current study, the predation pressure by fish on zooplankton was explored through fish survey. The catches of the current survey and previous studies indicated a low top-down control. Previous studies report low fish species number and fish biomass with very limited planktivorous fishes in alpine cascade reservoirs (Tang and He, 2013; Wang H. et al., 2016; Qiu et al., 2019). Analysis of the biomass, abundance, and distribution of the catches showed that Hypomesus olidus, Gymnocypris eckloni Herzensten, Triplophysa scleroptera, and Schizopygopsis pylzovi Kessler were the most dominant species (Tang and He, 2013; Qiu et al., 2019). The dominant taxa, including Schizothorax and Triplophysa in the studied cascade reservoir system, were mainly omnivorous fish. Schizopygopsis pylzovi Kessler mainly feed on algae, Hypomesus olidus and Gymnocypris eckloni Herzensten mainly feed on zooplankton, whereas Triplophysa scleroptera mainly feed on benthic gammarid and aquatic insects (Tang and He, 2013). The findings did not show other planktivorous invertebrate predators apart from fish. Therefore, zooplankton biomass was not significantly regulated by fish predation in the studied alpine and oligotrophic cascade reservoirs, which may be different from those in temperate, subtropical, and tropical lakes (Yoshida et al., 2001). Although the top-down control of fish on the zooplankton biomass was low, the findings of the current study showed clear bottom-up regulation of phytoplankton species number, abundance, and biomass on zooplankton community. These findings provide an understanding on interactions between phytoplankton and zooplankton in cascade reservoir system.

Environmental Implications for Water Conservancy Facilities

The findings of the current study showed that the community structure of plankton is significantly affected by the hydrological regime of the cascade reservoir system (**Figures 5, 6**). Therefore, plankton community structure is an ideal biomarker to reflect the impact of cascade reservoir construction on the river ecosystem (Li et al., 2013; Graco-Roza et al., 2021). Taxa composition of phytoplankton in the cascade reservoir system were mainly

modulated by hydrological conditions (Figures 5, 6). On the contrary, abundance and biomass of phytoplankton were mainly modulated by hydrological conditions and nutrient levels (Figures 5, 6). Drainage rate, sediment content, and nutrient conditions contributed differently in regulating composition, abundance, biovolume, and biodiversity index of both phytoplankton and zooplankton. The hydrological regime can affect material circulation and energy transfer of the cascade reservoir ecosystem by affecting the taxa composition and biomass of plankton (Bertrand et al., 2001; Dias et al., 2016). Therefore, it is the most important regulating factor of the cascade reservoir ecosystem (Figures 5, 6; Li et al., 2013). The findings of the current study can be used to predict the effects of the proposed water conservancy facilities on community composition of plankton. More Chlorophyta species can be expected in a stable environment with low flow velocity and low sediment content, and more diatom species can be expected to survive in the environment of high flow velocity, high sediment content, and low water temperature. Relatively high phytoplankton biomass and abundance can be expected in cascade reservoirs with stable water environment of slow water flow, high transparency, and warm water temperature (Figures 5, 6). Phytoplankton grow and reproduce rapidly and can quickly adapt to changing hydrological characteristics of the cascade reservoir system and form a new plankton community (Wang et al., 2012; Chen et al., 2020). However, benthonic invertebrates with weak mobility and fish, mainly the spawning sites and feeding sites, are much slower to adapt to hydrological changes (Moreno and Callisto, 2006; Zhang et al., 2010). Studies should explore the impact of changes in the structure of plankton community on the community structure of benthonic invertebrates and fish in the upper reaches of rivers. The discharge flow of the reservoir should be kept stable when constructing and operating cascade reservoirs in the upper reaches of the river.

CONCLUSION

The longitudinal distribution pattern of plankton and the corresponding regulation factors were systematically explored for the first time in a high-altitude alpine cascade reservoir system. Results showed that plankton community structure is sensitive to the hydrological regime and is an ideal biomarker for evaluating the effects of cascade reservoir construction on a river ecosystem. The findings of the current study also showed that Bacillariophyta and Chlorophyta were the predominant phytoplankton phyla, whereas predominant zooplankton phyla in the alpine and oligotrophic cascade reservoir system were Rotatoria and Protozoa. The phytoplankton and zooplankton species number

REFERENCES

Algarte, V. M., Dunck, B., Leandrini, J. A., and Rodrigues, L. (2016). Periphytic diatom ecological guilds in floodplain: ten years after dam. *Ecol. Indic.* 69, 407–414. doi: 10.1016/j.ecolind.2016.04.049 was mainly regulated by hydrological regime. Notably, drainage rate was the most significant factor, whereas nutrient levels did not significantly have an effect on phytoplankton and zooplankton species abundance. Abundance and biovolume of phytoplankton were modulated by hydrological regime and nutrient levels, whereas abundance and biovolume of zooplankton were mainly regulated by nutrient levels and sediment content. The Shannon-Wiener index and Pielou index of phytoplankton was mainly regulated by drainage rate and sediment content. On the contrary, the Shannon-Wiener index and Pielou index of zooplankton were mainly regulated by temperature and nutrient levels and less regulated by hydrological regime. Sediment content was negatively correlated with abundance and biovolume of both phytoplankton and zooplankton. However, sediment content was positively correlated with the Shannon-Wiener index and Pielou index of phytoplankton, but was negatively correlated with the Shannon-Wiener index of zooplankton. Phytoplankton can quickly adapt to changing hydrological conditions in a cascade reservoir system, and attention should be paid to the changes in community structure of benthonic invertebrates and fish.

DATA AVAILABILITY STATEMENT

The raw data supporting the conclusions of this article will be made available by the authors, without undue reservation.

AUTHOR CONTRIBUTIONS

SJ, YL, and CZL designed the study. KL, SJ, HG, and SM collected and analyzed the samples. YL and CGL drew the figures. YL, CGL, and SJ wrote the manuscript. All authors analyzed and interpreted the data, and approved the final version of the manuscript.

FUNDING

This research was supported by National Natural Science Foundation of China (No. 31760763) and Qinghai Science and Technology Department Project (Nos. 2018-ZJ-703 and 2019-NK-A2).

ACKNOWLEDGMENTS

We are grateful to the excellent work of all those who participated in this study.

Amaral, L. M., Carolina De Almeida Castilho, M., Henry, R., and Ferragut, C. (2020). Epipelon, phytoplankton and zooplankton responses to the experimental oligotrophication in a eutrophic shallow reservoir. *Environ. Pollut.* 263(Pt A):114603. doi: 10.1016/j.envpol.2020.1 14603

- Anneville, O., Molinero, J. C., Souissi, S., Balvay, G., and Gerdeaux, D. (2007). Long-term changes in the copepod community of Lake Geneva. J. Plankton Res. 29, i49–i59. doi: 10.1093/plankt/fbl066
- Attayde, J. L., Van Nes, E. H., Araujo, A. I. L., Corso, G., and Scheffer, M. (2010). Omnivory by planktivores stabilizes plankton dynamics, but may either promote or reduce algal biomass. *Ecosystems* 13, 410–420. doi: 10.1007/s10021-010-9327-4
- Baranyi, C., Hein, T., Holarek, C., Keckeis, S., and Schiemer, F. (2002). Zooplankton biomass and community structure in a Danube River floodplain system: effects of hydrology. *Freshw. Biol.* 47, 473–482. doi: 10.1046/j.1365-2427.2002.00822.x
- Basu, B. K., and Pick, F. R. (1997). Phytoplankton and zooplankton development in a lowland, temperate river. J. Plankton Res. 19, 237–253. doi: 10.1093/plankt/ 19.2.237
- Baumgartner, M. T., Piana, P. A., Baumgartner, G., and Gomes, L. C. (2020). Storage or run-of-river reservoirs: exploring the ecological effects of dam operation on stability and species interactions of fish assemblages. *Environ. Manage.* 65, 220–231. doi: 10.1007/s00267-019-01243-x
- Beaver, J. R., Jensen, D. E., Casamatta, D. A., Tausz, C. E., Scotese, K. C., Buccier, K. M., et al. (2013). Response of phytoplankton and zooplankton communities in six reservoirs of the middle Missouri River (USA) to drought conditions and a major flood event. *Hydrobiologia* 705, 173–189. doi: 10.1007/s10750-012-1397-1
- Bertrand, C., Siauve, V., Fayolle, S., and Cazaubon, A. (2001). Effects of hydrological regime on the drift algae in a regulated Mediterranean river (River Verdon, southeastern France). *Regulated Rivers Res. Manage.* 17, 407–416. doi: 10.1002/rrr.654
- Bonecker, C. C., Nagae, M. Y., Bletller, M. C. M., Velho, L. F. M., and Lansac-to[^]Ha, F. A. (2007). Zooplankton biomass in tropical reservoirs in southern Brazil. *Hydrobiologia* 579, 115–123. doi: 10.1007/s10750-006-0391-x
- Bowes, M. J., Loewenthal, M., Read, D. S., Hutchins, M. G., Prudhomme, C., Armstrong, L. K., et al. (2016). Identifying multiple stressor controls on phytoplankton dynamics in the River Thames (UK) using high-frequency water quality data. *Sci. Total Environ.* 569–570, 1489–1499. doi: 10.1016/j.scitotenv. 2016.06.239
- Callisto, M., Goulart, M., Barbosa, F. A. R., and Rocha, O. (2005). Biodiversity assessment of benthic macroinvertebrates along a reservoir cascade in the lower São Francisco river (northeastern Brazil). *Braz. J. Biol.* 65, 229–240. doi: 10.1590/S1519-69842005000200006
- Chang, C. W., Shiah, F. K., Wu, J. T., Miki, T., and Hsieh, C. H. (2014). The role of food availability and phytoplankton community dynamics in the seasonal succession of zooplankton community in a subtropical reservoir. *Limnologica* 46, 131–138. doi: 10.1016/j.limno.2014.01.002
- Chen, J., Wang, P., Wang, C., Wang, X., Miao, L., Liu, S., et al. (2020). Distinct assembly mechanisms underlie similar biogeographic patterns of rare and abundant bacterioplankton in cascade reservoirs of a large river. *Front. Microbiol.* 11:158. doi: 10.3389/fmicb.2020.00158
- Chen, N., Mo, Q., Kuo, Y. M., Su, Y., and Zhong, Y. (2018). Hydrochemical controls on reservoir nutrient and phytoplankton dynamics under storms. *Sci. Total Environ.* 619-620, 301–310. doi: 10.1016/j.scitotenv.2017.09.216
- Chen, Y. Q., Shen, Z. X., and Liu, Y. T. (2012). Study on community structure of phytoplankton in Geermu River of Chaidamu River system in autumn. *Sci. Technol. Qinghai Agric. For.* 86, 10–15.
- Chen, Y. Q., Shen, Z. X., Liu, Y. T., and Li, K. M. (2013). Community structure and diversity assessment of phytoplankton from Qumalai to Yushan section in the upstream reach of the Yangtze river in spring and autum. *Res. Environ. Yangtze Basin* 22, 1325–1332.
- Crisman, T. L., and Beaver, J. R. (1990). "Applicability of planktonic biomanipulation for managing eutrophication in the subtropics," in *Biomanipulation Tool for Water Management*, eds R. D. Gulati, E. H. R. R. Lammens, M. L. Meijer, and E. Van Donk (Heidelberg: Springer Netherlands), 177–185.
- Cury, P., Bakun, A., Crawford, R. J. M., Jarre, A., Quiñones, R. A., Shannon, L. J., et al. (2000). Small pelagics in upwelling systems: patterns of interaction and structural changes in "wasp-waist" ecosystems. *ICES J. Mar. Sci.* 57, 603–618. doi: 10.1006/jmsc.2000.0712
- Dias, J. D., Simões, N. R., Meerhoff, M., Lansac-Tôha, F. A., Velho, L. F. M., and Bonecker, C. C. (2016). Hydrological dynamics drives zooplankton

metacommunity structure in a Neotropical floodplain. *Hydrobiologia* 781, 109–125. doi: 10.1007/s10750-016-2827-2

- Draštík, V., Kubečka, J., Tušer, M., Čech, M., Frouzová, J., Jarolím, O., et al. (2008). The effect of hydropower on fish stocks: comparison between cascade and non-cascade reservoirs. *Hydrobiologia* 609, 25–36. doi: 10.1007/s10750-008-9393-1
- Elser, J. J., and Goldman, C. R. (1991). Zooplankton effects on phytoplankton in lakes of contrasting trophic status. *Limnol. Oceanogr.* 36, 64–90. doi: 10.4319/ lo.1991.36.1.0064
- Fan, H., He, D., and Wang, H. (2015). Environmental consequences of damming the mainstream Lancang-Mekong River: a review. *Earth Sci. Rev.* 146, 77–91. doi: 10.1016/j.earscirev.2015.03.007
- Finer, M., and Jenkins, C. N. (2012). Proliferation of hydroelectric dams in the andean amazon and implications for Andes-Amazon connectivity. *PLoS One* 7:e35126. doi: 10.1371/journal.pone.0035126
- Frederiksen, M., Edwards, M., Richardson, A. J., Halliday, N. C., and Wanless, S. (2006). From plankton to top predators: bottom-up control of a marine food web across four trophic levels. J. Anim. Ecol. 75, 1259–1268. doi: 10.1111/j.1365-2656.2006.01148.x
- Graco-Roza, C., Santos, J. B. O., Huszar, V. L. M., Domingos, P., Soininen, J., and Marinho, M. M. (2020). Downstream transport processes modulate the effects of environmental heterogeneity on riverine phytoplankton. *Sci. Total Environ.* 703:135519. doi: 10.1016/j.scitotenv.2019.135519
- Graco-Roza, C., Soininen, J., Corrêa, G., Pacheco, F. S., Miranda, M., Domingos, P., et al. (2021). Functional rather than taxonomic diversity reveals changes in the phytoplankton community of a large dammed river. *Ecol. Indic.* 121:107048. doi: 10.1016/j.ecolind.2020.107048
- Graf, W. L. (1999). Dam nation: a geographic census of American dams and their large-scale hydrologic impacts. *Water Resour. Res.* 35, 1305–1311. doi: 10.1029/1999WR900016
- Grumbine, R. E., and Pandit, M. K. (2013). Threats from india's Himalaya Dams. Science 339, 36–37. doi: 10.1126/science.1227211
- Hansson, L. A., Nicolle, A., Brodersen, J., Romare, P., Anders Nilsson, P., Brönmark, C., et al. (2007). Consequences of fish predation, migration, and juvenile ontogeny on zooplankton spring dynamics. *Limnol. Oceanogr.* 52, 696–706. doi: 10.4319/lo.2007.52.2.0696
- Harris, G. P., and Baxter, G. (1996). Interannual variability in phytoplankton biomass and species composition in a subtropical reservoir. *Freshw. Biol.* 35, 545–560. doi: 10.1111/j.1365-2427.1996.tb01768.x
- Hart, R. C. (2004). Cladoceran periodicity patterns in relation to selected environmental factors in two cascading warm-water reservoirs over a decade. *Hydrobiologia* 526, 99–117. doi: 10.1023/B:HYDR.0000041610.56021.63
- Havens, K. E., East, T. L., Marcus, J., Essex, P., Bolan, B., Raymond, S., et al. (2000). Dynamics of the exotic Daphnia lumholtzii and native macro-zooplankton in a subtropical chain-of-lakes in Florida, U.S.A. *Freshw. Biol.* 45, 21–32. doi: 10.1046/j.1365-2427.2000.00614.x
- Havens, K. E., Elia, A. C., Taticchi, M. I., and Fulton, R. S. (2009). Zooplanktonphytoplankton relationships in shallow subtropical versus temperate lakes Apopka (Florida, USA) and Trasimeno (Umbria, Italy). *Hydrobiologia* 628, 165–175. doi: 10.1007/s10750-009-9754-4
- Hillebrand, H., Dürselen, C. D., Kirschtel, D., Pollingher, U., and Zohary, T. (1999). Biovolume calculation for pelagic and benthic microalgae. J. Phycol. 35, 403–424. doi: 10.1046/J.1529-8817.1999.35 20403.X
- Hunt, R. J., and Matveev, V. F. (2005). The effects of nutrients and zooplankton community structure on phytoplankton growth in a subtropical Australian reservoir: an enclosure study. *Limnologica* 35, 90–101. doi: 10.1016/j.limno.2005.01.004
- Jorcin, A., and Nogueira, M. G. (2005). Temporal and spatial patterns based on sediment and sediment-water interface characteristics along a cascade of reservoirs (Paranapanema River, south-east Brazil). *Lakes Reserv. Manage.* 10, 1–12. doi: 10.1111/j.1440-1770.2005.00254.x
- Kang, H., Jung, S. H., and Park, D. (2017). Development of an ecological impact assessment model for dam construction. *Landscape Ecol. Eng.* 13, 15–31. doi: 10.1007/s11355-015-0287-x
- Karnaukhova, G. A. (2007). Lithological-geochemical differentiation of bottom deposits in the Angara cascade reservoirs. *Geochem. Int.* 45, 390–398. doi: 10.1134/S0016702907040064

- Lampert, W., Fleckner, W., Rai, H., and Taylor, B. E. (1986). Phytoplankton control by grazing zooplankton: a study on the spring clear-water phase1. *Limnol. Oceanogr.* 31, 478–490. doi: 10.4319/lo.1986.31.3.0478
- Li, J., Dong, S., Liu, S., Yang, Z., Peng, M., and Zhao, C. (2013). Effects of cascading hydropower dams on the composition, biomass and biological integrity of phytoplankton assemblages in the middle Lancang-Mekong River. *Ecol. Eng.* 60, 316–324. doi: 10.1016/j.ecoleng.2013.07.029
- Lu, M., and Xie, P. (2001). Impacts of filter-feeding fishes on the long-term changes of crustacean zooplankton in a eutrophic subtropical chinese lake. J. Freshw. Ecol. 16, 219–228. doi: 10.1080/02705060.2001.9663806
- Magilligan, F. J., and Nislow, K. H. (2005). Changes in hydrologic regime by dams. Geomorphology 71, 61–78. doi: 10.1016/j.geomorph.2004.08.017
- Matsuno, Y., Tasumi, M., Van Der Hoek, W., Sakthivadivel, R., and Otsuki, K. (2003). Analysis of return flows in a tank cascade system in Sri Lanka. *Paddy Water Environ.* 1, 173–181. doi: 10.1007/s10333-003-0029-9
- Matveev, V. (2003). Testing predictions of the lake food web theory on pelagic communities of Australian reservoirs. *Oikos* 100, 149–161. doi: 10.1034/j.1600-0706.2003.11651.x
- Miao, S., Jian, S., Liu, Y., Li, C., Guan, H., Li, K., et al. (2020). Long-term and longitudinal nutrient stoichiometry changes in oligotrophic cascade reservoirs with trout cage aquaculture. *Sci. Rep.* 10:13483. doi: 10.1038/s41598-020-68866-7
- Moreno, P., and Callisto, M. (2006). Benthic macroinvertebrates in the watershed of an urban reservoir in Southeastern Brazil. *Hydrobiologia* 560, 311–321. doi: 10.1007/s10750-005-0869-y
- Obertegger, U., Flaim, G., Braioni, M. G., Sommaruga, R., Corradini, F., and Borsato, A. (2007). Water residence time as a driving force of zooplankton structure and succession. *Aquat. Sci.* 69, 575–583. doi: 10.1007/s00027-007-0924-z
- Okuku, E. O., Tole, M., Kiteresi, L. I., and Bouillon, S. (2016). The response of phytoplankton and zooplankton to river damming in three cascading reservoirs of the Tana River, Kenya. *Lakes Reserv.* 21, 114–132. doi: 10.1111/lre.12127
- Özkan, K., Jeppesen, E., Davidson, T. A., Bjerring, R., Johansson, L. S., Søndergaard, M., et al. (2016). Long-term trends and temporal synchrony in plankton richness, diversity and biomass driven by re-oligotrophication and climate across 17 Danish lakes. *Water* 8:427. doi: 10.3390/w8100427
- Padisák, J., Barbosa, F.a.R., Borbély, G., Borics, G., Chorus, I., Espindola, E. L. G., et al. (2000). Phytoplankton composition, biodiversity and a pilot survey of toxic cyanoprokaryotes in a large cascading reservoir system (Tietê basin, Brazil). SIL Proc. 27, 2734–2742. doi: 10.1080/03680770.1998.11898164
- Paerl, H. W., Rossignol, K. L., Hall, S. N., Peierls, B. L., and Wetz, M. S. (2010). Phytoplankton community indicators of short- and long-term ecological change in the anthropogenically and climatically impacted neuse river estuary, North Carolina, USA. *Estuaries Coasts* 33, 485–497. doi: 10.1007/s12237-009-9137-0
- Perbiche-Neves, G., and Nogueira, M. G. (2010). Multi-dimensional effects on Cladoceran (Crustacea, Anomopoda) assemblages in two cascade reservoirs in Southeast Brazil. *Lakes Reserv.* 15, 139–152. doi: 10.1111/j.1440-1770.2010. 00429.x
- Pinto-Coelho, R., Pinel-Alloul, B., Méthot, G., and Havens, K. E. (2005). Crustacean zooplankton in lakes and reservoirs of temperate and tropical regions: variation with trophic status. *Can. J. Fish. Aquat. Sci.* 62, 348–361. doi: 10.1139/f04-178
- Qiu, J., Li, T. J., and Li, F. F. (2019). Evaluation of environmental and ecological impacts of the leading large-scale reservoir on the upper reaches of the Yellow River. Sustainability 11:3818. doi: 10.3390/su11143818
- Qu, Y., Wu, N., Guse, B., and Fohrer, N. (2018). Riverine phytoplankton shifting along a lentic-lotic continuum under hydrological, physiochemical conditions and species dispersal. *Sci. Total Environ.* 619–620, 1628–1636. doi: 10.1016/j. scitotenv.2017.10.139
- Rangel, L. M., Silva, L. H. S., Rosa, P., Roland, F., and Huszar, V. L. M. (2012). Phytoplankton biomass is mainly controlled by hydrology and phosphorus concentrations in tropical hydroelectric reservoirs. *Hydrobiologia* 693, 13–28. doi: 10.1007/s10750-012-1083-3
- Rao, K., Zhang, X., Yi, X. J., Li, Z. S., Wang, P., Huang, G. W., et al. (2018). Interactive effects of environmental factors on phytoplankton communities and benthic nutrient interactions in a shallow lake and adjoining rivers in

China. Sci. Total Environ. 619-620, 1661-1672. doi: 10.1016/j.scitotenv.2017. 10.135

- Reckendorfer, W., Keckeis, H., Winkler, G., and Schiemer, F. (1999). Abundance in the River Danube, Austria: the significance of inshore retention. *Freshw. Biol.* 41, 583–591.
- Reynolds, C. S., Huszar, V., Kruk, C., Naselli-Flores, L., and Melo, S. (2002). Towards a functional classification of the freshwater phytoplankton. J. Plankton Res. 24, 417–428. doi: 10.1093/plankt/24.5.417
- Richardson, A. J., and Schoeman, D. S. (2004). Climate impact on Plankton ecosystems in the Northeast Atlantic. Science 305, 1609–1612. doi: 10.1126/ science.1100958
- Ricotta, C., and Avena, G. (2003).). On the relationship between Pielou's evenness and landscape dominance within the context of Hill's diversity profiles. *Ecol. Indic.* 2, 361–365. doi: 10.1016/S1470-160X(03)00005-0
- Schabhüttl, S., Hingsamer, P., Weigelhofer, G., Hein, T., Weigert, A., and Striebel, M. (2013). Temperature and species richness effects in phytoplankton communities. *Oecologia* 171, 527–536. doi: 10.1007/s00442-012-2419-4
- Sellami, I., Guermazi, W., Hamza, A., Aleya, L., and Ayadi, H. (2010). Seasonal dynamics of zooplankton community in four mediterranean reservoirs in humid area (Beni Mtir: north of Tunisia) and semi arid area (Lakhmes, Nabhana and Sidi Saâd: center of Tunisia). J. Therm. Biol. 35, 392–400. doi: 10.1016/j.jtherbio.2010.08.004
- Silva, A. P. C., and Costa, I. A. S. D. (2015). Biomonitoring ecological status of two reservoirs of the Brazilian semi-arid using phytoplankton assemblages (Q index). Acta Limnologica Brasiliensia 27, 1–14. doi: 10.1590/S2179-975X2014
- Silva, C. A. D., Train, S., and Rodrigues, L. C. (2005). Phytoplankton assemblages in a Brazilian subtropical cascading reservoir system. *Hydrobiologia* 537, 99–109. doi: 10.1007/s10750-004-2552-0
- Silva, L. H. S., Huszar, V. L. M., Marinho, M. M., Rangel, L. M., Brasil, J., Domingues, C. D., et al. (2014). Drivers of phytoplankton, bacterioplankton, and zooplankton carbon biomass in tropical hydroelectric reservoirs. *Limnologica* 48, 1–10. doi: 10.1016/j.limno.2014.04.004
- Stirling, G., and Wilsey, B. (2001). Empirical relationships between species richness, evenness, and proportional diversity. Am. Nat. 158, 286–299. doi: 10.1086/321317
- Sun, J., and Liu, D. (2003). Geometric models for calculating cell biovolume and surface area for phytoplankton. J. Plankton Res. 25, 1331–1346. doi: 10.1093/ plankt/fbg096
- Tang, W., and He, D. (2013). Fish resource survey on Cihaxia to Jishixia stretches in the upper reaches of Yellow River (2005-2010). J. Lake Sci. 25, 600–608. doi: 10.18307/2013.0419
- Tavares, D. A., Lambrecht, R. W., De Almeida Castilho, M. C., Henry, R., and Ferragut, C. (2019). Epipelon responses to N and P enrichment and the relationships with phytoplankton and zooplankton in a mesotrophic reservoir. Aquat. Ecol. 53, 303–314. doi: 10.1007/s10452-019-09690-8
- Thorp, J. H., Black, A. R., Haag, K. H., and Wehr, J. D. (1994). Zooplankton assemblages in the Ohio river: seasonal, tributary, and navigation dam effects. *Can. J. Fish. Aquat. Sci.* 51, 1634–1643. doi: 10.1139/f9 4-164
- Van Cappellen, P., and Maavara, T. (2016). Rivers in the anthropocene: global scale modifications of riverine nutrient fluxes by damming. *Ecohydrol. Hydrobiol.* 16, 106–111. doi: 10.1016/j.ecohyd.2016.04.001
- Vanni, M. J. (1987). Effects of nutrients and zooplankton size on the structure of a phytoplankton community. *Ecology* 68, 624–635.
- Wang, B., Qiu, X. L., Peng, X., and Wang, F. (2018). Phytoplankton community structure and succession in karst cascade reservoirs, SW China. *Inland Waters* 8, 229–238. doi: 10.1080/20442041.2018.1443550
- Wang, H., Liu, X., and Wang, M. (2016). Investigation on aquatic organisms in yangqu section of the upper Yellow River in Qinghai province. *Hebei Fish.* 9, 17–21. doi: 10.3969/j.issn.1004-6755.2016.09.005
- Wang, S., Dong, R. M., Dong, C. Z., Huang, L., Jiang, H., Wei, Y., et al. (2012). Diversity of microbial plankton across the three Gorges Dam of the Yangtze River, China. *Geosci. Front.* 3, 335–349. doi: 10.1016/j.gsf.2011.11.013
- Wang, S., Xie, P., Wu, S., and Wu, A. (2007). Crustacean zooplankton distribution patterns and their biomass as related to trophic indicators of 29 shallow subtropical lakes. *Limnologica* 37, 242–249. doi: 10.1016/j.limno.2007.02.002

- Wang, Y., Rhoads, B. L., and Wang, D. (2016). Assessment of the flow regime alterations in the middle reach of the Yangtze River associated with dam construction: potential ecological implications. *Hydrolog. Process.* 30, 3949– 3966. doi: 10.1002/hyp.10921
- Yin, D., Xu, J., Jin, Y., and Xu, Z. (2017). Characteristics of phytoplankton assemblage and distribution in the source regions of the Yangtze River and Lancang River. J. Yangtze River Sci. Res. Inst. 34, 61–66. doi: 10.11988/ckyyb. 20150878
- Yoshida, T., Kagami, M., Bahadur Gurung, T., and Urabe, J. (2001). Seasonal succession of zooplankton in the north basin of Lake Biwa. Aquat. Ecol. 35, 19–29. doi: 10.1023/A:1011498202050
- Yuan, L. L., and Pollard, A. I. (2018). Changes in the relationship between zooplankton and phytoplankton biomasses across a eutrophication gradient. *Limnol. Oceanogr.* 63, 2493–2507. doi: 10.1002/lno.10955
- Zhang, M., Shao, M., Xu, Y., and Cai, Q. (2010). Effect of hydrological regime on the macroinvertebrate community in three-gorges reservoir, China. *Quaternary International* 226, 129–135. doi: 10.1016/j.quaint.2009.12.019

Conflict of Interest: The authors declare that the research was conducted in the absence of any commercial or financial relationships that could be construed as a potential conflict of interest.

Publisher's Note: All claims expressed in this article are solely those of the authors and do not necessarily represent those of their affiliated organizations, or those of the publisher, the editors and the reviewers. Any product that may be evaluated in this article, or claim that may be made by its manufacturer, is not guaranteed or endorsed by the publisher.

Copyright © 2021 Liu, Li, Jian, Miao, Li, Guan, Mao, Wang and Li. This is an open-access article distributed under the terms of the Creative Commons Attribution License (CC BY). The use, distribution or reproduction in other forums is permitted, provided the original author(s) and the copyright owner(s) are credited and that the original publication in this journal is cited, in accordance with accepted academic practice. No use, distribution or reproduction is permitted which does not comply with these terms.